# OCBS SPORTS.com FANTASY NEWS

# 2013 FANTASY BASEBALL DOWNLOADABLE DRAFT KIT

AL and NL | Rotisserie | fantasynews.cbssports.com | Updated: May 8, 2013

# **Table of Contents**

<u>Top 300</u>	
Player Rankings	
Multiposition-Eligible Players for Draft Day 2013	14-15
Primary Position Changes for 2013	16-17
Scott White's Draft Day Cheat Sheet	
Al Melchior's Draft Day Cheat Sheet	
Nando Di Fino's Draft Day Cheat Sheet	20
2013 Projections	21-35
Player Profiles (Alphabetical by Position)	



# **Top 300**

# Scott White

1. Miguel Cabrera, 3B, DET	\$41	76. Miguel Montero, C, ARI\$16	151. Corey Hart, 1B, MIL\$6	6   226. Tommy Hanson, SP, LAA\$2
2. Ryan Braun, LF, MIL		77. Matt Wieters, C, BAL\$16	152. Adam LaRoche, 1B, WAS	
3. Mike Trout, CF, LAA		78. Jonathan Papelbon, RP, PHI\$16	153. Tom Wilhelmsen, RP, SEA\$10	
4. Robinson Cano, 2B, NYY		79. Jordan Zimmermann, SP, WAS\$17	154. J.J. Putz, RP, ARI\$10	
5. Matt Kemp, CF, LAD		80. Asdrubal Cabrera, SS, CLE\$16	155. Dexter Fowler, CF, COL\$6	
6. Andrew McCutchen, CF, PIT		81. Jason Kipnis, 2B, CLE\$16	156. Dan Haren, SP, WAS\$8	
7. Albert Pujols, 1B, LAA		82. Paul Goldschmidt, 1B, ARI\$16	157. Nick Markakis, RF, BAL\$	
8. Joey Votto, 1B, CIN		83. Freddie Freeman, 1B, ATL\$16	158. Marco Estrada, SP, MIL\$8	
9. Prince Fielder, 1B, DET		84. Jose Altuve, 2B, HOU\$16	159. Jason Motte, RP, STL\$8	234. Brandon Moss, 1B, OAK\$1
10. Troy Tulowitzki, SS, COL	\$31	85. Michael Bourn, CF, CLE\$16	160. Wil Myers, RF, TB\$	5 235. Mike Fiers, SP, MIL\$2
11. Justin Verlander, SP, DET	\$31	86. Elvis Andrus, SS, TEX\$15	161. Hunter Pence, RF, SF\$	5 236. Julio Teheran, SP, ATL\$2
12. Jose Bautista, RF, TOR	\$31	87. Hanley Ramirez, 3B, LAD\$15	162. A.J. Burnett, SP, PIT\$	237. Alexei Ramirez, SS, CHW\$2
13. Giancarlo Stanton, RF, MIA	\$31	88. Desmond Jennings, CF, TB\$15	163. Josh Beckett, SP, LAD\$	238. Andrelton Simmons, SS, ATL\$2
14. Josh Hamilton, CF, LAA	\$29	89. Pablo Sandoval, 3B, SF\$15	164. Angel Pagan, CF, SF\$4	239. Travis d'Arnaud, C, NYM\$2
15. Clayton Kershaw, SP, LAD	\$29	90. Martin Prado, LF, ARI\$15	165. Kyle Seager, 3B, SEA\$6	6 240. Adam Eaton, LF, ARI\$1
16. Buster Posey, C, SF	\$28	91. Austin Jackson, CF, DET\$15	166. Alex Cobb, SP, TB\$6	6 241. Aaron Hicks, OF, MIN\$1
17. Carlos Gonzalez, LF, COL	\$29	92. Jon Lester, SP, BOS\$16	167. Homer Bailey, SP, CIN\$6	6 242. Shaun Marcum, SP, NYM\$2
18. Dustin Pedroia, 2B, BOS	\$27	93. Josh Johnson, SP, TOR\$16	168. Ryan Dempster, SP, BOS\$	5 243. Yasmani Grandal, C, SD\$2
19. lan Kinsler, 2B, TEX	\$27	94. Roy Halladay, SP, PHI\$15	169. Ryan Vogelsong, SP, SF\$6	6 244. Carlos Quentin, LF, SD\$1
20. Evan Longoria, 3B, TB	\$27	95. Melky Cabrera, LF, TOR\$15	170. Will Middlebrooks, 3B, BOS\$6	6 245. Justin Ruggiano, LF, MIA\$1
21. Felix Hernandez, SP, SEA	\$27	96. Jake Peavy, SP, CHW\$15	171. Wade Miley, SP, ARI\$	
22. Jose Reyes, SS, TOR		97. Curtis Granderson, CF, NYY\$15	172. Huston Street, RP, SD\$	
23. David Price, SP, TB		98. Brandon Morrow, SP, TOR\$15	173. Danny Espinosa, 2B, WAS\$6	
24. Edwin Encarnacion, 1B, TOR		99. Shane Victorino, CF, BOS\$15	174. Alcides Escobar, SS, KC\$	
25. Justin Upton, RF, ATL		100. Brett Lawrie, 3B, TOR\$14	175. Pedro Alvarez, 3B, PIT\$	
26. Adrian Beltre, 3B, TEX		101. Wilin Rosario, C, COL\$14	176. Josh Reddick, LF, OAK\$4	
27. Ryan Zimmerman, 3B, WAS		102. Ian Kennedy, SP, ARI\$13	177. Jayson Werth, RF, WAS\$	
28. Cole Hamels, SP, PHI		103. Chase Utley, 2B, PHI\$13	178. Ichiro Suzuki, RF, NYY\$	
29. David Wright, 3B, NYM		104. Fernando Rodney, RP, TB\$14	179. Mike Moustakas, 3B, KC\$4	
30. Stephen Strasburg, SP, WAS		105. Carlos Beltran, CF, STL\$12	180. Erick Aybar, SS, LAA\$	
31. Adrian Gonzalez, 1B, LAD		106. Josh Willingham, LF, MIN\$12	181. Greg Holland, RP, KC\$	
32. Jered Weaver, SP, LAA		107. Jeff Samardzija, SP, CHC\$13	182. A.J. Griffin, SP, OAK\$	
33. Jason Heyward, RF, ATL		108. Michael Morse, LF, SEA\$11	183. Trevor Cahill, SP, ARI\$	
34. Matt Holliday, LF, STL		109. Mariano Rivera, RP, NYY\$12	184. A.J. Pierzynski, C, TEX\$	
35. Adam Jones, CF, BAL		110. Joe Nathan, RP, TEX\$12	185. Ryan Ludwick, RF, CIN\$	
36. Joe Mauer, C, MIN		111. David Ortiz, DH, BOS\$11	186. Ryan Doumit, C, MIN\$	
37. Jacoby Ellsbury, CF, BOS		112. Matt Moore, SP, TB\$13	187. Glen Perkins, RP, MIN\$	
38. Ben Zobrist, RF, TB		113. C.J. Wilson, SP, LAA\$12	188. Adam Dunn, 1B, CHW\$	
39. Allen Craig, 1B, STL		114. Andre Ethier, RF, LAD	189. Kevin Youkilis, 3B, NYY\$	
40. R.A. Dickey, SP, TOR		115. Tim Lincecum, SP, SF\$12	190. Alfonso Soriano, LF, CHC\$	
41. Madison Bumgarner, SP, SF		116. Ike Davis, 1B, NYM\$14	191. Chris Davis, RF, BAL\$	
42. Bryce Harper, RF, WAS 43. Matt Cain, SP, SF		117. Anthony Rizzo, 1B, CHC\$14	192. Brett Gardner, CF, NYY\$	
44. Billy Butler, 1B, KC		118. Doug Fister, SP, DET\$11 119. Mike Minor, SP, ATL\$11	193. Matt Garza, SP, CHC\$ 194. Matt Carpenter, 1B, STL\$	
45. Cliff Lee, SP, PHI		120. Ryan Howard, 1B, PHI\$12	195. Domonic Brown, RF, PHI\$	
46. CC Sabathia, SP, NYY		121. Brian McCann, C, ATL\$10	196. Jedd Gyorko, 3B, SD\$	
47. Carlos Santana, C, CLE		122. Jonathon Niese, SP, NYM\$10	197. Tim Hudson, SP, ATL\$	
48. Zack Greinke, SP, LAD	÷	123. Derek Jeter, SS, NYY\$10	198. Todd Frazier, 3B, CIN\$	
49. Yu Darvish, SP, TEX		124. David Freese, 3B, STL\$10	199. Manny Machado, 3B, BAL\$	
50. Gio Gonzalez, SP, WAS		125. Paul Konerko, 1B, CHW\$10	200. John Axford, RP, MIL\$	
51. Jay Bruce, RF, CIN		126. Victor Martinez, DH, DET\$10	201. Mark Teixeira, 1B, NYY\$	
52. Yoenis Cespedes, CF, OAK		127. Lance Lynn, SP, STL\$10	202. Leonys Martin, OF, TEX\$	
53. Chase Headley, 3B, SD		128. Nelson Cruz, RF, TEX	203. Joel Hanrahan, RP, BOS	
54. Chris Sale, SP, CHW		129. Salvador Perez, C, KC	204. Clay Buchholz, SP, BOS\$	
55. Craig Kimbrel, RP, ATL		130. Jonathan Lucroy, C, MIL	205. J.J. Hardy, SS, BAL\$	
56. James Shields, SP, KC		131. Mike Napoli, C, BOS\$10	206. Neil Walker, 2B, PIT\$4	
57. Shin-Soo Choo, RF, CIN		132. Mark Trumbo, LF, LAA\$10	207. Dustin Ackley, 2B, SEA\$	
58. Aroldis Chapman, RP, CIN		133. Rafael Soriano, RP, WAS\$12	208. Carlos Ruiz, C, PHI\$2	
59. Starlin Castro, SS, CHC		134. Nick Swisher, RF, CLE\$9	209. Jason Kubel, LF, ARI\$2	
60. Aramis Ramirez, 3B, MIL		135. Carlos Gomez, CF, MIL\$9	210. Alexi Ogando, RP, TEX\$	
61. Mat Latos, SP, CIN		136. Ben Revere, CF, PHI\$9	211. Casey Janssen, RP, TOR\$	
62. Max Scherzer, SP, DET		137. Eric Hosmer, 1B, KC\$8	212. Alex Ávila, C, DET\$2	
63. Ian Desmond, SS, WAS	\$19	138. Hiroki Kuroda, SP, NYY\$9	213. Grant Balfour, RP, OAK\$	288. Ernesto Frieri, RP, LAA\$1
64. Yadier Molina, C, STL		139. Matt Harvey, SP, NYM\$9	214. Chris Perez, RP, CLE\$	
65. B.J. Upton, CF, ATL		140. Brett Anderson, SP, OAK\$9	215. Matt Harrison, SP, TEX\$	
66. Kris Medlen, RP, ATL		141. Anibal Sanchez, SP, DET\$9	216. Jeremy Hellickson, SP, TB\$	
67. Johnny Cueto, SP, CIN		142. Josh Rutledge, SS, COL\$8	217. Addison Reed, RP, CHW\$	
68. Adam Wainwright, SP, STL	\$18	143. Jesus Montero, C, SEA\$8	218. Brandon Belt, 1B, SF\$2	
69. Yovani Gallardo, SP, MIL		144. Sergio Romo, RP, SF\$11	219. Shelby Miller, RP, STL\$2	
70. Jimmy Rollins, SS, PHI	\$18	145. Jim Johnson, RP, BAL\$11	220. Kendrys Morales, 1B, SEA\$2	
71. Aaron Hill, 2B, ARL		146. Dan Uggla, 2B, ATL\$7	221. Phil Hughes, SP, NYY\$	
72. Rickie Weeks, 2B, MIL		147. Carl Crawford, LF, LAD\$8	222. Johan Santana, SP, NYM\$	
73. Alex Gordon, LF, KC		148. Norichika Aoki, OF, MIL\$8	223. Hisashi Iwakuma, SP, SEA\$2	
74. Alex Rios, CF, CHW		149. Jarrod Parker, SP, OAK\$8	224. Coco Crisp, CF, OAK\$2	
75. Brandon Phillips, 2B, CIN	\$16	150. Justin Morneau, 1B, MIN\$6	225. Lance Berkman, 1B, TEX\$	1   300. Dillon Gee, SP, NYM\$0



# Al Melchior

1. Miguel Cabrera, 3B, DET	¢10 I	76. E
	\$40 ¢40	
2. Ryan Braun, LF, MIL	\$40 ¢20	77. ł
3. Mike Trout, CF, LAA	\$39	78. N
4. Albert Pujols, 1B, LAA	\$33	79. N
5. Robinson Cano, 2B, NYY		80. J
6. Joey Votto, 1B, CIN	\$30	81. J
7. Matt Kemp, CF, LAD	\$33	82. N
8. Clayton Kershaw, SP, LAD	\$37	83
9. Troy Tulowitzki, SS, COL		84. E
10. Justin Verlander, SP, DET	\$37	85. E
11. Buster Posey, C, SF	¢22	86. H
10. Oisessels Otenter, DE MIA	\$32 \$00	
12. Giancarlo Stanton, RF, MIA	\$28	87. A
13. Josh Hamilton, CF, LAA		88. E
14. Carlos Gonzalez, LF, COL		89. E
15. David Price, SP, TB	\$32	90. \
16. Andrew McCutchen, CF, PIT	\$24	91. A
17. Jose Reyes, SS, TOR	\$31	92
18. Dustin Pedroia, 2B, BOS		93. 5
19. Ian Kinsler, 2B, TEX		94. 5
20. Jose Bautista, RF, TOR		95. N
21. Stephen Strasburg, SP, WAS		96. V
22. Prince Fielder, 1B, DET	\$26	97. J
23. Evan Longoria, 3B, TB	\$23	98. 0
24. Cole Hamels, SP, PHI	\$27	99. (
25. Adrian Gonzalez, 1B, LAD	\$21	100.
26. David Wright, 3B, NYM	¢22	101.
27. Cliff Lee, SP, PHI	\$25	102.
28. Yoenis Cespedes, CF, OAK	\$22	103.
29. CC Sabathia, SP, NYY	\$25	104.
30. Felix Hernandez, SP, SEA	\$23	105.
31. Adrian Beltre, 3B, TEX	\$21	106.
32. Justin Upton, RF, ATL	\$22	107.
33 Zack Greinke SP LAD	\$23	108.
33. Zack Greinke, SP, LAD 34. Jay Bruce, RF, CIN	\$21	109.
35. Matt Cain, SP, SF	φ <u>2</u> 1 ¢00	110.
35. Mail Calli, SF, SF	φ23 ¢04	
36. Bryce Harper, RF, WAS		111.
37. Jered Weaver, SP, LAA		112.
38. Adam Wainwright, SP, STL	\$21	113.
39. Carlos Santana, C, CLE		114.
40. Adam Jones, CF, BAL	\$21	115.
41. R.A. Dickey, SP, TOR	\$21	116.
42. Jacoby Ellsbury, CF, BOS		117.
43. Jason Heyward, RF, ATL	\$10	118.
44. Joe Mauer, C, MIN		119.
45. Chris Sale, SP, CHW	\$20 \$20	120.
46. Madison Bumgarner, SP, SF		121.
47. James Shields, SP, KC		122.
48. Jose Altuve, 2B, HOU	\$20	123.
49. Allen Craig, 1B, STL	\$19	124.
50. Edwin Encarnacion, 1B, TOR	\$19	125.
51. Ryan Zimmerman, 3B, WAS	\$17	126.
52. Yovani Gallardo, SP, MIL	\$18	127.
53. Gio Gonzalez, SP, WAS		128.
54. Chase Headley, 3B, SD		120.
55. Aramis Ramirez, 3B, MIL		130.
56. Starlin Castro, SS, CHC	\$25 I	131.
57. Paul Goldschmidt, 1B, ARI	\$18	132.
57. Paul Goldschmidt, 1B, ARI	\$18	132. 133.
57. Paul Goldschmidt, 1B, ARI 58. Max Scherzer, SP, DET	\$18 \$18	133.
57. Paul Goldschmidt, 1B, ARI 58. Max Scherzer, SP, DET 59. Craig Kimbrel, RP, ATL	\$18 \$18 \$21	133. 134.
<ol> <li>57. Paul Goldschmidt, 1B, ARI</li> <li>58. Max Scherzer, SP, DET</li> <li>59. Craig Kimbrel, RP, ATL</li> <li>60. Alex Gordon, LF, KC</li> </ol>	\$18 \$18 \$21 \$16	133. 134. 135.
<ol> <li>57. Paul Goldschmidt, 1B, ARI</li> <li>58. Max Scherzer, SP, DET</li> <li>59. Craig Kimbrel, RP, ATL</li> <li>60. Alex Gordon, LF, KC</li> <li>61. Matt Holliday, LF, STL</li> </ol>	\$18 \$18 \$21 \$16 \$16	133. 134. 135. 136.
<ol> <li>57. Paul Goldschmidt, 1B, ARI</li> <li>58. Max Scherzer, SP, DET</li> <li>59. Craig Kimbrel, RP, ATL</li> <li>60. Alex Gordon, LF, KC</li> <li>61. Matt Holliday, LF, STL</li> <li>62. Yu Darvish, SP, TEX</li> </ol>	\$18 \$18 \$21 \$16 \$16 \$17	133. 134. 135. 136. 137.
<ol> <li>57. Paul Goldschmidt, 1B, ARI</li> <li>58. Max Scherzer, SP, DET</li> <li>59. Craig Kimbrel, RP, ATL</li> <li>60. Alex Gordon, LF, KC</li> <li>61. Matt Holliday, LF, STL</li> <li>62. Yu Darvish, SP, TEX</li> <li>63. Aroldis Chapman, RP, CIN</li> </ol>	\$18 \$18 \$21 \$16 \$16 \$17 \$19	133. 134. 135. 136. 137. 138.
<ol> <li>57. Paul Goldschmidt, 1B, ARI</li> <li>58. Max Scherzer, SP, DET</li> <li>59. Craig Kimbrel, RP, ATL</li> <li>59. Craig Kimbrel, RP, ATL</li> <li>60. Alex Gordon, LF, KC</li> <li>61. Matt Holliday, LF, STL</li> <li>62. Yu Darvish, SP, TEX</li> <li>63. Aroldis Chapman, RP, CIN</li> <li>64. Johnny Cueto, SP, CIN</li> </ol>	\$18 \$18 \$21 \$16 \$16 \$17 \$19 \$15	133. 134. 135. 136. 137. 138. 139.
<ol> <li>57. Paul Goldschmidt, 1B, ARI</li> <li>58. Max Scherzer, SP, DET</li> <li>59. Craig Kimbrel, RP, ATL</li> <li>59. Craig Kimbrel, RP, ATL</li> <li>60. Alex Gordon, LF, KC</li></ol>	\$18 \$18 \$21 \$16 \$16 \$17 \$19 \$15 \$15 \$14	133. 134. 135. 136. 137. 138. 139. 140.
<ol> <li>57. Paul Goldschmidt, 1B, ARI</li> <li>58. Max Scherzer, SP, DET</li> <li>59. Craig Kimbrel, RP, ATL</li> <li>60. Alex Gordon, LF, KC</li> <li>61. Matt Holliday, LF, STL</li> <li>62. Yu Darvish, SP, TEX</li></ol>	\$18 \$18 \$21 \$16 \$16 \$17 \$19 \$15 \$15 \$14 \$25	133. 134. 135. 136. 137. 138. 139. 140. 141.
<ol> <li>57. Paul Goldschmidt, 1B, ARI</li></ol>	\$18 \$18 \$21 \$16 \$16 \$17 \$19 \$15 \$14 \$25 \$24	133. 134. 135. 136. 137. 138. 139. 140.
<ol> <li>57. Paul Goldschmidt, 1B, ARI</li></ol>	\$18 \$18 \$21 \$16 \$16 \$17 \$19 \$15 \$14 \$25 \$24	133. 134. 135. 136. 137. 138. 139. 140. 141.
<ol> <li>57. Paul Goldschmidt, 1B, ARI</li></ol>	\$18 \$18 \$21 \$16 \$16 \$17 \$19 \$15 \$14 \$25 \$24 \$23	133. 134. 135. 136. 137. 138. 139. 140. 141. 142. 143.
<ol> <li>57. Paul Goldschmidt, 1B, ARI</li></ol>	\$18 \$18 \$21 \$16 \$16 \$17 \$19 \$15 \$14 \$25 \$24 \$23 \$23 \$16	<ol> <li>133.</li> <li>134.</li> <li>135.</li> <li>136.</li> <li>137.</li> <li>138.</li> <li>139.</li> <li>140.</li> <li>140.</li> <li>141.</li> <li>142.</li> <li>143.</li> <li>144.</li> </ol>
<ol> <li>57. Paul Goldschmidt, 1B, ARI</li></ol>	\$18 \$18 \$21 \$16 \$17 \$19 \$15 \$14 \$25 \$24 \$23 \$16 \$14	<ol> <li>133.</li> <li>134.</li> <li>135.</li> <li>136.</li> <li>137.</li> <li>138.</li> <li>139.</li> <li>140.</li> <li>141.</li> <li>142.</li> <li>143.</li> <li>144.</li> <li>145.</li> </ol>
<ol> <li>57. Paul Goldschmidt, 1B, ARI</li></ol>	\$18 \$18 \$21 \$16 \$17 \$19 \$15 \$14 \$25 \$24 \$23 \$16 \$14 \$14 \$18	<ol> <li>133.</li> <li>134.</li> <li>135.</li> <li>136.</li> <li>137.</li> <li>138.</li> <li>139.</li> <li>140.</li> <li>141.</li> <li>142.</li> <li>143.</li> <li>144.</li> <li>145.</li> <li>146.</li> </ol>
<ol> <li>57. Paul Goldschmidt, 1B, ARI</li></ol>	\$18 \$18 \$21 \$16 \$16 \$17 \$19 \$15 \$14 \$25 \$24 \$22 \$24 \$23 \$16 \$14 \$25 \$24 \$23 \$16 \$14 \$25 \$24 \$21 \$16 \$17 \$19 \$15 \$15 \$17 \$19 \$15 \$15 \$14 \$21 \$21 \$15 \$15 \$16 \$17 \$19 \$15 \$15 \$14 \$21 \$21 \$21 \$15 \$15 \$21 \$21 \$22 \$22 \$22 \$22 \$22 \$22	133. 134. 135. 136. 137. 138. 139. 140. 141. 142. 143. 144. 145. 146. 147.
<ol> <li>57. Paul Goldschmidt, 1B, ARI</li></ol>	\$18 \$18 \$21 \$16 \$16 \$17 \$19 \$15 \$14 \$25 \$24 \$23 \$14 \$25 \$24 \$18 \$14 \$18 \$19 \$14 \$18 \$19 \$14 \$18 \$19 \$14 \$21 \$16 \$14 \$21 \$16 \$17 \$19 \$15 \$14 \$21 \$21 \$21 \$21 \$21 \$21 \$21 \$21	133. 134. 135. 136. 137. 138. 139. 140. 141. 142. 143. 144. 145. 146. 147. 148.
<ol> <li>57. Paul Goldschmidt, 1B, ARI</li></ol>	\$18 \$18 \$21 \$16 \$17 \$19 \$15 \$14 \$25 \$24 \$23 \$16 \$14 \$25 \$24 \$23 \$16 \$14 \$25 \$14 \$21 \$16 \$17 \$19 \$15 \$14 \$21 \$16 \$17 \$19 \$15 \$14 \$21 \$21 \$16 \$17 \$19 \$15 \$14 \$21 \$21 \$16 \$17 \$19 \$15 \$14 \$25 \$16 \$16 \$16 \$17 \$19 \$15 \$14 \$25 \$16 \$16 \$16 \$17 \$19 \$15 \$14 \$25 \$16 \$16 \$17 \$19 \$15 \$14 \$25 \$16 \$16 \$17 \$17 \$17 \$17 \$17 \$17 \$17 \$17	<ol> <li>133.</li> <li>134.</li> <li>135.</li> <li>136.</li> <li>137.</li> <li>138.</li> <li>139.</li> <li>140.</li> <li>141.</li> <li>142.</li> <li>144.</li> <li>144.</li> <li>144.</li> <li>145.</li> <li>146.</li> <li>147.</li> <li>148.</li> <li>149.</li> </ol>
<ol> <li>57. Paul Goldschmidt, 1B, ARI</li></ol>	\$18 \$18 \$21 \$16 \$17 \$19 \$15 \$14 \$25 \$24 \$23 \$16 \$14 \$25 \$24 \$23 \$16 \$14 \$25 \$14 \$21 \$16 \$17 \$19 \$15 \$14 \$21 \$16 \$17 \$19 \$15 \$14 \$21 \$21 \$16 \$17 \$19 \$15 \$14 \$21 \$21 \$16 \$17 \$19 \$15 \$14 \$25 \$16 \$16 \$16 \$17 \$19 \$15 \$14 \$25 \$16 \$16 \$16 \$17 \$19 \$15 \$14 \$25 \$16 \$16 \$17 \$19 \$15 \$14 \$25 \$16 \$16 \$17 \$17 \$17 \$17 \$17 \$17 \$17 \$17	133. 134. 135. 136. 137. 138. 139. 140. 141. 142. 143. 144. 145. 146. 147. 148.

76. Billy Butler, 1B, KC\$12	151. Nel
7. Kris Medlen, RP, ATL\$14	152. Aus
78. Mark Teixeira, 1B, NYY\$12	153. Ser
9. Melky Cabrera, LF, TOR\$15	154. Mai
30. Jake Peavy, SP, CHW\$13	155. Jos
31. Jimmy Rollins, SS, PHI\$19	156. Phi
32. Michael Bourn, CF, CLE\$15	157. Bria
33. Josh Johnson, SP, TOR\$12	158. Jos
34. Elvis Andrus, SS, TEX\$17 35. Desmond Jennings, CF, TB\$14	159. lchi 160. Ang
36. Hanley Ramirez, 3B, LAD\$17	161. Car
37. Anthony Rizzo, 1B, CHC\$12	162. Mic
88. David Ortiz, DH, BOS\$25	163. Joh
39. Brandon Phillips, 2B, CIN\$16	164. Wa
0. Victor Martinez, DH, DET\$19	165. Gre
91. Aaron Hill, 2B, ARL\$14	166. Mik
92. Jeff Samardzija, SP, CHC\$10	167. Jim
3. Shane Victorino, CF, BOS\$14	168. Cor
94. Shin-Soo Choo, RF, CIN\$13	169. Ani
95. Mike Napoli, C, BOS\$21	170. Dar
96. Wilin Rosario, C, COL\$19 97. Jordan Zimmermann, SP, WAS\$10	171. Dar
98. C.J. Wilson, SP, LAA	172. Bre 173. Hur
09. Carlos Gomez, CF, MIL\$13	173. Hui
00. Carl Crawford, LF, LAD\$13	175. Ste
01. Neil Walker, 2B, PIT\$12	176. Eric
02. Alejandro De Aza, CF, CHW\$12	177. Lan
03. Will Middlebrooks, 3B, BOS\$10	178. Hov
04. Dan Haren, SP, WAS\$9	179. De>
05. Dan Uggla, 2B, ATL\$11	180. Car
06. Eric Hosmer, 1B, KC\$7	181. And
07. Hiroki Kuroda, SP, NYY\$8	182. Jus
08. Jonathan Lucroy, C, MIL\$16	183. Ton
09. Jesus Montero, C, SEA\$16	184. Bre
10. Pedro Alvarez, 3B, PIT\$8 11. Ike Davis, 1B, NYM\$5	185. Ker 186. Raf
12. Mike Fiers, SP, MIL\$8	187. A.J.
13. Matt Moore, SP, TB\$8	188. Joe
14. Brandon Morrow, SP, TOR\$7	189. Gra
15. Ben Revere, CF, PHI\$11	190. Ale:
16. Miguel Montero, C, ARI\$15	191. Jea
17. Mark Trumbo, LF, LAA\$11	192. Der
18. Jonathan Papelbon, RP, PHI\$15	193. Nic
19. Doug Fister, SP, DET\$7	194. Jas
20. Salvador Perez, C, KC\$15	195. J.J.
21. Ryan Doumit, C, MIN\$15 22. Norichika Aoki, OF, MIL\$11	196. Mic 197. Pau
23. Nick Markakis, RF, BAL\$11	197. Fac
24. B.J. Upton, CF, ATL\$11	199. Chr
25. Jason Motte, RP, STL\$14	200. Kyle
26. Matt Garza, SP, CHC\$7	201. Cas
27. Curtis Granderson, CF, NYY\$9	202. Cla
28. Pablo Sandoval, 3B, SF\$8	203. Rus
29. David Freese, 3B, STL\$7	204. Kev
30. Fernando Rodney, RP, TB\$12	205. Add
31. Shaun Marcum, SP, NYM\$7	206. Rya
32. Lorenzo Cain, CF, KC\$9	207. We
33. Martin Prado, LF, ARI\$6 34. Brett Lawrie, 3B, TOR\$6	208. His 209. Hus
35. Alexi Ogando, RP, TEX\$6	209. Hus 210. Mic
36. Marco Scutaro, 2B, SF\$10	211. J.P.
37. Chase Utley, 2B, PHI\$10	212. Jari
38. Homer Bailey, SP, CIN\$6	213. Ada
39. Dustin Ackley, 2B, SEA\$10	214. Cod
40. Josh Rutledge, SS, COL\$14	215. Ada
41. Asdrubal Cabrera, SS, CLE\$14	216. Jair
42. Ryan Howard, 1B, PHL\$4	217. Mik
43. Tom Wilhelmsen, RP, SEA\$10	218. And
44. Glen Perkins, RP, MIN\$9	219. J.J.
45. Joe Nathan, RP, TEX\$9 46. A.J. Pierzynski, C, TEX\$12	220. Bra 221. Leo
46. A.J. Pierzyński, C, TEX	221. Leo 222. Sta
48. Jonathon Niese, SP, NYM\$6	222. 3ta 223. Var
49. Rafael Soriano, RP, WAS\$9	224. A.J.
50. Chris Davis, RF, BAL\$9	225. Car

.\$12	151. Nelson Cruz, RF, TEX\$9	ī.
\$14	152. Austin Jackson, CF, DET\$9	
.\$12	153. Sergio Romo, RP, SF\$9	
.\$15	154. Mariano Rivera, RP, NYY\$8	
.\$13	155. Josh Willingham, LF, MIN\$9	
.\$19	156. Phil Hughes, SP, NYY\$6	
.\$15	157. Brian McCann. C. ATL\$10	
.\$12	158. Josh Reddick, LF, OAK\$9	
.\$17	159. Ichiro Suzuki, RF, NYY\$7	
.\$14	160. Angel Pagan, CF, SF\$7	
.\$17	161. Carlos Beltran, CF, STL\$6	
.\$12	162. Michael Morse, LF, SEA\$6	
.\$25	163. John Axford, RP, MIL\$8	
.\$16	164. Wade Miley, SP, ARI\$6	
.\$19 .\$14	165. Greg Holland, RP, KC\$8	
.\$14 .\$10	166. Mike Moustakas, 3B, KC\$4 167. Jim Johnson, RP, BAL\$7	
.\$14	168. Corey Hart, 1B, MIL\$4	
.\$13	169. Anibal Sanchez, SP, DET	
.\$21	170. Daniel Murphy, 2B, NYM	
.\$19	171. Danny Espinosa, 2B, WAS\$8	
.\$10	172. Brett Gardner, CF, NYY\$5	
\$9	173. Hunter Pence, RF, SF\$5	
.\$13	174. Marco Estrada, SP, MIL\$6	
.\$13	175. Steve Cishek, RP, MIA\$7	
.\$12	176. Erick Aybar, SS, LAA\$10	
.\$12	177. Lance Lynn, SP, STL\$6	
.\$10	178. Howie Kendrick, 2B, LAA\$6	
\$9	179. Dexter Fowler, CF, COL\$5	
.\$11	180. Cameron Maybin, CF, SD\$5	
\$7	181. Andre Ethier, RF, LAD\$4	
\$8	182. Justin Morneau, 1B, MIN\$3	
.\$16	183. Tommy Milone, SP, OAK\$5	
.\$16	184. Brett Anderson, SP, OAK\$5 185. Kendrys Morales, 1B, SEA\$3	
\$8 \$5	186. Rafael Betancourt, RP, COL\$7	
\$3	187. A.J. Griffin, SP, OAK\$7	
\$8	188. Joel Hanrahan, RP, BOS\$6	
\$7	189. Grant Balfour, RP, OAK\$6	
.\$11	190. Alexei Ramirez, SS, CHW\$9	
.\$15	191. Jean Segura, SS, MIL\$9	
.\$11	192. Derek Jeter, SS, NYY\$9	
.\$15	193. Nick Swisher, RF, CLE\$2	
\$7	194. Jason Grilli, RP, PIT\$6	
.\$15	195. J.J. Putz, RP, ARI\$6 196. Michael Cuddyer, RF, COL\$2	
.\$15 .\$11	197. Paul Konerko, 1B, CHW\$2	
.\$11	198. Andy Pettitte, SP, NYY\$5	
.\$11	199. Chris Perez, RP, CLE\$5	
.\$14	200. Kyle Seager, 3B, SEA\$2	
\$7	201. Casey Janssen, RP, TOR\$5	
\$9	202. Clay Buchholz, SP, BOS\$5	
\$8	203. Russell Martin, C, PIT\$9	
\$7	204. Kevin Youkilis, 3B, NYY\$2	
.\$12	205. Addison Reed, RP, CHW\$3	
\$7	206. Ryan Madson, RP, LAA\$2	
\$9	207. Wei-Yin Chen, SP, BAL\$5	
\$6	208. Hisashi Iwakuma, SP, SEA\$4	
\$6	209. Huston Street, RP, SD\$2	
\$6	210. Michael Saunders, LF, SEA\$4	
.\$10	211. J.P. Arencibia, C, TOR\$6	
.\$10	212. Jarrod Saltalamacchia, C, BOS\$5	
\$6 .\$10	213. Adam Dunn, 1B, CHW\$1 214. Coco Crisp, CF, OAK\$4	
.\$14	215. Adam LaRoche, 1B, WAS\$1	
.\$14	216. Jaime Garcia, SP, STL	
\$4	217. Mike Minor, SP, ATL\$4	
.\$10	218. Andrelton Simmons, SS, ATL\$5	
\$9	219. J.J. Hardy, SS, BAL\$5	
\$9	220 Brandon League RP LAD \$2	
.\$12	221. Leonys Martin, OF, TEX\$3 222. Starling Marte, CF, PIT\$3	
.\$11	222. Starling Marte, CF, PIT\$3	
\$6	223. Vance Worley, SP, MIN\$4	
\$9	224. A.J. Burnett, SP, PIT	
\$9	225. Carlos Ruiz, C, PHI\$5	1

226. Kyle Lohse, SP, MIL ......\$4 227. Ryan Dempster, SP, BOS .....\$4 228. Torii Hunter, CF, DET ......\$3 229. Trevor Plouffe, 3B, MIN .....\$1 230. Todd Frazier, 3B, CIN ......\$1 231. Jon Jay, CF, STL .....\$3 232. Juan Pierre, CF, MIA .....\$3 233. Wil Myers, RF, TB.....\$3 234. Alex Cobb, SP, TB.....\$4 235. Trevor Cahill, SP, ARI .....\$4 236. Adam Eaton, LF, ARI.....\$2 237. John Jaso, C, OAK.....\$3 238. Jason Hammel, SP, BAL ......\$3 
 239. Ryan Vogelsong, SP, SF
 \$3

 240. Kenley Jansen, RP, LAD
 \$1

 241. Everth Cabrera, SS, SD
 \$3

 242. Dayan Viciedo, RF, CHW
 \$2
 243. Peter Bourjos, CF, LAA .....\$1 244. Chad Billingsley, SP, LAD ......\$3 245. Jeremy Hellickson, SP, TB ......\$3 246. Jon Lester, SP, BOS.....\$3 247. Jason Kubel, LF, ARI.....\$1 248. Paul Maholm, SP, ATL .....\$2 249. Kelly Johnson, 2B, TB.....\$1 250. Gavin Floyd, SP, CHW .....\$2 253. Justin Ruggiano, LF, MIA .....\$1 254. Emilio Bonifacio, CF, TOR ......\$1 255. James McDonald, SP, PIT......\$2 258. Tim Hudson, SP, ATL .....\$1 263. Michael Young, 1B, PHI.....\$1 264. Mark Reynolds, 1B, CLE.....\$1 265. Wandy Rodriguez, SP, PIT ......\$1 266. Matt Harrison, SP, TEX ..... 267. Alcides Escobar, SS, KC.....\$1 268. Tommy Hanson, SP, LAA ......\$1 269. Derek Holland, SP, TEX ......\$1 270. Kurt Suzuki, C, WAS ......\$1 271. A.J. Ellis, C, LAD......\$1 272. Carlos Marmol, RP, CHC......\$1 275. Brandon Moss, 1B, OAK......\$0 276. Yonder Alonso, 1B, SD......\$1 277. Bobby Parnell, RP, NYM ......\$1 278. Logan Morrison, LF, MIA ......\$0 279. Alfonso Soriano, LF, CHC ......\$0 280. Michael Brantley, CF, CLE ......\$0 281. Denard Span, CF, WAS.....\$0 282. Jayson Werth, RF, WAS.....\$0 283. Ryan Ludwick, RF, CIN ......\$0 
 283. Ryall Ludwick, RF, Clix
 \$0

 284. David Murphy, LF, TEX
 \$0

 285. Brandon Belt, 1B, SF
 \$0

 286. Colby Rasmus, CF, TOR
 \$0

 287. Lonnie Chisenhall, 3B, CLE
 \$0
 288. Carlos Quentin, LF, SD.......\$0 289. Matt Carpenter, 1B, STL......\$0 293. Jeff Francoeur, RF, KC ......\$0 294. Drew Stubbs, CF, CLE .....\$0 295. Matt Joyce, RF, TB ......\$0 296. Manny Machado, 3B, BAL.....\$0 297. Lucas Duda, LF, NYM ......\$0 298. Raul Ibanez, LF, SEA.....\$0 299. Cody Ross, CF, ARI .....\$0 300. Chris Carter, 1B, HOU.....\$0



# Nando Di Fino

Nanuo Di Fino	
1. Ryan Braun, LF, MIL	\$41
2. Miguel Cabrera, 3B, DET	\$41
3. Mike Trout, CF, LAA	\$37
4. Albert Pujols, 1B, LAA	\$37
5. Matt Kemp, CF, LAD	\$36
<ol> <li>6. Andrew McCutchen, CF, PIT</li> <li>7. Carlos Gonzalez, LF, COL</li> </ol>	\$36
<ol> <li>Carlos Gonzalez, LF, COL</li> <li>B. Giancarlo Stanton, RF, MIA</li> </ol>	\$34
9. Joey Votto, 1B, CIN	
10. Prince Fielder, 1B, DET	\$33
11. Robinson Cano. 2B. NYY	\$37
12. Josh Hamilton, CF, LAA	\$30
13. Evan Longoria, 3B, TB	\$38
14. Adrian Beltre, 3B, TEX 15. Jose Reyes, SS, TOR	\$33
15. Jose Reyes, SS, TOR	\$33
16. Troy Tulowitzki, SS, COL	\$32
<ol> <li>Justin Verlander, SP, DET</li> <li>Stephen Strasburg, SP, WAS</li> </ol>	06¢
19. Dustin Pedroia, 2B, BOS	⊅∠o \$32
20 David Price SP TB	\$29
<ol> <li>Pavia T noc, OT, TD</li></ol>	\$29
22. Clayton Kershaw, SP, LAD	\$27
23. Jacoby Ellsbury, CF, BOS	\$28
24. Jay Bruce, RF, CIN	\$28
25. David Wright, 3B, NYM	\$28
26. Starlin Castro, SS, CHC	\$24
27. Yoenis Cespedes, CF, OAK	\$28
28. Jason Heyward, RF, ATL 29. Ian Desmond, SS, WAS	\$24 ¢22
30 Felix Hernandez SP SEA	ψ22 \$27
30. Felix Hernandez, SP, SEA 31. Elvis Andrus, SS, TEX	\$17
32. Ian Kinsler, 2B. TEX	\$24
33. Buster Posey, C, SF	\$22
<ul><li>33. Buster Posey, C, SF</li><li>34. Edwin Encarnacion, 1B, TOR</li></ul>	\$28
35. Shin-Soo Choo. RF. CIN	\$24
36. Max Scherzer, SP, DET	\$25
37. Bryce Harper, RF, WAS	\$23
38. Mat Latos, SP, CIN 39. Mark Trumbo, LF, LAA	\$∠5 ¢24
40. Justin Upton, RF, ATL	ψ24 \$23
41. Jose Bautista, RF, TOR	\$21
42. Matt Holliday, LF, STL	\$21
43 Jered Weaver SP LAA	\$25
<ul><li>44. Adrian Gonzalez, 1B, LAD</li><li>45. Matt Cain, SP, SF</li></ul>	\$25
45. Matt Cain, SP, SF	\$24
46. Jason Kipnis, 2B, CLE	\$21
47. Cliff Lee, SP, PHI 48. R.A. Dickey, SP, TOR	\$∠1 \$21
49. Allen Craig, 1B, STL	\$19
50. Rickie Weeks. 2B. MIL	\$19
51. CC Sabathia. SP. NYY	\$21
52. Paul Goldschmidt, 1B. ARI	\$21
53. Cole Hamels, SP. PHI	\$20
54. Adam Jones, CF, BAL	\$18
55. Jose Altuve, 2B, HOU	
56. Zack Greinke, SP, LAD 57. Jimmy Rollins, SS, PHI	
58 Asdrubal Cabrera SS CLE	
58. Asdrubal Cabrera, SS, CLE 59. Carlos Santana, C, CLE	\$20
60. Jon Lester, SP, BOS	\$19
61. Brandon Phillips, 2B, CIN	\$15
62. Will Middlebrooks, 3B, BOS	
63. Joe Mauer, C, MIN	
64. Yu Darvish, SP, TEX 65. Yovani Gallardo, SP, MIL	\$19
66. Freddie Freeman, 1B, ATL	۳۵۱۵. ۱۵
67. B.J. Upton, CF, ATL	\$14
68. Ben Zobrist, RF, TB	\$12
69. Billy Butler, 1B, KC	\$14
70. Adam Wainwright, SP, STL 71. Michael Bourn, CF, CLE	\$18
71. Michael Bourn, CF, CLE.	\$10
72. Desmond Jennings, CF, TB	
73. Chris Sale, SP, CHW 74. Madison Bumgarner, SP, SF	əl/ \$17
75. Anthony Rizzo, 1B, CHC	\$13
,	

76. C.J. Wilson, SP, LAA\$ 77. Matt Moore, SP, TB\$ 78. Jeff Samardzija, SP, CHC\$	
77. Matt Moore, SP, TB\$	17   1
79. Mike Moustakas, 3B, KC\$	
80. David Ortiz, DH, BOS\$	
81. Ryan Howard, 1B, PHL\$	12   1
82. Gio Gonzalez, SP, WAS\$	16   1
83. Mike Napoli, C, BOS\$	16   1
84. Craig Kimbrel, RP, ATL\$	20   1
85. Wilin Rosario, C, COL\$	19   1
86. Brett Lawrie, 3B, TOR\$	
87. Dan Haren, SP, WAS\$	
88. Roy Halladay, SP, PHI\$	
89. Todd Frazier, 3B, CIN\$	
00 Aaron Hill 2P API	
90. Aaron Hill, 2B, ARL\$	
91. Lance Lynn, SP, STL\$	
92. Johnny Cueto, SP, CIN\$	
93. Chase Utley, 2B, PHI\$	
94. Kris Medlen, RP, ATL\$	12   1
95. Carl Crawford, LF, LAD\$	10 1
96. Jonathan Papelbon, RP, PHI\$	16   1
97. Jordan Zimmermann, SP, WAS\$	12 1
98. Aramis Ramirez, 3B, MIL\$	
99. David Freese, 3B, STL\$	
100. Pedro Alvarez, 3B, PIT\$	
101. Victor Martinez, DH, DET\$	
102. Chase Headley, 3B, SD\$	12   1
103. Shane Victorino, CF, BOS\$	
104. Chris Davis, RF, BAL\$	
105. Alex Rios, CF, CHW\$	10 1
106. Josh Willingham, LF, MIN	
107. James Shields, SP, KC\$	
108. Hanley Ramirez, 3B, LAD\$	18 1
109. Ian Kennedy, SP, ARI\$	
110. Jesus Montero, C, SEA\$	
111. Josh Rutledge, SS, COL\$	12 1
112. Doug Fister, SP, DET	\$8   1
113 A J Griffin SP OAK	\$8 I 1
114. Brandon Morrow, SP, TOR	\$8 1
115 Andrelton Simmons SS ATI \$	11   1
115. Andrelton Simmons, SS, ATL\$	11   1 \$7   1
115. Andrelton Simmons, SS, ATL\$ 116. Paul Konerko, 1B, CHW	\$7   1
<ul><li>115. Andrelton Simmons, SS, ATL\$</li><li>116. Paul Konerko, 1B, CHW</li><li>117. Carlos Beltran, CF, STL</li></ul>	\$7   1 \$8   1
<ol> <li>Andrelton Simmons, SS, ATL\$</li> <li>Paul Konerko, 1B, CHW</li> <li>Carlos Beltran, CF, STL</li> <li>Pablo Sandoval, 3B, SF\$</li> </ol>	\$7   1 \$8   1 11   1
115. Andrelton Simmons, SS, ATL\$           116. Paul Konerko, 1B, CHW           117. Carlos Beltran, CF, STL           118. Pablo Sandoval, 3B, SF\$           119. J.J. Hardy, SS, BAL	\$7   1 \$8   1 11   1 \$9   1
<ul> <li>115. Andrelton Simmons, SS, ATL\$</li> <li>116. Paul Konerko, 1B, CHW</li> <li>117. Carlos Beltran, CF, STL</li> <li>118. Pablo Sandoval, 3B, SF\$</li> <li>119. J.J. Hardy, SS, BAL</li> <li>120. Danny Espinosa, 2B, WAS\$</li> </ul>	\$7   1 \$8   1 11   1 \$9   1 11   1
<ul> <li>115. Andrelton Simmons, SS, ATL\$</li> <li>116. Paul Konerko, 1B, CHW</li> <li>117. Carlos Beltran, CF, STL</li> <li>118. Pablo Sandoval, 3B, SF\$</li> <li>119. J.J. Hardy, SS, BAL</li> <li>120. Danny Espinosa, 2B, WAS\$</li> <li>121. Brian McCann, C, ATL\$</li> </ul>	\$7   1 \$8   1 11   1 \$9   1 11   1 15   1
<ul> <li>115. Andrelton Simmons, SS, ATL\$</li> <li>116. Paul Konerko, 1B, CHW</li> <li>117. Carlos Beltran, CF, STL</li> <li>118. Pablo Sandoval, 3B, SF\$</li> <li>119. J.J. Hardy, SS, BAL</li> <li>120. Danny Espinosa, 2B, WAS\$</li> <li>121. Brian McCann, C, ATL\$</li> </ul>	\$7   1 \$8   1 11   1 \$9   1 11   1 15   1
115. Andreiton Simmons, SS, ATL\$         116. Paul Konerko, 1B, CHW	\$7   1 \$8   1 11   1 \$9   1 11   1 15   1 16   1
115. Andrelton Simmons, SS, ATL\$         116. Paul Konerko, 1B, CHW	\$7   1 \$8   1 11   1 \$9   1 11   1 15   1 16   1 \$5   1 11   1
115. Andrelton Simmons, SS, ATL\$         116. Paul Konerko, 1B, CHW	\$7   1 \$8   1 11   1 \$9   1 11   1 15   1 16   1 \$5   1 11   1
115. Andrelton Simmons, SS, ATL\$         116. Paul Konerko, 1B, CHW	\$7         1           \$8         1           11         1           \$9         1           15         1           16         1           \$5         1           11         1
115. Andrelton Simmons, SS, ATL\$         116. Paul Konerko, 1B, CHW	\$7         1           \$8         1           11         1           \$9         1           15         1           16         1           \$5         1           11         1           \$5         2           \$8         2
115. Andrelton Simmons, SS, ATL\$         116. Paul Konerko, 1B, CHW	\$7   1 \$8   1 11   1 \$9   1 11   1 5   1 15   1 15   1 15   1 \$5   1 11   1 \$7   2 \$8   2 \$7   2
115. Andrelton Simmons, SS, ATL\$         116. Paul Konerko, 1B, CHW	\$7 1 \$8 1 11 1 \$9 1 11 1 \$5 1 11 1 \$5 1 11 1 \$5 1 11 1 \$7 2 \$8 2 \$7 2 \$2 2
115. Andrelton Simmons, SS, ATL\$         116. Paul Konerko, 1B, CHW	\$7   1 \$8   1 11   1 \$9   1 11   1 \$5   1 11   1 \$5   1 11   1 \$7   2 \$8   2 \$7   2 \$8   2 \$7   2 \$8   2 \$6   2 \$6   2
115. Andrelton Simmons, SS, ATL\$         116. Paul Konerko, 1B, CHW	
<ul> <li>115. Andrelton Simmons, SS, ATL\$</li> <li>116. Paul Konerko, 1B, CHW</li> <li>117. Carlos Beltran, CF, STL</li></ul>	\$7 1 \$8 1 11 1 \$9 1 11 1 5 1 15 1 16 1 15 1 16 1 15 1 11 1 \$5 1 11 1 \$7 2 \$8 2 2 \$7 2 \$87 2 \$\$2 2 \$\$5 2 2 \$\$5 2 2 2 \$\$5 2 2 2 2 \$\$5 2 2 2 \$\$5 2 2 2 2 \$\$5 2 2 2 \$\$5 2 2 2 \$2 \$\$2 2 2 \$\$2 2 2 2 \$\$2 \$\$2 2 2 2 \$\$2 2 2 2 2
<ul> <li>115. Andrelton Simmons, SS, ATL\$</li> <li>116. Paul Konerko, 1B, CHW</li></ul>	
<ul> <li>115. Andrelton Simmons, SS, ATL\$</li> <li>116. Paul Konerko, 1B, CHW</li></ul>	
<ul> <li>115. Andrelton Simmons, SS, ATL\$</li> <li>116. Paul Konerko, 1B, CHW</li></ul>	
<ul> <li>115. Andrelton Simmons, SS, ATL\$</li> <li>116. Paul Konerko, 1B, CHW</li></ul>	
<ul> <li>115. Andrelton Simmons, SS, ATL\$</li> <li>116. Paul Konerko, 1B, CHW</li></ul>	
<ul> <li>115. Andrelton Simmons, SS, ATL\$</li> <li>116. Paul Konerko, 1B, CHW</li></ul>	\$7 1 1 \$8 1 1 1 \$11 1 1 \$11 1 1 \$11 1 1 \$11 1 1 \$11 1 1 1 \$11 1 1 1 \$11 1 1 1 \$11 1 1 1
<ul> <li>115. Andrelton Simmons, SS, ATL\$</li> <li>116. Paul Konerko, 1B, CHW</li></ul>	
<ul> <li>115. Andrelton Simmons, SS, ATL\$</li> <li>116. Paul Konerko, 1B, CHW</li></ul>	
<ul> <li>115. Andrelton Simmons, SS, ATL\$</li> <li>116. Paul Konerko, 1B, CHW</li></ul>	
<ul> <li>115. Andrelton Simmons, SS, ATL\$</li> <li>116. Paul Konerko, 1B, CHW</li></ul>	
<ul> <li>115. Andrelton Simmons, SS, ATL\$</li> <li>116. Paul Konerko, 1B, CHW</li></ul>	
<ul> <li>115. Andrelton Simmons, SS, ATL\$</li> <li>116. Paul Konerko, 1B, CHW</li></ul>	\$7 1 1 \$8 1 1 1 \$1 1 1 1 1 1 1 \$1 1 5 1 5 1 1 2 2 2 2 2 2 2 2 2 2 2 2 2
<ul> <li>115. Andrelton Simmons, SS, ATL\$</li> <li>116. Paul Konerko, 1B, CHW</li></ul>	\$7 1 1 \$8 1 1 1 \$1 1 1 1 1 1 1 1 1 1 1 1 1 1 1 1 1 1 1
<ul> <li>115. Andrelton Simmons, SS, ATL\$</li> <li>116. Paul Konerko, 1B, CHW</li></ul>	\$7 1 1 1 \$8 1 1 1 1 1 1 2 2 2 2 2 2 2 2 2 2 2 2 2
<ul> <li>115. Andrelton Simmons, SS, ATL\$</li> <li>116. Paul Konerko, 1B, CHW</li></ul>	\$7 1 1 1 \$8 1 1 1 1 1 1 2 2 2 2 2 2 2 2 2 2 2 2 2
<ul> <li>115. Andrelton Simmons, SS, ATL\$</li> <li>116. Paul Konerko, 1B, CHW</li></ul>	\$7 1 1 1 \$8 1 1 1 1 1 1 2 2 2 2 2 2 2 2 2 2 2 2 2
<ul> <li>115. Andrelton Simmons, SS, ATL\$</li> <li>116. Paul Konerko, 1B, CHW</li></ul>	\$7 1 1 1 1 1 1 1 1 1 1 1 1 1
<ul> <li>115. Andrelton Simmons, SS, ATL\$</li> <li>116. Paul Konerko, 1B, CHW</li></ul>	\$7 1 1 1 1 1 1 1 1 1 1 1 1 1
<ul> <li>115. Andrelton Simmons, SS, ATL\$</li> <li>116. Paul Konerko, 1B, CHW</li></ul>	\$7 \$1 1 1 1 1 1 1 1 1 1 1 1 1 1
<ul> <li>115. Andrelton Simmons, SS, ATL\$</li> <li>116. Paul Konerko, 1B, CHW</li></ul>	\$7 1 1 1 1 1 1 1 2 2 2 2 2 2 2 2 2 2 2 2 2

151. Jedd Gyorko, 3B, SD.       \$7         152. Kendrys Morales, 1B, SEA.       \$5         153. Denard Span, CF, WAS.       \$3         154. Homer Bailey, SP, CIN       \$5         155. Lorenzo Cain, CF, KC.       \$4         156. Adam LaRoche, 1B, WAS.       \$3         157. Hunter Pence, RF, SF.       \$4         158. Austin Jackson, CF, DET.       \$5         159. Yadier Molina, C, STL.       \$12         160. Everth Cabrera, SS, SD.       \$6         161. Ryan Doumit, C, MIN.       \$11         162. Mariano Rivera, RP, NYY       \$10         163. Justin Ruggiano, LF, MIA.       \$4         164. Anibal Sanchez, SP, DET.       \$5         155. Cody Ross, CF, ARI       \$4         166. Ben Revere, CF, PHI.       \$4         167. Norichika Aoki, OF, MIL.       \$4         168. Jayson Werth, RF, WAS.       \$4         170. Ichiro Suzuki, RF, NYY.       \$4         171. Lonnie Chisenhall, 3B, CLE.       \$5         172. Adam Dunn, 1B, CHW.       \$3         173. Michael Morse, LF, SEA.       \$4         174. Greg Holland, RP, KC.       \$10         175. Wei-Yin Chen, SP, BAL.       \$4         176. Alex Gordon, LF, KC.       \$4         177. Nelso		
152. Kendrys Morales, 1B, SEA\$5         153. Denard Span, CF, WAS\$3         154. Homer Bailey, SP, CIN\$5         155. Lorenzo Cain, CF, KC\$4         156. Adam LaRoche, 1B, WAS\$3         157. Hunter Pence, RF, SF\$4         158. Austin Jackson, CF, DET\$5         159. Yadier Molina, C, STL\$11         160. Everth Cabrera, SS, SD\$6         161. Ryan Doumit, C, MIN\$11         162. Mariano Rivera, RP, NYY\$10         163. Justin Ruggiano, LF, MIA\$4         164. Anibal Sanchez, SP, DET\$5         165. Cody Ross, CF, ARI\$4         166. Ben Revere, CF, PHI\$4         167. Norichika Aoki, OF, MIL\$4         168. Jayson Werth, RF, WAS\$4         170. Ichiro Suzuki, RF, NYY\$4         171. Lonnie Chisenhall, 3B, CLE\$4         172. Adam Dunn, 1B, CHW	151 Jord Cuarka 2D CD	¢7
154. Homer Bailey, SP, CIN       \$5         155. Lorenzo Cain, CF, KC.       \$4         156. Adam LaRoche, 1B, WAS       \$3         157. Hunter Pence, RF, SF       \$4         158. Austin Jackson, CF, DET.       \$5         159. Yadier Molina, C, STL       \$12         160. Everth Cabrera, SS, SD       \$6         161. Ryan Doumit, C, MIN       \$11         162. Mariano Rivera, RP, NYY       \$10         163. Justin Ruggiano, LF, MIA       \$4         164. Anibal Sanchez, SP, DET       \$5         165. Cody Ross, CF, ARI       \$4         166. Ben Revere, CF, PHI       \$4         167. Norichika Aoki, OF, MIL       \$4         168. Jayson Werth, RF, WAS       \$4         170. Ichiro Suzuki, RF, NYY       \$4         171. Lonnie Chisenhall, 3B, CLE       \$5         172. Adam Dunn, 1B, CHW       \$3         173. Michael Morse, LF, SEA       \$4         174. Greg Holland, RP, KC       \$10         175. Wei-Yin Chen, SP, BAL       \$4         176. Alex Gordon, LF, KC       \$10         177. Nelson Cruz, RF, TEX       \$4         178. Joe Nathan, RP, TEX       \$9         179. Sergio Romo, RP, SFL       \$9         180. Antria Perez, RP, CLE	151. Jedu Gyorko, 3B, SD	
154. Homer Bailey, SP, CIN       \$5         155. Lorenzo Cain, CF, KC.       \$4         156. Adam LaRoche, 1B, WAS       \$3         157. Hunter Pence, RF, SF       \$4         158. Austin Jackson, CF, DET.       \$5         159. Yadier Molina, C, STL       \$12         160. Everth Cabrera, SS, SD       \$6         161. Ryan Doumit, C, MIN       \$11         162. Mariano Rivera, RP, NYY       \$10         163. Justin Ruggiano, LF, MIA       \$4         164. Anibal Sanchez, SP, DET       \$5         165. Cody Ross, CF, ARI       \$4         166. Ben Revere, CF, PHI       \$4         167. Norichika Aoki, OF, MIL       \$4         168. Jayson Werth, RF, WAS       \$4         170. Ichiro Suzuki, RF, NYY       \$4         171. Lonnie Chisenhall, 3B, CLE       \$5         172. Adam Dunn, 1B, CHW       \$3         173. Michael Morse, LF, SEA       \$4         174. Greg Holland, RP, KC       \$10         175. Wei-Yin Chen, SP, BAL       \$4         176. Alex Gordon, LF, KC       \$10         177. Nelson Cruz, RF, TEX       \$4         178. Joe Nathan, RP, TEX       \$9         179. Sergio Romo, RP, SFL       \$9         180. Antria Perez, RP, CLE	152. Kendrys Morales, 1B, SEA	\$5
155. Lorenzo Cain, CF, KC.       \$4         156. Adam LaRoche, 1B, WAS.       \$3         157. Hunter Pence, RF, SF       \$4         158. Austin Jackson, CF, DET.       \$5         159. Yadier Molina, C, STL.       \$12         160. Everth Cabrera, SS, SD.       \$6         161. Ryan Doumit, C, MIN.       \$11         162. Mariano Rivera, RP, NYY       \$10         163. Justin Ruggiano, LF, MIA.       \$4         164. Anibal Sanchez, SP, DET.       \$5         165. Cody Ross, CF, ARI       \$4         166. Ben Revere, CF, PHI.       \$4         167. Norichika Aoki, OF, MIL.       \$4         168. Jayson Werth, RF, WAS.       \$4         170. Ichiro Suzuki, RF, NYY.       \$4         171. Lonnie Chisenhall, 3B, CLE.       \$5         172. Adam Dunn, 1B, CHW.       \$3         173. Michael Morse, LF, SEA.       \$4         174. Greg Holland, RP, KC.       \$10         175. Wei-Yin Chen, SP, BAL.       \$4         176. Alex Gordon, LF, KC.       \$4         177. Neison Cruz, RF, TEX.       \$4         178. Joe Nathan, RP, TEX.       \$9         179. Sergio Romo, RP, SF.       \$9         180. Chris Perez, RP, CLE.       \$8         181. Miguel Mont	153. Denard Span, CF, WAS	\$3
155. Lorenzo Cain, CF, KC.       \$4         156. Adam LaRoche, 1B, WAS.       \$3         157. Hunter Pence, RF, SF       \$4         158. Austin Jackson, CF, DET.       \$5         159. Yadier Molina, C, STL.       \$12         160. Everth Cabrera, SS, SD.       \$6         161. Ryan Doumit, C, MIN.       \$11         162. Mariano Rivera, RP, NYY       \$10         163. Justin Ruggiano, LF, MIA.       \$4         164. Anibal Sanchez, SP, DET.       \$5         165. Cody Ross, CF, ARI       \$4         166. Ben Revere, CF, PHI.       \$4         167. Norichika Aoki, OF, MIL.       \$4         168. Jayson Werth, RF, WAS.       \$4         170. Ichiro Suzuki, RF, NYY.       \$4         171. Lonnie Chisenhall, 3B, CLE.       \$5         172. Adam Dunn, 1B, CHW.       \$3         173. Michael Morse, LF, SEA.       \$4         174. Greg Holland, RP, KC.       \$10         175. Wei-Yin Chen, SP, BAL.       \$4         176. Alex Gordon, LF, KC.       \$4         177. Neison Cruz, RF, TEX.       \$4         178. Joe Nathan, RP, TEX.       \$9         179. Sergio Romo, RP, SF.       \$9         180. Chris Perez, RP, CLE.       \$8         181. Miguel Mont	154. Homer Bailey, SP, CIN	\$5
156. Adam LaRoche, 1B, WAS.       \$3         157. Hunter Pence, RF, SF       \$4         158. Austin Jackson, CF, DET.       \$5         159. Yadier Molina, C, STL       \$12         160. Everth Cabrera, SS, SD.       \$6         161. Ryan Doumit, C, MIN.       \$11         162. Mariano Rivera, RP, NYY.       \$10         163. Justin Ruggiano, LF, MIA.       \$4         164. Anibal Sanchez, SP, DET.       \$5         156. Cody Ross, CF, ARI       \$4         166. Ben Revere, CF, PHI.       \$4         167. Norichika Aoki, OF, MIL.       \$4         168. Jayson Werth, RF, WAS.       \$4         169. Domonic Brown, RF, PHI.       \$4         170. Ichiro Suzuki, RF, NYY.       \$4         171. Lonnie Chisenhall, 3B, CLE.       \$5         172. Adam Dunn, 1B, CHW.       \$3         173. Michael Morse, LF, SEA.       \$4         174. Greg Holland, RP, KC.       \$10         175. Wei-Yin Chen, SP, BAL.       \$4         176. Alex Gordon, LF, KC.       \$4         177. Nelson Cruz, RF, TEX.       \$4         178. Joe Nathan, RP, TEX.       \$9         179. Sergio Romo, RP, SF       \$9         180. Chris Perez, RP, CLE.       \$8         181. Miguel Mon	155. Lorenzo Cain, CF, KC	\$4
157. Hunter Pence, RF, SF       \$4         158. Austin Jackson, CF, DET       \$5         159. Yadier Molina, C, STL       \$12         160. Everth Cabrera, SS, SD       \$6         161. Ryan Doumit, C, MIN       \$11         162. Mariano Rivera, RP, NYY       \$10         163. Justin Ruggiano, LF, MIA       \$4         164. Anibal Sanchez, SP, DET       \$5         156. Cody Ross, CF, ARI       \$4         166. Ben Revere, CF, PHI       \$4         167. Norichika Aoki, OF, MIL       \$4         168. Jayson Werth, RF, WAS       \$4         169. Domonic Brown, RF, PHI       \$4         170. Ichiro Suzuki, RF, NYY       \$4         171. Lonnie Chisenhall, 3B, CLE       \$5         172. Adam Dunn, 1B, CHW       \$3         173. Michael Morse, LF, SEA       \$4         176. Alex Gordon, LF, KC       \$4         177. Nelson Cruz, RF, TEX       \$4         178. Joe Nathan, RP, TEX       \$9         179. Sergio Romo, RP, SF       \$9         180. Chris Perez, RP, CLE       \$8         181. Miguel Montero, C, ARI       \$11         182. Clay Buchholz, SP, BOS       \$3         183. Alexi Ogando, RP, TEX       \$4         184. Jarrod Saltalamacchia, C, BO	156 Adam LaRoche 1B WAS	\$3
158. Austin Jackson, CF, DET.       \$5         159. Yadier Molina, C, STL.       \$12         160. Everth Cabrera, SS, SD.       \$6         161. Ryan Doumit, C, MIN.       \$11         162. Mariano Rivera, RP, NYY.       \$10         163. Justin Ruggiano, LF, MIA.       \$4         164. Anibal Sanchez, SP, DET.       \$5         156. Cody Ross, CF, ARI       \$4         166. Ben Revere, CF, PHI.       \$4         167. Norichika Aoki, OF, MIL.       \$4         168. Jayson Werth, RF, WAS.       \$4         169. Domonic Brown, RF, PHI.       \$4         170. Ichiro Suzuki, RF, NYY.       \$4         171. Lonnie Chisenhall, 3B, CLE.       \$5         172. Adam Dunn, 1B, CHW.       \$3         173. Michael Morse, LF, SEA.       \$4         175. Wei-Yin Chen, SP, BAL.       \$4         176. Alex Gordon, LF, KC.       \$4         177. Nelson Cruz, RF, TEX.       \$4         178. Joe Nathan, RP, TEX.       \$9         179. Sergio Romo, RP, SF.       \$9         180. Chris Perez, RP, CLE       \$8         181. Miguel Montero, C, ARI.       \$11         182. Clay Buchholz, SP, BOS.       \$3         183. Alexi Ogando, RP, TEX.       \$4         184. Jaro	157 Hunter Pence RE SE	\$4
159. Yadier Molina, C, STL	158 Austin Jackson CE DET	
160. Everth Cabrera, SS, SD		
161. Ryan Doumit, C, MIN.       \$11         162. Mariano Rivera, RP, NYY       \$10         163. Justin Ruggiano, LF, MIA.       \$4         164. Anibal Sanchez, SP, DET.       \$5         165. Cody Ross, CF, ARI       \$4         166. Ben Revere, CF, PHI.       \$4         167. Norichika Aoki, OF, MIL.       \$4         168. Jayson Werth, RF, WAS.       \$4         169. Domonic Brown, RF, PHI.       \$4         170. Ichiro Suzuki, RF, NYY.       \$4         171. Lonnie Chisenhall, 3B, CLE.       \$5         172. Adam Dunn, 1B, CHW.       \$3         173. Michael Morse, LF, SEA.       \$4         174. Greg Holland, RP, KC.       \$10         175. Wei-Yin Chen, SP, BAL.       \$4         176. Alex Gordon, LF, KC.       \$4         177. Nelson Cruz, RF, TEX.       \$4         177. Nelson Cruz, RF, TEX.       \$4         178. Jayson Motte, SP, BOS.       \$3         183. Alexi Ogando, RP, TEX.       \$4         184. Jarrod Saltalamacchia, C, BOS.       \$11         185. Shaun Marcum, SP, IXAA.       \$2         186. Matt Garza, SP, CHC.       \$2         187. Jason Motte, RP, STL.       \$8         188. Tommy Hanson, SP, LAA.       \$2         199.		φ12 Φ0
162. Mariano Rivera, RP, NYY       \$10         163. Justin Ruggiano, LF, MIA       \$4         164. Anibal Sanchez, SP, DET       \$5         165. Cody Ross, CF, ARI       \$4         166. Ben Revere, CF, PHI       \$4         167. Norichika Aoki, OF, MIL       \$4         168. Jayson Werth, RF, WAS       \$4         169. Domonic Brown, RF, PHI.       \$4         170. Ichiro Suzuki, RF, NYY       \$4         171. Lonnie Chisenhall, 3B, CLE       \$5         172. Adam Dunn, 1B, CHW       \$3         173. Michael Morse, LF, SEA       \$4         176. Alex Gordon, LF, KC       \$10         175. Wei-Yin Chen, SP, BAL       \$4         176. Alex Gordon, LF, KC       \$4         177. Nelson Cruz, RF, TEX       \$4         178. Joe Nathan, RP, TEX       \$9         179. Sergio Romo, RP, SF       \$9         180. Chris Perez, RP, CLE       \$8         181. Miguel Montero, C, ARI       \$11         182. Clay Buchholz, SP, BOS       \$3         183. Alexi Ogando, RP, TEX       \$4         184. Jarrod Saltalamacchia, C, BOS       \$11         185. Shaun Marcum, SP, NYM       \$2         186. Tommy Hanson, SP, LAA       \$2         187. Jason Motte, RP, STL<	160. Everth Cabrera, SS, SD	
163. Justin Ruggiano, LF, MIA.       \$4         164. Anibal Sanchez, SP, DET.       \$5         165. Cody Ross, CF, ARI.       \$4         166. Ben Revere, CF, PHI.       \$4         167. Norichika Aoki, OF, MIL.       \$4         168. Jayson Werth, RF, WAS.       \$4         169. Domonic Brown, RF, PHI.       \$4         169. Domonic Brown, RF, PHI.       \$4         170. Ichiro Suzuki, RF, NYY.       \$4         171. Lonnie Chisenhall, 3B, CLE.       \$5         172. Adam Dunn, 1B, CHW.       \$3         173. Michael Morse, LF, SEA.       \$4         174. Greg Holland, RP, KC.       \$10         175. Wei-Yin Chen, SP, BAL.       \$4         176. Alex Gordon, LF, KC.       \$14         177. Nelson Cruz, RF, TEX.       \$4         178. Joe Nathan, RP, TEX.       \$9         180. Chris Perez, RP, CLE       \$8         181. Miguel Montero, C, ARI.       \$11         182. Clay Buchholz, SP, BOS       \$3         183. Alexi Ogando, RP, TEX.       \$4         184. Jarrod Saltalamacchia, C, BOS.       \$11         185. Shaun Marcum, SP, NYM.       \$2         186. Tommy Hanson, SP, LAA.       \$2         187. Jason Motte, RP, STL.       \$8         188		
164. Anibal Sanchez, SP, DET\$5         165. Cody Ross, CF, ARI      \$4         166. Ben Revere, CF, PHI\$4         167. Norichika Aoki, OF, MIL\$4         168. Jayson Werth, RF, WAS\$4         169. Domonic Brown, RF, PHI\$4         170. Ichiro Suzuki, RF, NYY\$4         170. Ichiro Suzuki, RF, NYY\$4         171. Lonnie Chisenhall, 3B, CLE\$5         172. Adam Dunn, 1B, CHW\$3         173. Michael Morse, LF, SEA\$4         174. Greg Holland, RP, KC\$4         175. Wei-Yin Chen, SP, BAL\$4         176. Nelson Cruz, RF, TEX\$4         177. Nelson Cruz, RF, TEX\$9         179. Sergio Romo, RP, SF	162. Mariano Rivera, RP, NYY	\$10
164. Anibal Sanchez, SP, DET\$5         165. Cody Ross, CF, ARI      \$4         166. Ben Revere, CF, PHI\$4         167. Norichika Aoki, OF, MIL\$4         168. Jayson Werth, RF, WAS\$4         169. Domonic Brown, RF, PHI\$4         170. Ichiro Suzuki, RF, NYY\$4         170. Ichiro Suzuki, RF, NYY\$4         171. Lonnie Chisenhall, 3B, CLE\$5         172. Adam Dunn, 1B, CHW\$3         173. Michael Morse, LF, SEA\$4         174. Greg Holland, RP, KC\$4         175. Wei-Yin Chen, SP, BAL\$4         176. Nelson Cruz, RF, TEX\$4         177. Nelson Cruz, RF, TEX\$9         179. Sergio Romo, RP, SF	163. Justin Ruggiano, LF, MIA	\$4
165. Cody Ross, CF, ARI.       \$4         166. Ben Revere, CF, PHI       \$4         167. Norichika Aoki, OF, MIL.       \$4         168. Jayson Werth, RF, WAS.       \$4         169. Domonic Brown, RF, PHI.       \$4         170. Ichiro Suzuki, RF, NYY.       \$4         171. Lonnie Chisenhall, 3B, CLE.       \$5         172. Adam Dunn, 1B, CHW.       \$3         173. Michael Morse, LF, SEA.       \$4         174. Greg Holland, RP, KC.       \$10         175. Wei-Yin Chen, SP, BAL.       \$4         176. Alex Gordon, LF, KC.       \$4         177. Nelson Cruz, RF, TEX.       \$4         178. Joe Nathan, RP, TEX.       \$9         179. Sergio Romo, RP, SF.       \$9         180. Chris Perez, RP, CLE       \$8         181. Miguel Montero, C, ARI.       \$11         182. Clay Buchholz, SP, BOS       \$3         183. Alexi Ogando, RP, TEX.       \$4         184. Jarrod Saltalamacchia, C, BOS.       \$11         185. Shaun Marcum, SP, IAA.       \$2         187. Jason Motte, RP, STL.       \$8         188. Tommy Hanson, SP, LAA.       \$2         189. Dexter Fowler, CF, COL.       \$4         190. Salvador Perez, C, KC.       \$11         191. Hiroki	164. Anibal Sanchez, SP. DET	\$5
166. Ben Revere, CF, PHI.       \$4         167. Norichika Aoki, OF, MIL.       \$4         168. Jayson Werth, RF, WAS.       \$4         169. Domoic Brown, RF, PHI.       \$4         170. Ichiro Suzuki, RF, NYY.       \$4         171. Lonnie Chisenhall, 3B, CLE.       \$5         172. Adam Dunn, 1B, CHW.       \$3         173. Michael Morse, LF, SEA.       \$4         174. Greg Holland, RP, KC.       \$10         175. Wei-Yin Chen, SP, BAL.       \$4         176. Alex Gordon, LF, KC.       \$4         177. Nelson Cruz, RF, TEX.       \$4         176. Alex Gordon, RP, SF       \$9         180. Chris Perez, RP, CLE.       \$8         181. Miguel Montero, C, ARI.       \$11         182. Clay Buchholz, SP, BOS.       \$3         183. Alexi Ogando, RP, TEX.       \$4         184. Jarrod Saltalamacchia, C, BOS.       \$11         185. Shaun Marcum, SP, NYM.       \$2         186. Matt Garza, SP, CHC.       \$2         187. Jason Motte, RP, STL.       \$8         188. Tommy Hanson, SP, LAA.       \$2         189. Dexter Fowler, CF, COL.       \$4         190. Salvador Perez, C, KC.       \$11         191. Hiroki Kuroda, SP, NYY.       \$2         192. E	165. Cody Ross, CF, ARI	\$4
167. Norichika Aoki, OF, MIL	166 Bon Rovero CE PHI	¢1
168. Jayson Werth, RF, WAS		
169. Domonic Brown, RF, PHI.       \$4         170. Ichiro Suzuki, RF, NYY       \$4         171. Lonnie Chisenhall, 3B, CLE       \$5         172. Adam Dunn, 1B, CHW.       \$3         173. Michael Morse, LF, SEA.       \$4         174. Greg Holland, RP, KC.       \$10         175. Wei-Yin Chen, SP, BAL       \$4         176. Alex Gordon, LF, KC.       \$4         177. Nelson Cruz, RF, TEX.       \$4         178. Joe Nathan, RP, TEX       \$4         179. Sergio Romo, RP, SF       \$9         170. Chris Perez, RP, CLE       \$3         171. Biz Clay Buchholz, SP, BOS       \$33         174. Batti Garza, SP, CHC       \$2         175. Shaun Marcum, SP, NYM       \$2         176. Matt Garza, SP, CHC       \$2         177. Jason Motte, RP, STL       \$8         178. Tommy Hanson, SP, LAA       \$2         179. Salvador Perez, C, KC.       \$11 <td></td> <td></td>		
170. Ichiro Suzuki, RF, NYY.       \$4         171. Lonnie Chisenhall, 3B, CLE.       \$5         172. Adam Dunn, 1B, CHW.       \$3         173. Michael Morse, LF, SEA.       \$4         174. Greg Holland, RP, KC.       \$10         175. Wei-Yin Chen, SP, BAL.       \$4         176. Alex Gordon, LF, KC.       \$4         177. Nelson Cruz, RF, TEX.       \$4         178. Joe Nathan, RP, TEX.       \$9         179. Sergio Romo, RP, SF.       \$9         180. Chris Perez, RP, CLE       \$8         181. Miguel Montero, C, ARI.       \$11         182. Clay Buchholz, SP, BOS       \$3         183. Alexi Ogando, RP, TEX.       \$4         184. Jarrod Saltalamacchia, C, BOS.       \$11         185. Shaun Marcum, SP, NYM.       \$2         186. Matt Garza, SP, CHC.       \$2         187. Jason Motte, RP, STL.       \$8         188. Tommy Hanson, SP, LAA.       \$2         199. Davter Fowler, CF, COL.       \$4         190. Salvador Perez, C, KC.       \$11         191. Hiroki Kuroda, SP, NYY.       \$2         192. Emilio Bonifacio, CF, TOR.       \$2         193. John Axford, RP, MIL.       \$7         194. Rafael Soriano, RP, WAS.       \$7         195.	168. Jayson Werth, RF, WAS	\$4
171. Lonnie Chisenhall, 3B, CLE.       \$5         172. Adam Dunn, 1B, CHW.       \$3         173. Michael Morse, LF, SEA.       \$4         174. Greg Holland, RP, KC.       \$10         175. Wei-Yin Chen, SP, BAL.       \$4         176. Alex Gordon, LF, KC.       \$4         177. Nelson Cruz, RF, TEX.       \$4         178. Joe Nathan, RP, TEX.       \$9         179. Sergio Romo, RP, SF       \$9         180. Chris Perez, RP, CLE       \$8         181. Miguel Montero, C, ARI.       \$11         182. Clay Buchholz, SP, BOS       \$3         183. Alexi Ogando, RP, TEX.       \$4         184. Jarrod Saltalamacchia, C, BOS.       \$11         185. Shaun Marcum, SP, NYM.       \$2         186. Matt Garza, SP, CHC       \$2         187. Jason Motte, RP, STL.       \$8         188. Tommy Hanson, SP, LAA.       \$2         199. Dexter Fowler, CF, COL.       \$4         190. Salvador Perez, C, KC.       \$11         191. Hiroki Kuroda, SP, NYY.       \$2         192. Emilio Bonifacio, CF, TOR.       \$2         193. John Axford, RP, MIL.       \$7         194. Rafael Soriano, RP, WAS.       \$7         195. Kevin Youkilis, 3B, NYY.       \$3         196.	169. Domonic Brown, RF, PHI	\$4
172. Adam Dunn, 1B, CHW.       \$3         173. Michael Morse, LF, SEA.       \$4         174. Greg Holland, RP, KC.       \$10         175. Wei-Yin Chen, SP, BAL       \$4         176. Alex Gordon, LF, KC.       \$4         177. Nelson Cruz, RF, TEX       \$4         178. Joe Nathan, RP, TEX       \$9         179. Sergio Romo, RP, SF       \$9         180. Chris Perez, RP, CLE       \$8         181. Miguel Montero, C, ARI       \$11         182. Clay Buchholz, SP, BOS       \$3         183. Alexi Ogando, RP, TEX       \$4         184. Jarrod Saltalamacchia, C, BOS       \$11         185. Shaun Marcum, SP, NYM       \$2         186. Matt Garza, SP, CHC       \$2         187. Jason Motte, RP, STL       \$8         188. Tommy Hanson, SP, LAA       \$2         189. Dexter Fowler, CF, COL       \$4         90. Salvador Perez, C, KC       \$11         191. Hiroki Kuroda, SP, NYY       \$2         192. Emilio Bonifacio, CF, TOR       \$2         193. John Axford, RP, MIL       \$7         194. Rafael Soriano, RP, WAS       \$7         195. Kevin Youkilis, 3B, NYY       \$3         196. Michael Cuddyer, RF, COL       \$1         197. Dan Straily, SP, OAK	170. Ichiro Suzuki, RF, NYY	\$4
172. Adam Dunn, 1B, CHW.       \$3         173. Michael Morse, LF, SEA.       \$4         174. Greg Holland, RP, KC.       \$10         175. Wei-Yin Chen, SP, BAL       \$4         176. Alex Gordon, LF, KC.       \$4         177. Nelson Cruz, RF, TEX       \$4         178. Joe Nathan, RP, TEX       \$9         179. Sergio Romo, RP, SF       \$9         180. Chris Perez, RP, CLE       \$8         181. Miguel Montero, C, ARI       \$11         182. Clay Buchholz, SP, BOS       \$3         183. Alexi Ogando, RP, TEX       \$4         184. Jarrod Saltalamacchia, C, BOS       \$11         185. Shaun Marcum, SP, NYM       \$2         186. Matt Garza, SP, CHC       \$2         187. Jason Motte, RP, STL       \$8         188. Tommy Hanson, SP, LAA       \$2         189. Dexter Fowler, CF, COL       \$4         90. Salvador Perez, C, KC       \$11         191. Hiroki Kuroda, SP, NYY       \$2         192. Emilio Bonifacio, CF, TOR       \$2         193. John Axford, RP, MIL       \$7         194. Rafael Soriano, RP, WAS       \$7         195. Kevin Youkilis, 3B, NYY       \$3         196. Michael Cuddyer, RF, COL       \$1         197. Dan Straily, SP, OAK	171. Lonnie Chisenhall, 3B, CLE	\$5
173. Michael Morse, LF, SEA	172. Adam Dunn, 1B, CHW	\$3
174. Greg Holland, RP, KC.       \$10         175. Wei-Yin Chen, SP, BAL       \$4         176. Alex Gordon, LF, KC.       \$4         177. Nelson Cruz, RF, TEX.       \$4         177. Nelson Cruz, RF, TEX.       \$4         178. Joe Nathan, RP, TEX.       \$9         179. Sergio Romo, RP, SF       \$9         180. Chris Perez, RP, CLE       \$8         181. Miguel Montero, C, ARI.       \$11         182. Clay Buchholz, SP, BOS       \$3         183. Alexi Ogando, RP, TEX       \$4         184. Jarrod Saltalamacchia, C, BOS.       \$11         185. Shaun Marcum, SP, NYM.       \$2         186. Matt Garza, SP, CHC       \$2         187. Jason Motte, RP, STL.       \$8         188. Tommy Hanson, SP, LAA       \$2         199. Dexter Fowler, CF, COL       \$4         190. Salvador Perez, C, KC.       \$11         191. Hiroki Kuroda, SP, NYY       \$2         192. Emilio Bonifacio, CF, TOR       \$2         193. John Axford, RP, MIL       \$7         194. Rafael Soriano, RP, WAS       \$7         195. Kevin Youkilis, 3B, NYY       \$3         196. Michael Cuddyer, RF, COL       \$1         197. Dan Straily, SP, OAK       \$2         198. Pane Ludwick,	173 Michael Morse J F SEA	\$4
175. Wei-Yin Chen, SP, BAL       \$4         176. Alex Gordon, LF, KC       \$4         177. Nelson Cruz, RF, TEX       \$4         178. Joe Nathan, RP, TEX       \$9         179. Sergio Romo, RP, SF       \$9         180. Chris Perez, RP, CLE       \$8         181. Miguel Montero, C, ARI       \$11         182. Clay Buchholz, SP, BOS       \$3         183. Alexi Ogando, RP, TEX       \$4         184. Jarrod Saltalamacchia, C, BOS       \$11         185. Shaun Marcum, SP, NYM       \$2         186. Matt Garza, SP, CHC       \$2         187. Jason Motte, RP, STL       \$8         188. Tommy Hanson, SP, LAA       \$2         199. Dexter Fowler, CF, COL       \$4         190. Salvador Perez, C, KC       \$11         191. Hiroki Kuroda, SP, NYY       \$2         192. Emilio Bonifacio, CF, TOR       \$2         193. John Axford, RP, MIL       \$7         194. Rafael Soriano, RP, WAS       \$7         195. Kevin Youkilis, 3B, NYY       \$3         196. Michael Cuddyer, RF, COL       \$1         197. Dan Straily, SP, OAK       \$2         198. Drew Stubbs, CF, CLE       \$3         199. Ryan Ludwick, RF, CIN       \$3         201. Martin Prado, LF, ARI </td <td></td> <td></td>		
176. Alex Gordon, LF, KC		
177. Nelson Cruz, RF, TEX\$4         178. Joe Nathan, RP, TEX\$9         179. Sergio Romo, RP, SF\$9         180. Chris Perez, RP, CLE         181. Miguel Montero, C, ARI\$11         182. Clay Buchholz, SP, BOS         183. Alexi Ogando, RP, TEX\$8         184. Jarrod Saltalamacchia, C, BOS\$11         185. Shaun Marcum, SP, NYM\$2         186. Matt Garza, SP, CHC\$2         187. Jason Motte, RP, STL\$8         188. Tommy Hanson, SP, LAA\$2         189. Dexter Fowler, CF, COL\$4         190. Salvador Perez, C, KC\$11         191. Hiroki Kuroda, SP, NYY\$2         192. Emilio Bonifacio, CF, TOR\$2         193. John Axford, RP, MIL\$7         194. Rafael Soriano, RP, WAS\$7         195. Kevin Youkilis, 3B, NYY\$3         196. Michael Cuddyer, RF, COL\$1         197. Dan Straily, SP, OAK\$2         208. Drew Stubbs, CF, CLE\$3         209. Ryan Ludwick, RF, CIN\$3         200. Mike Minor, SP, ATL\$2         201. Martin Prado, LF, ARI\$2         202. Colby Rasmus, CF, TOR\$3         203. Jenemy Hellickson, SP, TB\$2         204. Torii Hunter, CF, DET\$2         205. J.J. Putz, RP, ARI\$1         206. Garrett Jones, T		
178. Joe Nathan, RP, TEX       \$9         179. Sergio Romo, RP, SF       \$9         180. Chris Perez, RP, CLE       \$8         811. Miguel Montero, C, ARI       \$11         182. Clay Buchholz, SP, BOS       \$3         183. Alexi Ogando, RP, TEX       \$4         184. Jarrod Saltalamacchia, C, BOS       \$11         185. Shaun Marcum, SP, NYM       \$2         186. Matt Garza, SP, CHC       \$2         187. Jason Motte, RP, STL       \$8         188. Tommy Hanson, SP, LAA       \$2         190. Salvador Perez, C, KC       \$11         191. Hiroki Kuroda, SP, NYY       \$2         192. Emilio Bonifacio, CF, TOR       \$2         193. John Axford, RP, MIL       \$7         194. Rafael Soriano, RP, WAS       \$7         195. Kevin Youkilis, 3B, NYY       \$3         196. Michael Cuddyer, RF, COL       \$1         197. Dan Straily, SP, OAK       \$2         198. Drew Stubbs, CF, CLE       \$3         2001. Martin Prado, LF, ARI       \$2         2011. Martin Prado, LF, ARI       \$2         202. Colby Rasmus, CF, TOR       \$3         203. Jeremy Hellickson, SP, TB       \$2         204. Torii Hunter, CF, DET       \$2         205. J.J. Putz, RP,	170. AIEX GUIUUII, LF, NG	
179. Sergio Romo, RP, SF       \$9         180. Chris Perez, RP, CLE       \$8         181. Miguel Montero, C, ARI       \$11         182. Clay Buchholz, SP, BOS       \$3         183. Alexi Ogando, RP, TEX       \$4         184. Jarrod Saltalamacchia, C, BOS       \$11         185. Shaun Marcum, SP, NYM       \$2         186. Matt Garza, SP, CHC       \$2         187. Jason Motte, RP, STL       \$8         188. Tommy Hanson, SP, LAA       \$2         189. Dexter Fowler, CF, COL       \$4         190. Salvador Perez, C, KC       \$11         191. Hiroki Kuroda, SP, NYY       \$2         192. Emilio Bonifacio, CF, TOR       \$2         193. John Axford, RP, MIL       \$7         194. Rafael Soriano, RP, WAS       \$7         195. Kevin Youkilis, 3B, NYY       \$3         196. Michael Cuddyer, RF, COL       \$1         197. Dan Straily, SP, OAK       \$2         198. Branchou, K, RF, CIN       \$3         200. Mike Minor, SP, ATL       \$2         201. Martin Prado, LF, ARI       \$2         202. Colby Rasmus, CF, TOR       \$3         203. Jeremy Hellickson, SP, TB       \$2         204. Torii Hunter, CF, DET       \$2         205. J.J. Putz, RP, A	177. INVERSON GRUZ, KF, TEX	
180. Chris Perez, RP, CLE       \$8         181. Miguel Montero, C, ARI       \$11         182. Clay Buchholz, SP, BOS       \$3         183. Alexi Ogando, RP, TEX       \$4         184. Jarrod Saltalamacchia, C, BOS       \$11         185. Shaun Marcum, SP, NYM       \$2         186. Matt Garza, SP, CHC       \$2         187. Jason Motte, RP, STL       \$8         188. Tommy Hanson, SP, LAA       \$2         189. Dexter Fowler, CF, COL       \$4         190. Salvador Perez, C, KC       \$11         191. Hiroki Kuroda, SP, NYY       \$2         192. Emilio Bonifacio, CF, TOR       \$2         193. John Axford, RP, MIL       \$7         194. Rafael Soriano, RP, WAS       \$7         195. Kevin Youkilis, 3B, NYY       \$3         196. Michael Cuddyer, RF, COL       \$1         197. Dan Straily, SP, OAK       \$2         198. Drew Stubbs, CF, CLE       \$3         199. Ryan Ludwick, RF, CIN       \$3         200. Mike Minor, SP, ATL       \$2         201. Martin Prado, LF, ARI       \$2         202. Colby Rasmus, CF, TOR       \$3         203. Jeremy Hellickson, SP, TB       \$2         204. Torii Hunter, CF, DET       \$2         205. J.J. Putz, RP,	178. Joe Nathan, RP, TEX	\$9
181. Miguel Montero, C, ARI.       \$11         182. Clay Buchholz, SP, BOS       \$3         183. Alexi Ogando, RP, TEX       \$4         184. Jarrod Saltalamacchia, C, BOS       \$11         185. Shaun Marcum, SP, NYM       \$2         186. Matt Garza, SP, CHC       \$2         187. Jason Motte, RP, STL       \$8         188. Tommy Hanson, SP, LAA       \$2         189. Dexter Fowler, CF, COL       \$4         190. Salvador Perez, C, KC       \$11         191. Hiroki Kuroda, SP, NYY       \$2         192. Emilio Bonifacio, CF, TOR       \$2         193. John Axford, RP, MIL       \$7         194. Rafael Soriano, RP, WAS       \$7         195. Kevin Youkilis, 3B, NYY       \$3         196. Michael Cuddyer, RF, COL       \$1         197. Dan Straily, SP, OAK       \$2         208. Drew Stubbs, CF, CLE       \$3         209. Ryan Ludwick, RF, CIN       \$3         200. Mike Minor, SP, ATL       \$2         201. Martin Prado, LF, ARI       \$2         202. Colby Rasmus, CF, TOR       \$3         203. Jeremy Hellickson, SP, TB       \$2         204. Torii Hunter, CF, DET       \$2         205. J.J. Putz, RP, ARI       \$1         206. Garrett Jones,		
182. Clay Buchholz, SP, BOS       \$3         183. Alexi Ogando, RP, TEX       \$4         184. Jarrod Saltalamacchia, C, BOS       \$1         185. Shaun Marcum, SP, NYM       \$2         186. Matt Garza, SP, CHC       \$2         187. Jason Motte, RP, STL       \$8         188. Tommy Hanson, SP, LAA       \$2         189. Dexter Fowler, CF, COL       \$4         190. Salvador Perez, C, KC       \$11         191. Hiroki Kuroda, SP, NYY       \$2         192. Emilio Bonifacio, CF, TOR       \$2         193. John Axford, RP, MIL       \$7         194. Rafael Soriano, RP, WAS       \$7         195. Kevin Youkilis, 3B, NYY       \$3         196. Michael Cuddyer, RF, COL       \$1         197. Dan Straily, SP, OAK       \$2         201. Martin Prado, LF, ARI       \$2         202. Colby Rasmus, CF, TOR       \$3         203. Jeremy Hellickson, SP, TB       \$2         204. Torii Hunter, CF, DET       \$2         205. J.J. Putz, RP, ARI       \$6         206. Trevor Bauer, SP, CLE       \$1         207. Drew Smyly, SP, DET       \$1         208. Brandon McCarthy, SP, ARI       \$1         209. Garrett Jones, 1B, PIT       \$0         201. Vance Worley,	180. Chris Perez, RP, CLE	\$8
183. Alexi Ogando, RP, TEX       \$4         184. Jarrod Saltalamacchia, C, BOS       \$11         185. Shaun Marcum, SP, NYM       \$2         186. Matt Garza, SP, CHC       \$2         187. Jason Motte, RP, STL       \$8         188. Tommy Hanson, SP, LAA       \$2         189. Dexter Fowler, CF, COL       \$4         190. Salvador Perez, C, KC.       \$11         191. Hiroki Kuroda, SP, NYY       \$2         192. Emilio Bonifacio, CF, TOR       \$2         193. John Axford, RP, MIL       \$7         194. Rafael Soriano, RP, WAS       \$7         195. Kevin Youkilis, 3B, NYY       \$3         396. Michael Cuddyer, RF, COL       \$1         197. Dan Straily, SP, OAK       \$2         201. Martin Prado, LF, ARI       \$2         202. Colby Rasmus, CF, TOR       \$3         203. Jeremy Hellickson, SP, TB       \$2         204. Torii Hunter, CF, DET       \$2         205. J.J. Putz, RP, ARI       \$6         206. Trevor Bauer, SP, CLE       \$1         207. Drew Smyly, SP, DET       \$1         208. Brandon McCarthy, SP, ARI       \$1         209. Garrett Jones, 1B, PIT       \$0         201. Vance Worley, SP, MIN       \$1         211. Leonys Marti	181. Miguel Montero, C, ARI	\$11
183. Alexi Ogando, RP, TEX       \$4         184. Jarrod Saltalamacchia, C, BOS       \$11         185. Shaun Marcum, SP, NYM       \$2         186. Matt Garza, SP, CHC       \$2         187. Jason Motte, RP, STL       \$8         188. Tommy Hanson, SP, LAA       \$2         189. Dexter Fowler, CF, COL       \$4         190. Salvador Perez, C, KC.       \$11         191. Hiroki Kuroda, SP, NYY       \$2         192. Emilio Bonifacio, CF, TOR       \$2         193. John Axford, RP, MIL       \$7         194. Rafael Soriano, RP, WAS       \$7         195. Kevin Youkilis, 3B, NYY       \$3         396. Michael Cuddyer, RF, COL       \$1         197. Dan Straily, SP, OAK       \$2         201. Martin Prado, LF, ARI       \$2         202. Colby Rasmus, CF, TOR       \$3         203. Jeremy Hellickson, SP, TB       \$2         204. Torii Hunter, CF, DET       \$2         205. J.J. Putz, RP, ARI       \$6         206. Trevor Bauer, SP, CLE       \$1         207. Drew Smyly, SP, DET       \$1         208. Brandon McCarthy, SP, ARI       \$1         209. Garrett Jones, 1B, PIT       \$0         201. Vance Worley, SP, MIN       \$1         211. Leonys Marti	182. Clav Buchholz, SP. BOS	\$3
184. Jarrod Šaltalamacchia, C, BOS\$11         185. Shaun Marcum, SP, NYM\$2         186. Matt Garza, SP, CHC         187. Jason Motte, RP, STL\$8         188. Tommy Hanson, SP, LAA         190. Salvador Perez, C, KC\$11         191. Hiroki Kuroda, SP, NYY\$2         192. Emilio Bonifacio, CF, TOR         192. Emilio Bonifacio, CF, TOR         193. John Axford, RP, MIL         194. Rafael Soriano, RP, WAS         195. Kevin Youkilis, 3B, NYY\$3         196. Michael Cuddyer, RF, COL         197. Dan Straily, SP, OAK         198. Drew Stubbs, CF, CLE         199. Ryan Ludwick, RF, CIN         199. Ryan Ludwick, RF, CIN         201. Martin Prado, LF, ARI         202. Colby Rasmus, CF, TOR         203. Jeremy Hellickson, SP, TB         204. Torii Hunter, CF, DET         205. J.J. Putz, RP, ARI         206. Grrevor Bauer, SP, CLE         207. Drew Smyly, SP, DET         208. Brandon McCarthy, SP, ARI         209. Garrett Jones, 1B, PIT         209. Garrett Jones, RF, TB         211. Leonys Martin, OF, TEX         213. Vil Myers, RF, TB         214. Stephen Drew, SS, BOS         215. Josh Reddick, LF, OAK         216. Josh Reddick, LF, OAK         2	183 Alexi Ogando RP TEX	\$4
185. Shaun Marcum, SP, NYM\$2         186. Matt Garza, SP, CHC       \$2         187. Jason Motte, RP, STL\$8         188. Tommy Hanson, SP, LAA       \$2         189. Dexter Fowler, CF, COL       \$4         190. Salvador Perez, C, KC.       \$11         191. Hiroki Kuroda, SP, NYY\$2       \$2         192. Emilio Bonifacio, CF, TOR       \$2         193. John Axford, RP, MIL       \$7         194. Rafael Soriano, RP, WAS       \$7         195. Kevin Youkilis, 3B, NYY       \$3         196. Michael Cuddyer, RF, COL       \$1         197. Dan Straily, SP, OAK       \$2         198. Drew Stubbs, CF, CLE       \$3         199. Ryan Ludwick, RF, CIN       \$3         200. Mike Minor, SP, ATL       \$2         201. Martin Prado, LF, ARI       \$2         202. Colby Rasmus, CF, TOR       \$3         203. Jeremy Hellickson, SP, TB       \$2         204. Torii Hunter, CF, DET       \$2         205. J.J. Putz, RP, ARI       \$1         206. Garrett Jones, 1B, PIT       \$1         208. Brandon McCarthy, SP, ARI       \$1         209. Garrett Jones, 1B, PIT       \$1         210. Vance Worley, SP, MIN       \$1         211. Leonys Martin, OF, TEX	184 Jarrod Saltalamacchia C BOS	\$11
186. Matt Garza, SP, CHC       \$2         187. Jason Motte, RP, STL       \$8         188. Tommy Hanson, SP, LAA       \$2         189. Dexter Fowler, CF, COL       \$4         190. Salvador Perez, C, KC       \$11         191. Hiroki Kuroda, SP, NYY       \$2         192. Emilio Bonifacio, CF, TOR       \$2         193. John Axford, RP, MIL       \$7         194. Rafael Soriano, RP, WAS       \$7         195. Kevin Youkilis, 3B, NYY       \$3         196. Michael Cuddyer, RF, COL       \$1         197. Dan Straily, SP, OAK       \$2         198. Drew Stubbs, CF, CLE       \$3         200. Mike Minor, SP, ATL       \$2         201. Martin Prado, LF, ARI       \$2         202. Colby Rasmus, CF, TOR       \$3         203. Jeremy Hellickson, SP, TB       \$2         204. Torii Hunter, CF, DET       \$2         205. J.J. Putz, RP, ARI       \$1         206. Trevor Bauer, SP, CLE       \$1         207. Drew Smyly, SP, DET       \$1         208. Brandon McCarthy, SP, ARI       \$1         209. Garrett Jones, 1B, PIT       \$0         210. Vance Worley, SP, MIN       \$1         211. Leonys Martin, OF, TEX       \$3         212. Alfonso Soriano, LF, CHC	185 Shoup Marcum SD NVM	¢11
187. Jason Motte, RP, STL	105. Shaun Marculli, SF, NTW	
188. Tommy Hanson, SP, LAA       \$2         189. Dexter Fowler, CF, COL       \$4         190. Salvador Perez, C, KC.       \$11         191. Hiroki Kuroda, SP, NYY       \$2         192. Emilio Bonifacio, CF, TOR       \$2         193. John Axford, RP, MIL       \$7         194. Rafael Soriano, RP, WAS       \$7         195. Kevin Youkilis, 3B, NYY       \$3         396. Michael Cuddyer, RF, COL       \$1         197. Dan Straily, SP, OAK       \$2         198. Drew Stubbs, CF, CLE       \$3         199. Ryan Ludwick, RF, CIN       \$3         200. Mike Minor, SP, ATL       \$2         201. Martin Prado, LF, ARI       \$2         202. Colby Rasmus, CF, TOR       \$3         203. Jeremy Hellickson, SP, TB       \$2         204. Torii Hunter, CF, DET       \$2         205. J.J. Putz, RP, ARI       \$6         206. Trevor Bauer, SP, CLE       \$1         207. Drew Smyly, SP, DET       \$1         208. Brandon McCarthy, SP, ARI       \$1         209. Garrett Jones, 1B, PIT       \$1         209. Garrett Jones, NB, CF, CHC       \$1         211. Leonys Martin, OF, TEX       \$3         212. Alfonso Soriano, LF, CHC       \$1         213. Wil Myers, R		
189. Dexter Fowler, CF, COL       \$4         190. Salvador Perez, C, KC.       \$11         191. Hiroki Kuroda, SP, NYY.       \$2         192. Emilio Bonifacio, CF, TOR.       \$2         193. John Axford, RP, MIL       \$7         194. Rafael Soriano, RP, WAS.       \$7         195. Kevin Youkilis, 3B, NYY.       \$3         196. Michael Cuddyer, RF, COL       \$1         197. Dan Straily, SP, OAK       \$2         198. Drew Stubbs, CF, CLE       \$3         199. Ryan Ludwick, RF, CIN       \$3         200. Mike Minor, SP, ATL       \$2         201. Martin Prado, LF, ARI       \$2         202. Colby Rasmus, CF, TOR       \$3         203. Jeremy Hellickson, SP, TB       \$2         204. Torii Hunter, CF, DET       \$2         205. J.J. Putz, RP, ARI       \$1         207. Drew Smyly, SP, DET       \$1         208. Brandon McCarthy, SP, ARI       \$1         209. Garrett Jones, 1B, PIT       \$0         210. Warten, RF, TB       \$2         211. Leonys Martin, OF, TEX       \$3         212. Alfonso Soriano, LF, CHC       \$1         213. Wil Myers, RF, TB       \$1         214. Stephen Drew, SS, BOS       \$4         215. Andre Ethier, RF, LAD <td>187. Jason Motte, RP, STL</td> <td>\$8</td>	187. Jason Motte, RP, STL	\$8
190. Salvador Perez, C, KC.       \$11         191. Hiroki Kuroda, SP, NYY       \$2         192. Emilio Bonifacio, CF, TOR       \$2         193. John Axford, RP, MIL       \$7         194. Rafael Soriano, RP, WAS       \$7         195. Kevin Youkilis, 3B, NYY       \$3         196. Michael Cuddyer, RF, COL       \$1         197. Dan Straily, SP, OAK       \$2         198. Drew Stubbs, CF, CLE       \$3         199. Ryan Ludwick, RF, CIN       \$3         200. Mike Minor, SP, ATL       \$2         201. Martin Prado, LF, ARI.       \$2         202. Colby Rasmus, CF, TOR       \$3         203. Jeremy Hellickson, SP, TB       \$2         204. Torii Hunter, CF, DET       \$2         205. J.J. Putz, RP, ARI       \$1         206. Garrett Jones, 1B, PIT       \$1         208. Brandon McCarthy, SP, ARI       \$1         209. Garrett Jones, 1B, PIT       \$3         210. Vance Worley, SP, MIN       \$1         211. Leonys Martin, OF, TEX       \$3         212. Alfonso Soriano, LF, CHC       \$1         213. Wil Myers, RF, TB       \$1         214. Stephen Drew, SS, BOS       \$4         215. Andre Ethier, RF, LAD       \$2         216. Josh Reddick, LF,		
191. Hiroki Kuroda, SP, NYY.       \$2         192. Emilio Bonifacio, CF, TOR       \$2         193. John Axford, RP, MIL       \$7         194. Rafael Soriano, RP, WAS       \$7         195. Kevin Youkilis, 3B, NYY       \$3         196. Michael Cuddyer, RF, COL       \$1         197. Dan Straily, SP, OAK       \$2         198. Drew Stubbs, CF, CLE       \$3         200. Mike Minor, SP, ATL       \$2         201. Martin Prado, LF, ARI.       \$2         202. Colby Rasmus, CF, TOR       \$3         203. Jeremy Hellickson, SP, TB       \$2         204. Tori Hunter, CF, DET       \$2         205. J.J. Putz, RP, ARI       \$6         206. Trevor Bauer, SP, CLE       \$1         207. Drew Smyly, SP, DET       \$1         208. Brandon McCarthy, SP, ARI       \$1         209. Garrett Jones, 1B, PIT       \$0         210. Vance Worley, SP, MIN       \$1         211. Leonys Martin, OF, TEX       \$3         212. Alfonso Soriano, LF, CHC       \$1         213. Wil Myers, RF, TB       \$1         214. Stephen Drew, SS, BOS       \$4         215. Andre Ethier, RF, LAD       \$2         216. Josh Reddick, LF, OAK       \$1         217. Manny Machado, 3B, BAL<	189. Dexter Fowler, CF, COL	\$4
192. Emilio Bonifacio, CF, TOR.       \$2         193. John Axford, RP, MIL       \$7         194. Rafael Soriano, RP, WAS       \$7         195. Kevin Youkilis, 3B, NYY       \$3         196. Michael Cuddyer, RF, COL       \$1         197. Dan Straily, SP, OAK       \$2         198. Drew Stubbs, CF, CLE       \$3         199. Ryan Ludwick, RF, CIN       \$3         200. Mike Minor, SP, ATL       \$2         201. Martin Prado, LF, ARI       \$2         202. Colby Rasmus, CF, TOR       \$3         203. Jeremy Hellickson, SP, TB       \$2         204. Torii Hunter, CF, DET       \$2         205. J.J. Putz, RP, ARI       \$6         206. Trevor Bauer, SP, CLE       \$1         207. Drew Smyly, SP, DET       \$1         208. Brandon McCarthy, SP, ARI       \$1         209. Garrett Jones, 1B, PIT.       \$0         210. Vance Worley, SP, MIN       \$1         211. Leonys Martin, OF, TEX.       \$3         212. Alfonso Soriano, LF, CHC       \$1         213. Wil Myers, RF, TB       \$1         214. Stephen Drew, SS, BOS.       \$4         215. Andre Ethier, RF, LAD       \$2         216. Josh Reddick, LF, OAK       \$1         217. Manny Machado, 3B, BA	190. Salvador Perez, C, KC	\$11
192. Emilio Bonifacio, CF, TOR.       \$2         193. John Axford, RP, MIL       \$7         194. Rafael Soriano, RP, WAS       \$7         195. Kevin Youkilis, 3B, NYY       \$3         196. Michael Cuddyer, RF, COL       \$1         197. Dan Straily, SP, OAK       \$2         198. Drew Stubbs, CF, CLE       \$3         199. Ryan Ludwick, RF, CIN       \$3         200. Mike Minor, SP, ATL       \$2         201. Martin Prado, LF, ARI       \$2         202. Colby Rasmus, CF, TOR       \$3         203. Jeremy Hellickson, SP, TB       \$2         204. Torii Hunter, CF, DET       \$2         205. J.J. Putz, RP, ARI       \$6         206. Trevor Bauer, SP, CLE       \$1         207. Drew Smyly, SP, DET       \$1         208. Brandon McCarthy, SP, ARI       \$1         209. Garrett Jones, 1B, PIT.       \$0         210. Vance Worley, SP, MIN       \$1         211. Leonys Martin, OF, TEX.       \$3         212. Alfonso Soriano, LF, CHC       \$1         213. Wil Myers, RF, TB       \$1         214. Stephen Drew, SS, BOS.       \$4         215. Andre Ethier, RF, LAD       \$2         216. Josh Reddick, LF, OAK       \$1         217. Manny Machado, 3B, BA	191. Hiroki Kuroda, SP, NYY	\$2
193. John Axford, RP, MIL.       \$7         194. Rafael Soriano, RP, WAS.       \$7         195. Kevin Youkilis, 3B, NYY.       \$3         396. Michael Cuddyer, RF, COL.       \$1         197. Dan Straily, SP, OAK.       \$2         198. Drew Stubbs, CF, CLE.       \$3         199. Ryan Ludwick, RF, CIN.       \$3         200. Mike Minor, SP, ATL.       \$2         201. Martin Prado, LF, ARI.       \$2         202. Colby Rasmus, CF, TOR.       \$3         203. Jeremy Hellickson, SP, TB       \$2         204. Torii Hunter, CF, DET       \$2         205. J.J. Putz, RP, ARI.       \$6         206. Trevor Bauer, SP, CLE       \$1         207. Drew Smyly, SP, DET       \$1         208. Brandon McCarthy, SP, ARI       \$1         209. Garrett Jones, 1B, PIT.       \$0         210. Vance Worley, SP, MIN       \$1         211. Leonys Martin, OF, TEX.       \$3         212. Alfonso Soriano, LF, CHC       \$1         213. Wil Myers, RF, TB.       \$1         214. Stephen Drew, SS, BOS.       \$4         215. Josh Reddick, LF, OAK       \$1         217. Manny Machado, 3B, BAL       \$3         218. Trevor Plouffe, 3B, MIN       \$1         219. Cocc Crisp,	192. Emilio Bonifacio. CF. TOR	\$2
194. Rafael Soriano, RP, WAS       \$7         195. Kevin Youkilis, 3B, NYY       \$3         196. Michael Cuddyer, RF, COL       \$1         197. Dan Straily, SP, OAK       \$2         198. Drew Stubbs, CF, CLE       \$3         199. Ryan Ludwick, RF, CIN       \$3         200. Mike Minor, SP, ATL       \$2         201. Martin Prado, LF, ARI.       \$2         202. Colby Rasmus, CF, TOR       \$3         203. Jeremy Hellickson, SP, TB       \$2         204. Torii Hunter, CF, DET       \$2         205. J.J. Putz, RP, ARI       \$1         206. Grevor Bauer, SP, CLE       \$1         207. Drew Smyly, SP, DET       \$1         208. Brandon McCarthy, SP, ARI       \$1         209. Garrett Jones, 1B, PIT       \$0         210. Vance Worley, SP, MIN       \$1         211. Leonys Martin, OF, TEX       \$3         212. Alfonso Soriano, LF, CHC       \$1         213. Wil Myers, RF, TB       \$1         214. Stephen Drew, SS, BOS       \$4         215. Andre Ethier, RF, LAD       \$2         216. Josh Reddick, LF, OAK       \$1         217. Manny Machado, 3B, BAL       \$3         218. Trevor Plouffe, 3B, MIN       \$1         219. Coco Crisp, CF, OAK	193 John Axford RP MI	\$7
195. Kevin Youkilis, 3B, NYY\$3         196. Michael Cuddyer, RF, COL\$1         197. Dan Straily, SP, OAK\$2         198. Drew Stubbs, CF, CLE\$3         199. Ryan Ludwick, RF, CIN\$3         200. Mike Minor, SP, ATL\$2         201. Martin Prado, LF, ARI\$2         202. Colby Rasmus, CF, TOR\$3         203. Jeremy Hellickson, SP, TB\$2         204. Torii Hunter, CF, DET\$2         205. J.J. Putz, RP, ARI\$6         206. Trevor Bauer, SP, CLE\$1         207. Drew Smyly, SP, DET\$1         208. Brandon McCarthy, SP, ARI\$1         209. Garrett Jones, 1B, PIT\$0         210. Vance Worley, SP, MIN\$1         211. Leonys Martin, OF, TEX\$3         212. Alfonso Soriano, LF, CHC         213. Wil Myers, RF, TB\$1         214. Stephen Drew, SS, BOS\$4         215. Andre Ethier, RF, LAD\$1         216. Josh Reddick, LF, OAK\$1         217. Manny Machado, 3B, BAL\$3         218. Trevor Plouffe, 3B, MIN\$1         219. Coc Crisp, CF, OAK\$1         221. Dustin Ackley, 2B, SEA\$1         222. Ormar Infante, 2B, DET\$5         223. Tim Hudson, SP, ATL\$1		
196. Michael Cuddyer, RF, COL\$1         197. Dan Straily, SP, OAK\$2         198. Drew Stubbs, CF, CLE\$3         199. Ryan Ludwick, RF, CIN\$3         200. Mike Minor, SP, ATL\$2         201. Martin Prado, LF, ARI\$2         202. Colby Rasmus, CF, TOR\$3         203. Jeremy Hellickson, SP, TB\$2         204. Torii Hunter, CF, DET\$2         205. J.J. Putz, RP, ARI\$6         206. Trevor Bauer, SP, CLE\$1         207. Drew Smyly, SP, DET\$1         208. Brandon McCarthy, SP, ARI\$1         210. Vance Worley, SP, MIN\$1         211. Leonys Martin, OF, TEX\$3         212. Alfonso Soriano, LF, CHC         213. Wil Myers, RF, TB\$1         214. Stephen Drew, SS, BOS\$4         215. Andre Ethier, RF, LAD\$2         216. Josh Reddick, LF, OAK\$1         217. Manny Machado, 3B, BAL\$3         218. Trevor Plouffe, 3B, MIN\$1         219. Coc Crisp, CF, OAK\$1         220. Kyle Seager, 3B, SEA\$1         221. Dustin Ackley, 2B, SEA\$5         222. Ormar Infante, 2B, DET\$5         223. Tim Hudson, SP, ATL\$1         244. Ryan Vodelsong, SP, SF\$1		
197. Dan Straily, SP, OAK       \$2         198. Drew Stubbs, CF, CLE       \$3         199. Ryan Ludwick, RF, CIN       \$3         200. Mike Minor, SP, ATL       \$2         201. Martin Prado, LF, ARI       \$2         202. Colby Rasmus, CF, TOR       \$3         203. Jeremy Hellickson, SP, TB       \$2         204. Torii Hunter, CF, DET       \$2         205. J.J. Putz, RP, ARI       \$6         206. Trevor Bauer, SP, CLE       \$1         207. Drew Smyly, SP, DET       \$1         208. Brandon McCarthy, SP, ARI       \$1         209. Garrett Jones, 1B, PIT.       \$0         210. Vance Worley, SP, MIN       \$1         211. Leonys Martin, OF, TEX.       \$3         212. Alfonso Soriano, LF, CHC       \$1         213. Wil Myers, RF, TB.       \$1         214. Stephen Drew, SS, BOS.       \$4         215. Andre Ethier, RF, LAD.       \$2         216. Josh Reddick, LF, OAK       \$1         217. Manny Machado, 3B, BAL       \$3         218. Trevor Plouffe, 3B, MIN       \$1         219. Cocc Crisp, CF, OAK       \$1         221. Dustin Ackley, 2B, SEA       \$1         222. Ormar Infante, 2B, DET       \$5         223. Tim Hudson, SP, ATL	195. Reviit foukilis, SD, NTT	
198. Drew Stubbs, CF, CLE       \$3         199. Ryan Ludwick, RF, CIN       \$3         200. Mike Minor, SP, ATL       \$2         201. Martin Prado, LF, ARI       \$2         202. Colby Rasmus, CF, TOR       \$3         203. Jeremy Hellickson, SP, TB       \$2         204. Torii Hunter, CF, DET       \$2         205. J.J. Putz, RP, ARI       \$6         206. Trevor Bauer, SP, CLE       \$1         207. Drew Smyly, SP, DET       \$1         208. Brandon McCarthy, SP, ARI       \$1         209. Garrett Jones, 1B, PIT       \$1         209. Garrett Jones, 1B, PIT       \$3         211. Leonys Martin, OF, TEX       \$3         212. Alfonso Soriano, LF, CHC       \$1         213. Wil Myers, RF, TB       \$1         214. Stephen Drew, SS, BOS       \$4         215. Andre Ethier, RF, LAD       \$2         216. Josh Reddick, LF, OAK       \$1         217. Manny Machado, 3B, BAL       \$3         218. Trevor Plouffe, 3B, MIN       \$1         219. Coco Crisp, CF, OAK       \$1         220. Kyle Seager, 3B, SEA       \$1         221. Dustin Ackley, 2B, SEA       \$1         222. Omar Infante, 2B, DET       \$5         223. Tim Hudson, SP, ATL       <	196. Michael Cuddyel, RF, COL	
199. Ryan Ludwick, RF, CIN       \$3         200. Mike Minor, SP, ATL       \$2         201. Martin Prado, LF, ARI.       \$2         202. Colby Rasmus, CF, TOR       \$3         203. Jeremy Hellickson, SP, TB       \$2         204. Torii Hunter, CF, DET       \$2         205. J.J. Putz, RP, ARI       \$6         206. Crevor Bauer, SP, CLE       \$1         208. Brandon McCarthy, SP, ARI       \$1         209. Garrett Jones, 1B, PIT       \$0         210. Vance Worley, SP, MIN       \$1         211. Leonys Martin, OF, TEX       \$3         212. Alfonso Soriano, LF, CHC       \$1         213. Wil Myers, RF, TB.       \$1         214. Stephen Drew, SS, BOS       \$4         215. Andre Ethier, RF, LAD       \$2         216. Josh Reddick, LF, OAK       \$1         217. Manny Machado, 3B, BAL       \$3         218. Trevor Plouffe, 3B, MIN       \$1         219. Coco Crisp, CF, OAK       \$1         220. Kyle Seager, 3B, SEA       \$1         221. Dustin Ackley, 2B, SEA       \$1         222. Omar Infante, 2B, DET       \$5         223. Tim Hudson, SP, ATL       \$1         224. Rya Vogelsong, SP, SF       \$1	197. Dan Strally, SP, OAK	\$2
200. Mike Minor, SP, ATL       \$2         201. Martin Prado, LF, ARI       \$2         202. Colby Rasmus, CF, TOR       \$3         203. Jeremy Hellickson, SP, TB       \$2         204. Torii Hunter, CF, DET       \$2         205. J.J. Putz, RP, ARI       \$6         206. Trevor Bauer, SP, CLE       \$1         207. Drew Smyly, SP, DET       \$1         208. Brandon McCarthy, SP, ARI       \$1         209. Garrett Jones, 1B, PIT       \$0         210. Vance Worley, SP, MIN       \$1         211. Leonys Martin, OF, TEX       \$3         212. Alfonso Soriano, LF, CHC       \$1         213. Wil Myers, RF, TB       \$1         214. Stephen Drew, SS, BOS       \$4         215. Andre Ethier, RF, LAD       \$2         216. Josh Reddick, LF, OAK       \$1         217. Manny Machado, 3B, BAL       \$3         218. Trevor Plouffe, 3B, MIN       \$1         219. Cocc Crisp, CF, OAK       \$1         220. Kyle Seager, 3B, SEA       \$1         221. Dustin Ackley, 2B, SEA       \$5         223. Tim Hudson, SP, ATL       \$1         224. Rya Vogelsong, SP, SF       \$1	198. Drew Stubbs, CF, CLE	\$3
201. Martin Prado, LF, ARI.       \$2         202. Colby Rasmus, CF, TOR       \$3         203. Jeremy Hellickson, SP, TB       \$2         204. Torii Hunter, CF, DET       \$2         205. J.J. Putz, RP, ARI       \$6         206. Trevor Bauer, SP, CLE       \$1         207. Drew Smyly, SP, DET       \$1         208. Brandon McCarthy, SP, ARI       \$1         209. Garrett Jones, 1B, PIT       \$0         210. Vance Worley, SP, MIN       \$1         211. Leonys Martin, OF, TEX       \$3         212. Alfonso Soriano, LF, CHC       \$1         213. Wil Myers, RF, TB       \$1         214. Stephen Drew, SS, BOS       \$4         215. Andre Ethier, RF, LAD       \$2         216. Josh Reddick, LF, OAK       \$1         217. Manny Machado, 3B, BAL       \$3         218. Trevor Plouffe, 3B, MIN       \$1         219. Cocc Crisp, CF, OAK       \$1         220. Kyle Seager, 3B, SEA       \$1         221. Dustin Ackley, 2B, SEA       \$5         222. Ormar Infante, 2B, DET       \$5         223. Tim Hudson, SP, ATL       \$1         224. Rya Vogelsong, SP, SF       \$1	199. Ryan Ludwick, RF, CIN	\$3
201. Martin Prado, LF, ARI.       \$2         202. Colby Rasmus, CF, TOR       \$3         203. Jeremy Hellickson, SP, TB       \$2         204. Torii Hunter, CF, DET       \$2         205. J.J. Putz, RP, ARI       \$6         206. Trevor Bauer, SP, CLE       \$1         207. Drew Smyly, SP, DET       \$1         208. Brandon McCarthy, SP, ARI       \$1         209. Garrett Jones, 1B, PIT       \$0         210. Vance Worley, SP, MIN       \$1         211. Leonys Martin, OF, TEX       \$3         212. Alfonso Soriano, LF, CHC       \$1         213. Wil Myers, RF, TB       \$1         214. Stephen Drew, SS, BOS       \$4         215. Andre Ethier, RF, LAD       \$2         216. Josh Reddick, LF, OAK       \$1         217. Manny Machado, 3B, BAL       \$3         218. Trevor Plouffe, 3B, MIN       \$1         219. Cocc Crisp, CF, OAK       \$1         220. Kyle Seager, 3B, SEA       \$1         221. Dustin Ackley, 2B, SEA       \$5         222. Ormar Infante, 2B, DET       \$5         223. Tim Hudson, SP, ATL       \$1         224. Rya Vogelsong, SP, SF       \$1	200. Mike Minor, SP, ATL	\$2
202. Colby Rasmus, CF, TOR       \$3         203. Jeremy Hellickson, SP, TB       \$2         204. Torii Hunter, CF, DET       \$2         205. J.J. Putz, RP, ARI       \$6         206. Trevor Bauer, SP, CLE       \$1         207. Drew Smyly, SP, DET       \$1         208. Brandon McCarthy, SP, ARI       \$1         209. Garrett Jones, 1B, PIT       \$0         210. Vance Worley, SP, MIN       \$1         211. Leonys Martin, OF, TEX       \$3         212. Alfonso Soriano, LF, CHC       \$1         213. Wil Myers, RF, TB       \$1         214. Stephen Drew, SS, BOS       \$4         215. Andre Ethier, RF, LAD       \$2         216. Josh Reddick, LF, OAK       \$1         217. Manny Machado, 3B, BAL       \$3         218. Trevor Plouffe, 3B, MIN       \$1         219. Cocc Crisp, CF, OAK       \$1         221. Dustin Ackley, 2B, SEA       \$1         222. Omar Infante, 2B, DET       \$5         223. Tim Hudson, SP, ATL       \$1         224. Ryan Vogelsong, SP, SF       \$1	201. Martin Prado, LF, ARI	\$2
203. Jeremy Hellickson, SP, TB       \$2         204. Torii Hunter, CF, DET       \$2         205. J.J. Putz, RP, ARI       \$6         206. Trevor Bauer, SP, CLE       \$1         207. Drew Smyly, SP, DET       \$1         208. Brandon McCarthy, SP, ARI       \$1         209. Garrett Jones, 1B, PIT       \$0         201. Vance Worley, SP, MIN       \$1         211. Leonys Martin, OF, TEX       \$3         212. Alfonso Soriano, LF, CHC       \$1         213. Wil Myers, RF, TB       \$1         214. Stephen Drew, SS, BOS       \$4         215. Andre Ethier, RF, LAD       \$2         216. Josh Reddick, LF, OAK       \$1         217. Manny Machado, 3B, BAL       \$3         218. Trevor Plouffe, 3B, MIN       \$1         219. Coco Crisp, CF, OAK       \$1         220. Kyle Seager, 3B, SEA       \$1         221. Dustin Ackley, 2B, SEA       \$1         222. Omar Infante, 2B, DET       \$5         223. Tim Hudson, SP, ATL       \$1         224. Ryan Vogelsong, SP, SF       \$1	202. Colby Rasmus, CF, TOR	\$3
205. J.J. Putz, RP, ARI       \$6         206. Trevor Bauer, SP, CLE       \$1         207. Drew Smyly, SP, DET       \$1         208. Brandon McCarthy, SP, ARI       \$1         209. Garrett Jones, 1B, PIT       \$0         201. Vance Worley, SP, MIN       \$1         211. Leonys Martin, OF, TEX       \$3         212. Alfonso Soriano, LF, CHC       \$1         213. Wil Myers, RF, TB       \$1         214. Stephen Drew, SS, BOS       \$4         215. Andre Ethier, RF, LAD       \$2         216. Josh Reddick, LF, OAK       \$1         217. Manny Machado, 3B, BAL       \$3         218. Trevor Plouffe, 3B, MIN       \$1         219. Coco Crisp, CF, OAK       \$1         220. Kyle Seager, 3B, SEA       \$1         221. Dustin Ackley, 2B, SEA       \$5         222. Ormar Infante, 2B, DET       \$5         223. Tim Hudson, SP, ATL       \$1         224. Ryan Voogelson, SP, SF       \$1	203. Jeremy Hellickson, SP. TB.	\$2
205. J.J. Putz, RP, ARI       \$6         206. Trevor Bauer, SP, CLE       \$1         207. Drew Smyly, SP, DET       \$1         208. Brandon McCarthy, SP, ARI       \$1         209. Garrett Jones, 1B, PIT       \$0         201. Vance Worley, SP, MIN       \$1         211. Leonys Martin, OF, TEX       \$3         212. Alfonso Soriano, LF, CHC       \$1         213. Wil Myers, RF, TB       \$1         214. Stephen Drew, SS, BOS       \$4         215. Andre Ethier, RF, LAD       \$2         216. Josh Reddick, LF, OAK       \$1         217. Manny Machado, 3B, BAL       \$3         218. Trevor Plouffe, 3B, MIN       \$1         219. Coco Crisp, CF, OAK       \$1         220. Kyle Seager, 3B, SEA       \$1         221. Dustin Ackley, 2B, SEA       \$5         222. Ormar Infante, 2B, DET       \$5         223. Tim Hudson, SP, ATL       \$1         224. Ryan Voogelson, SP, SF       \$1	204 Torii Hunter CE DET	\$2
206. Trevor Bauer, SP, CLE       \$1         207. Drew Smyly, SP, DET       \$1         208. Brandon McCarthy, SP, ARI       \$1         209. Garrett Jones, 1B, PIT       \$0         201. Vance Worley, SP, MIN       \$1         211. Leonys Martin, OF, TEX       \$3         212. Alfonso Soriano, LF, CHC       \$1         213. Wil Myers, RF, TB       \$1         214. Stephen Drew, SS, BOS       \$4         215. Andre Ethier, RF, LAD       \$2         216. Josh Reddick, LF, OAK       \$1         217. Manny Machado, 3B, BAL       \$3         218. Trevor Plouffe, 3B, MIN       \$1         219. Coc Crisp, CF, OAK       \$1         220. Kyle Seager, 3B, SEA       \$1         221. Dustin Ackley, 2B, SEA       \$5         222. Omar Infante, 2B, DET       \$5         223. Tim Hudson, SP, ATL       \$1         224. Ryan Vooelsong, SP, SF       \$1	205 J.I Putz RP ARI	\$6
207. Drew Smyly, SP, DET\$1         208. Brandon McCarthy, SP, ARI\$1         209. Garrett Jones, 1B, PIT\$0         210. Vance Worley, SP, MIN         211. Leonys Martin, OF, TEX\$3         212. Alfonso Soriano, LF, CHC         213. Wil Myers, RF, TB\$1         214. Stephen Drew, SS, BOS\$4         215. Andre Ethier, RF, LAD\$2         216. Josh Reddick, LF, OAK         217. Manny Machado, 3B, BAL\$3         218. Trevor Plouffe, 3B, MIN         219. Coco Crisp, CF, OAK\$1         220. Kyle Seager, 3B, SEA\$1         221. Dustin Ackley, 2B, SEA\$5         223. Tim Hudson, SP, ATL\$1         224. Ryan Vogelsong, SP, SF\$1		
208. Brandon McCarthy, SP, ARI       \$1         209. Garrett Jones, 1B, PIT.       \$0         210. Vance Worley, SP, MIN       \$1         211. Leonys Martin, OF, TEX       \$3         212. Alfonso Soriano, LF, CHC       \$1         213. Wil Myers, RF, TB.       \$1         214. Stephen Drew, SS, BOS       \$4         215. Andre Ethier, RF, LAD       \$2         216. Josh Reddick, LF, OAK       \$1         217. Manny Machado, 3B, BAL       \$3         218. Trevor Plouffe, 3B, MIN       \$1         210. Kyle Seager, 3B, SEA       \$1         220. Kyle Seager, 3B, SEA       \$1         221. Dustin Ackley, 2B, SEA       \$5         223. Tim Hudson, SP, ATL       \$1         224. Ryan Vogelsong, SP, SF       \$1	200. Ilevol Bauer, SF, CLE	
209. Garrett Jones, 1B, PIT\$0         210. Vance Worley, SP, MIN         211. Leonys Martin, OF, TEX\$3         212. Alfonso Soriano, LF, CHC         213. Wil Myers, RF, TB\$1         214. Stephen Drew, SS, BOS\$4         215. Andre Ethier, RF, LAD\$2         216. Josh Reddick, LF, OAK         217. Manny Machado, 3B, BAL\$3         218. Trevor Plouffe, 3B, MIN         219. Coco Crisp, CF, OAK         210. Kyle Seager, 3B, SEA\$1         221. Dustin Ackley, 2B, SEA         223. Tim Hudson, SP, ATL         224. Ryan Vogelson, SP, SF		
210. Vance Worley, SP, MIN       \$1         211. Leonys Martin, OF, TEX       \$3         212. Alfonso Soriano, LF, CHC       \$1         213. Wil Myers, RF, TB.       \$1         214. Stephen Drew, SS, BOS.       \$4         215. Andre Ethier, RF, LAD.       \$2         216. Josh Reddick, LF, OAK       \$1         217. Manny Machado, 3B, BAL.       \$3         218. Trevor Plouffe, 3B, MIN       \$1         210. Kyle Seager, 3B, SEA.       \$1         221. Dustin Ackley, 2B, SEA       \$5         223. Tim Hudson, SP, ATL       \$1         224. Ryan Vogelson, SP, SF       \$1	208. Brandon McCarthy, SP, ARI	\$1
210. Vance Worley, SP, MIN       \$1         211. Leonys Martin, OF, TEX       \$3         212. Alfonso Soriano, LF, CHC       \$1         213. Wil Myers, RF, TB.       \$1         214. Stephen Drew, SS, BOS.       \$4         215. Andre Ethier, RF, LAD.       \$2         216. Josh Reddick, LF, OAK       \$1         217. Manny Machado, 3B, BAL.       \$3         218. Trevor Plouffe, 3B, MIN       \$1         210. Kyle Seager, 3B, SEA.       \$1         221. Dustin Ackley, 2B, SEA       \$5         223. Tim Hudson, SP, ATL       \$1         224. Ryan Vogelson, SP, SF       \$1	209. Garrett Jones, 1B, PIT	\$0
212. Alfonso Soriano, LF, CHC       \$1         213. Wil Myers, RF, TB.       \$1         214. Stephen Drew, SS, BOS.       \$4         215. Andre Ethier, RF, LAD       \$2         216. Josh Reddick, LF, OAK       \$1         217. Manny Machado, 3B, BAL       \$3         218. Trevor Plouffe, 3B, MIN       \$1         219. Coco Crisp, CF, OAK       \$1         220. Kyle Seager, 3B, SEA       \$1         221. Dustin Ackley, 2B, SEA       \$5         223. Tim Hudson, SP, ATL       \$1         224. Ryan Vogelsong, SP, SF       \$1		
212. Alfonso Soriano, LF, CHC       \$1         213. Wil Myers, RF, TB.       \$1         214. Stephen Drew, SS, BOS.       \$4         215. Andre Ethier, RF, LAD       \$2         216. Josh Reddick, LF, OAK       \$1         217. Manny Machado, 3B, BAL       \$3         218. Trevor Plouffe, 3B, MIN       \$1         219. Coco Crisp, CF, OAK       \$1         220. Kyle Seager, 3B, SEA       \$1         221. Dustin Ackley, 2B, SEA       \$5         223. Tim Hudson, SP, ATL       \$1         224. Ryan Vogelsong, SP, SF       \$1		
213. Wil Myers, RF, TB.       \$1         214. Stephen Drew, SS, BOS.       \$4         215. Andre Ethier, RF, LAD.       \$2         216. Josh Reddick, LF, OAK       \$1         217. Manny Machado, 3B, BAL.       \$3         218. Trevor Plouffe, 3B, MIN       \$1         219. Coco Crisp, CF, OAK       \$1         220. Kyle Seager, 3B, SEA       \$1         221. Dustin Ackley, 2B, SEA       \$5         223. Tim Hudson, SP, ATL       \$1         224. Ryan Vogelsong, SP, SF       \$1	212. Alfonso Soriano, LF. CHC	\$1
214. Stephen Drew, SS, BOS	213. Wil Myers, RF, TB.	\$1
215. Andre Ethier, RF, LAD\$2         216. Josh Reddick, LF, OAK         217. Manny Machado, 3B, BAL\$1         217. Nanny Machado, 3B, BAL\$1         218. Trevor Plouffe, 3B, MIN         19. Coco Crisp, CF, OAK         210. Kyle Seager, 3B, SEA         211. Dustin Ackley, 2B, SEA         222. Omar Infante, 2B, DET         223. Tim Hudson, SP, ATL         224. Ryan Vogelsong, SP, SF         S1	214 Stephen Drew SS BOS	\$4
216. Josh Reddick, LF, OAK       \$1         217. Manny Machado, 3B, BAL       \$3         218. Trevor Plouffe, 3B, MIN       \$1         219. Cocc Crisp, CF, OAK       \$1         220. Kyle Seager, 3B, SEA       \$1         221. Dustin Ackley, 2B, SEA       \$5         222. Omar Infante, 2B, DET       \$5         223. Tim Hudson, SP, ATL       \$1         224. Ryan Vogelsong, SP, SF       \$1	215 Andre Ethier RE LAD	
217. Manny Machado, 3B, BAL\$3         218. Trevor Plouffe, 3B, MIN\$1         219. Coco Crisp, CF, OAK\$1         220. Kyle Seager, 3B, SEA\$1         221. Dustin Ackley, 2B, SEA\$5         222. Omar Infante, 2B, DET\$5         223. Tim Hudson, SP, ATL\$1         224. Ryan Vogelsong, SP, SF\$1		
218. Trevor Plouffe, 3B, MIN       \$1         219. Coco Crisp, CF, OAK       \$1         220. Kyle Seager, 3B, SEA       \$1         221. Dustin Ackley, 2B, SEA       \$5         222. Omar Infante, 2B, DET       \$5         223. Tim Hudson, SP, ATL       \$1         224. Ryan Vogelsong, SP, SF       \$1		
219. Coco Crisp, CF, OAK\$1         220. Kyle Seager, 3B, SEA\$1         221. Dustin Ackley, 2B, SEA\$5         222. Omar Infante, 2B, DET\$5         223. Tim Hudson, SP, ATL         224. Ryan Vogelsong, SP, SF\$1	217. Ivianny Iviacnado, 3B, BAL	
220. Kyle Seager, 3B, SEA\$1           221. Dustin Ackley, 2B, SEA\$5           222. Omar Infante, 2B, DET\$5           223. Tim Hudson, SP, ATL           224. Ryan Vogelsong, SP SF\$1		
221. Dustin Ackley, 2B, SEA		
221. Dustin Ackley, 2B, SEA	220. Kyle Seager, 3B, SEA	\$1
222. Omar Infante, 2B, DET\$5 223. Tim Hudson, SP, ATL\$1 224. Ryan Vogelsong, SP, SF\$1	221. Dustin Ackley, 2B, SEA	\$5
223. Tim Hudson, SP, ATL\$1 224. Ryan Vogelsong, SP, SF\$1	222, Omar Infante, 2B. DET	\$5
224. Ryan Vogelsong, SP, SF\$1	223 Tim Hudson SP ATI	\$1
225. Ryan Dempster, SP, BOS\$1	224 Ryan Vogelsong SP SF	\$1
220. Nyan Dempsier, SF, DUS	225 Rivan Demoster SD POS	ψι ¢1
	223. Kyan Dempsier, 3P, DU3	φI

226. Neil Walker, 2B, PIT ......\$5 227. Jon Jay, CF, STL ......\$0 228. Adam Eaton, LF, ARI......\$0 229. Lucas Duda, LF, NYM .....\$1 230. Alcides Escobar, SS, KC.....\$4 231. Juan Pierre, CF, MIA .....\$1 232. Angel Pagan, CF, SF.....\$1 233. Kyle Lohse, SP, MIL .....\$1 234. Fernando Rodney, RP, TB .....\$6 235. Zack Cozart, SS, CIN.....\$2 236. Yonder Alonso, 1B, SD.....\$5 237. Jonathan Lucroy, C, MIL......\$8 238. A.J. Burnett, SP, PIT.....\$1 239. Mike Fiers, SP, MIL .....\$1 
 239. Nilke Fiels, SF, Mil.
 \$1

 240. Rafael Betancourt, RP, COL.
 \$6

 241. J.P. Arencibia, C, TOR
 \$8

 242. Glen Perkins, RP, MIN.
 \$6

 243. Erick Aybar, SS, LAA.
 \$1
 244. Tom Wilhelmsen, RP, SEA ......\$6 245. Alex Avila, C, DET......\$7 246. Wade Miley, SP, ARI .....\$1 247. Alejandro De Aza, CF, CHW ......\$0 248. Joel Hanrahan, RP, BOS.....\$6 249. Chris Carter, 1B, HOU.....\$0 250. Tyler Flowers, C, CHW ......\$6 251. Aaron Hicks, OF, MIN ......\$1 252. James McDonald, SP, PIT ......\$1 253. Francisco Liriano, SP, PIT ......\$0 254. Wandy Rodriguez, SP, PIT ......\$0 255. Michael Saunders, LF, SEA.....\$0 256. Howie Kendrick, 2B, LAA......\$1 257. Steve Cishek, RP, MIA ......\$3 260. Bronson Arroyo, SP, CIN......\$0 261. Jonathon Niese, SP, NYM ......\$1 262. Mark Buehrle, SP, TOR ......\$1 263. Chris Parmelee, 1B, MIN.....\$0 264. Mitch Moreland, 1B, TEX.....\$0 265. Edwin Jackson, SP, CHC .....\$1 266. Jarrod Parker, SP, OAK .....\$1 267. Adam Lind, 1B, TOR ......\$0 268. Alexei Ramirez, SS, CHW......\$1 269. Brandon Moss, 1B, OAK ......\$0 270. Mark Reynolds, 1B, CLE.....\$1 273. Jim Johnson, RP, BAL......\$5 274. Logan Morrison, LF, MIA......\$0 275. Peter Bourjos, CF, LAA ......\$0 276. Jemile Weeks, 2B, OAK ......\$1 277. Addison Reed, RP, CHW......\$4 278. Matt Joyce, RF, TB .....\$0 279. Michael Young, 1B, PHI.....\$1 280. Hyun-Jin Ryu, SP, LAD ......\$1 281. Brandon League, RP, LAD ......\$4 282. Andrew Cashner, RP, SD .....\$1 283. Jeff Francoeur, RF, KC ......\$0 284. Chris Johnson, 3B, ATL......\$0 285. Chris Young, CF, OAK ......\$0 292. Donovan Solano, 2B, MIA ......\$0 293. Nate Schierholtz, RF, CHC.....\$1 294. Brian Dozier, SS, MIN.....\$1 295. Adeiny Hechavarria, 3B, MIA.....\$0 296. Melky Cabrera, LF, TOR.....\$0 297. Casey Janssen, RP, TOR ......\$3 298. Corey Hart, 1B, MIL.....\$0 299. Andy Pettitte, SP, NYY .....\$0 300. Marco Estrada, SP, MIL.....\$0



# **Player Rankings**

# Catcher

Scott White		Al Melchior		Nando Di Fino	
1. Buster Posey, SF	\$28	1. Buster Posey, SF	\$32	1. Buster Posey, SF	\$22
2. Joe Mauer, MIN		2. Carlos Santana, CLE		2. Carlos Santana, CLE	
3. Carlos Santana, CLE	\$21	3. Joe Mauer, MIN	\$28	3. Wilin Rosario, COL	\$19
4. Yadier Molina, STL	\$18	4. Matt Wieters, BAL	\$25	4. Joe Mauer, MIN	
5. Wilin Rosario, COL	\$14	5. Yadier Molina, STL	\$24	5. Mike Napoli, BOS	\$16
6. Miguel Montero, ARI	\$16	6. Mike Napoli, BOS	\$21	6. Jesus Montero, SEA	\$17
7. Matt Wieters, BAL	\$16	7. Wilin Rosario, COL	\$19	7. Matt Wieters, BAL	\$13
8. Mike Napoli, BOS	\$10	8. Miguel Montero, ARI	\$15	8. Yadier Molina, STL	\$12
9. Jonathan Lucroy, MIL	\$9	9. Salvador Perez, KC	\$15	9. Jarrod Saltalamacchia, BOS	\$11
10. Salvador Perez, KC	\$9	10. Jonathan Lucroy, MIL		10. Miguel Montero, ARI	
11. Brian McCann, ATL	\$10	11. A.J. Pierzynski, TEX	\$12	11. Salvador Perez, KC	\$11
12. Carlos Ruiz, PHI	\$2	12. Jesus Montero, SEA	\$16	12. Jonathan Lucroy, MIL	\$8
13. A.J. Pierzynski, TEX	\$4	13. Alex Avila, DET	\$11	13. Evan Gattis, ATL	\$0
14. Russell Martin, PIT	\$1	14. Brian McCann, ATL	\$10	14. J.P. Arencibia, TOR	\$8
15. Jesus Montero, SEA	\$8	15. Russell Martin, PIT	\$9	15. Ryan Doumit, MIN	\$11
16. Ryan Doumit, MIN	\$3	16. J.P. Arencibia, TOR		16. Carlos Ruiz, PHI	
17. Evan Gattis, ATL	\$0	17. Jarrod Saltalamacchia, BOS	\$5	17. Brian McCann, ATL	\$15
18. J.P. Arencibia, TOR	\$1	18. John Buck, NYM	\$0	18. Alex Avila, DET	\$7
19. Mike Zunino, SEA	\$1	19. Carlos Ruiz, PHI	\$5	19. Tyler Flowers, CHW	\$6
20. John Buck, NYM		20. John Jaso, OAK		20. Russell Martin, PIT	
21. Tyler Flowers, CHW	\$1	21. Ryan Doumit, MIN	\$15	21. A.J. Pierzynski, TEX	\$5
22. Alex Avila, DET	\$2	22. Kurt Suzuki, WAS	\$1	22. John Buck, NYM	
23. John Jaso, OAK	\$1	23. A.J. Ellis, LAD	\$1	23. Welington Castillo, CHC	
24. Jason Castro, HOU	\$1	24. Chris lannetta, LAA	\$1	24. Jason Castro, HOU	\$2
25. Jarrod Saltalamacchia, BOS	\$0	25. Tyler Flowers, CHW		25. Chris lannetta, LAA	\$2
26. Wilson Ramos, WAS	\$0	26. Rob Brantly, MIA	\$0	26. Devin Mesoraco, CIN	\$0
27. Yasmani Grandal, SD	\$2	27. Evan Gattis, ATL		27. Rob Brantly, MIA	\$1
28. A.J. Ellis, LAD	\$0	28. Derek Norris, OAK		28. John Jaso, OAK	\$1
29. Chris Iannetta, LAA		29. Devin Mesoraco, CIN		29. A.J. Ellis, LAD	
30. Welington Castillo, CHC	\$0	30. Jason Castro, HOU	\$0	30. Wilson Ramos, WAS	\$0
31. Kurt Suzuki, WAS	\$0	31. Welington Castillo, CHC	\$0	31. Kurt Suzuki, WAS	\$0
32. Devin Mesoraco, CIN	\$0	32. Ryan Hanigan, CIN	\$0	32. Ryan Hanigan, CIN	
33. Nick Hundley, SD	\$0	33. Travis d'Arnaud, NYM		33. Yasmani Grandal, SD	\$0
34. Travis d'Arnaud, NYM	\$2	34. Wilson Ramos, WAS	\$0	34. Kelly Shoppach, SEA	\$0
35. Rob Brantly, MIA	\$0	35. Austin Romine, NYY	\$0	35. Jeff Mathis, MIA	\$0
36. Derek Norris, OAK	\$0	36. Ramon Hernandez, LAD	\$0	36. Geovany Soto, TEX	
37. Francisco Cervelli, NYY	\$0	37. Geovany Soto, TEX		37. Michael McKenry, PIT	
38. Geovany Soto, TEX		38. Yorvit Torrealba, COL		38. Francisco Cervelli, NYY	
39. Martin Maldonado, MIL	\$0	39. Ryan Lavarnway, BOS		39. Mike Zunino, SEA	
40. David Ross, BOS	\$0	40. Erik Kratz, PHI	\$0	40. Travis d'Arnaud, NYM	\$0

# **First Baseman**

# Scott White 1. Joey V 2. Prince 3. Albert 4. Buster 5. Edwin 6. Adrian 7. Joe M 8. Allen (

ΑΙ	Melchio	r

Scoll Wille		AIWEICHIO	
1. Joey Votto, CIN	\$33	1. Albert Pujols, LAA	\$33
2. Prince Fielder, DET	\$32	2. Joey Votto, CIN	\$30
3. Albert Pujols, LAA	\$36	3. Prince Fielder, DET	\$26
4. Buster Posey, SF		4. Adrian Gonzalez, LAD	\$21
5. Edwin Encarnacion, TOR	\$26	5. Allen Craig, STL	\$19
6. Adrian Gonzalez, LAD	\$25	6. Edwin Encarnacion, TOR	\$19
7. Joe Mauer, MIN	\$22	7. Paul Goldschmidt, ARL	\$18
8. Allen Craig, STL	\$22	8. Freddie Freeman, ATL	\$14
9. Billy Butler, KC	\$21	9. Billy Butler, KC	\$12
10. Carlos Santana, CLE	\$21	10. Mark Teixeira, NYY	\$12
11. Paul Goldschmidt, ARI	\$16	11. Anthony Rizzo, CHC	\$12
12. Freddie Freeman, ATL	\$16	12. Mark Trumbo, LAA	\$11
13. Anthony Rizzo, CHC	\$14	13. Buster Posey, SF	\$32
14. Chris Davis, BAL	\$3	14. Chris Davis, BAL	
15. Mike Napoli, BOS	\$10	15. Eric Hosmer, KC	\$7
16. Ryan Howard, PHI	\$12	16. Ike Davis, NYM	\$5
17. Mark Trumbo, LAA	\$10	17. Carlos Santana, CLE	\$28
18. Nick Swisher, CLE	\$9	18. Ryan Howard, PHI	\$4
19. Matt Carpenter, STL	\$3	19. Lance Berkman, TEX	\$0
20. Todd Frazier, CIN	\$3	20. Mark Reynolds, CLE	\$1
21. Michael Cuddyer, COL	\$1	21. Corey Hart, MIL	\$4
22. Ike Davis, NYM	\$14	22. Justin Morneau, MIN	\$3
23. Paul Konerko, CHW	\$10	23. Kendrys Morales, SEA	\$3
24. Eric Hosmer, KC	\$8	24. Joe Mauer, MIN	\$28
25. Mark Reynolds, CLE	\$1	25. Nick Swisher, CLE	\$2
26. Lance Berkman, TEX	\$1	26. Brandon Belt, SF	\$0
27. Justin Morneau, MIN	\$6	27. Michael Cuddyer, COL	\$2
28. Adam Dunn, CHW	\$3	28. Paul Konerko, CHW	\$2
29. Kevin Youkilis, NYY	\$3	29. Adam LaRoche, WAS	\$1
30. Adam LaRoche, WAS	\$6	30. Adam Dunn, CHW	\$1
31. Mark Teixeira, NYY	\$3	31. Michael Young, PHI	\$1
32. Corey Hart, MIL	\$6	32. Yonder Alonso, SD	\$1
33. Brandon Moss, OAK	\$1	33. Brandon Moss, OAK	\$0
34. Yonder Alonso, SD	\$0	34. Mike Napoli, BOS	\$21
35. Kendrys Morales, SEA	\$2	35. Chris Carter, HOU	\$0
36. Brandon Belt, SF	\$2	36. Kevin Youkilis, NYY	\$2
37. Matt Adams, STL	\$0	37. Todd Frazier, CIN	\$1
38. Garrett Jones, PIT	\$0	38. Jeff Keppinger, CHW	\$0
39. Chris Carter, HOU	\$0	39. Adam Lind, TOR	\$0
40. Michael Young, PHI	\$0	40. Chris Parmelee, MIN	\$0
		·····	

	-	_	
- NI4	and	$\frown \Box$	ino
1 1 1	anu	$\mathbf{U}$ $\mathbf{L}$	

1. Albert Pujols, LAA	
2. Joey Votto, CIN	
3. Prince Fielder, DET	
4. Edwin Encarnacion, TOR	.\$28
5. Adrian Gonzalez, LAD	
6. Mark Trumbo, LAA	
7. Paul Goldschmidt, ARI	
8. Anthony Rizzo, CHC	
9. Freddie Freeman, ATL	
10. Chris Davis, BAL	.\$10
11. Todd Frazier, CIN	.\$16
12. Allen Craig, STL	.\$19
13. Billy Butler, KC	.\$14
14. Ryan Howard, PHI	.\$12
15. Mike Napoli, BOS	
16. Buster Posey, SF	.\$22
17. Carlos Santana, CLE	.\$20
18. Yonder Alonso, SD	\$5
19. Joe Mauer, MIN	
20. Eric Hosmer, KC	
21. Paul Konerko, CHW	
22. Brandon Belt, SF	\$6
23. Kendrys Morales, SEA	\$5
24. Ike Davis, NYM	
25. Justin Morneau, MIN	
26. Lance Berkman, TEX	
27. Nick Swisher, CLE	
28. Adam LaRoche, WAS	
29. Adam Dunn, CHW	
30. Kevin Youkilis, NYY	\$3
31. Michael Cuddyer, COL	
32. Chris Carter, HOU	
33. Mark Reynolds, CLE	
34. Garrett Jones, PIT	\$0
35. Chris Parmelee, MIN	\$0
36. Mitch Moreland, TEX	
37. Brandon Moss, OAK	
38. Matt Carpenter, STL	
39. Mark Teixeira, NYY	
40. Corey Hart, MIL	
-	



# Second Baseman

Scott White
1. Robinson Cano, NYY\$37
2. Dustin Pedroia, BOS\$27
3. Ian Kinsler. TEX\$27
4. Ben Zobrist, TB\$22
5. Brandon Phillips, CIN\$16
6. Chase Utley, PHI\$13
7. Martin Prado, ARI\$15
8. Rickie Weeks, MIL\$17
9. Jason Kipnis, CLE\$16
10. Jose Altuve, HOU\$16
11. Aaron Hill, ARI\$17
12. Josh Rutledge, COL\$8
13. Matt Carpenter, STL\$3
14. Dan Uggla, ATL\$7
15. Danny Espinosa, WAS\$6
16. Jedd Gyorko, SD\$3
17. Neil Walker, PIT\$4
18. Daniel Murphy, NYM\$0
19. Howie Kendrick, LAA\$2
20. Dustin Ackley, SEA\$3
21. Marco Scutaro, SF\$2
22. Emilio Bonifacio, TOR\$1
23. Kelly Johnson, TB\$0
24. Brian Roberts, BAL\$0
25. Jurickson Profar, TEX\$0
26. Jemile Weeks, OAK\$0
27. Gordon Beckham, CHW\$0
28. Omar Infante, DET\$0
29. Jeff Keppinger, CHW\$0
30. Darwin Barney, CHC\$0
31. Mark Ellis, LAD\$0
32. Donovan Solano, MIA\$0
<ul><li>33. Yuniesky Betancourt, MIL\$0</li><li>34. Chris Nelson, NYY\$0</li></ul>
34. Chris Nelson, NY Y
35. Kolten wong, STL
30. Cill Pennington, ARI
37. Chris Getz, KC
39. Ryan Roberts, TB
40. Logan Forsythe, SD
40. Lugan i ursyille, 3D

#### **Al Melchior**

AIMEICHIO	
1. Robinson Cano, NYY\$33	\$
2. Dustin Pedroia, BOS\$30	)
3. Ian Kinsler, TEX\$28	\$
4. Jose Altuve, HOU\$20	
5. Jason Kipnis, CLE\$18	5
6. Ben Zobrist, TB\$19	J
7. Chase Utley, PHI\$10	)
8. Rickie Weeks, MIL\$17	
9. Brandon Phillips, CIN\$16	;
10. Josh Rutledge, COL\$14	
11. Neil Walker, PIT\$12	
12. Dan Uggla, ATL\$11	
13. Marco Scutaro, SF\$10	
14. Dustin Ackley, SEA\$10	
15. Emilio Bonifacio, TOR\$1	
16. Matt Carpenter, STL\$0	
17. Aaron Hill, ARI\$14	
18. Jedd Gyorko, SD\$0	
19. Daniel Murphy, NYM\$9	
20. Danny Espinosa, WAS\$8	
21. Howie Kendrick, LAA\$6	j
22. Kelly Johnson, TB\$1	
23. Brian Roberts, BAL\$0	
24. Jeff Keppinger, CHW\$0	
25. Omar Infante, DET\$0	)
26. Gordon Beckham, CHW\$1	
27. Darwin Barney, CHC\$0	)
28. Cliff Pennington, ARI\$0	
29. Mark Ellis, LAD\$0	
30. Ryan Roberts, TB\$0	
31. Logan Forsythe, SD\$0	
32. Donovan Solano, MIA\$0	
33. Sean Rodriguez, TB\$0	
34. Skip Schumaker, LAD\$0	
35. Yuniesky Betancourt, MIL\$0	
36. Ryan Raburn, CLE\$0	
37. Maicer Izturis, TOR\$0	
38. Jerry Hairston, LAD\$0	
39. Alexi Casilla, BAL\$0	
40. Chris Getz, KC\$0	)

### Nando Di Fino

Nando DI FINO	
1. Robinson Cano. NYY	\$37
2. Dustin Pedroja, BOS.	
3. Ian Kinsler, TEX	\$24
4. Jason Kipnis, CLE	
5. Rickie Weeks, MIL	
6. Jose Altuve, HOU	
7. Brandon Phillips, CIN	
8. Jedd Gyorko, SD	\$7
9. Ben Zobrist, TB	\$12
10. Chase Utley, PHI	
11. Danny Espinosa, WAS	
12. Josh Rutledge, COL	
13. Dan Uggla, ATL	\$11
14. Matt Carpenter, STL	\$2
15. Aaron Hill, ARI	
16. Omar Infante, DET	\$5
17. Dustin Ackley, SEA	\$5
18. Martin Prado, ARI	
19. Neil Walker, PIT	
20. Emilio Bonifacio, TOR	
21. Howie Kendrick, LAA	
22. Brian Dozier, MIN	
23. Jeff Keppinger, CHW	\$0
24. Marco Scutaro, SF	
25. Gordon Beckham, CHW	
26. Donovan Solano, MIA	
27. Jemile Weeks, OAK	
28. Jurickson Profar, TEX	
29. Daniel Murphy, NYM	
30. Darwin Barney, CHC	
31. Yuniesky Betancourt, MIL	
32. Ronny Cedeno, HOU	
33. Johnny Giavotella, KC	\$0
34. Daniel Descalso, STL	
35. Logan Forsythe, SD	
36. Maicer Izturis, TOR	
37. Kelly Johnson, TB	
38. Mark Ellis, LAD.	
39. Ryan Roberts, TB	
40. Brian Roberts, BAL	\$1

# Shortstop

#### Scott White Al Melchior Nando Di Fino 1. Troy Tulowitzki, COL 2. Ben Zobrist, TB...... 1. Troy Tulowitzki, COL .\$31 .\$33 1. Jose Reyes, TOR ..... \$33 \$22 2 Starlin Castro, CHC. \$25 2. Troy Tulowitzki, COL \$32 3. Ian Desmond, WAS. 3. Ian Desmond, WAS..... 3. Starlin Castro, CHC..... 4. Ian Desmond, WAS..... .\$24 .\$19 .\$23 .\$22 Starlin Castro, CHC..... Jimmy Rollins, PHI..... \$19 \$19 5. Jimmy Rollins, PHI..... 6. Hanley Ramirez, LAD.. 5. Elvis Andrus, TEX..... 6. Jimmy Rollins, PHI..... \$18 5. Ben Zobrist, TB..... 6. Jose Reyes, TOR..... \$19 \$17 .\$15 .\$31 . \$15 7. Asdrubal Cabrera, CLE...... \$16 \$17 7. Jean Segura, MIL..... ....\$4 ..\$12 8. Josh Rutledge, COL..... 9. Danny Espinosa, WAS..... 8. Elvis Andrus, TEX..... \$15 .\$17 9. Josh Rutledge, COL..... 10. Asdrubal Cabrera, CLE..... 9. Jose Reyes, TOR ..... .\$27 .\$14 .\$11 10. Ben Zobrist, TB...... 11. Asdrubal Cabrera, CLE..... 10. Jean Segura, MIL .\$1 \$14 \$12 11. Alcides Escobar, KC..... 12. Everth Cabrera, SD..... 11. Jean Segura, MIL..... 12. Marco Scutaro, SF..... .\$5 ...\$9 ..\$12 .\$2 \$10 .\$11 13. Jed Lowrie, OAK...... 14. Josh Rutledge, COL..... \$1 13. Erick Aybar, LAA..... 14. Danny Espinosa, WAS..... \$10 \$18 \$8 ..\$8 .....\$6 15. Alexei Ramirez, CHW..... 16. Andrelton Simmons, ATL..... 15. Danny Espinosa, WAS..... .\$9 \$6 ..\$9 16. Erick Aybar, LAA .\$4 \$5 ..\$4 17. Dee Gordon, LAD.. \$0 17. J.J. Hardy, BAL..... .\$4 .\$5 18. Everth Cabrera, SD..... 18. Andrelton Simmons, ATL..... \$2 \$3 18. Zack Cozart, CIN..... .\$2 19. J.J. Hardy, BAL..... 20. Alexei Ramirez, CHW..... 19. Jed Lowrie, OAK..... 20. Alcides Escobar, KC..... 19. Erick Aybar, LAA..... 20. Alexei Ramirez, CHW..... ..\$1 ..\$1 .\$3 .\$0 \$2 .\$1 21. Marco Scutaro, SF..... 22. Brandon Crawford, SF..... 21. Yunel Escobar, TB..... 22. Zack Cozart, CIN..... 21. Jhonny Peralta, DET..... 22. Marco Scutaro, SF..... \$2 .\$1 .\$0 \$1 ..\$1 .\$0 23. Zack Cozart, CIN..... 24. Stephen Drew, BOS..... 23. Jhonny Peralta, DET..... .\$1 .\$1 .\$0 ..\$1 24. Stephen Drew, BOS..... \$0 .\$7 25. Derek Jeter, NYY...... 26. Jhonny Peralta, DET..... 25. Derek Jeter, NYY...... 26. Cliff Pennington, ARI..... \$10 .\$9 .\$1 \$0 \$0 \$0 27. Billy Hamilton, CIN..... .\$0 .\$0 27. Yunel Escobar, TB..... .\$1 28. Yunel Escobar, TB..... \$0 .\$0 28. Luis Cruz, LAD..... ..\$1 29. Marwin Gonzalez, HOU. 30. Mike Aviles, CLE. 29. Eduardo Nunez, NYY..... 30. Ruben Tejada, NYM..... 29. Brendan Ryan, SEA...... 30. Jamey Carroll, MIN..... \$0 \$0 \$0 .\$0 .\$0 .\$0 31. Ronny Cedeno, HOU..... Pete Kozma, STL..... . Sean Rodriguez, TB..... 31. \$0 31 .\$0 ..\$0 32. Willie Bloomquist, ARI..... 33. Maicer Izturis, TOR..... 32. Billy Hamilton, CIN...... 33. Maicer Izturis, TOR..... \$0 \$0 \$0 \$0 . \$0 ..\$0 A. Clint Barnes, PIT. S. Brandon Crawford, SF. S. Pedro Florimon, MIN. 34. Brian Dozier, MIN..... 35. Maicer Izturis, TOR..... \$0 .\$0 .\$0 \$0 .\$0 .\$0 36. Luis Cruz, LAD..... \$0 .\$0 .\$0 37. Hiroyuki Nakajima, OAK..... 38. Eric Sogard, OAK..... 37. Hiroyuki Nakajima, OAK..... 38. Tyler Greene, CHW..... Eduardo Nunez, NYY...... Cliff Pennington, ARI...... ¢∩ .\$1 \$0 \$0 .\$0 .\$0 39. Mike Aviles, CLE 39. Pedro Florimon, MIN.. \$0 39. Dee Gordon, LAD..... .\$0 \$0 40. Jamey Carroll, MIN. \$0 40. Billy Hamilton, CIN ... \$0 40. Munenori Kawasaki, TOR..... \$0



# Third Baseman

Scott White		Al Melchior		Nando Di Fino	
1. Miguel Cabrera, DET	\$41	1. Miguel Cabrera, DET	\$40	1. Miguel Cabrera, DET	\$41
2. Evan Longoria, TB	\$27	2. Evan Longoria, TB	\$23	2. Evan Longoria, TB	\$38
3. David Wright, NYM		3. David Wright, NYM		3. Adrian Beltre, TEX	
4. Adrian Beltre, TEX	\$26	4. Adrian Beltre, TEX	\$21	4. David Wright, NYM	
5. Ryan Zimmerman, WAS	\$25	5. Ryan Zimmerman, WAS	\$17	5. Ryan Zimmerman, WAS	\$29
6. Chase Headley, SD	\$23	6. Chase Headley, SD	\$17	6. Will Middlebrooks, BOS	\$18
7. Aramis Ramirez, MIL	\$19	7. Aramis Ramirez, MIL	\$16	7. Todd Frazier, CIN	\$16
8. Martin Prado, ARI	\$15	8. Will Middlebrooks, BOS	\$10	8. Mike Moustakas, KC	\$17
9. Hanley Ramirez, LAD	\$15	9. Hanley Ramirez, LAD	\$17	9. Brett Lawrie, TOR	\$15
10. Brett Lawrie, TOR	\$14	10. Pedro Alvarez, PIT	\$8	10. Aramis Ramirez, MIL	\$16
11. Pablo Sandoval, SF	\$15	11. Pablo Sandoval, SF	\$8	11. Chase Headley, SD	\$12
12. Manny Machado, BAL	\$3	12. David Freese, STL	\$7	12. Jedd Gyorko, SD	
13. Matt Carpenter, STL	\$3	13. Martin Prado, ARI	\$6	13. David Freese, STL	
14. Kyle Seager, SEA	\$6	14. Brett Lawrie, TOR	\$6	14. Manny Machado, BAL	\$3
15. Will Middlebrooks, BOS	\$6	15. Mike Moustakas, KC	\$4	15. Pedro Alvarez, PIT	\$15
16. Todd Frazier, CIN	\$3	16. Kyle Seager, SEA	\$2	16. Pablo Sandoval, SF	\$11
17. Mark Reynolds, CLE	\$1	17. Kevin Youkilis, NYY		17. Martin Prado, ARI	\$2
18. Pedro Alvarez, PIT	\$5	18. Michael Young, PHI	\$1	18. Hanley Ramirez, LAD	\$18
19. Nolan Arenado, COL	\$0	19. Trevor Plouffe, MIN	\$1	19. Nolan Arenado, COL	\$0
20. Mike Moustakas, KC	\$4	20. Todd Frazier, CIN	\$1	20. Lonnie Chisenhall, CLE	\$5
21. Jedd Gyorko, SD	\$3	21. Nolan Arenado, COL	\$0	21. Mark Reynolds, CLE	\$1
22. Kevin Youkilis, NYY	\$3	22. Lonnie Chisenhall, CLE	\$0	22. Kevin Youkilis, NYY	\$3
23. David Freese, STL	\$10	23. Matt Carpenter, STL	\$0	23. Trevor Plouffe, MIN	\$1
24. Josh Donaldson, OAK	\$0	24. Josh Donaldson, OAK	\$0	24. Kyle Seager, SEA	\$1
25. Michael Young, PHI	\$0	25. Jedd Gyorko, SD	\$0	25. Juan Francisco, ATL	\$0
26. Lonnie Chisenhall, CLE	\$0	26. Manny Machado, BAL	\$0	26. Michael Young, PHI	\$1
27. Trevor Plouffe, MIN		27. Juan Francisco, ATL		27. Matt Carpenter, STL	
28. Chris Johnson, ATL		28. Jeff Keppinger, CHW		28. Chris Johnson, ATL	
29. Alex Rodriguez, NYY	\$0	29. Placido Polanco, MIA	\$0	29. Josh Donaldson, OAK	
30. Juan Francisco, ATL	\$0	30. Ty Wigginton, STL		30. Matt Dominguez, HOU	\$0
31. Jeff Keppinger, CHW	\$0	31. Alberto Callaspo, LAA	\$0	31. Luis Cruz, LAD	\$1
32. Luis Valbuena, CHC		32. Adeiny Hechavarria, MIA		32. Ian Stewart, CHC	
<ol><li>Yuniesky Betancourt, MIL</li></ol>	\$0	33. Jordan Pacheco, COL		33. Alex Rodriguez, NYY	
34. Eric Chavez, ARI		34. Juan Uribe, LAD	\$0	34. Placido Polanco, MIA	
35. Matt Dominguez, HOU		35. Ryan Roberts, TB		35. Adeiny Hechavarria, MIA	
36. Chris Nelson, NYY		36. Wilson Betemit, BAL	\$0	36. Alberto Callaspo, LAA	
37. Jordan Pacheco, COL		37. Luis Cruz, LAD		37. Jeff Keppinger, CHW	
38. Alberto Callaspo, LAA	\$0	38. Chris Johnson, ATL		38. Daniel Descalso, STL	
39. Luis Jimenez, LAA		39. Sean Rodriguez, TB		39. Yuniesky Betancourt, MIL	
40. Ryan Roberts, TB	\$0	40. Matt Dominguez, HOU	\$0	40. Maicer Izturis, TOR	\$0



# **Outfielder**

Ryan Braun, MIL	
Mike Trout, LAA Matt Kemp, LAD	
Andrew McCutchen, PIT	
Justin Upton, ATL	
Carlos Gonzalez, COL Bryce Harper, WAS	
Jose Bautista, TOR	
Josh Hamilton, LAA	
0. Matt Holliday, STL 1. Jacoby Ellsbury, BOS	
2. Adam Jones, BAL	
3. Ben Zobrist, TB	
4. Allen Craig, STL 5. Jay Bruce, CIN	
6. Shin-Soo Choo, CIN	
7. Yoenis Cespedes, OAK	
8. Giancarlo Stanton, MIA9. Jason Heyward, ATL	\$31 \$24
D. Alex Gordon, KC	
1. Alex Rios, CHW	
2. Michael Bourn, CLE 3. Desmond Jennings, TB	
4. Martin Prado, ARI	
5. Austin Jackson, DET	
6. Michael Morse, SEA 7. Shane Victorino, BOS	
8. Chris Davis, BAL	
9. Melky Cabrera, TOR	\$15
0. Curtis Granderson, NYY	
1. Carlos Beltran, STL 2. Mark Trumbo, LAA	
3. Carlos Gomez, MIL	\$9
4. Josh Willingham, MIN	
5. B.J. Upton, ATL 6. Carl Crawford, LAD	
7. Dexter Fowler, COL	\$6
8. Nelson Cruz, TEX 9. Starling Marte, PIT	
9. Staning Marte, PT 9. Nick Swisher, CLE	
1. Ben Revere, PHI	\$9
2. Norichika Aoki, MIL 3. Nick Markakis, BAL	
4. Matt Carpenter, STL	
5. Jayson Werth, WAS	\$4
6. Andre Ethier, LAD 7. Wil Myers, TB	
8. Hunter Pence, SF	
9. Domonic Brown, PHI	\$3
0. Lucas Duda, NYM 1. Michael Cuddyer, COL	
2. Angel Pagan, SF	
3. Ryan Doumit, MIN	\$3
4. Brett Gardner, NYY 5. Coco Crisp, OAK	
6. Corey Hart, MIL	
7. Lorenzo Cain, KC	
8. Nate McLouth, BAL 9. Alfonso Soriano, CHC	
D. Evan Gattis, ATL	
1. Brandon Moss, OAK	
2. Adam Eaton, ARI 3. Ichiro Suzuki, NYY	
4. Torii Hunter, DET	\$4 \$1
5. Josh Reddick, OAK	\$4
6. Carlos Quentin, SD 7. Alejandro De Aza, CHW	
7. Alejandro De Aza, CHW 8. Justin Ruggiano, MIA	
9. Michael Saunders, SEA	\$0
0. Peter Bourjos, LAA	
1. Jon Jay, STL 2. David Murphy, TEX	\$0 \$0
3. Colby Rasmus, TOR	\$0
4. Juan Pierre, MIA	\$0
5. Denard Span, WAS 6. Cody Ross, ARI	\$0
7. Daniel Nava, BOS	\$0
<ol><li>Marcell Ozuna, MIA</li></ol>	\$0
9. Emilio Bonifacio, TOR 0. Leonys Martin, TEX	\$1 \$3
1. Jason Kubel, ARI	\$2
2. Matt Joyce, TB 3. Garrett Jones, PIT	
4. Chris Carter, HOU	
5. Aaron Hicks, MIN	\$1
6. Dayan Viciedo, CHW	
7. Jackie Bradley, BOS 8. Chris Parmelee, MIN	
9. Franklin Gutierrez, SEA	\$0
0. Darin Mastroianni, MIN	\$0
1. Andy Dirks, DET 2. Oscar Taveras, STL	
2. Oscar Taveras, STL	
4. Cameron Maybin, SD	\$0
5. Drew Stubbs, CLE 6. Michael Brantley, CLE	\$0
<ol> <li>Michael Brantley, CLE</li> <li>Travis Snider, PIT</li> </ol>	
9. Chris Young, OAK	\$0
	\$0

41	Melchior
. R	yan Braun, MIL ike Trout, LAA
	like Trout, LAA att Kemp, LAD
. G	iancarlo Stanton, MIA
. Jo	osh Hamilton, LAA ose Bautista, TOR
. C	arlos Gonzalez, COL ndrew McCutchen, PIT
. Yo	penis Cespedes, OAK
0.、	Justin Upton, ATL Jay Bruce, CIN
2. I	Bryce Harper, WAS
3.1	Adam Jones, BAL Jacoby Ellsbury, BOS
5. /	Allen Craig, STL
6. s 7. j	Jason Heyward, ATL Alex Gordon, KC
8. /	Alex Rios, CHW
9. I 0. I	Matt Holliday, STL Melky Cabrera, TOR
1.1	Vichael Bourn, CLE
3. 1	Desmond Jennings, TB Shane Victorino, BOS
	Shin-Soo Choo, CIN Carlos Gomez, MIL
6. (	Carl Crawford, LAD
	Alejandro De Áza, CHW Ben Revere, PHI
9.0	Chris Davis, BAL
0.1	Mark Trumbo, LAA Norichika Aoki, MIL
2. 1	Nick Markakis, BAL
3. I 4 I	B.J. Upton, ATL Ben Zobrist, TB
5. (	Curtis Granderson, NYY
6. I 7 I	Lorenzo Cain, KC Nelson Cruz, TEX
8. /	Austin Jackson, DET
9 0	Josh Willingham, MIN Josh Reddick, OAK
1.1	chiro Suzuki. NYY
2. / 3. I	Angel Pagan, SF Martin Prado, ARI
4. (	Carlos Beltran, STL
5. I 6. I	Michael Morse, SEA Brett Gardner, NYY
7. I	Hunter Pence, SF
9. I	Lucas Duda, NYM Dexter Fowler, COL
	Cameron Maybin, SD
2. I	Andre Ethier, LAD Michael Saunders, SEA
	Corey Hart, MIL Coco Crisp, OAK
5 1	eonys Martin TEX
	Starling Marte, PIT Torii Hunter, DET
8	Jon Jay, STL
	Juan Pierre, MIA Wil Myers, TB
1.7	Adam Eaton, ARI Nick Swisher, CLE
	Nick Swisher, CLE Nichael Cuddyer, COL
4. I	Dayan Viciedo, CHW Peter Bourjos, LAA
6. 、	Jason Kubel, ARI
7.0 8.1	Collin Cowgill, NYM Rajai Davis, TOR
9	Justin Ruggiano, MIA
	Brandon Moss, OAK Emilio Bonifacio, TOR
2.1	Emilio Bonifacio, TOR Logan Morrison, MIA
	Alfonso Soriano, CHC Denard Span, WAS
5. 、	Jayson Werth, WAS
7. I	Ryan Ludwick, CIN David Murphy, TEX
8. I	Delmon Young, PHI Colby Rasmus, TOR
0.0	Carlos Quentin, SD
	Domonic Brown, PHI Jeff Francoeur, KC
3. I	Michael Brantley, CLE
4. I 5. I	Matt Joyce, TB Raul Ibanez, SEA
6. (	Cody Ross, ARI
7. 8. I	Vernon Wells, NYY Nate McLouth, BAL
9. 1	Will Venable, SD
U. 1. I	Travis Snider, PIT Eric Young, COL
2	Justin Maxwell, HOU
4. (	Aaron Hicks, MIN Chris Young, OAK
5. /	Andy Dirks, DET
7. I	Jackie Bradley, BOS Brennan Boesch, NYY
8. 3	Seth Smith, OAK Drew Stubbs, CLE
	Jonny Gomes, BOS

#### ь і D: C:

.....\$40 .....\$39 .....\$33 .....\$28

..\$28 ..\$24 ..\$26 .\$24 ..\$22 ..\$22 ..\$21 ..\$21 ..\$21

..\$21 ..\$21 ..\$21 ..\$19 .\$19 ..\$16 ..\$16

..\$16 ..\$15 ..\$15 ..\$14

.\$14 .\$13 ..\$13 ..\$13 ..\$13

...\$11 ....\$9 ...\$11 ..\$11 ..\$11 .\$11 .\$19

..\$9 ..\$9 ..\$9 ..\$9 ..\$9 ..\$9

..\$7 ..\$7

..\$6 ..\$6 ..\$5 ..\$5 ..\$5 ..\$5 ..\$5

..\$4 ..\$4 ..\$4 ..\$4 ..\$3 ..\$3

..\$0 ..\$1 ..\$1 ..\$0 ..\$1 ..\$0

..\$0 ..\$0

..\$0 ..\$0 ..\$0 ..\$0 ..\$0 ..\$0

..\$0 ..\$0

..\$0 ..\$0 ..\$0

Nando Di Fino	
1. Ryan Braun, MIL	\$41
2. Mike Trout, LAA	\$37
3. Matt Kemp, LAD 4. Andrew McCutchen, PIT	\$36 \$36
5. Carlos Gonzalez, COL	\$34
6. Josh Hamilton, LAA 7. Jay Bruce, CIN	
8. Jacoby Ellsbury, BOS	\$28
9. Yoenis Cespedes, OAK	\$28
10. Jason Heyward, ATL 11. Shin-Soo Choo, CIN	
12. Bryce Harper, WAS	\$23
13. Justin Upton, ATL 14. Giancarlo Stanton, MIA	
15. Matt Holliday, STL	\$21
16. Jose Bautista, TOR	
17. Mark Trumbo, LAA 18. Chris Davis, BAL	\$10
19. Adam Jones, BAL	\$18
20. Allen Craig, STL	\$19
21. B.J. Upton, ATL 22. Michael Bourn, CLE	
23. Desmond Jennings, TB	\$10
24. Carl Crawford, LAD 25. Shane Victorino, BOS	
26. Alex Rios, CHW	
27. Josh Willingham, MIN	\$8
28. Carlos Beltran, STL 29. Carlos Gomez, MIL	
30. Nick Swisher, CLE	\$5
31. Jason Kubel, ARI	\$5
32. Curtis Granderson, NYY 33. Starling Marte, PIT	
34. Dexter Fowler, COL	\$4
35. Ben Zobrist, TB	\$12
36. Brett Gardner, NYY 37. Dayan Viciedo, CHW	
38. Austin Jackson, DET	\$5
39. David Murphy, TEX	
40. Michael Morse, SEA 41. Nick Markakis, BAL	
42. Lorenzo Cain, KC	\$4
43. Hunter Pence, SF 44. Jayson Werth, WAS	
45. Carlos Quentin, SD.	
46. Domonic Brown, PHI	\$4
47. Ben Revere, PHI 48. Cody Ross, ARI	\$4 \$4
49. Norichika Aoki, MIL	
50. Ichiro Suzuki, NYY	
51. Alex Gordon, KC 52. Nelson Cruz, TEX	
53. Justin Ruggiano, MIA	\$4
54. Drew Stubbs, CLE 55. Colby Rasmus, TOR	
56. Denard Span, WAS	
57 Emilio Bonifacio TOR	\$2
58. Martin Prado, ARI. 59. Torii Hunter, DET	
60. Andre Ethier, LAD	
61. Josh Reddick, OAK	
62. Ryan Doumit, MIN 63. Alfonso Soriano, CHC	
64. Wil Myers, TB	\$1
65. Jon Jay, STL	
66. Chris Carter, HOU 67. Logan Morrison, MIA	\$U
68. Lucas Duda, NYM	\$1
69. Coco Crisp, OAK 70. Angel Pagan, SF	1\$
70. Angel Fagan, SF 71. Michael Cuddyer, COL	\$1
72. Garrett Jones, PIT	\$0
73. Alejandro De Aza, CHW 74. Adam Eaton, ARI	\$C
75. Travis Snider, PIT	\$C
76. Leonys Martin, TEX	\$3
77. Juan Pierre, MIA 78. Peter Bourjos, LAA	
79. Brandon Moss. OAK	\$0
80. Nate Schierholtz, CHC 81. Michael Saunders, SEA	\$1
82. Chris Parmelee. MIN	\$C
83. Jeff Francoeur, KC	\$C
84. Matt Carpenter, STL 85. Vernon Wells, NYY	
86. Chris Young, OAK	\$C
87. Melky Cabrera, TOR	\$0
88. J.D. Martinez, HOU 89 Matt.lovce TB	\$C
89. Matt Joyce, TB 90. Corey Hart, MIL	\$C
91. Cameron Maybin, SD	\$0
92. Aaron Hicks, MIN 93. Michael Brantley, CLE	\$1 \$2
94. Andy Dirks, DET	\$0
95. Evan Gattis, ATL 96. Craig Gentry, TEX	\$0
96. Craig Gentry, TEX 97. Collin Cowgill, NYM	
98. Delmon Young, PHI	\$0
99. Nate McLouth, BAL 100. Jose Tabata, PIT	\$0
100. 0030 Iavala, FII	<b></b> φ0

#### ANTASY SEBAI =/

# **Designated Hitter**

### Scott White

1. Albert Pujols, LAA	\$36
2. Evan Longoria, TB	\$27
3. Edwin Encarnacion, TOR	\$26
4. Adrian Beltre, TEX	\$26
5. Joe Mauer, MIN	\$22
6. Billy Butler, KC	\$21
7. Carlos Santana, CLE	\$21
8. Yoenis Cespedes, OAK	\$21
9. Chris Davis, BAL	\$3
10. David Ortiz, BOS	\$11
11. Mark Trumbo, LAA	\$10
12. Josh Willingham, MIN	\$12

#### **AI Melchior**

#### Nando Di Fino 1. Albert Pujols, LAA......\$33 2. Yoenis Cespedes, OAK.....\$22 1. Albert Pujols, LAA......\$37 2. Yoenis Cespedes, OAK.....\$28 Stvar Longoria, TB. Edwin Encarnacion, TOR. Adrian Beltre, TEX. Mark Trumbo, LAA. David Ortiz, BOS. 3. Evan Longoria, TB..... 4. Edwin Encarnacion, TOR..... .\$23 .\$19 5. Adrian Beltre, TEX..... .\$21 6. David Ortiz, BOS..... 7. Carlos Santana, CLE...... 8. Billy Butler, KC.....

..\$25 ..\$28 .\$12 8. Victor Martinez, DET..... 

.\$38

.\$28

..\$33

..\$24 ..\$18

.\$17



# **Starting Pitcher**

Scott White
1. Justin Verlander, DET
2. Clayton Kershaw, LAD.
3. Felix Hernandez, SEA 4. David Price, TB
5. Cole Hamels, PHI
6. Stephen Strasburg, WAS
7. Madison Bumgarner, SF
8. Matt Cain, SF 9. Cliff Lee, PHI
10. Yu Darvish, TEX
11. Adam Wainwright, STL
12. CC Sabathia, NYY
13. Chris Sale, CHW
14. Mat Latos, CIN 15. Max Scherzer, DET
16. R.A. Dickey, TOR
17. Gio Gonzalez, WAS
18. James Shields, KC
19. Matt Harvey, NYM 20. Matt Moore, TB
21. Kris Medlen, ATL
22. Jon Lester, BOS
23. Yovani Gallardo, MIL
24. Zack Greinke, LAD
25. Jered Weaver, LAA 26. Jordan Zimmermann, WAS
27 Johnny Cueto, CIN
28. Jeff Samardzija, CHC
29. Clay Buchholz, BOS
30. Jake Peavy, CHW
31. Lance Lynn, STL 32. Josh Johnson, TOR
32. Josh Johnson, TOR
34. Brandon Morrow, TOR
35. C.J. Wilson, LAA
36. Doug Fister, DET.
<ol> <li>Anibal Sanchez, DET</li> <li>Hisashi Iwakuma, SEA</li> </ol>
39. Mike Minor, ATL
40. Hiroki Kuroda, NYY
41. Hyun-Jin Ryu, LAD
42. A.J. Burnett, PIT
43. Wade Miley, ARI 44. Tim Lincecum, SF
45. Brett Anderson, OAK
46. Alex Cobb, TB
47. Homer Bailey, CIN
48. Jonathon Niese, NYM
49. Alexi Ogando, TEX 50. Ervin Santana, KC
51. Patrick Corbin, ARI
52. Phil Hughes, NYY
53. Marco Estrada, MIL
54. Dan Haren, WAS 55. Ryan Dempster, BOS
56. Paul Maholm, ATL
57. Trevor Cahill, ARI
58. Jaime Garcia, STL
59. Derek Holland, TEX 60. Jose Fernandez, MIA
61. Kyle Lohse, MIL
62. Andy Pettitte, NYY
63. Tim Hudson, ATL
64. Matt Garza, CHC
65. A.J. Griffin, OAK 66. Wandy Rodriguez, PIT
67. Tommy Milone, OAK
68. Jose Quintana, CHW
69. Justin Masterson, CLE
70. Josh Beckett, LAD 71. Travis Wood, CHC
72. Ryan Vogelsong, SF
73. Jeremy Hellickson, TB
74. Carlos Villanueva, CHC
75. Kyle Kendrick, PHI
76. Shaun Marcum, NYM 77. Julio Teheran, ATL
78. Dan Straily, OAK
79. Andrew Cashner, SD
80. Jeremy Guthrie, KC
81. Jarrod Parker, OAK
82. Kevin Slowey, MIA 83. Wei-Yin Chen, BAL
84. Ross Detwiler, WAS
85. Jhoulys Chacin, COL
86. Jason Vargas, LAA
87. Wade Davis, KC
88. Roy Halladay, PHI 89. Mark Buehrle, TOR
90. Tommy Hanson, LAA
91. Edwin Jackson, CHC
92. Jason Hammel, BAL
93. Bartolo Colon, OAK
94. Chris Tillman, BAL 95. John Lackey, BOS
96. Matt Harrison, TEX
97. Ted Lilly, LAD
98. Miguel Gonzalez, BAL
99. Brandon McCarthy, ARI 100. Drew Smyly, DET

ANTASY 5EBA

Ξ/

### Al Melchior

...\$31 ...\$29

.\$27

.\$26

.\$25

..\$24 ..\$22

.\$22

..\$21 ..\$21

\$18

..\$21

.\$20

.\$19 ..\$19

.\$22

..\$21 ..\$20

.\$9

..\$13

..\$19

.\$16

..\$17

.\$21

..\$24 ..\$17

\$19

..\$13

..\$3 .\$15 ..\$10

.\$16

...\$13 ...\$15

.\$12

.\$11

.....\$9 .\$2

.\$11

.....\$9

..\$0 ..\$7

.\$5

.\$9 .\$6

.\$6

..\$3 ..\$1

.\$0 .\$3 .\$8

.\$8

.\$5

.\$0 ..\$4 ..\$0

.\$0 .\$0 .\$3

.\$1

.\$3

.\$3

..\$4 ..\$0

.\$0

.\$0

.\$0

.\$7

.\$0 .\$6 .\$3 .\$0

.\$0

.\$2

.\$2

\$2

.\$0

.\$0

.\$8

.\$0 .\$0

.\$0

.\$0

.\$1

.\$0 ..\$2 .\$1

..\$0 ..\$0 .\$0 .\$0

.\$3

\$0

.\$0

.\$0 ..\$0

.....\$1 .....\$15

.....\$10

.\$12

Al Melchior	
1. Clayton Kershaw, LAD	
3. David Price, TB	\$32
4. Stephen Strasburg, WAS	
6. Felix Hernandez, SEA	\$23
7. Adam Wainwright, STL	\$21 \$20
9. Cliff Lee, PHI	\$25
11. Yu Darvish, TEX	
12. Chris Sale, CHW	\$20
14. James Shields, KC	\$19
15. CC Sabathia, NYY	\$25 \$18
17. Mat Latos, CIN	\$14
18. Gio Gonzalez, WAS	\$18 \$15
20. Yovani Gallardo, MIL	\$18
21. Ian Kennedy, ARI	
23. Kris Medlen, ATL	\$14
25. Jeff Samardzija, CHC	\$10
26. Zack Greinke, LAD	
28. Jordan Zimmermann, WAS	\$10
29. Hiroki Kuroda, NYY 30. Matt Moore, TB	
31. Matt Harvey, NYM	\$0
32. Brandon Morrow, TOR 33. Hyun-Jin Ryu, LAD	\$7
34. Shelby Miller, STL	\$0
35. Doug Fister, DET 36. Homer Bailey, CIN	\$7 \$6
37. Jonathon Niese, NYM	\$6
38. Wade Miley, ARI 39. Anibal Sanchez, DET	\$6
40. Jon Lester, BOS 41. Matt Garza, CHC	\$3
41. Matt Gaiza, ChC	
43. Lance Lynn, STL 44. Phil Hughes, NYY	
45. Marco Estrada, MIL	\$6
46. Tommy Milone, OAK 47. A.J. Griffin, OAK	
48. Brett Anderson, OAK	\$5
49. Andy Pettitte, NYY 50. Clay Buchholz, BOS	\$5
51. Jaime Garcia, STL	\$4
52. C.J. Wilson, LAA 53. Alexi Ogando, TEX	
54. Wei-Yin Chen, BAL 55. Mike Minor, ATL	\$5
56. Hisashi Iwakuma, SEA	\$4
57. Shaun Marcum, NYM 58. Kyle Lohse, MIL	
59 Rvan Demoster BOS	\$4
60. Alex Cobb, TB	\$4 \$9
62 Dillon Gee NYM	\$2
63. Trevor Cahill, ARI 64. Ryan Vogelsong, SF	\$4 \$3
65. Jason Hammel, BAL	\$3
66. Jeremy Hellickson, TB 67. Paul Maholm, ATL	
68. Patrick Corbin, ARI	\$0
69. Wade Davis, KC 70. Roy Halladay, PHI	\$14
71. Vance Worley, MIN 72. Brandon McCarthy, ARI	
73. James McDonald, PIT	\$2
74. Tim Hudson, ATL 75. Tim Lincecum, SF	
76. Jarrod Parker, OAK	\$1
77. Wandy Rodriguez, PIT 78. Matt Harrison, TEX	
79. Justin Masterson, CLE	\$0
80. Derek Holland, TEX 81. Jose Fernandez, MIA	\$0
82. Bronson Arroyo, CIN	\$1
83. Juan Nicasio, COL 84. Ted Lilly, LAD	\$0
85. Mark Buehrle, TOR 86. Bartolo Colon, OAK	
87. Edwin Jackson, CHC	\$0
88. Jason Vargas, LAA 89. Josh Beckett, LAD	
90. Ross Detwiler, WAS	\$0
91. Jhoulys Chacin, COL 92. Scott Diamond, MIN	
93. Ervin Santana, KC	\$0
94. Andrew Cashner, SD 95. Dan Straily, OAK	\$0
96. Julio Teheran, ATL	\$0
97. Jose Quintana, CHW 98. Tommy Hanson, LAA	\$1
99. Ivan Nova, NYY 100. Nick Tepesch, TEX	.\$0 \$0

2. S	ustin Verlander, DET
	avid Price, TB\$ layton Kershaw, LAD\$
5. F	elix Hernandez, SEA\$
	lax Scherzer, DET\$ lat Latos, CIN\$
	ered Weaver, LAA\$
	latt Cain, SF\$
	Cliff Lee, PHI\$ R.A. Dickey, TOR\$
2. (	CC Sabathia, NYY\$
	Cole Hamels, PHI\$ Zack Greinke, LAD\$
5	Jon Lester, BOS\$
	Yu Darvish, TEX\$ Yovani Gallardo, MIL\$
7. 8. /	Adam Wainwright, STL\$
9.	Chris Sale, CHW
	Madison Bumgarner, SF\$ Matt Moore, TB\$
2	Jeff Samardzija, CHC\$
	Matt Harvey, NYM\$ Gio Gonzalez, WAS\$
25.	Lance Lynn, STL\$
26.	James Shields, KC\$ C.J. Wilson, LAA\$
28. 1	Johnny Cueto, CIN\$
.9.	Jordan Zimmermann, WAS\$
	Kris Medlen, ATL\$ Josh Johnson, TOR
32.	Doug Fister, DET
	A.J. Griffin, OAK Brandon Morrow, TOR
	Josh Beckett, LAD
	an Kennedy, ARI\$
	Anibal Sanchez, DET Jake Peavy, CHW
9. 1	Hisashi Iwakuma, SEA
	Tim Lincecum, SF Brett Anderson, OAK
2.	Trevor Cahill, ARI
13.1	Homer Bailey, CIN
	Wei-Yin Chen, BAL Clay Buchholz, BOS
6.	Shaun Marcum, NYM
	Dan Haren, WAS\$ Tommy Hanson, LAA
9.	Hiroki Kuroda, NYY
	Dan Straily, OAK Mike Minor, ATL
	Jeremy Hellickson, TB
	Trevor Bauer, CLE
	Matt Garza, CHC Andrew Cashner, SD
6.	Ryan Dempster, BOS
57.   58.	Roy Halladay, PHI\$ Ryan Vogelsong, SF
i9. '	Tim Hudson, ATL
	Kyle Lohse, MIL A.J. Burnett, PIT
62. 1	Wade Miley, ARI
	Ross Detwiler, WAS
	Alex Cobb, TB Dillon Gee, NYM
6.	Drew Smyly, DET
	Marco Estrada, MIL Jonathon Niese, NYM
69. I	Brandon McCarthy, ARI
	Hyun-Jin Ryu, LAD Vance Worley, MIN
2	Jose Quintana, CHW
'3. '	Wandy Rodriguez, PIT
	James McDonald, PIT Francisco Liriano, PIT
′6. I	Bronson Arroyo, CIN
	Mark Buehrle, TOR Erik Bedard, HOU
9. I	Edwin Jackson, CHC
	Justin Masterson, CLE
2.	Jarrod Parker, OAK Paul Maholm, ATL
3. /	Andy Pettitte, NYY
	Jaime Garcia, STL Tommy Milone, OAK
	Mike Leake, CIN
37.	David Phelps, NYY
88. I 39	Mike Fiers, MIL Julio Teheran, ATL
90.	Phil Hughes, NYY
	Jason Hammel, BAL
13 1	Jeff Niemann, TB Chad Billingsley, LAD
94.	Dylan Axelrod, CHW
95.	Matt Harrison, TEX Tyler Skaggs, ARI
97. (	Gavin Floyd, CHW
	Ervin Santana, KC

# Starting Pitcher (continued)

Scott White	Al Melchior	Nando Di Fino
101. Bronson Arroyo, CIN\$0	101. Erik Bedard, HOU\$0	101. Jacob Turner, MIA\$0
102. Dillon Gee, NYM\$0	102. Zach McAllister, CLE\$0	102. Edinson Volquez, SD\$0
103. Chris Archer, TB\$0	103. Jorge De La Rosa, COL\$0	103. Erasmo Ramirez, SEA\$0
104. Brandon Beachy, ATL\$0	104. Bud Norris, HOU\$0	104. Liam Hendriks, MIN\$0
105. Colby Lewis, TEX\$0	105. Jake Arrieta, BAL\$0	105. Jake Arrieta, BAL\$0
106. James McDonald, PIT\$2	106. Tim Stauffer, SD\$0	106. Jason Vargas, LAA\$0
107. Vance Worley, MIN\$0	107. Clayton Richard, SD\$0	107. Rick Porcello, DET\$0
108. Felix Doubront, BOS\$0	108. Chris Capuano, LAD\$0	108. Drew Pomeranz, COL\$0
109. Scott Diamond, MIN\$0	109. Erasmo Ramirez, SEA\$0	109. Bud Norris, HOU\$0
110. Lucas Harrell, HOU\$0	110. Drew Smyly, DET\$0	110. Juan Nicasio, COL\$0
111. Danny Hultzen, SEA\$0	111. Felix Doubront, BOS\$0	111. Felix Doubront, BOS\$0
112. Trevor Bauer, CLE\$0	112. Brandon Maurer, SEA\$0	112. Ubaldo Jimenez, CLE\$0
113. Francisco Liriano, PIT\$0	113. Mike Leake, CIN\$0	113. Miguel Gonzalez, BAL\$0
114. Clayton Richard, SD\$0	114. Lucas Harrell, HOU\$0	114. Joe Blanton, LAA\$0
115. Mike Leake, CIN\$0	115. Josh Collmenter, ARI\$0	115. Brandon Maurer, SEA\$0
116. Barry Zito, SF\$0	116. Miguel Gonzalez, BAL\$0	116. John Danks, CHW\$0
117. Wily Peralta, MIL\$0	117. Travis Wood, CHC\$0	117. Clayton Richard, SD\$0
118. Edinson Volquez, SD\$0	118. Trevor Bauer, CLE\$0	118. Nate Eovaldi, MIA\$0
119. Zack Wheeler, NYM\$0	119. Mike Fiers, MIL\$8	119. John Lackey, BOS\$0
120. Mike Fiers, MIL\$2	120. Scott Baker, CHC\$0	120. Ivan Nova, NYY\$0
121. David Phelps, NYY\$0	121. Anthony Bass, SD\$0	121. Jeremy Guthrie, KC\$0
122. Allen Webster, BOS\$0	122. Jacob Turner, MIA\$0	122. Chris Tillman, BAL\$0
123. Ivan Nova, NYY\$0	123. Ricky Nolasco, MIA\$0	123. Carlos Carrasco, CLE\$0
124. Ubaldo Jimenez, CLE\$0	124. Philip Humber, HOU\$0	124. Brad Peacock, HOU\$0
125. Cory Luebke, SD\$0	125. John Danks, CHW\$0	125. Zach Britton, BAL\$0



# Relief Pitcher

Scott White		Al Melchior		Nando Di Fino	
1. Craig Kimbrel, ATL	\$20	1. Craig Kimbrel, ATL	\$21	1. Aroldis Chapman, CIN	\$16
2. Aroldis Chapman, CIN	\$19	2. Aroldis Chapman, CIN	\$19	2. Craig Kimbrel, ATL	\$20
3. Kris Medlen, ATL	\$19	3. Kris Medlen, ATL	\$14	3. Jonathan Papelbon, PHL	\$16
4. Jonathan Papelbon, PHI	\$16	4. Jonathan Papelbon, PHL	\$15	4. Huston Street, SD.	\$15
5. Mariano Rivera, NYY	\$12	5. Fernando Rodney, TB	\$12	5. Mariano Rivera, NYY	\$10
6. Joe Nathan, TEX	\$12	6. Alexi Ogando, TEX	\$6	6. Greg Holland, KC	\$10
7. Rafael Soriano, WAS	\$12	7. Tom Wilhelmsen, SEA	\$10	7. Joe Nathan, TEX	
8. Sergio Romo, SF	\$11	8. Glen Perkins, MIN	\$9	8. Sergio Romo, SF	
9. Jim Johnson, BAL	\$11	9. Joe Nathan, TEX	\$9	9. Jason Grilli, PIT	\$4
10. Tom Wilhelmsen, SEA		10. Rafael Soriano. WAS		10. Chris Perez, CLE	
11. Hisashi Iwakuma, SEA		11. Sergio Romo, SF	\$9	11. Tom Wilhelmsen, SEA	\$6
12. Shelby Miller, STL	\$2	12. Hisashi Iwakuma, SEA		12. Rafael Soriano, WAS	\$7
13. Tony Cingrani, CIN		13. Mariano Rivera, NYY		13. J.J. Putz. ARI	
14. Jason Grilli. PIT		14. Shelby Miller, STL		14. Fernando Rodney, TB	
15. Fernando Rodney, TB	\$14	15. Tony Cingrani, CIN		15. Glen Perkins. MIN	\$6
16. Alexi Ogando, TEX		16. Greg Holland, KC		16. Rafael Betancourt. COL	
17. Addison Reed. CHW		17. Jim Johnson, BAL		17. John Axford, MIL.	\$7
18. Glen Perkins, MIN		18. Jason Grilli. PIT		18. Joel Hanrahan, BOS	
19. Casey Janssen, TOR		19. Steve Cishek, MIA		19. Jim Johnson, BAL	
20. Huston Street, SD.		20. Rafael Betancourt. COL		20. Brandon League, LAD	
21. Grant Balfour, OAK		21. Casey Janssen, TOR		21. Bobby Parnell, NYM	
22. Chris Perez, CLE.		22. Grant Balfour, OAK		22. Grant Balfour, OAK	
23. Edward Mujica, STL		23. J.J. Putz, ARI		23. Addison Reed. CHW	
24. Greg Holland, KC		24. Chris Perez. CLE		24. Steve Cishek, MIA	
25. Rafael Betancourt, COL		25. Addison Reed. CHW.		25. Casey Janssen, TOR	
26. Andrew Bailey, BOS		26. Andrew Cashner. SD		26. Carlos Marmol, CHC	
27. Brandon League, LAD		27. Huston Street. SD.		27. Jose Valverde, DET	
28. Jose Valverde, DET		28. Justin Grimm. TEX		28. Edward Mujica, STL	
29. Ernesto Frieri, LAA		29. Bobby Parnell, NYM		29. Jose Veras. HOU	
30. Steve Cishek, MIA		30. Edward Mujica, STL		30. Ryan Madson, LAA	
31. Ryan Madson, LAA		31. Ryan Madson, LAA		31. Kenley Jansen, LAD	
32. Jim Henderson, MIL		32. Brandon League, LAD		32. Ernesto Frieri, LAA	
33. J.J. Putz. ARI		33. Joel Hanrahan, BOS		33. Drew Storen, WAS	
34. Bobby Parnell, NYM		34. Kenley Jansen, LAD		34. Joaquin Benoit, DET	
35. Hector Santiago, CHW		35. Andrew Bailey, BOS		35. Sergio Santos, TOR	
36. Carlos Villanueva, CHC		36. John Axford, MIL		36. Bruce Rondon, DET	
37. Kyle Kendrick, PHI		37. Jose Valverde, DET		37. Kyuji Fujikawa, CHC	
38. Andrew Cashner, SD		38. Wade Davis, KC		38. Trevor Rosenthal, STL	
39. Wade Davis, KC		39. Trevor Rosenthal. STL		39. Brian Wilson, SF	
40. Kenley Jansen, LAD		40. Sean Marshall, CIN		40. Jake McGee, TB.	
			ψυ		φ0



# Multiposition-Eligible Players for Draft Day 2013

We break down the 60 hitters and 28 pitchers who will be eligible at more than one position in a standard Fantasy Baseball league on CBSSports.com for 2013. For reference, we listed the games played by position in 2012.

The standard we use for hitters is at least 20 games at a position in the previous season. Each of these players has played 20-plus games at the positions assigned to them. The first position listed will be his primary position for next season in our Fantasy Baseball leagues.

# Multiposition-Eligible Players for Draft Day 2013

Alexi Amarista, SD Joaquin Arias, SF Jeff Baker, TEX Mike Carp, BOS Matt Carpenter, STL Jamey Carroll, MIN Ronny Cedeno, HOU Tyler Colvin, COL Allen Craig, STL Luis Cruz, LAD Michael Cuddyer, COL Chris Davis, BAL	2B 3B OF 1B 2B 2B OF 1B 3B OF 0F	OF SS 1B 3B 3B SS 1B OF SS	OF SS	0 0 0 0 0 0 0 0	0 20 23 44 0 0	52 4 9 0 5 66	1 74 4 0 33 44	12 50 0 0 0 37	42 0 31 24 22
Jeff Baker, TEX Mike Carp, BOS Matt Carpenter, STL Jamey Carroll, MIN Ronny Cedeno, HOU Fyler Colvin, COL Allen Craig, STL Luis Cruz, LAD Michael Cuddyer, COL	OF OF 2B 2B OF 1B 3B OF OF	1B 1B 3B 3B SS 1B OF SS		0 0 0 0 0	20 23 44 0	9 0 5 66	4 0 33	0 0 0	31 24 22
Mike Carp, BOS Matt Carpenter, STL Jamey Carroll, MIN Ronny Cedeno, HOU Fyler Colvin, COL Allen Craig, STL Luis Cruz, LAD Michael Cuddyer, COL	OF 1B 2B 2B OF 1B 3B OF OF	1B 3B 3B SS 1B OF SS		0 0 0 0	23 44 0	0 5 66	0 33	0 0	24 22
Matt Carpenter, STL Jamey Carroll, MIN Ronny Cedeno, HOU Fyler Colvin, COL Allen Craig, STL Luis Cruz, LAD Michael Cuddyer, COL	1B 2B 2F 1B 3B 0F 0F	3B 3B SS 1B OF SS		0 0 0	44 0	5 66	33	0	22
Jamey Carroll, MIN Ronny Cedeno, HOU Tyler Colvin, COL Allen Craig, STL Luis Cruz, LAD Michael Cuddyer, COL	2B 2B 0F 1B 3B 0F 0F	3B SS 1B OF SS		0 0	0	66			
Ronný Cedeno, HOU Tyler Colvin, COL Allen Craig, STL Luis Cruz, LAD Michael Cuddyer, COL	2B OF 1B 3B OF OF	SS 1B OF SS	SS	0			44	27	•
yler Ćolvin, COL Allen Craig, STL Luis Cruz, LAD Aichael Cuddyer, COL	OF 1B 3B OF OF	1B OF SS		-	0	00		37	0
Állen Craig, STL .uis Cruz, LAD /ichael Cuddyer, COL	1B 3B OF OF	OF SS		Ω		28	3	27	0
uis Cruz, LAD ⁄lichael Cuddyer, COL	3B OF OF	SS		0	31	0	0	0	107
lichael Cuddyer, COL	OF OF			0	91	0	0	0	31
<b>3</b>	OF	4 10		0	0	2	51	24	0
Chris Davis, BAL		1B		0	26	0	0	0	74
		1B		0	38	0	0	0	41
Daniel Descalso, STL	2B	SS	3B	0	5	96	22	26	0
Greg Dobbs, MIA	OF	3B		0	18	0	36	0	37
Ryan Doumit, MIN	С	OF		59	1	0	0	0	22
Danny Espinosa, WAS	2B	SS		0	0	126	0	36	0
Ryan Flaherty, BAL	2B	OF		0	3	28	17	1	24
Todd Frazier, CIN	3B	1B		0	39	0	73	0	8
Tyler Greene, CHW	2B	SS		0	0	59	0	43	3
Jerry Hairston, LAD	3B	2B		0	1	30	32	2	18
losh Harrison, PIT	2B	SS		0	0	28	14	25	13
Corey Hart, MIL	1B	OF		0	103	0	0	0	53
Elian Herrera, LAD	OF	3B		0	0	13	20	2	38
Orlando Hudson, CHW	2B	3B		0	0	44	29	0	0
Maicer Izturis, TOR	3B	2B	SS	0	0	29	30	26	0
Garrett Jones, PIT	1B	OF	. –	0	72	0	0	0	66
Jeff Keppinger, CHW	3B	2B	1B	0	27	27	50	0	0
Bryan LaHair, CHC	1B	OF		0	58	0	0	0	36
Brent Lillibridge, CHC	OF	1B	SS	0	23	6	18	21	35
Stephen Lombardozzi, WAS	2B	OF		0	0	51	13	1	41
Joe Mauer, MIN	C	1B		74	30	0	0	0	0
John Mayberry, PHI	OF	1B		0	27	0	0	0	131
Casey McGehee, NYY	1B	3B		0	85	1	21	0	0
Logan Morrison, MIA	OF 1B	1B OF		0 0	21 55	0 0	0 0	0 0	59 24
Brandon Moss, OAK Miko Napoli, BOS	С	1B		0 72	28	0	0	0	24
Mike Napoli, BOS Chris Nelson, NYY	3B	2B		0	20	21	92	1	0
Jordan Pacheco, COL	3B	2B 1B		5	43	0	92 82	0	0
Cliff Pennington, ARI	SS	2B		0	45	32	0	93	0
Buster Posey, SF	C	1B		114	29	0	0	0	0
Martin Prado, ARI	OF	3B		0	4	10	25	13	119
Nick Punto, LAD	3B	2B		Ő	5	26	31	6	0
Omar Quintanilla, NYM	2B	SS		0 0	0	34	0	30	õ
Ryan Raburn, CLE	OF	2B		õ	Ő	32	õ	0	52
Hanley Ramirez, LAD	3B	SS		0 0	0 0	0	98	57	0
Cody Ransom, CHC	SS	3B		Õ	1	6	35	48	Õ
Juan Rivera, NYY	1B	OF		Õ	54	Õ	0	0	47
Ryan Roberts, TB	3B	2B		0	0	54	78	0	1
Sean Rodriguez, TB	3B	SS	2B	0	0	37	49	47	0
Carlos Santana, CLE	C	1B		100	21	0	0	0	1
Ramon Santiago, DET	2B	SS		0	0	71	6	20	0
Skip Schumaker, LAD	2B	OF		0	0	61	0	0	26
Marco Scutaro, SF	2B	SS		0	0	118	15	27	0
Nick Swisher, CLE	OF	1B		0	41	0	0	0	109
Mark Trumbo, LAA	OF	1B		0	21	0	8	0	101
Wilson Valdez, MIA	SS	2B		Ō	0	22	14	33	5
Ty Wigginton, STL	1B	3B		0	71	0	22	0	7
Kevin Youkilis, NYY	3B	1B		0	26	0	111	0	0
Vichael Young, PHI	1B	3B		0	41	16	25	4	0
Ben Zobrist, TB	OF	2B	SS	0	0	58	0	47	71



# **Dual-Eligible Pitchers Draft Day 2013**

Player	Pos1	Pos2	Games Started	Relief Appearances
Fernando Abad, WAS	RP	SP	6	31
Miguel Batista, COL	RP	SP	5	30
Travis Blackley, HOU	SP	RP	15	13
Andrew Cashner, SD	RP	SP	5	28
Brett Cecil, TOR	RP	SP	9	12
Josh Collmenter, ARI	RP	SP	11	17
Brian Duensing, MIN	RP	SP	11	44
Freddy Garcia, BAL	SP	RP	17	13
Jeremy Hefner, NYM	SP	RP	13	13
Philip Humber, HOU	SP	RP	16	10
Tommy Hunter, BAL	SP	RP	20	13
Hisashi Iwakuma, SEA	SP	RP	16	14
Kyle Kendrick, PHI	SP	RP	25	12
Wade LeBlanc, MIA	RP	SP	9	16
Brad Lincoln, TOR	RP	SP	5	47
Derek Lowe, TEX	SP	RP	21	17
Brian Matusz, BAL	RP	SP	16	18
Vin Mazzaro, PIT	RP	SP	6	12
Kris Medlen, ATL	RP	SP	12	38
Franklin Morales, BOS	RP	SP	9	28
Josh Outman, COL	RP	SP	7	20
David Phelps, NYY	RP	SP	11	22
Garrett Richards, LAA	RP	SP	9	21
Anthony Swarzak, MIN	RP	SP	5	39
Everett Teaford, KC	RP	SP	5	13
Carlos Villanueva, CHC	RP	SP	16	22
Jerome Williams, LAA	RP	SP	15	17
Carlos Zambrano, MIA	SP	RP	20	15



A total of 207 players will have new primary positions for 2013 on CBSSports.com. We list the 119 hitters and 88 pitchers below with their old and new positions for next spring.

# Hitters with new 2013 primary positions on CBSSports.com

Player	Old Primary POS	New Primary POS	Player	Old Primary POS	New Primary POS
Tony Abreu, SF	3B	2B	Luke Hughes, OAK	2B	3B
Yonder Alonso, SD	OF	1B	Maicer Izturis, TOR	2B	3B
Lars Anderson, CHW	1B	OF	Ryan Jackson, STL	SS	2B
Joaquin Arias, SF	2B	3B	Garrett Jones, PIT	OF	1B
Mike Aviles, CLE	3B	SS	Adam Kennedy, LAD	1B	3B
Jeff Baker, TEX	1B	OF	Jeff Keppinger, CHW	2B	3B
Brandon Belt, SF	OF	1B	Pete Kozma, STL	2B	SS
Lance Berkman, TEX	OF	1B	Carlos Lee, MIA	OF	1B
Yuniesky Betancourt, MIL	SS	2B	Hector Luna, PHI	3B	1B
Emilio Bonifacio, TOR	SS	OF	Zach Lutz, NYM	3B	1B
Billy Butler, KC	DH	1B	Manny Machado, BAL	SS	3B
Miguel Cabrera, DET	1B	3B	Michael Martinez, PHI	3B	2B
Miguel Cairo, CIN	3B	1B	Edwin Maysonet, CHC	2B	SS
Russ Canzler, BAL	3B	OF	Mike McCoy, TOR	SS	OF
Adrian Cardenas, CHC	SS	2B	Scott Moore, OAK	2B	3B
Mike Carp, BOS	1B	OF	Tyler Moore, WAS	1B	ÖF
Matt Carpenter, STL	3B	1B	Michael Morse, SEA	1B	OF
Ronny Cedeno, HOU	SS	2B	Brandon Moss, OAK	OF	1B
Pedro Ciriaco, BOS	SS	3B		1B	2B
-	2B	3B 3B	Daniel Murphy, NYM	SS	3B
Brooks Conrad, TB			Donnie Murphy, MIL		OF
Mike Costanzo, WAS	3B	1B	Xavier Nady, KC	1B	
Allen Craig, STL	OF	1B	Yamaico Navarro, BAL	3B	OF
Luis Cruz, LAD	SS	3B	Kris Negron, CIN	SS	OF
Charlie Culberson, COL	SS	2B	Chris Nelson, NYY	2B	3B
Johnny Damon, CLE	DH	OF	Tsuyoshi Nishioka, MIN	SS	2B
James Darnell, SD	3B	OF	Ray Olmedo, MIN	SS	3B
Chris Davis, BAL	1B	OF	Mike Olt, TEX	3B	1B
Mark DeRosa, TOR	3B	OF	Jordan Pacheco, COL	1B	3B
Blake DeWitt, ATL	OF	2B	Jimmy Paredes, HOU	3B	OF
Daniel Descalso, STL	3B	2B	Andy Parrino, OAK	3B	SS
Greg Dobbs, MIA	3B	OF	Steve Pearce, BAL	1B	OF
Jason Donald, CIN	2B	3B	Ramiro Pena, ATL	3B	SS
Josh Donaldson, OAK	С	3B	Trevor Plouffe, MIN	SS	3B
Matt Downs, MIA	2B	1B	Jurickson Profar, TEX	SS	2B
Jacob Elmore, HOU	2B	SS	Nick Punto, LAD	2B	3B
Edwin Encarnacion, TOR	3B	1B	Hanley Ramirez, LAD	SS	3B
Eduardo Escobar, MIN	SS	3B	Mark Reynolds, CLE	3B	1B
Tommy Field, LAA	SS	2B	Juan Rivera, NYY	OF	1B
Chone Figgins, MIA	3B	OF	Sean Rodriguez, TB	SS	3B
Mike Fontenot, TB	SS	2B	Adam Rosales, OAK	SS	2B
Logan Forsythe, SD	3B	2B	Darin Ruf, PHI	1B	OF
Eric Fryer, MIN	С	OF	Luke Scott, TB	OF	1B
Freddy Galvis, PHI	SS	2B	Marco Scutaro, SF	SS	2B
Mat Gamel, MIL	3B	1B	Nate Spears, CLE	2B	OF
Yan Gomes, CLE	С	1B	Drew Sutton, BOS	SS	OF
Alberto Gonzalez, CHC	2B	SS	Ruben Tejada, NYM	2B	SS
Nick Green, MIA	2B	3B	Ryan Theriot, SF	SS	2B
Taylor Green, MIL	2B	1B	Steve Tolleson, CHW	SS	3B
Jesus Guzman, SD	1B	OF	Chad Tracy, WAS	3B	1B
Bill Hall, LAA	2B	OF	Mark Trumbo, LAA	1B	OF
Willie Harris, CIN	OF	2B	Luis Valbuena, CHC	2B	3B
Josh Harrison, PIT	3B	2B	Jordany Valdespin, NYM	2B	OF
Corey Hart, MIL	OF	1B	Wilson Valdez, MIA	2B	SS
Adeiny Hechavarria, MIA	SS	3B	Gil Velazquez, NYY	2B	3B
Luis Hernandez, CLE	2B	SS	Ty Wigginton, STL	3B	1B
Jonathan Herrera, COL	2B 2B	SS	Jack Wilson, ATL	2B	SS
Brandon Hicks, NYM	3B	SS	Michael Young, PHI	3B	1B
Steve Hill, STL	С	1B	Ben Zobrist, TB	3B 2B	OF
Eric Hinske, ARI	OF	1B 1B	Chase d'Arnaud, PIT	2B SS	2B
	SS	2B	Ghase u Aniduu, FTI	33	۷D
Brock Holt, BOS	33	2D			



# Pitchers with new 2013 primary positions on CBSSports.com

Player	Old Primary POS	New Primary POS	Player	Old Primary POS	New Primary POS
Cody Allen, CLE	P	RP	Aaron Loup, TOR	Р	RP
Luis Avilan, ATL	Р	RP	Shane Loux, SF	SP	RP
Daniel Bard, BOS	RP	SP	Cory Luebke, SD	RP	SP
Scott Barnes, CLE	SP	RP	Lance Lynn, STL	RP	SP
Anthony Bass, SD	RP	SP	Brian Matusz, BAL	SP	RP
Miguel Batista, COL	SP	RP	Vin Mazzaro, PIT	SP	RP
Brad Bergesen, ARI	SP	RP	Jenrry Mejia, NYM	RP	SP
Jason Berken, CHC	RP	SP	Luis Mendoza, KC	RP	SP
Brad Boxberger, SD	Р	RP	Andrew Miller, BOS	SP	RP
Alberto Cabrera, CHC	SP	RP	Matt Moore, TB	RP	SP
Carter Capps, SEA	P	RP	Clayton Mortensen, BOS	SP	RP
David Carpenter, ATL	P	RP	Guillermo Moscoso, CHC	SP	RP
Brett Cecil, TOR	SP	RP	Brett Myers, CLE	SP	RP
Phil Coke, DET	SP	RP	Hector Noesi, SEA	RP	SP
Casey Coleman, CHC	SP	RP	Alexi Ogando, TEX	SP	RP
Josh Collmenter, ARI	SP	RP	Adam Ottavino, COL	SP	RP
Wade Davis, KC	SP	RP	Josh Outman, COL	SP	RP
Samuel Deduno, MIN	RP	SP	Brad Penny, SF	SP	RP
Sean Doolittle, OAK	SP	RP	Yusmeiro Petit, SF	RP	SP
Felix Doubront, BOS	RP	SP	David Phelps, NYY	SP	RP
Brian Duensing, MIN	SP	RP	Jose Quintana, CHW	RP	SP
0.	P	RP	Brooks Raley, CHC	P	SP
Josh Edgin, NYM	SP	RP	Elvin Ramirez, LAA	SP	RP
Dana Eveland, BAL	RP	SP	,	SP	RP
Scott Feldman, CHC			Tyler Robertson, MIN		
Neftali Feliz, TEX	RP	SP	Esmil Rogers, TOR	SP	RP
Mike Fiers, MIL	RP	SP	Trevor Rosenthal, STL	SP	RP
Pedro Figueroa, OAK	SP	RP	Robbie Ross, TEX	SP	RP
Charlie Furbush, SEA	SP	RP	James Russell, CHC	SP	RP
Justin Germano, TOR	RP	SP	Chris Sale, CHW	RP	SP
Edgar Gonzalez, CHC	RP	SP	Jeff Samardzija, CHC	RP	SP
Viguel Gonzalez, BAL	RP	SP	Alfredo Simon, CIN	SP	RP
Fom Gorzelanny, MIL	SP	RP	Zach Stewart, CHW	SP	RP
Lucas Harrell, HOU	RP	SP	Mickey Storey, TOR	Р	RP
Jim Henderson, MIL	Р	RP	Eric Stults, SD	RP	SP
_ivan Hernandez, MIL	SP	RP	Anthony Swarzak, MIN	SP	RP
Drew Hutchison, TOR	Р	SP	Tyler Thornburg, MIL	SP	RP
Chad Jenkins, TOR	SP	RP	Shawn Tolleson, LAD	Р	RP
Steve Johnson, BAL	SP	RP	Esmerling Vasquez, MIN	RP	SP
Nate Jones, CHW	SP	RP	Carlos Villanueva, CHC	SP	RP
Dallas Keuchel, HOU	Р	SP	Nick Vincent, SD	SP	RP
Corey Kluber, CLE	RP	SP	P.J. Walters, MIN	RP	SP
Aaron Laffey, TOR	RP	SP	Randy Wells, TEX	SP	RP
Wade LeBlanc, MIA	SP	RP	Andrew Werner, OAK	Р	SP
Brad Lincoln, TOR	SP	RP	Jerome Williams. LAA	SP	RP



# Scott White's Draft Day Cheat Sheet

### **Top 300**

100 000					
1. Miguel Cabrera, 3B, DET\$41	51. Jay Bruce, RF, CIN\$21	101. Wilin Rosario, C. COL\$14	151. Corey Hart, 1B, MIL\$6	201. Mark Teixeira, 1B, NYY\$3	251. Ervin Santana, SP, KC\$1
2. Ryan Braun, LF, MIL\$42	52. Yoenis Cespedes, CF, OAK\$21	102. Ian Kennedy, SP, ARI\$13	152. Adam LaRoche, 1B, WAS\$6	202. Leonys Martin, OF, TEX\$3	252. Edwin Jackson, SP, CHC\$1
3. Mike Trout, CF, LAA\$41	53. Chase Headley, 3B, SD\$23	103. Chase Utley, 2B, PHI\$13	153. Tom Wilhelmsen, RP, SEA\$10	203. Joel Hanrahan, RP, BOS\$5	253. Jason Vargas, SP, LAA\$1
4. Robinson Cano, 2B, NYY\$37	54. Chris Sale, SP, CHW\$20	104. Fernando Rodney, RP, TB\$14	154. J.J. Putz, RP, ARI\$10	204. Clay Buchholz, SP, BOS\$3	254. Mark Reynolds, 1B, CLE\$1
5. Matt Kemp, CF, LAD\$37	55. Craig Kimbrel, RP, ATL\$20	105. Carlos Beltran, CF, STL\$12	155. Dexter Fowler, CF, COL\$6	205. J.J. Hardy, SS, BAL\$3	255. Andy Pettitte, SP, NYY\$1
6. Andrew McCutchen, CF, PIT\$37	56. James Shields, SP, KC\$20	106. Josh Willingham, LF, MIN\$12	156. Dan Haren, SP, WAS\$8	206. Neil Walker, 2B, PIT\$4	256. Ricky Romero, SP, TOR\$1
7. Albert Pujols, 1B, LAA\$36	57. Shin-Soo Choo, RF, CIN\$20	107. Jeff Samardzija, SP, CHC\$13	157. Nick Markakis, RF, BAL\$6	207. Dustin Ackley, 2B, SEA\$3	257. Trevor Bauer, SP, CLE\$0
8. Joey Votto, 1B, CIN\$33	58. Aroldis Chapman, RP, CIN\$19	108. Michael Morse, LF, SEA\$11	158. Marco Estrada, SP, MIL\$8	208. Carlos Ruiz, C, PHI\$2	258. Wei-Yin Chen, SP, BAL\$0
9. Prince Fielder, 1B, DET\$32	59. Starlin Castro, SS, CHC\$19	109. Mariano Rivera, RP, NYY\$12	159. Jason Motte, RP, STL\$8	209. Jason Kubel, LF, ARI\$2	259. John Jaso, C, OAK\$1
10. Troy Tulowitzki, SS, COL\$31	60. Aramis Ramirez, 3B, MIL\$19	110. Joe Nathan, RP, TEX\$12	160. Wil Myers, RF, TB\$5	210. Alexi Ogando, RP, TEX\$3	260. David Murphy, LF, TEX\$0
11. Justin Verlander, SP, DET\$31	61. Mat Latos, SP, CIN\$19	111. David Ortiz, DH, BOS\$11	161. Hunter Pence, RF, SF\$5	211. Casey Janssen, RP, TOR\$3	261. Jon Jay, CF, STL\$0
12. Jose Bautista, RF, TOR\$31	62. Max Scherzer, SP, DET\$19	112. Matt Moore, SP, TB\$13	162. A.J. Burnett, SP, PIT\$7	212. Alex Avila, C, DET\$2	262. J.P. Arencibia, C, TOR\$1
13. Giancarlo Stanton, RF, MIA\$31	63. Ian Desmond, SS, WAS\$19	113. C.J. Wilson, SP, LAA\$12	163. Josh Beckett, SP, LAD\$7	213. Grant Balfour, RP, OAK\$3	263. Matt Joyce, RF, TB\$0
14. Josh Hamilton, CF, LAA\$29	64. Yadier Molina, C, STL\$18	114. Andre Ethier, RF, LAD\$9	164. Angel Pagan, CF, SF\$4	214. Chris Perez, RP, CLE\$3	264. Jason Hammel, SP, BAL\$0
15. Clayton Kershaw, SP, LAD\$29	65. B.J. Upton, CF, ATL\$17	115. Tim Lincecum, SP, SF\$12	165. Kyle Seager, 3B, SEA\$6	215. Matt Harrison, SP, TEX\$3	265. Brandon McCarthy, SP, ARI\$0
16. Buster Posey, C, SF\$28	66. Kris Medlen, RP, ATL\$19	116. Ike Davis, 1B, NYM\$14	166. Alex Cobb, SP, TB\$6	216. Jeremy Hellickson, SP, TB\$3	266. Wandy Rodriguez, SP, PIT\$0
17. Carlos Gonzalez, LF, COL\$29	67. Johnny Cueto, SP, CIN\$19	117. Anthony Rizzo, 1B, CHC\$14	167. Homer Bailey, SP, CIN\$6	217. Addison Reed, RP, CHW\$3	267. Cody Ross, CF, ARI\$0
18. Dustin Pedroia, 2B, BOS\$27	68. Adam Wainwright, SP, STL \$18	118. Doug Fister, SP, DET\$11	168. Ryan Dempster, SP, BOS\$5	218. Brandon Belt, 1B, SF\$2	268. Chris Carter, 1B, HOU\$0
19. Ian Kinsler, 2B, TEX\$27	69. Yovani Gallardo, SP, MIL\$17	119. Mike Minor, SP, ATL\$11	169. Ryan Vogelsong, SP, SF\$6	219. Shelby Miller, RP, STL\$2	269. Chad Billingsley, SP, LAD\$0
20. Evan Longoria, 3B, TB\$27	70. Jimmy Rollins, SS, PHI\$18	120. Ryan Howard, 1B, PHI\$12	170. Will Middlebrooks, 3B, BOS\$6	220. Kendrys Morales, 1B, SEA\$2	270. Tommy Milone, SP, OAK\$0
21. Felix Hernandez, SP, SEA\$27	71. Aaron Hill, 2B, ARI\$17	121. Brian McCann, C, ATL\$10	171. Wade Miley, SP, ARI\$5	221. Phil Hughes, SP, NYY\$3	271. Rafael Betancourt, RP, COL \$2
22. Jose Reyes, SS, TOR\$27	72. Rickie Weeks, 2B, MIL\$17	122. Jonathon Niese, SP, NYM\$10	172. Huston Street, RP, SD\$7	222. Johan Santana, SP, NYM\$3	272. Jason Grilli, RP, PIT\$2
23. David Price, SP, TB\$26	73. Alex Gordon, LF, KC\$17	123. Derek Jeter, SS, NYY\$10	173. Danny Espinosa, 2B, WAS\$6	223. Hisashi Iwakuma, SP, SEA\$2	273. Steve Cishek, RP, MIA\$2
24. Edwin Encarnacion, 1B, TOR\$26	74. Alex Rios, CF, CHW\$17	124. David Freese, 3B, STL\$10	174. Alcides Escobar, SS, KC\$5	224. Coco Crisp, CF, OAK\$2	274. Kyle Lohse, SP, MIL\$3
25. Justin Upton, RF, ATL\$26	75. Brandon Phillips, 2B, CIN\$16	125. Paul Konerko, 1B, CHW\$10	175. Pedro Alvarez, 3B, PIT\$5	225. Lance Berkman, 1B, TEX\$1	275. Brandon League, RP, LAD\$1
26. Adrian Beltre, 3B, TEX\$26	76. Miguel Montero, C, ARI\$16	126. Victor Martinez, DH, DET\$10	176. Josh Reddick, LF, OAK\$4	226. Tommy Hanson, SP, LAA\$2	276. Erasmo Ramirez, SP, SEA\$0
27. Ryan Zimmerman, 3B, WAS\$25	77. Matt Wieters, C, BAL\$16	127. Lance Lynn, SP, STL\$10	177. Jayson Werth, RF, WAS\$4	227. Everth Cabrera, SS, SD\$2	277. Mark Buehrle, SP, TOR\$0
28. Cole Hamels, SP, PHI\$25	78. Jonathan Papelbon, RP, PHI\$16	128. Nelson Cruz, RF, TEX\$9	178. Ichiro Suzuki, RF, NYY\$4	228. Howie Kendrick, 2B, LAA\$2	278. Miguel Gonzalez, SP, BAL\$0
29. David Wright, 3B, NYM \$24	79. Jordan Zimmermann, SP, WAS.\$17	129. Salvador Perez, C, KC\$9	179. Mike Moustakas, 3B, KC\$4	229. Michael Cuddyer, RF, COL\$1	279. Chris Tillman, SP, BAL\$0
<ol> <li>Stephen Strasburg, SP, WAS\$24</li> </ol>	80. Asdrubal Cabrera, SS, CLE\$16	130. Jonathan Lucroy, C, MIL\$9	180. Erick Aybar, SS, LAA\$4	230. Marco Scutaro, 2B, SF\$2	280. Russell Martin, C, PIT\$1
31. Adrian Gonzalez, 1B, LAD\$25	81. Jason Kipnis, 2B, CLE\$16	131. Mike Napoli, C, BOS\$10	181. Greg Holland, RP, KC\$7	231. Starling Marte, CF, PIT\$1	281. Colby Rasmus, CF, TOR\$0
32. Jered Weaver, SP, LAA\$24	82. Paul Goldschmidt, 1B, ARI\$16	132. Mark Trumbo, LF, LAA\$10	182. A.J. Griffin, SP, OAK\$4	232. Lorenzo Cain, CF, KC\$1	282. Stephen Drew, SS, BOS\$1
<ol><li>Jason Heyward, RF, ATL\$24</li></ol>	83. Freddie Freeman, 1B, ATL\$16	133. Rafael Soriano, RP, WAS\$12	183. Trevor Cahill, SP, ARI\$4	233. James McDonald, SP, PIT\$2	283. Lonnie Chisenhall, 3B, CLE\$0
34. Matt Holliday, LF, STL\$22	84. Jose Altuve, 2B, HOU\$16	134. Nick Swisher, RF, CLE\$9	184. A.J. Pierzynski, C, TEX\$4	234. Brandon Moss, 1B, OAK\$1	284. Michael Young, 1B, PHI\$0
35. Adam Jones, CF, BAL\$22	85. Michael Bourn, CF, CLE\$16	135. Carlos Gomez, CF, MIL\$9	185. Ryan Ludwick, RF, CIN\$3	235. Mike Fiers, SP, MIL\$2	285. Kenley Jansen, RP, LAD\$1
36. Joe Mauer, C, MIN\$22	86. Elvis Andrus, SS, TEX\$15	136. Ben Revere, CF, PHI\$9	186. Ryan Doumit, C, MIN\$3	236. Julio Teheran, SP, ATL\$2	286. Ryan Madson, RP, LAA\$1
37. Jacoby Ellsbury, CF, BOS\$22	87. Hanley Ramirez, 3B, LAD\$15	137. Eric Hosmer, 1B, KC\$8	187. Glen Perkins, RP, MIN\$7	237. Alexei Ramirez, SS, CHW\$2	287. Bobby Parnell, RP, NYM\$1
38. Ben Zobrist, RF, TB\$22	88. Desmond Jennings, CF, TB\$15	138. Hiroki Kuroda, SP, NYY\$9	188. Adam Dunn, 1B, CHW\$3	238. Andrelton Simmons, SS, ATL\$2	288. Ernesto Frieri, RP, LAA\$1
39. Allen Craig, 1B, STL\$22	89. Pablo Sandoval, 3B, SF\$15	139. Matt Harvey, SP, NYM\$9	189. Kevin Youkilis, 3B, NYY\$3	239. Travis d'Arnaud, C, NYM\$2	289. Carlos Marmol, RP, CHC\$1
40. R.A. Dickey, SP, TOR\$22	90. Martin Prado, LF, ARI\$15	140. Brett Anderson, SP, OAK\$9	190. Alfonso Soriano, LF, CHC\$3	240. Adam Eaton, LF, ARI\$1	290. Bruce Rondon, P, DET\$1
41. Madison Bumgarner, SP, SF\$22	91. Austin Jackson, CF, DET\$15	141. Anibal Sanchez, SP, DET\$9	191. Chris Davis, RF, BAL\$3	241. Aaron Hicks, OF, MIN\$1	291. Tyler Flowers, C, CHW\$1
42. Bryce Harper, RF, WAS\$22	92. Jon Lester, SP, BOS\$16	142. Josh Rutledge, SS, COL\$8	192. Brett Gardner, CF, NYY\$3	242. Shaun Marcum, SP, NYM\$2	292. Wade Davis, RP, KC\$1
43. Matt Cain, SP, SF\$22	93. Josh Johnson, SP, TOR\$16	143. Jesus Montero, C, SEA\$8	193. Matt Garza, SP, CHC\$3	243. Yasmani Grandal, C, SD\$2	293. Kyuji Fujikawa, RP, CHC\$1
44. Billy Butler, 1B, KC\$21	94. Roy Halladay, SP, PHI\$15	144. Sergio Romo, RP, SF\$11	194. Matt Carpenter, 1B, STL\$3	244. Carlos Quentin, LF, SD\$1	294. Jonathan Broxton, RP, CIN\$1
45. Cliff Lee, SP, PHI\$21	95. Melky Cabrera, LF, TOR\$15	145. Jim Johnson, RP, BAL\$11	195. Domonic Brown, RF, PHI\$3	245. Justin Ruggiano, LF, MIA\$1	295. Dylan Bundy, RP, BAL\$0
46. CC Sabathia, SP, NYY \$21	96. Jake Peavy, SP, CHW\$15	146. Dan Uggla, 2B, ATL\$7	196. Jedd Gyorko, 3B, SD\$3	246. Alejandro De Aza, CF, CHW\$1	296. Vinnie Pestano, RP, CLE\$0
47. Carlos Santana, C, CLE\$21	97. Curtis Granderson, CF, NYY\$15	147. Carl Crawford, LF, LAD\$8	197. Tim Hudson, SP, ATL\$3	247. Jed Lowrie, SS, OAK\$1	297. Zack Cozart, SS, CIN\$1
48. Zack Greinke, SP, LAD\$21	98. Brandon Morrow, SP, TOR\$15	148. Norichika Aoki, OF, MIL\$8	198. Todd Frazier, 3B, CIN\$3	248. Jean Segura, SS, MIL\$1	298. Jason Castro, C, HOU\$1
49. Yu Darvish, SP, TEX\$21	99. Shane Victorino, CF, BOS\$15	149. Jarrod Parker, SP, OAK\$8	199. Manny Machado, 3B, BAL\$3	249. Emilio Bonifacio, CF, TOR\$1	299. Mike Zunino, C, SEA\$1
50. Gio Gonzalez, SP, WAS\$21	100. Brett Lawrie, 3B, TOR\$14	150. Justin Morneau, 1B, MIN\$6	200. John Axford, RP, MIL\$6	250. Torii Hunter, CF, DET\$1	300. Dillon Gee, SP, NYM\$0
	•	•	•	•	•

..\$16

..\$15 ..\$15

### **Rankings by Position**

Catcher	
1. Buster Posey, SF	\$28
2. Joe Mauer, MIN	
3. Carlos Santana, CLE	
4. Yadier Molina, STL	\$18
5. Wilin Rosario, COL	\$14
6. Miguel Montero, ARI	
7. Matt Wieters, BAL	
8. Mike Napoli, BOS	
9. Jonathan Lucroy, MIL	
10. Salvador Perez, KC	
11. Brian McCann, ATL	
12. Carlos Ruiz, PHL	\$2
13. A.J. Pierzynski, TEX	\$4
14. Russell Martin, PIT	\$1
15. Jesus Montero, SEA	
16. Ryan Doumit, MIN	
17. Evan Gattis, ATL	
18. J.P. Arencibia, TOR	
19. Mike Zunino, SEA	
20. John Buck, NYM	\$0
21. Tyler Flowers, CHW	\$1
22. Alex Avila, DET	\$2
23. John Jaso, OAK	
24. Jason Castro, HOU	
25. Jarrod Saltalamacchia, BOS.	
26. Wilson Ramos, WAS	
27. Yasmani Grandal, SD	
28. A.J. Ellis, LAD	
29. Chris Iannetta, LAA	
30. Welington Castillo, CHC	\$0

#### First Baseman

i not Daseman	
1. Joey Votto, CIN	\$33
2. Prince Fielder, DET	\$32
3. Albert Pujols, LAA	\$36
4. Buster Posey, SF	\$28
5. Edwin Encarnacion, TOR	\$26
6. Adrian Gonzalez, LAD	\$25
7. Joe Mauer, MIN	\$22
8. Allen Craig, STL	\$22
9. Billy Butler, KC	\$21
10. Carlos Santana, CLE	\$21
11. Paul Goldschmidt, ARI	\$16
12. Freddie Freeman, ATL	\$16
13. Anthony Rizzo, CHC	\$14
14. Chris Davis, BAL	\$3
15. Mike Napoli, BOS	\$10
16. Ryan Howard, PHL	\$12
17. Mark Trumbo, LAA	\$10
18. Nick Swisher, CLE	\$9
19. Matt Carpenter, STL	\$3
20. Todd Frazier, CIN	\$3
21. Michael Cuddyer, COL	\$1
22. Ike Davis, NYM	\$14
23. Paul Konerko, CHW	\$10
24. Eric Hosmer, KC	\$8
25. Mark Reynolds, CLE	\$1
26. Lance Berkman, TEX	\$1
27. Justin Morneau, MIN	\$6
28. Adam Dunn, CHW	\$3

30. Adam LaRoche, WAS\$6	
Second Baseman	
1. Robinson Cano, NYY\$37	
2. Dustin Pedroia, BOS\$27	
3. Ian Kinsler, TEX\$27	
4. Ben Zobrist, TB\$22	
5. Brandon Phillips, CIN\$16	i
6. Chase Utley, PHI\$13	
7. Martin Prado, ARL\$15	
8. Rickie Weeks, MIL\$17	
9. Jason Kipnis, CLE\$16	i
10. Jose Altuve, HOU\$16	
11. Aaron Hill, ARL\$17	
12. Josh Rutledge, COL\$8	
13. Matt Carpenter, STL\$3	
14. Dan Uggla, ATL\$7	
15. Danny Espinosa, WAS\$6	i
16. Jedd Gyorko, SD\$3	•
17. Neil Walker, PIT\$4	
18. Daniel Murphy, NYM\$0	١
19. Howie Kendrick, LAA\$2	
20. Dustin Ackley, SEA\$3	
21. Marco Scutaro, SF\$2	
22. Emilio Bonifacio, TOR\$1	
23. Kelly Johnson, TB\$0	1
24. Brian Roberts, BAL\$0	1
25. Jurickson Profar, TEX\$0	1
26. Jemile Weeks, OAK\$0	1
27. Gordon Beckham, CHW\$0	1
28. Omar Infante, DET\$0	1
29. Jeff Keppinger, CHW\$0	1
30. Darwin Barney, CHC\$0	1
Shortstop	
1. Troy Tulowitzki, COL\$31	
2. Ben Zobrist. TB\$22	
3. Ian Desmond. WAS\$22	
4. Starlin Castro, CHC\$19	
5. Jimmy Rollins, PHI\$19	
6. Hanley Ramirez, LAD\$15	1
7. Asdrubal Cabrera, CLE\$15	
P Elvis Andrug TEX	1
8. Elvis Andrus, TEX\$15 9. Jose Reyes, TOR\$27	
10. Jean Segura, MIL\$1	
11. Alcides Escobar, KC\$5	
12. Everth Cabrera, SD\$2	
13. Jed Lowrie, OAK\$1 14. Josh Rutledge, COL\$8	
14. Josh Rutledge, COL	
15. Dariny Espinosa, WAS	
16. Erick Aybar, LAA\$4	
17. Dee Gordon, LAD\$0	
18. Andrelton Simmons, ATL\$2	
19. J.J. Hardy, BAL\$3	

Alexei Ramirez, CHW...
 Alexei Ramirez, CHW...
 Marco Scutaro, SF.....
 Brandon Crawford, SF...
 Zack Cozart, CIN.....

24. Stephen Drew, BOS.

25. Derek Jeter, NYY..... 26. Jhonny Peralta, DET

\$2 ..\$2 ..\$0 ..\$1 ..\$1

...\$10 ...\$0

29. Kevin Youkilis, NYY..... 30. Adam LaRoche, WAS

\$3

...\$6

_	
	27. Billy Hamilton, CIN\$0
	28. Yunel Escobar, TB\$0
	29. Eduardo Nunez, NYY\$0
	30. Ruben Tejada, NYM\$0
	Third Baseman
	1. Miguel Cabrera, DET\$41
	2. Evan Longoria, TB\$27
	3. David Wright, NYM\$24
	4. Adrian Beltre, TEX\$26
	5. Ryan Zimmerman, WAS\$25
	6. Chase Headley, SD\$23
	7. Aramis Ramirez, MIL\$19
	8. Martin Prado, ARL\$15
	9. Hanley Ramirez, LAD\$15
	10. Brett Lawrie, TOR\$14
	11. Pablo Sandoval, SF\$15
	12. Manny Machado, BAL\$3
	13. Matt Carpenter, STL\$3
	14. Kyle Seager, SEA\$6
	15. Will Middlebrooks, BOS\$6
	16. Todd Frazier, CIN\$3
	17. Mark Reynolds, CLE\$1
	18. Pedro Alvarez, PIT\$5
	19. Nolan Arenado, COL\$0
	20. Mike Moustakas, KC\$4
	21. Jedd Gyorko, SD\$3
	22. Kevin Youkilis, NYY\$3
	23. David Freese, STL\$10
	24. Josh Donaldson, OAK\$0
	25. Michael Young, PHI\$0
	26. Lonnie Chisenhall, CLE\$0
	27. Trevor Plouffe, MIN\$0
	28. Chris Johnson, ATL\$0
	29. Alex Rodriguez, NYY\$0
	30. Juan Francisco, ATL\$0
	Outfielder
	1. Ryan Braun, MIL\$42
	2. Mike Trout, LAA\$41
	3. Matt Kemp, LAD\$37
	4. Andrew McCutchen, PIT\$37
	5. Justin Upton, ATL\$26
	6. Carlos Gonzalez, COL\$29
	7. Bryce Harper, WAS\$22
	8. Jose Bautista, TOR\$31
	9. Josh Hamilton, LAA\$29
	10. Matt Holliday, STL\$22
	11. Jacoby Ellsbury, BOS\$22
	12. Adam Jones, BAL\$22
	13. Ben Zobrist, TB\$22
	14. Allen Craig, STL\$22
	15. Jay Bruce, CIN\$21
	16. Shin-Soo Choo, CIN\$20
	17. Yoenis Cespedes, OAK\$21
	17. Yoenis Cespedes, OAK\$21 18. Giancarlo Stanton, MIA\$31
	17. Yoenis Cespedes, OAK\$21 18. Giancarlo Stanton, MIA\$31 19. Jason Heyward, ATL\$24
	17. Yoenis Cespedes, OAK\$21 18. Giancarlo Stanton, MIA\$31

22. Michael Bourn, CLE.

23. Desmond Jennings, TB. 24. Martin Prado, ARI.....

25. Austin Jackson, DET	¢15
26. Michael Morse, SEA	
27. Shane Victorino, BOS	¢15
28. Chris Davis, BAL	\$3
29. Melky Cabrera, TOR	\$15
30. Curtis Granderson, NYY	\$15
31. Carlos Beltran, STL	\$12
32. Mark Trumbo, LAA	\$10
33. Carlos Gomez, MIL	\$9
34. Josh Willingham, MIN	
35. B.J. Upton, ATL	\$17
36. Carl Crawford, LAD	\$8
37. Dexter Fowler, COL	\$6
38. Nelson Cruz, TEX	\$9
39. Starling Marte, PIT	
40. Nick Swisher, CLE	
41. Ben Revere, PHI	\$9
42. Norichika Aoki, MIL	\$8
43. Nick Markakis, BAL	
44. Matt Carpenter, STL	\$3
45. Jayson Werth, WAS	\$4
46. Andre Ethier, LAD	\$9
47. Wil Myers, TB 48. Hunter Pence, SF	
48. Hunter Pence, SF 49. Domonic Brown, PHI	\$5 ¢?
50. Lucas Duda, NYM	
51. Michael Cuddyer, COL	
52 Angel Pagan SF	\$1 \$4
53 Rvan Doumit MIN	
52. Angel Pagan, SF 53. Ryan Doumit, MIN 54. Brett Gardner, NYY	\$3
55. Coco Crisp, OAK	\$2
56. Corey Hart, MIL	\$6
57. Lorenzo Cain. KC	\$1
58. Nate McLouth, BAL	\$0
<ol><li>Alfonso Soriano, CHC</li></ol>	\$3
60. Evan Gattis, ATL 61. Brandon Moss, OAK	\$0
61. Brandon Moss, OAK	\$1
62. Adam Eaton, ARI	\$1
63. Ichiro Suzuki, NYY 64. Torii Hunter, DET	\$4
64. Torii Hunter, DET	\$1
65. Josh Reddick, OAK	
66. Carlos Quentin, SD	\$1
67. Alejandro De Aza, CHW	\$1
68. Justin Ruggiano, MIA	
69. Michael Saunders, SEA	
70. Peter Bourjos, LAA	\$0
Designated Hitter	
1 Albert Ruiels I AA	\$36
2. Evan Longoria, TB	\$27
3. Edwin Encarnacion, TOR	\$26
4. Adrian Beltre, TEX	\$26
5. Joe Mauer, MIN	
<ol><li>Billy Butler, KC</li></ol>	\$21
7. Carlos Santana, CLE 8. Yoenis Cespedes, OAK	\$21
<ol><li>Yoenis Cespedes, OAK</li></ol>	\$21
Starting Ditabor	
Starting Pitcher	<b>60</b> ·
1. Justin Verlander, DET 2. Clayton Kershaw, LAD	\$31
<ol> <li>Felix Hernandez, SEA</li> <li>David Price, TB</li> </ol>	
4. Daviu FIICE, I D	φ∠0

5. Cole Hamels, PHL.... 6. Stephen Strasburg, WAS. 7. Madison Burngarner, SF. 8. Matt Cain, SF. 9. Cliff Lee, PHL.... 10. Yu Darvish, TEX.... 11. Adam Wainwright, STL... 12. CC Sabathia, NYY... 13. Chris Sale, CHW.... 14. Mat Lee, CIN .\$25 .\$24 .\$22 .\$22 .\$21 .<u>\$</u>21 .\$21 .\$18 .\$21 .\$20 14. Mat Latos, CIN...... 15. Max Scherzer, DET. .\$19 .\$19 Max Scherzer, DE L.
 Max Scherzer, DE L.
 B. James Shields, KC...
 Matt Harvey, NYM.... \$22 .\$21 .\$21 .\$20 .\$9 20. Matt Moore, TB. .\$13 Matt Moore, TB......
 Kris Medlen, ATL....
 Jon Lester, BOS.....
 Yovani Gallardo, MII
 Zack Greinke, LAD..
 Jered Weaver, LAA. .\$19 .\$16 \$17 \$21 \$24 26. Jordan Zimmermann, WAS. \$17 Jordan Zimmermann,
 Johnny Cueto, CIN.....
 Jeff Samardzija, CHC.
 Clay Buchholz, BOS... \$10 .\$13 .\$13 ...\$3 .\$15 \$10 \$16 \$13 .\$15 .\$12 .\$11 \$0 ...\$2 ...\$11 ..\$9 41. Hyun-Jin Ryu, LAD. 42. A.J. Burnett, PIT..... .\$0 .\$7 43. Wade Miley, ARL. 44. Tim Lincecum, SF ...\$5 .\$12 45. Brett Anderson, OAK 46. Alex Cobb, TB..... .\$9 .\$6 Alex Cobb, 1B......
 Homer Bailey, CIN......
 Jonathon Niese, NYM.
 Alexi Ogando, TEX.....
 Ervin Santana, KC......
 Patrick Corbin, ARI.....
 Patrick Unit Mathematical Content of \$6 ...\$0 .\$10 ...\$3 ...\$1 ..\$0 Patrick Corbin, ARL....
 Phil Hughes, NYY......
 Marco Estrada, MIL...
 Dan Haren, WAS......
 Ryan Dempster, BOS.
 Paul Maholm, ATL.... .\$3 .\$8 .\$8 .\$5 .\$0 57, Trevor Cahill, ARL ..\$4 Jaime Garcia, STL.....
 Jaime Garcia, STL.....
 Derek Holland, TEX....
 Jose Fernandez, MIA.
 Kyle Lohse, MIL...... . \$0 .\$0 .\$0 .\$3 62. Andy Pettitte, NYY. 63. Tim Hudson, ATL., .\$1 .\$3 64. Matt Garza, CHC......
 65. A.J. Griffin, OAK......
 66. Wandy Rodriguez, PIT. .\$3 .\$4 .\$0

5. Cole Hamels, PHL

\$25

<ol> <li>Miguel Gonzalez, SP, BAL</li></ol>	
67. Tommy Milone, OAK.         68. Jose Quintana, CHW.         69. Justin Masterson, CLE.         70. Josh Beckett, LAD.         71. Travis Wood, OHC.         72. Ryan Vogelsong, SF.         73. Jersmy Helickson, TB.         74. Carlos Villanueva, CHC.         75. Kyle Kendrick, PHI         76. Shaun Marcum, NYM.         77. Julio Teheran, ATL         78. Dan Straily, OAK.         79. Andrew Cashner, SD.         80. Jeremy Guthrie, KC.         81. Jarod Parker, OAK.         82. Kevin Slowey, MIA.         83. Wei-Yin Chen, BAL.         84. Ross Detwiler, WAS.         85. Jhoutys Chacin, COL.         86. Jason Vargas, LAA.         87. Wade Davis, KC.         88. Roy Halladay, PHI.         89. Mark Buehrle, TOR.         90. Tormmy Hanson, LAA.	60070630022200800011502
Relief Pitcher         1. Craig Kimbrel, ATL         \$\$.           2. Arolis Chapman, CIN         \$\$           2. Arolis Chapman, CIN         \$\$           3. Kris Medlen, ATL         \$\$           4. Jonathan Papelbon, PHL         \$\$           5. Mariano Rivera, NYY.         \$\$           5. Joe Nathan, TEX.         \$\$           7. Rafael Soriano, WAS         \$\$           9. Jom Johnson, BAL         \$\$           10. Tom Wilhelmsen, SEA         \$\$           12. Shelby Miller, STL         \$\$           13. Tony Cingrani, CIN         \$\$           14. Jason Grilli, PIT.         \$\$           15. Fernando Rodney, TB         \$\$           16. Alexi Ogando, TEX.         \$\$           17. Addison Reed, CHW.         \$\$           18. Gen Perkins, MIN.         \$\$           19. Casey Janssen, TOR         \$\$           20. Huston Street, SD         \$\$           21. Grant Balfour, OAK         \$\$	20 19 16 12 11 10 22 53 53 53 53 53 53 53 53

1. Craig Kimbrel, A	TL\$2	2(
2. Aroldis Chapma		
3. Kris Medlen, ATI	L\$1	1
4. Jonathan Papelt		
5. Mariano Rivera,	NYY\$1	12
6. Joe Nathan, TEX		
7. Rafael Soriano,	WAS\$1	12
8. Sergio Romo, SI	F\$1	ŀ
9. Jim Johnson, B/	۹L\$1	ŀ
10. Tom Wilhelmse	en, SEA\$1	1
11. Hisashi Iwakun	na, SEA\$	52
12. Shelby Miller, S	STL\$	52
13. Tony Cingrani,	CIN\$	50
14. Jason Grilli, Pl	Г\$	52
15. Fernando Rodr	ney, TB\$1	4
16. Alexi Ogando,	TEX\$	53
17. Addison Reed,	CHW\$	53
18. Glen Perkins, N	ИIN\$	5
19. Casey Jansser	ı, TOR\$	5
20. Huston Street,	SD\$	5
21. Grant Balfour,	OAK\$	5
22. Chris Perez, Cl	LE\$	5
23. Edward Mujica	, STL\$	50
24. Greg Holland, I		
25. Rafael Betanco	ourt, COL\$	52
26. Andrew Bailey,	BOS\$	50
27. Brandon Leagu	.e, LAD\$	5
28. Jose Valverde,	DET\$	50
29. Ernesto Frieri,		
30. Steve Cishek, I	MIA\$	52



# Al Melchior's Draft Day Cheat Sheet

# **Top 300**

<u>10p 300</u>					
1. Miguel Cabrera, 3B, DET\$40	51. Ryan Zimmerman, 3B, WAS\$17	101. Neil Walker, 2B, PIT\$12	151. Nelson Cruz, RF, TEX\$9	201. Casey Janssen, RP, TOR\$5	251. Tyler Flowers, C, CHW\$1
2. Ryan Braun, LF, MIL\$40	52. Yovani Gallardo, SP. MIL\$18	102. Aleiandro De Aza, CF, CHW\$12	152, Austin Jackson, CF, DET\$9	202. Clay Buchholz, SP, BOS\$5	252. Rajai Davis, CF, TOR\$1
3. Mike Trout, CF, LAA\$39	53. Gio Gonzalez, SP, WAS\$18	103. Will Middlebrooks, 3B, BOS\$10	153. Sergio Romo, RP, SF	203. Russell Martin, C, PIT	253. Justin Ruggiano, LF, MIA\$1
4. Albert Pujols, 1B, LAA\$33	54. Chase Headley, 3B, SD\$17	104. Dan Haren, SP, WAS	154. Mariano Rivera, RP, NYY\$8	204. Kevin Youkilis, 3B, NYY\$2	254. Emilio Bonifacio, CF, TOR\$1
5. Robinson Cano, 2B, NYY\$33	55. Aramis Ramirez, 3B, MIL\$16	105. Dan Uggla, 2B, ATL\$11	155. Josh Willingham, LF, MIN\$9	205. Addison Reed, RP, CHW\$3	255. James McDonald, SP, PIT\$2
6. Joey Votto, 1B, CIN\$30	56. Starlin Castro, SS, CHC\$25	106. Eric Hosmer, 1B, KC\$7	156. Phil Hughes, SP, NYY\$6	206. Ryan Madson, RP, LAA	256. Brandon McCarthy, SP, ARI\$2
7. Matt Kemp, CF, LAD\$33	57. Paul Goldschmidt, 1B, ARI\$18	107. Hiroki Kuroda, SP, NYY\$8	157. Brian McCann, C, ATL\$10	207. Wei-Yin Chen, SP, BAL\$5	257. Dillon Gee, SP, NYM\$2
8. Clayton Kershaw, SP, LAD\$37	58. Max Scherzer, SP, DET\$18	108. Jonathan Lucroy, C, MIL\$16	158. Josh Reddick, LF, OAK	208. Hisashi Iwakuma, SP, SEA\$4	258. Tim Hudson, SP, ATL\$1
9. Troy Tulowitzki, SS, COL\$33	59. Craig Kimbrel, RP, ATL\$21	109. Jesus Montero, C, SEA\$16	159. Ichiro Suzuki, RF, NYY\$7	209. Huston Street, RP, SD\$2	259. Tim Lincecum, SP, SF\$1
10. Justin Verlander, SP, DET\$37	60. Alex Gordon, LF, KC\$16	110. Pedro Alvarez, 3B, PIT\$8	160. Angel Pagan, CF, SF\$7	210. Michael Saunders, LF, SEA\$4	260. Hiroyuki Nakajima, SS, OAK \$1
11. Buster Posey, C, SF\$32	61. Matt Holliday, LF, STL\$16	111. Ike Davis, 1B, NYM\$5	161. Carlos Beltran, CF, STL\$6	211. J.P. Arencibia, C, TOR	261. Jarrod Parker, SP, OAK\$1
12. Giancarlo Stanton, RF, MIA\$28	62. Yu Darvish, SP, TEX\$17	112. Mike Fiers, SP, MIL\$8	162. Michael Morse, LF, SEA\$6	212. Jarrod Saltalamacchia, C, BOS\$5	262. Gordon Beckham, 2B, CHW\$1
13. Josh Hamilton, CF, LAA\$28	63. Aroldis Chapman, RP, CIN\$19	113. Matt Moore, SP, TB\$8	163. John Axford, RP, MIL\$8	213. Adam Dunn, 1B, CHW\$1	263. Michael Young, 1B, PHI\$1
14. Carlos Gonzalez, LF, COL\$26	64. Johnny Cueto, SP, CIN\$15	114. Brandon Morrow, SP, TOR\$7	164. Wade Miley, SP, ARI	214. Coco Crisp, CF, OAK\$4	264. Mark Reynolds, 1B, CLE\$1
15. David Price, SP, TB\$32	65. Mat Latos, SP, CIN\$14	115. Ben Revere, CF, PHI\$11	165. Greg Holland, RP, KC\$8	215. Adam LaRoche, 1B, WAS\$1	265. Wandy Rodriguez, SP, PIT\$1
16. Andrew McCutchen, CF, PIT \$24	66. Matt Wieters, C, BAL\$25	116. Miguel Montero, C, ARI\$15	166. Mike Moustakas, 3B, KC\$4	216. Jaime Garcia, SP, STL\$4	266. Matt Harrison, SP, TEX\$1
17. Jose Reyes, SS, TOR\$31	67. Yadier Molina, C, STL\$24	117. Mark Trumbo, LF, LAA\$11	167. Jim Johnson, RP. BAL\$7	217. Mike Minor, SP, ATL\$4	267. Alcides Escobar, SS, KC\$1
18. Dustin Pedroia, 2B, BOS\$30	68. Ian Desmond, SS, WAS\$23	118. Jonathan Papelbon, RP, PHL\$15	168. Corey Hart, 1B, MIL\$4	218. Andrelton Simmons, SS, ATL\$5	268. Tommy Hanson, SP, LAA\$1
19. Ian Kinsler, 2B, TEX\$28	69. Alex Rios, CF, CHW\$16	119. Doug Fister, SP, DET\$7	169. Anibal Sanchez, SP, DET\$6	219. J.J. Hardy, SS, BAL\$5	269. Derek Holland, SP, TEX\$1
20. Jose Bautista, RF, TOR\$24	70. Ian Kennedy, SP, ARI\$14	120. Salvador Perez, C, KC\$15	170. Daniel Murphy, 2B, NYM\$9	220. Brandon League, RP, LAD\$2	270. Kurt Suzuki, C, WAS\$1
21. Stephen Strasburg, SP, WAS\$28	71. Jason Kipnis, 2B, CLE\$18	121. Ryan Doumit, C, MIN\$15	171. Danny Espinosa, 2B, WAS\$8	221. Leonys Martin, OF, TEX\$3	271. A.J. Ellis, C, LAD\$1
22. Prince Fielder, 1B, DET\$26	72. Ben Zobrist, RF, TB\$19	122. Norichika Aoki, OF, MIL\$11	172. Brett Gardner, CF, NYY\$5	222. Starling Marte, CF, PIT\$3	272. Carlos Marmol, RP, CHC\$1
23. Evan Longoria, 3B, TB\$23	73. Roy Halladay, SP, PHI\$14	123. Nick Markakis, RF, BAL\$11	173. Hunter Pence, RF, SF\$5	223. Vance Worley, SP, MIN\$4	273. Chris lannetta, C, LAA\$1
24. Cole Hamels, SP, PHI\$27	74. Rickie Weeks, 2B, MIL\$17	124. B.J. Upton, CF, ATL\$11	174. Marco Estrada, SP, MIL\$6	224. A.J. Burnett, SP, PIT\$4	274. Bronson Arroyo, SP, CIN\$1
25. Adrian Gonzalez, 1B, LAD\$21	75. Freddie Freeman, 1B, ATL\$14	125. Jason Motte, RP, STL\$14	175. Steve Cishek, RP, MIA\$7	225. Carlos Ruiz, C, PHI\$5	275. Brandon Moss, 1B, OAK\$0
26. David Wright, 3B, NYM \$22	76. Billy Butler, 1B, KC\$12	126. Matt Garza, SP, CHC\$7	176. Erick Aybar, SS, LAA\$10	226. Kyle Lohse, SP, MIL\$4	276. Yonder Alonso, 1B, SD\$
27. Cliff Lee, SP, PHI\$25	77. Kris Medlen, RP, ATL\$14	127. Curtis Granderson, CF, NYY\$9	177. Lance Lynn, SP, STL\$6	227. Ryan Dempster, SP, BOS\$4	277. Bobby Parnell, RP, NYM\$
28. Yoenis Cespedes, CF, OAK\$22	78. Mark Teixeira, 1B, NYY\$12	128. Pablo Sandoval, 3B, SF\$8	178. Howie Kendrick, 2B, LAA\$6	228. Torii Hunter, CF, DET\$3	278. Logan Morrison, LF, MIA\$0
29. CC Sabathia, SP, NYY\$25	79. Melky Cabrera, LF, TOR\$15	129. David Freese, 3B, STL\$7	179. Dexter Fowler, CF, COL\$5	229. Trevor Plouffe, 3B, MIN\$1	279. Alfonso Soriano, LF, CHC\$
30. Felix Hernandez, SP, SEA\$23	80. Jake Peavy, SP, CHW\$13	130. Fernando Rodney, RP, TB\$12	180. Cameron Maybin, CF, SD\$5	230. Todd Frazier, 3B, CIN\$1	280. Michael Brantley, CF, CLE\$
31. Adrian Beltre, 3B, TEX\$21	81. Jimmy Rollins, SS, PHI\$19	131. Shaun Marcum, SP, NYM\$7	181. Andre Ethier, RF, LAD\$4	231. Jon Jay, CF, STL\$3	281. Denard Span, CF, WAS\$0
32. Justin Upton, RF, ATL\$22	82. Michael Bourn, CF, CLE\$15	132. Lorenzo Cain, CF, KC\$9	182. Justin Morneau, 1B, MIN\$3	232. Juan Pierre, CF, MIA\$3	282. Jayson Werth, RF, WAS\$
33. Zack Greinke, SP, LAD\$23	83. Josh Johnson, SP, TOR\$12	133. Martin Prado, LF, ARI\$6	183. Tommy Milone, SP, OAK\$5	233. Wil Myers, RF, TB\$3	283. Ryan Ludwick, RF, CIN\$0
34. Jay Bruce, RF, CIN\$21	84. Elvis Andrus, SS, TEX\$17	134. Brett Lawrie, 3B, TOR\$6	184. Brett Anderson, SP, OAK\$5	234. Alex Cobb, SP, TB\$4	284. David Murphy, LF, TEX\$0
35. Matt Cain, SP, SF\$23	85. Desmond Jennings, CF, TB\$14	135. Alexi Ogando, RP, TEX\$6	185. Kendrys Morales, 1B, SEA\$3	235. Trevor Cahill, SP, ARI\$4	285. Brandon Belt, 1B, SF\$0
36. Bryce Harper, RF, WAS\$21	86. Hanley Ramirez, 3B, LAD\$17	136. Marco Scutaro, 2B, SF\$10	186. Rafael Betancourt, RP, COL\$7	236. Adam Eaton, LF, ARI\$2	286. Colby Rasmus, CF, TOR\$
37. Jered Weaver, SP, LAA\$21	87. Anthony Rizzo, 1B, CHC\$12	137. Chase Utley, 2B, PHI\$10	187. A.J. Griffin, SP, OAK\$5	237. John Jaso, C, OAK\$3	287. Lonnie Chisenhall, 3B, CLE\$
<ol> <li>Adam Wainwright, SP, STL\$21</li> </ol>	88. David Ortiz, DH, BOS\$25	138. Homer Bailey, SP, CIN\$6	188. Joel Hanrahan, RP, BOS\$6	238. Jason Hammel, SP, BAL\$3	288. Carlos Quentin, LF, SD\$
39. Carlos Santana, C, CLE\$28	89. Brandon Phillips, 2B, CIN\$16	139. Dustin Ackley, 2B, SEA\$10	189. Grant Balfour, RP, OAK\$6	239. Ryan Vogelsong, SP, SF\$3	289. Matt Carpenter, 1B, STL\$
40. Adam Jones, CF, BAL\$21	90. Victor Martinez, DH, DET\$19	140. Josh Rutledge, SS, COL\$14	190. Alexei Ramirez, SS, CHW\$9	240. Kenley Jansen, RP, LAD\$1	290. Jedd Gyorko, 3B, SD\$
41. R.A. Dickey, SP, TOR\$21	91. Aaron Hill, 2B, ARI\$14	141. Asdrubal Cabrera, SS, CLE\$14	191. Jean Segura, SS, MIL\$9	241. Everth Cabrera, SS, SD\$3	291. Darin Mastroianni, CF, MIN\$
42. Jacoby Ellsbury, CF, BOS\$21	92. Jeff Samardzija, SP, CHC\$10	142. Ryan Howard, 1B, PHI\$4	192. Derek Jeter, SS, NYY\$9	242. Dayan Viciedo, RF, CHW\$2	292. Domonic Brown, RF, PHI\$
43. Jason Heyward, RF, ATL\$19	93. Shane Victorino, CF, BOS\$14	143. Tom Wilhelmsen, RP, SEA\$10	193. Nick Swisher, RF, CLE\$2	243. Peter Bourjos, CF, LAA\$1	293. Jeff Francoeur, RF, KC\$
44. Joe Mauer, C, MIN\$28	94. Shin-Soo Choo, RF, CIN\$13	144. Glen Perkins, RP, MIN\$9	194. Jason Grilli, RP, PIT\$6	244. Chad Billingsley, SP, LAD\$3	294. Drew Stubbs, CF, CLE\$
45. Chris Sale, SP, CHW\$20	95. Mike Napoli, C, BOS\$21	145. Joe Nathan, RP, TEX\$9	195. J.J. Putz, RP, ARI\$6	245. Jeremy Hellickson, SP, TB\$3	295. Matt Joyce, RF, TB\$
46. Madison Bumgarner, SP, SF\$20	96. Wilin Rosario, C, COL\$19	146. A.J. Pierzynski, C, TEX\$12	196. Michael Cuddyer, RF, COL\$2	246. Jon Lester, SP, BOS\$3	296. Manny Machado, 3B, BAL\$
47. James Shields, SP, KC\$19	97. Jordan Zimmermann, SP, WAS.\$10	147. Alex Avila, C, DET\$11	197. Paul Konerko, 1B, CHW\$2	247. Jason Kubel, LF, ARI\$1	297. Lucas Duda, LF, NYM\$
48. Jose Altuve, 2B, HOU\$20	98. C.J. Wilson, SP, LAA\$9	148. Jonathon Niese, SP, NYM\$6	198. Andy Pettitte, SP, NYY\$5	248. Paul Maholm, SP, ATL\$2	298. Raul Ibanez, LF, SEA\$
49. Allen Craig, 1B, STL\$19	99. Carlos Gomez, CF, MIL\$13	149. Rafael Soriano, RP, WAS\$9	199. Chris Perez, RP, CLE\$5	249. Kelly Johnson, 2B, TB\$1	299. Cody Ross, CF, ARI\$0
50. Edwin Encarnacion, 1B, TOR\$19	100. Carl Crawford, LF, LAD\$13	150. Chris Davis, RF, BAL\$9	200. Kyle Seager, 3B, SEA\$2	250. Gavin Floyd, SP, CHW\$2	300. Chris Carter, 1B, HOU\$0
50. Edwin Engamación, 1B, TOR\$19	100. Carl Crawlord, LF, LAD\$13	150. Crins Davis, RF, BAL	200. Kyle Seager, 3B, SEA\$2	250. Gavin Floyd, SP, CHW\$2	300. Chris Carter, 1B, HOU

# **Rankings by Position**

Catcher	
1. Buster Posey, SF	\$32
2. Carlos Santana, CLE	\$28
3. Joe Mauer, MIN	
4. Matt Wieters, BAL	\$25
5. Yadier Molina, STL	\$24
6. Mike Napoli, BOS	\$21
7. Wilin Rosario, COL	\$19
8. Miguel Montero, ARI	\$15
9. Salvador Perez, KC	
10. Jonathan Lucroy, MIL	\$16
11. A.J. Pierzynski, TEX	
12. Jesus Montero, SEA	\$16
13. Alex Avila, DET	
14. Brian McCann, ATL	\$10
15. Russell Martin, PIT	\$9
16. J.P. Arencibia, TOR	
17. Jarrod Saltalamacchia, BOS	
18. John Buck, NYM	
19. Carlos Ruiz, PHL	
20. John Jaso, OAK	
21. Ryan Doumit, MIN	
22. Kurt Suzuki, WAS	
23. A.J. Ellis, LAD	
24. Chris lannetta, LAA	
25. Tyler Flowers, CHW	
26. Rob Brantly, MIA	
27. Evan Gattis, ATL	\$0
28. Derek Norris, OAK	
29. Devin Mesoraco, CIN	
30. Jason Castro, HOU	\$C

#### First Baseman

Thot Buseman	
1. Albert Pujols, LAA	\$33
2. Joey Votto, CIN	\$30
3. Prince Fielder, DET	\$26
4. Adrian Gonzalez, LAD	\$21
5. Allen Craig, STL	\$19
6. Edwin Encarnacion, TOR	
7. Paul Goldschmidt, ARI	\$18
8. Freddie Freeman, ATL	\$14
9. Billy Butler, KC	\$12
10. Mark Teixeira, NYY	\$12
11. Anthony Rizzo, CHC	
12. Mark Trumbo, LAA	\$11
13. Buster Posey, SF	\$32
14. Chris Davis, BAL	
15. Eric Hosmer, KC	\$7
16. Ike Davis, NYM	\$5
17. Carlos Santana, CLE	
18. Ryan Howard, PHL	
19. Lance Berkman, TEX	\$0
20. Mark Reynolds, CLE	\$1
21. Corey Hart, MIL	\$4
22. Justin Morneau, MIN	
23. Kendrys Morales, SEA	\$3
24. Joe Mauer, MIN	\$28
25. Nick Swisher, CLE	
26. Brandon Belt, SF	\$0
27. Michael Cuddyer, COL	
28. Paul Konerko, CHW	\$2

ANTASY **SEBAI** 

Ε/

29. Adam LaRoche, WAS\$1 30. Adam Dunn, CHW\$1
On a set of Decomposition
Second Baseman
1. Robinson Cano, NYY\$33 2. Dustin Pedroia, BOS\$30
2. Dustin Pedroia, BOS\$30
3. Ian Kinsler, TEX\$28 4. Jose Altuve, HOU\$20
4. Jose Altuve, HOU\$20
5. Jason Kipnis, CLE\$18
6. Ben Zobrist, TB\$19 7. Chase Utley, PHI\$10
7. Chase Utley, PHI\$10
8. Rickie Weeks, MIL\$17 9. Brandon Phillips, CIN\$16
9. Brandon Phillips, CIN
10. Josh Rutledge, COL\$14 11. Neil Walker, PIT\$12
12. Dan Uggla, ATL\$12
12. Dan Oggia, ATL
13. Marco Scutaro, SF\$10 14. Dustin Ackley, SEA\$10
14. Dustin Ackley, SEA\$10
15. Emilio Bonifacio, TOR\$1
16. Matt Carpenter, STL\$0
17. Aaron Hill, ARL\$14 18. Jedd Gyorko, SD\$0
18. Jedd Gyorko, SD
19. Daniel Murphy, NYM\$9
20. Danny Espinosa, WAS\$8
21. Howie Kendrick, LAA\$6
22. Kelly Johnson, TB\$1
23. Brian Roberts, BAL\$0
24. Jeff Keppinger, CHW\$0
25. Omar Infante, DET\$0
26. Gordon Beckham, CHW\$1 27. Darwin Barney, CHC\$0
27. Darwin Barney, CHC\$0
28. Cliff Pennington, ARI\$0
29. Mark Ellis, LAD\$0
30. Ryan Roberts, TB\$0
Shortstop
1. Troy Tulowitzki, COL\$33
2. Starlin Castro, CHC\$25
2. Stallin Castro, CHC
3. Ian Desmond, WAS\$23 4. Jimmy Rollins, PHI\$19
4. JIIIIII KOIIIIS, FII
5. Ben Zobrist, TB\$19 6. Jose Reyes, TOR\$31 7. Elvis Andrus, TEX\$17
7 Elvio Andruo TEX
2 Hanloy Domiroz LAD
8. Hanley Ramirez, LAD\$17 9. Josh Rutledge, COL\$14
10. Asdrubal Cabrera, CLE\$14
11. Jean Segura, MIL
12. Marco Scutaro, SF\$10
12. Marco Scularo, SF
13. Erick Aybar, LAA\$10 14. Danny Espinosa, WAS\$8
15. Alexei Ramirez, CHW
16. Andreiton Simmons, ATL\$5
17. J.J. Hardy, BAL
17. J.J. Hardy, BAL
18. Everth Cabrera, SD
19. Jed Lowrie, OAK
20. Alcides Escobar, KC\$1 21. Yunel Escobar, TB\$1
21. Turiel Escobal, TB
22. Zack Cozart, CIN\$0 23. Jhonny Peralta, DET\$0
23. Jhonny Peraita, DE L
24. Stephen Drew, BOS\$0

25. Derek Jeter, NYY...... 26. Cliff Pennington, ARI.

\$1	27. Luis Cruz, LAD\$0	
\$1	28. Ruben Tejada, NYM\$0	
<b>φ</b> ι	29. Brendan Ryan, SEA\$0	
	30. Jamey Carroll, MIN\$0	
.\$33		
.\$30	Third Baseman	
.\$28	1. Miguel Cabrera, DET\$40	
.\$20	2. Evan Longoria, TB\$23	
\$18	3. David Wright, NYM\$22	
\$19	4. Adrian Beltre, TEX\$21	
\$10	5. Ryan Zimmerman, WAS\$17	
.\$17	6. Chase Headley, SD\$17	
.\$16	7. Aramis Ramirez, MIL\$16	
\$14	8. Will Middlebrooks, BOS\$10	
.\$12	9. Hanley Ramirez, LAD\$17	
.\$11	10. Pedro Alvarez, PIT\$8	
\$10	11. Pablo Sandoval, SF\$8	
.\$10	12. David Freese, STL\$7	
\$1	13. Martin Prado, ARI\$6	
\$0 .\$14	14. Brett Lawrie, TOR\$6	
	15. Mike Moustakas, KC\$4	
\$0	16. Kyle Seager, SEA\$2	
\$9	17. Kevin Youkilis, NYY\$2	
\$8	18. Michael Young, PHI\$1	
\$6 \$1	19. Trevor Plouffe, MIN\$1 20. Todd Frazier, CIN\$1	
\$1 \$0	21. Nolan Arenado, COL\$1	
\$0 \$0	22. Lonnie Chisenhall, CLE\$0	
\$0	23. Matt Carpenter, STL\$0	
\$1	24. Josh Donaldson, OAK\$0	
\$0	25. Jedd Gyorko, SD\$0	
\$0	26. Manny Machado, BAL\$0	
\$0	27. Juan Francisco, ATL\$0	
\$0	28. Jeff Keppinger, CHW\$0	
-	29. Placido Polanco, MIA\$0	
	30. Ty Wigginton, STL\$0	
\$33		
\$25	Outfielder	
.\$23	1. Ryan Braun, MIL\$40	
\$19	2. Mike Trout, LAA\$39	
.\$19	3. Matt Kemp, LAD\$33	
\$31	4. Giancarlo Stanton, MIA\$28	
\$17	5. Josh Hamilton, LAA\$28	
.\$17 .\$14	6. Jose Bautista, TOR\$24 7. Carlos Gonzalez, COL\$26	
.\$14	8. Andrew McCutchen, PIT\$24	
	9. Yoenis Cespedes, OAK\$22	
\$9 .\$10	10. Justin Upton, ATL\$22	
.\$10	11. Jay Bruce, CIN\$21	
\$8	12. Bryce Harper, WAS\$21	
\$9	13. Adam Jones, BAL\$21	
\$5	14. Jacoby Ellsbury, BOS\$21	
\$5	15. Allen Craig, STL\$19	
\$3	16. Jason Heyward, ATL\$19	
\$0	17. Alex Gordon, KC\$16	
\$1	18. Alex Rios, CHW\$16	
\$1	19. Matt Holliday, STL\$16	
\$0	20. Melky Cabrera, TOR\$15	
\$0	21. Michael Bourn, CLE\$15	
\$0	22. Desmond Jennings, TB\$14	
\$9	23. Shane Victorino, BOS\$14	
\$0	24. Shin-Soo Choo, CIN\$13	
	-	

25. Carlos Gomez, MIL\$13 26. Carl Crawford, LAD\$13 27. Alejandro De Aza, CHW\$12
28. Ben Revere, PHI\$11
29. Chris Davis, BAL\$9 30. Mark Trumbo, LAA\$11
31. Norichika Aoki, MIL\$11 32. Nick Markakis, BAL\$11 33. B.J. Upton, ATL\$11
34. Ben Zobrist, TB\$19 35. Curtis Granderson, NYY\$9
36. Lorenzo Cain, KC\$9 37. Nelson Cruz, TEX\$9
38. Austin Jackson, DET\$9           39. Josh Willingham, MIN\$9           40. Josh Reddick, OAK\$9
41. Ichiro Suzuki, NYY\$7 42. Angel Pagan, SF\$7 43. Martin Prado, ARI\$6
44. Carlos Beltran, STL
45. Michael Morse, SEA\$6 46. Brett Gardner, NYY\$5 47. Hunter Pence, SF\$5
48. Lucas Duda, NYM\$0 49. Dexter Fowler, COL\$5
50. Cameron Maybin, SD\$5 51. Andre Ethier, LAD\$4
52. Michael Saunders, SEA\$4 53. Corey Hart, MIL\$4 54. Coco Crisp, OAK\$4
55. Leonys Martin, TEX\$3 56. Starling Marte, PIT\$3
57. Torii Hunter, DET\$3
59. Juan Pierre, MIA\$3 60. Wil Myers, TB\$3 61. Adam Eaton, ARI\$2
62. Nick Swisher, CLE\$2 63. Michael Cuddyer, COL\$2
64. Dayan Viciedo, CHW\$2 65. Peter Bourjos, LAA\$1
66. Jason Kubel, ARI\$1 67. Collin Cowgill, NYM\$0 68. Rajai Davis, TOR\$1
69. Justin Ruggiano, MIA\$1 70. Brandon Moss, OAK\$0
Designated Hitter
1. Albert Pujols, LAA\$33 2. Yoenis Cespedes, OAK\$22 3. Evan Longoria, TB\$23
4. Edwin Encarnacion, TOR\$19 5. Adrian Beltre, TEX\$21
6. David Ortiz, BOS\$25 7. Carlos Santana, CLE\$28 8. Billy Butler, KC\$12
Starting Pitcher 1. Clayton Kershaw, LAD\$37
2. Justin Verlander, DET\$37 3. David Price, TB\$32 4. Stephen Strasburg, WAS\$28
otophon otrasburg, who

5. Cole Hamels, PHL	\$27
6. Felix Hernandez, SEA	\$23
7 Adam Wainwright STI	\$21
7. Adam Wainwright, STL 8. Madison Bumgarner, SF	¢20
6. Madison Burryamer, SF	φ20
9. Cliff Lee, PHI	\$25
10. Matt Cain, SF	\$23
11. Yu Darvish, TEX	\$17
12. Chris Sale, CHW	\$20
13. R.A. Dickey, TOR	¢24
14. James Shields, KC	φ <u>2</u> ι
14. James Shields, KC	\$19
15. CC Sabathia, NYY	\$25
16. Max Scherzer, DET	\$18
17. Mat Latos, CIN	\$14
18. Gio Gonzalez, WAS 19. Johnny Cueto, CIN	010 010
19. Johnny Cueto, CIN	\$15
20. Yovani Gallardo, MIL	
21. Ian Kennedy, ARI	\$14
22. Jered Weaver, LAA	\$21
23. Kris Medlen, ATL	
23. Khis Medien, ALL	014
24. Jake Peavy, CHW 25. Jeff Samardzija, CHC	\$13
25. Jeff Samardzija, CHC	\$10
26. Zack Greinke, LAD	
27. Josh Johnson, TOR	\$12
28. Jordan Zimmermann, WAS	¢10
29. Hiroki Kuroda, NYY	00
29. HIROKI KURODA, INT T	
30. Matt Moore, TB 31. Matt Harvey, NYM	\$8
<ol><li>Matt Harvey, NYM</li></ol>	\$0
32. Brandon Morrow, TOR	\$7
33. Hyun-Jin Ryu, LAD	
34. Shelby Miller, STL	
34. Shelby Willer, STL	
35. Doug Fister, DET	\$7
36. Homer Bailey, CIN 37. Jonathon Niese, NYM	\$6
37. Jonathon Niese, NYM	\$6
38. Wade Miley, ARI	\$6
39. Anibal Sanchez, DET	\$6
40. Jon Lester, BOS	
41. Matt Garza, CHC	\$7
42. A.J. Burnett, PIT	\$4
43. Lance Lynn, STL	\$6
44. Phil Hughes, NYY	
45. Marco Estrada, MIL	φ0
45. Marco Estrada, MilL	
46. Tommy Milone, OAK	\$5
47. A.J. Griffin, OAK	\$5
48. Brett Anderson, OAK	\$5
49. Andy Pettitte, NYY	\$5
50. Clay Buchholz, BOS	
51. Jaime Garcia, STL	τ.φ.υ.
ST. Jaime Garcia, STL	
52. C.J. Wilson, LAA	\$9
<ol><li>53. Alexi Ogando, TEX</li></ol>	\$6
53. Alexi Ogando, TEX 54. Wei-Yin Chen, BAL	\$5
55. Mike Minor, ATL	\$4
56. Hisashi Iwakuma, SEA	
57. Shaun Marcum, NYM	ψ- Φ-7
57. Shaun Marcum, NYML	
58. Kyle Lohse, MIL	\$4
59. Ryan Dempster, BOS	
60. Alex Cobb, TB	\$4
61. Dan Haren, WAS	\$9
62. Dillon Gee, NYM	\$2
C2. Traves Cabill ADI	
63. Trevor Cahill, ARI	\$4
64. Ryan Vogelsong, SF	\$3
65. Jason Hammel, BAL 66. Jeremy Hellickson, TB	\$3
66. Jeremy Hellickson, TB	\$3
,	

300. Chris Carter, 1B, HOU\$0
67. Paul Maholm, ATL       \$2         68. Patrick Corbin, ARL       \$0         69. Wards Corbin, ARL       \$0         69. Wards Corbin, ARL       \$0         69. Wards Corbin, ARL       \$0         70. Roy Halladay, PHI       \$14         71. Vance Worley, MIN       \$14         72. Brandon McCarthy, ARI       \$2         73. James McConald, PTI       \$2         74. Tim Hudson, ATL       \$1         75. Tim Lincecum, SF       \$11         76. March Masterson, CLE       \$1         78. Mart Harrison, TEX       \$1         79. Justin Masterson, CLE       \$1         80. Derek Holland, TEX       \$1         81. Jose Fernandez, MIA       \$0         82. Bronson Arrayo, CIL       \$0         83. Juan Nicasio, COL       \$0         84. Ted Lilly LAD       \$0         85. Mark Buehrle, TOR       \$0         86. Bartolo Colon, OAK       \$0         89. Josh Beckett, LAD       \$0         89. Josh Beckett, LAD       \$0         80. Ross Detwiler, WAS       \$0
Relief Pitcher           1. Craig Kimbrel, ATL

# Nando Di Fino's Draft Day Cheat Sheet

## **Top 300**

1. Ryan Braun, LF, MIL\$41	51. CC Sabathia. SP. NYY\$21	101. Victor Martinez, DH, DET\$17	151. Jedd Gvorko. 3B. SD\$7	201. Martin Prado, LF, ARI\$2	251. Aaron Hicks, OF. MIN\$1
2. Miguel Cabrera, 3B, DET\$41	52. Paul Goldschmidt, 1B, ARI\$21	102. Chase Headley, 3B, SD\$12	152. Kendrys Morales, 1B, SEA\$5	202. Colby Rasmus, CF, TOR\$3	252. James McDonald, SP, PIT\$1
3. Mike Trout, CF, LAA\$37	53. Cole Hamels, SP, PHI\$20	103. Shane Victorino, CF, BOS\$10	153. Denard Span, CF, WAS	203. Jeremy Hellickson, SP, TB\$2	253. Francisco Liriano, SP, PIT\$
4. Albert Pujols, 1B, LAA\$37	54. Adam Jones, CF, BAL\$18	104. Chris Davis, RF, BAL\$10	154. Homer Bailey, SP, CIN\$5	204. Torii Hunter, CF, DET\$2	254. Wandy Rodriguez, SP, PIT\$
5. Matt Kemp, CF, LAD\$36	55. Jose Altuve, 2B, HOU\$19	105. Alex Rios, CF, CHW\$10	155. Lorenzo Cain, CF, KC\$4	205. J.J. Putz, RP, ARI\$6	255. Michael Saunders, LF, SEA\$
6. Andrew McCutchen, CF, PIT\$36	56. Zack Greinke, SP, LAD\$20	106. Josh Willingham, LF, MIN	156. Adam LaRoche, 1B, WAS\$3	206. Trevor Bauer, SP, CLE\$1	256. Howie Kendrick, 2B, LAA\$
7. Carlos Gonzalez, LF. COL\$34	57. Jimmy Rollins, SS, PHI\$15	107. James Shields, SP, KC\$12	157. Hunter Pence, RF, SF\$4	207. Drew Smyly, SP, DET\$1	257. Steve Cishek, RP, MIA\$
8. Giancarlo Stanton, RF, MIA\$33	58. Asdrubal Cabrera, SS, CLE\$12	107. James Silleids, SP, KC	158. Austin Jackson, CF, DET\$5	207. Drew Sillyly, SP, DET	258. Jean Segura, SS, MIL\$
9. Joey Votto, 1B, CIN\$37	59. Carlos Santana, C, CLE\$12	109. Ian Kennedy, SP, ARI\$10	159. Yadier Molina, C, STL\$12	209. Garrett Jones, 1B, PIT\$0	259. Jhonny Peralta, SS, DET\$
10. Prince Fielder, 1B, DET\$33	60. Jon Lester, SP, BOS\$20	110. Jesus Montero, C, SEA\$17	160. Everth Cabrera, SS, SD\$12	210. Vance Worley, SP, MIN\$1	260. Bronson Arroyo, SP, CIN\$
11. Robinson Cano, 2B, NYY\$33	61. Brandon Phillips, 2B, CIN\$15	110. Jesus Montero, C, SEA	161. Ryan Doumit, C, MIN\$1	210. vance woney, SP, MIN	261. Jonathon Niese, SP, NYM\$
	62. Will Middlebrooks, 3B, BOS\$15		162. Mariano Rivera, RP, NYY\$10	211. Leonys Martin, OF, TEX	
12. Josh Hamilton, CF, LAA\$30		112. Doug Fister, SP, DET\$8			262. Mark Buehrle, SP, TOR\$
13. Evan Longoria, 3B, TB\$38 14. Adrian Beltre, 3B, TEX\$33	63. Joe Mauer, C, MIN\$18 64. Yu Darvish, SP, TEX\$19	113. A.J. Griffin, SP, OAK	163. Justin Ruggiano, LF, MIA\$4 164. Anibal Sanchez, SP, DET\$5	213. Wil Myers, RF, TB\$1 214. Stephen Drew, SS, BOS\$4	263. Chris Parmelee, 1B, MIN\$ 264. Mitch Moreland, 1B, TEX\$
15. Jose Reyes, SS, TOR\$33	65. Yovani Gallardo, SP, MIL\$19	115. Andrelton Simmons, SS, ATL\$11	165. Cody Ross, CF, ARI\$4	215. Andre Ethier, RF, LAD\$2	265. Edwin Jackson, SP, CHC\$
16. Troy Tulowitzki, SS, COL\$32	66. Freddie Freeman, 1B, ATL\$16	116. Paul Konerko, 1B, CHW\$7	166. Ben Revere, CF, PHI\$4	216. Josh Reddick, LF, OAK\$1	266. Jarrod Parker, SP, OAK\$
17. Justin Verlander, SP, DET\$30	67. B.J. Upton, CF, ATL\$14	117. Carlos Beltran, CF, STL\$8	167. Norichika Aoki, OF, MIL\$4	217. Manny Machado, 3B, BAL\$3	267. Adam Lind, 1B, TOR\$
18. Stephen Strasburg, SP, WAS\$28	68. Ben Zobrist, RF, TB\$12	118. Pablo Sandoval, 3B, SF\$11	168. Jayson Werth, RF, WAS\$4	218. Trevor Plouffe, 3B, MIN\$1	268. Alexei Ramirez, SS, CHW\$
19. Dustin Pedroia, 2B, BOS\$32	69. Billy Butler, 1B, KC\$14	119. J.J. Hardy, SS, BAL\$9	169. Domonic Brown, RF, PHI\$4	219. Coco Crisp, CF, OAK\$1	269. Brandon Moss, 1B, OAK\$
20. David Price, SP, TB\$29	70. Adam Wainwright, SP, STL \$18	120. Danny Espinosa, 2B, WAS\$11	170. Ichiro Suzuki, RF, NYY\$4	220. Kyle Seager, 3B, SEA\$1	270. Mark Reynolds, 1B, CLE\$
21. Ryan Zimmerman, 3B, WAS\$29	71. Michael Bourn, CF, CLE\$10	121. Brian McCann, C, ATL\$15	171. Lonnie Chisenhall, 3B, CLE\$5	221. Dustin Ackley, 2B, SEA\$5	271. Travis Snider, LF, PIT\$
22. Clayton Kershaw, SP, LAD\$27	72. Desmond Jennings, CF, TB\$10	122. Aroldis Chapman, RP, CIN\$16	172. Adam Dunn, 1B, CHW\$3	222. Omar Infante, 2B, DET\$5	272. Matt Harrison, SP, TEX
23. Jacoby Ellsbury, CF, BOS\$28	73. Chris Sale, SP, CHW\$17	123. Ike Davis, 1B, NYM\$5	173. Michael Morse, LF, SEA\$4	223. Tim Hudson, SP, ATL\$1	273. Jim Johnson, RP, BAL\$
24. Jay Bruce, RF, CIN\$28	74. Madison Bumgarner, SP, SF\$17	124. Dan Uggla, 2B, ATL\$11	174. Greg Holland, RP, KC\$10	224. Ryan Vogelsong, SP, SF\$1	274. Logan Morrison, LF, MIA\$
25. David Wright, 3B, NYM\$28	75. Anthony Rizzo, 1B, CHC\$13	125. Derek Jeter, SS, NYY\$7	175. Wei-Yin Chen, SP, BAL\$4	225. Ryan Dempster, SP, BOS\$1	275. Peter Bourjos, CF, LAA\$
26. Starlin Castro, SS, CHC\$24	76. C.J. Wilson, SP, LAA\$17	126. Josh Beckett, SP, LAD\$8	176. Alex Gordon, LF, KC\$4	226. Neil Walker, 2B, PIT\$5	276. Jemile Weeks, 2B, OAK\$
27. Yoenis Cespedes, CF, OAK\$28	77. Matt Moore, SP, TB\$17	127. Brett Anderson, SP, OAK\$7	177. Nelson Cruz, RF, TEX\$4	227. Jon Jay, CF, STL\$0	277. Addison Reed, RP, CHW\$
28. Jason Heyward, RF, ATL\$24	<ol><li>78. Jeff Samardzija, SP, CHC\$16</li></ol>	128. Tyler Colvin, LF, COL\$2	178. Joe Nathan, RP, TEX\$9	228. Adam Eaton, LF, ARI\$2	278. Matt Joyce, RF, TB\$
29. Ian Desmond, SS, WAS\$22	79. Mike Moustakas, 3B, KC\$17	129. Carlos Gomez, CF, MIL\$6	179. Sergio Romo, RP, SF\$9	229. Lucas Duda, LF, NYM\$1	279. Michael Young, 1B, PHI
30. Felix Hernandez, SP, SEA\$27	80. David Ortiz, DH, BOS\$18	130. Justin Morneau, 1B, MIN\$5	180. Chris Perez, RP, CLE\$8	230. Alcides Escobar, SS, KC\$4	280. Hyun-Jin Ryu, SP, LAD\$
31. Elvis Andrus, SS, TEX\$17	81. Ryan Howard, 1B, PHI\$12	131. Trevor Cahill, SP, ARI\$7	181. Miguel Montero, C, ARI\$11	231. Juan Pierre, CF, MIA\$1	281. Brandon League, RP, LAD\$
32. Ian Kinsler, 2B, TEX\$24	82. Gio Gonzalez, SP, WAS\$16	132. Lance Berkman, 1B, TEX\$5	182. Clay Buchholz, SP, BOS\$3	232. Angel Pagan, CF, SF\$1	282. Andrew Cashner, RP, SD\$
33. Buster Posey, C, SF\$22	83. Mike Napoli, C, BOS\$16	133. Matt Harvey, SP, NYM\$7	183. Alexi Ogando, RP, TEX\$4	233. Kyle Lohse, SP, MIL\$1	283. Jeff Francoeur, RF, KC\$
<ol><li>Edwin Encarnacion, 1B, TOR\$28</li></ol>	84. Craig Kimbrel, RP, ATL\$20	134. Nick Swisher, RF, CLE\$5	184. Jarrod Saltalamacchia, C, BO\$11	234. Fernando Rodney, RP, TB\$6	284. Chris Johnson, 3B, ATL\$
35. Shin-Soo Choo, RF, CIN\$24	85. Wilin Rosario, C, COL\$19	135. Starling Marte, CF, PIT\$5	185. Shaun Marcum, SP, NYM\$2	235. Zack Cozart, SS, CIN\$2	285. Chris Young, CF, OAK\$
36. Max Scherzer, SP, DET\$25	86. Brett Lawrie, 3B, TOR\$15	136. Eric Hosmer, 1B, KC\$8	186. Matt Garza, SP, CHC\$2	236. Yonder Alonso, 1B, SD\$5	286. Marco Scutaro, 2B, SF
7. Bryce Harper, RF, WAS\$23	87. Dan Haren, SP, WAS\$15	137. Jason Kubel, LF, ARI\$5	187. Jason Motte, RP, STL\$8	237. Jonathan Lucroy, C, MIL\$8	287. A.J. Pierzynski, C, TEX
<ol> <li>Mat Latos, SP, CIN\$25</li> </ol>	88. Roy Halladay, SP, PHI\$14	138. Dayan Viciedo, RF, CHW\$5	188. Tommy Hanson, SP, LAA\$2	238. A.J. Burnett, SP, PIT\$1	288. Jason Grilli, RP, PIT\$
9. Mark Trumbo, LF, LAA\$24	89. Todd Frazier, 3B, CIN\$16	139. Brandon Belt, 1B, SF\$6	189. Dexter Fowler, CF, COL\$4	239. Mike Fiers, SP, MIL\$1	289. Mark Teixeira, 1B, NYY
0. Justin Upton, RF, ATL\$23	90. Aaron Hill, 2B, ARI\$11	140. Carlos Quentin, LF, SD\$5	190. Salvador Perez, C, KC\$11	240. Rafael Betancourt, RP, COL\$6	290. Justin Masterson, SP, CLE
<ol> <li>Jose Bautista, RF, TOR\$21</li> </ol>	91. Lance Lynn, SP, STL\$12	141. Matt Wieters, C, BAL\$13	191. Hiroki Kuroda, SP, NYY\$2	241. J.P. Arencibia, C, TOR\$8	291. Jose Quintana, SP, CHW\$
<ol><li>Matt Holliday, LF, STL\$21</li></ol>	92. Johnny Cueto, SP, CIN\$12	142. Nick Markakis, RF, BAL\$4	192. Emilio Bonifacio, CF, TOR\$2	242. Glen Perkins, RP, MIN\$6	292. Donovan Solano, 2B, MIA\$
43. Jered Weaver, SP, LAA\$25	93. Chase Utley, 2B, PHI\$11	143. Josh Johnson, SP, TOR\$7	193. John Axford, RP, MIL\$7	243. Erick Aybar, SS, LAA\$1	293. Nate Schierholtz, RF, CHC\$
44. Adrian Gonzalez, 1B, LAD\$25	94. Kris Medlen, RP, ATL\$12	144. Jake Peavy, SP, CHW\$6	194. Rafael Soriano, RP, WAS\$7	244. Tom Wilhelmsen, RP, SEA\$6	294. Brian Dozier, SS, MIN\$
45. Matt Cain, SP, SF\$24	95. Carl Crawford, LF, LAD\$10	145. Huston Street, RP, SD\$15	195. Kevin Youkilis, 3B, NYY\$3	245. Alex Avila, C, DET\$7	295. Adeiny Hechavarria, 3B, MIA\$
46. Jason Kipnis, 2B, CLE\$21	96. Jonathan Papelbon, RP, PHI\$16	146. David Murphy, LF, TEX\$5	196. Michael Cuddyer, RF, COL\$1	246. Wade Miley, SP, ARI\$1	296. Melky Cabrera, LF, TOR\$
47. Cliff Lee, SP, PHI\$21	97. Jordan Zimmermann, SP, WAS \$12	147. Brett Gardner, CF, NYY\$5	197. Dan Straily, SP, OAK\$2	247. Alejandro De Aza, CF, CHW\$0	297. Casey Janssen, RP, TOR\$
18. R.A. Dickey, SP, TOR\$21	98. Aramis Ramirez, 3B, MIL\$16	148. Curtis Granderson, CF, NYY \$6	198. Drew Stubbs, CF, CLE\$3	248. Joel Hanrahan, RP, BOS\$6	298. Corey Hart, 1B, MIL
	99. David Freese, 3B, STL\$16	149. Hisashi Iwakuma, SP, SEA\$6	199. Ryan Ludwick, RF, CIN\$3	249. Chris Carter, 1B, HOU\$0	299. Andy Pettitte, SP, NYY\$
49. Allen Craig, 1B, STL\$19			200. Mike Minor, SP, ATL\$2		

## **Rankings by Position**

Catcher	
1. Buster Posey, SF	\$22
2. Carlos Santana, CLE	
3. Wilin Rosario, COL	\$19
4. Joe Mauer, MIN	\$18
5. Mike Napoli, BOS	
6. Jesus Montero, SEA	
7. Matt Wieters, BAL	\$13
8. Yadier Molina, STL	
9. Jarrod Saltalamacchia, BOS	\$11
10. Miguel Montero, ARI	
11. Salvador Perez, KC	
12. Jonathan Lucroy, MIL	\$8
13. Evan Gattis, ATL	
14. J.P. Arencibia, TOR	\$8
15. Ryan Doumit, MIN	\$11
16. Carlos Ruiz, PHL	\$3
17. Brian McCann, ATL	\$15
18. Alex Avila, DET	
<ol> <li>Tyler Flowers, CHW</li> <li>Russell Martin, PIT</li> </ol>	
<ol> <li>A.J. Pierzynski, TEX</li> <li>John Buck, NYM</li> </ol>	
23. Welington Castillo, CHC	
24. Jason Castro, HOU	
25. Chris lannetta, LAA	
26. Devin Mesoraco, CIN	
27. Rob Brantly, MIA	
28. John Jaso, OAK	
29. A.J. Ellis, LAD	
30. Wilson Ramos, WAS	
00. Theorem 100, W/10	

#### First Baseman

- not Baooman	
1. Albert Pujols, LAA	\$37
2. Joey Votto, CIN	\$37
3. Prince Fielder, DET	\$33
4. Edwin Encarnacion, TOR	\$28
5. Adrian Gonzalez, LAD	\$25
6. Mark Trumbo, LAA	
7. Paul Goldschmidt, ARI	\$21
8. Anthony Rizzo, CHC	\$13
9. Freddie Freeman, ATL	\$16
10. Chris Davis, BAL	\$10
11. Todd Frazier, CIN	\$16
12. Allen Craig, STL	\$19
13. Billy Butler, KC	
14. Ryan Howard, PHL	\$12
15. Mike Napoli, BOS	\$16
16. Buster Posey, SF	\$22
17. Carlos Santana, CLE	\$20
18. Yonder Alonso, SD	\$5
19. Joe Mauer, MIN	
20. Eric Hosmer, KC	\$8
21. Paul Konerko, CHW	\$7
22. Brandon Belt, SF	
23. Kendrys Morales, SEA	
24. Ike Davis, NYM	\$5
25. Justin Morneau, MIN	
26. Lance Berkman, TEX	\$5
27. Nick Swisher, CLE	\$5
28. Adam LaRoche, WAS	\$3

Second Baseman
1. Robinson Cano, NYY\$37
2. Dustin Pedroia, BOS\$32
3. Ian Kinsler, TEX\$24
3. Ian Kinsler, TEX\$24 4. Jason Kipnis, CLE\$21
5. Rickie Weeks, MIL\$19
6 lose Altuve HOLL \$19
6. Jose Altuve, HOU\$19 7. Brandon Phillips, CIN\$15
8. Jedd Gyorko, SD\$7
9. Ben Zobrist, TB\$12
10. Chase Utley, PHI\$12
11. Danny Espinosa, WAS\$11
11. Danny Espinosa, WAS\$11
12. Josh Rutledge, COL\$12
13. Dan Uggla, ATL\$11 14. Matt Carpenter, STL\$2
14. Matt Carpenter, STL\$2
15. Aaron Hill, ARL\$11
16. Omar Infante, DET\$5
17. Dustin Ackley, SEA\$5
18. Martin Prado, ARI\$2
19. Neil Walker, PIT\$5
20. Emilio Bonifacio, TOR \$2
21. Howie Kendrick, LAA\$1
22. Brian Dozier, MIN\$1
23 Jeff Kenninger CHW \$0
24 Marco Scutaro SE \$1
24. Marco Scutaro, SF\$1 25. Gordon Beckham, CHW\$0 26. Donovan Solano, MIA\$0
26 Donovan Solano MIA \$0
27 Jomile Weeks OAK \$1
27. Jemile Weeks, OAK\$1 28. Jurickson Profar, TEX\$0
28. Jurickson Protar, TEX
29. Daniel Murphy, NYM\$0
28. Jurickson Profar, TEX
29. Daniel Murphy, NYM\$0 30. Darwin Barney, CHC\$0
29. Daniel Murphy, NYM\$0 30. Darwin Barney, CHC\$0 Shortstop
29. Daniel Murphy, NYM\$0 30. Darwin Barney, CHC\$0 Shortstop 1. Jose Reves, TOR\$33
29. Daniel Murphy, NYM

25. Brian Dozier, MIN..... 26. Brandon Crawford, SF

29. Adam Dunn, CHW. 30. Kevin Youkilis, NYY

Second Baseman

<b>^</b>	
\$3	27. Yunel Escobar, TB\$1
\$3	28. Luis Cruz, LAD\$1
	29. Marwin Gonzalez, HOU\$0
	30. Mike Aviles, CLE\$0
\$37	
\$32	Third Baseman
\$24	1. Miguel Cabrera, DET\$41
\$21	2. Evan Longoria, TB\$38
\$19	3. Adrian Beltre, TEX\$33
\$19	4. David Wright, NYM\$28
\$15	5. Ryan Zimmerman, WAS\$29
	6. Will Middlebrooks, BOS\$18
\$7	6. Will Wilddiebrooks, BOS
\$12	7. Todd Frazier, CIN\$16
\$11	8. Mike Moustakas, KC\$17
\$11	9. Brett Lawrie, TOR\$15
\$12	10. Aramis Ramirez, MIL\$16
\$11	11. Chase Headley, SD\$12
\$2	12. Jedd Gyorko, SD\$7
\$11	13. David Freese, STL\$16
\$5	14. Manny Machado, BAL\$3
\$5	15. Pedro Alvarez, PIT\$15
\$2	16. Pablo Sandoval, SF\$11
\$5	17. Martin Prado, ARI\$2
\$2	18. Hanley Ramirez, LAD\$18
\$1	19. Nolan Arenado, COL\$0
\$1	20. Lonnie Chisenhall, CLE\$5
	20. Lonnie Chisennali, CLE
\$0	21. Mark Reynolds, CLE\$1
\$1	22. Kevin Youkilis, NYY\$3
\$0	23. Trevor Plouffe, MIN\$1
\$0	24. Kyle Seager, SEA\$1 25. Juan Francisco, ATL\$0
\$1	25. Juan Francisco, ATL\$0
\$0	26. Michael Young, PHI\$1
\$0	27. Matt Carpenter, STL\$2
\$0	28. Chris Johnson, ATL\$0
•	29. Josh Donaldson, OAK\$0
	30. Matt Dominguez, HOU\$0
\$33	co. Mai Dominguoz, rico
\$32	Outfielder
\$24	1. Ryan Braun, MIL\$41
\$22	2. Mike Trout, LAA\$37
\$17	3. Matt Kemp, LAD\$36
\$15	4. Andrew McCutchen, PIT\$36
	4. Andrew McCulchen, PT1
\$4	5. Carlos Gonzalez, COL\$34
\$12	6. Josh Hamilton, LAA\$30
\$11	7. Jay Bruce, CIN\$28
\$12	8. Jacoby Ellsbury, BOS\$28
\$12	9. Yoenis Cespedes, OAK\$28
\$11	10. Jason Heyward, ATL\$24
\$18	11. Shin-Soo Choo, CIN\$24
\$6	12. Bryce Harper, WAS\$23
\$9	13. Justin Upton, ATL\$23
\$4	14. Giancarlo Stanton, MIA\$33
\$4	15. Matt Holliday, STL\$21
\$2	16 Jose Bautista TOR \$21
\$1	16. Jose Bautista, TOR\$21 17. Mark Trumbo, LAA\$24
\$1	18. Chris Davis, BAL\$10
\$1	19. Adam Jones, BAL\$18
\$1	
\$1 \$1	20. Allen Craig, STL\$19
	21. B.J. Upton, ATL\$14 22. Michael Bourn, CLE\$10
\$7	22. Wichael Bourn, CLE
\$1	23. Desmond Jennings, TB\$10
\$0	24. Carl Crawford, LAD\$10

25. Shane Victorino, BOS	.\$10
26. Alex Rios, CHW. 27. Josh Willingham, MIN. 28. Carlos Beltran, STL	.\$10
27. Josh Willingham, MIN	\$8
28. Carlos Beltran, STL	\$8
29 Carlos Gomez MII	\$6
29. Carlos Gomez, MIL 30. Nick Swisher, CLE	\$5
31 Jacon Kubol API	
<ol> <li>Jason Kubel, ARI</li> <li>Curtis Granderson, NYY</li> <li>Starling Marte, PIT</li> </ol>	0.00 0.00
32 Starling Marte DIT	
34. Dexter Fowler, COL	
34. Dexter Fowler, COL	
35. Ben Zobrist, TB	.\$12
36. Brett Gardner, NYY	\$5
37. Dayan Viciedo, CHW	\$5
<ol> <li>Austin Jackson, DET</li> <li>David Murphy, TEX</li> <li>Michael Morse, SEA</li> </ol>	\$5
<ol><li>David Murphy, TEX</li></ol>	\$5
40. Michael Morse, SEA	\$4
<ol> <li>Nick Markakis. BAL</li> </ol>	\$4
42. Lorenzo Cain, KC	\$4
43. Hunter Pence, SF	
44 Jayson Werth WAS	\$4
44. Jayson Werth, WAS 45. Carlos Quentin, SD	
46. Domonic Brown, PHI	
47. Ben Revere, PHI	\$4
48. Cody Ross, ARI	\$4
49. Norichika Aoki, MIL	\$4
50. Ichiro Suzuki, NYY 51. Alex Gordon, KC 52. Nelson Cruz, TEX	\$4
51. Alex Gordon, KC	\$4
52. Nelson Cruz, TEX	\$4
<ol><li>Justin Ruggiano, MIA</li></ol>	\$4
54. Drew Stubbs. CLE	\$3
FF Colley Beamus TOP	60
56. Denard Span, WAS 57. Emilio Bonifacio, TOR	\$3
57 Emilio Bonifacio TOR	\$2
58. Martin Prado, ARI	\$2
59. Torii Hunter, DET	
60. Andre Ethier, LAD	
61. Josh Reddick, OAK	
62. Ryan Doumit, MIN	
62. Ryan Dournit, MilN	
63. Alfonso Soriano, CHC	\$1
64. Wil Myers, TB 65. Jon Jay, STL	\$1
65. Jon Jay, STL	\$0
66. Chris Carter, HOU	\$0
67. Logan Morrison, MIA	\$0
68. Lucas Duda, NYM	\$1
69. Coco Crisp, OAK	\$1
70. Angel Pagan, SF	\$1
Designated Hitter	
1. Albert Pujols, LAA 2. Yoenis Cespedes, OAK	\$37
2 Yoenis Cespedes, OAK	\$28
<ol> <li>Evan Longoria, TB</li></ol>	\$38
4 Edwin Encarpacion TOP	\$28
<ol> <li>Edwin Encanacion, TOR</li> <li>Adrian Baltra, TEV</li> </ol>	
6. Mark Trumbo, LAA	
7. David Ortiz, BOS	
7. David Ortiz, BOS	.\$18
8. Victor Martinez, DET	.\$17
Ctarting Ditcher	
Starting Pitcher	
1. Justin Verlander, DET 2. Stephen Strasburg, WAS	.\$30
<ol><li>Stephen Strasburg, WAS</li></ol>	.\$28
3. David Price, TB	.\$29
3. David Price, TB 4. Clayton Kershaw, LAD	.\$27

 Feilx Hernandez, SE
 Max Scherzer, DET..
 Mat Latos, CIN.......
 Jered Weaver, LAA.. .\$25 .\$25 .\$25 Sered Weaver, LAA.
 Matt Cain, SF......
 Cliff Lee, PHI.....
 R.A. Dickey, TOR..
 CC Sabathia, NYY
 Cole Hamels, PHI. .\$24 .<u>\$</u>21 .\$21 .\$21 .\$21 .\$20 14. Zack Greinke, LAD. 15. Jon Lester, BOS..... .\$20 .\$19 Yu Darvish, TEX......
 Yu Darvish, TEX......
 Yovani Gallardo, MIL....
 Adam Wainwright, STL.
 Chris Sale, CHW...... \$19 ..\$19 ..\$19 ..\$18 .\$17 .\$17 \$17 .\$16 ...\$7 .\$16 .\$12 25. Lance Lynn, STL.
 26. James Shields, KC.....
 27. C.J. Wilson, LAA.
 28. Johnny Cueto, CIN.
 29. Jordan Zimmermann, WAS...
 30. Kris Medlen, ATL.
 70. \$12 \$17 .\$12 .\$12 .\$12 \$7 \$8 .\$8 .\$8 .\$8 .\$11 . \$5 .\$6 .\$6 ..\$5 41. Brett Anderson, OAK. 42. Trevor Cahill, ARI..... .\$7 .\$7 Hevor Cahin, AKL......
 Homer Bailey, CIN......
 Wei-Yin Chen, BAL.....
 Clay Buchholz, BOS...
 Shaun Marcum, NYM. \$5 ..\$5 ..\$4 ..\$3 ..\$2 Shaun Marcum, NYM.
 Dan Haren, WAS.......
 Tommy Hanson, LAA.
 Hiroki Kuroda, NYY.....
 Dan Straily, OAK.......
 Mike Minor, ATL....... \$15 ..\$2 ..\$2 ..\$2 .\$2 .\$2 .\$1 ..\$1 ..\$1 ..\$1 .\$14 .\$1 ..\$1 ..\$1 ..\$1 ..\$1 ..\$1 Ross Detwiler, W/ 64. Alex Cobb, TB.....
 Dillon Gee, NYM.
 Drew Smyly, DET. .\$0 .\$0 .\$1

5. Felix Hernandez, SEA.

\$27

\$25

288. Jason Grilli, RP, PIT
67. Marco Estrada, MIL
Relief Pitcher           1. Aroldis Chapman, CIN\$16           2. Craig Kimbrel, ATL\$20           3. Jonathan Papelbon, PHI\$16           4. Huston Street, SD\$15           5. Mariano Rivera, NYY\$10           6. Greg Holland, KC\$10           7. Joe Nathan, TEX\$\$9           9. Jason Grilli, PIT\$4           10. Toris Perez, CLE\$8           11. Tom Withelmsen, SEA\$6           12. Rafael Soriano, WAS\$7           13. J.J. Putz, ARI\$6           14. Fernando Rodney, TB\$6           16. Rafael Betancourt, COL\$6           16. Rafael Betancourt, COL\$6           17. John Axford, MIL\$7           18. Joel Hanrahan, BOS\$6           19. Jim Johnson, BAL\$7

	han, TEX	
8. Sergio F	Romo, SF	\$9
9. Jason G	rilli, PIT	\$4
	Perez, CLE	
11. Tom W	ilhelmsen, SEA	\$6
12. Rafael	Soriano, WAS.	\$7
13. J.J. Pu	tz, ARI	\$6
14. Fernan	do Rodney, TB	\$6
15. Glen P	erkins, MIN	\$6
16. Rafael	Betancourt, CC	DL\$6
	xford, MIL	
18. Joel Ha	anrahan, BOS	\$6
19. Jim Joł	hnson, BAL	\$5
20. Brando	n League, LAD	\$4
21. Bobby	Parnell, NYM	\$1
22. Grant E	Balfour, OAK	\$3
23. Addiso	n Reed, CHW	\$4
24. Steve 0	Cishek, MIA	\$3
25. Casey	Janssen, TOR.	\$3
26. Carlos	Marmol, CHC	\$1
27. Jose V	alverde, DET	\$0
28. Edward	d Mujica, STL	\$0

\$0 .\$2

29. Jose Veras, HOU... 30. Ryan Madson, LAA



# 2013 Projections

# **Catcher**

Player	G	AB	R	Н	тв	1B	2B	3B	HR	RBI	BB	ко	SB	CS	BA	OBP	SLG	OPS	Roto Rank
Buster Posey, SF, 1B/C	140	510	73	157	260	99	35	1	22	94	62	93	1	1	0.308	0.383	0.510	0.893	11
Carlos Santana, CLE, 1B/C/DH	145	520	79	139	243	84	30	1	24	84	98	108	3	4	0.267	0.383	0.467	0.851	19
Joe Mauer, MIN, 1B/C/DH	130	495	76	156	219	114	30	3	9	79	73	66	6	3	0.315	0.403	0.442	0.846	20
Matt Wieters, BAL, C	140	525	70	140	249	84	29	1	26	89	58	105	2	0	0.267	0.340	0.474	0.814	28
Yadier Molina, STL, C	140	510	59	150	234	102	30	0	18	72	41	54	10	4	0.294	0.347	0.459	0.805	32
Mike Napoli, BOS, 1B/C	140	430	67	109	212	60	22	0	27	74	62	130	2	1	0.253	0.348	0.493	0.841	50
Wilin Rosario, COL, C	120	425	62	109	209	63	19	0	27	67	24	106	2	3	0.256	0.296	0.492	0.788	62
Jonathan Lucroy, MIL, C	125	410	59	121	189	82	23	3	13	63	30	63	3	1	0.295	0.343	0.461	0.804	79
Jesus Montero, SEA, C/DH	145	540	55	147	228	104	24	0	19	71	40	104	0	0	0.272	0.322	0.422	0.745	80
Miguel Montero, ARI, C	140	490	62	128	207	84	26	1	17	76	60	120	0	0	0.261	0.342	0.422	0.764	85
Salvador Perez, KC, C	125	400	56	122	195	81	24	2	15	58	18	44	0	0	0.305	0.335	0.487	0.822	86
Ryan Doumit, MIN, C/DH/OF	130	485	60	132	214	83	32	1	16	69	35	97	0	0	0.272	0.321	0.441	0.762	87
A.J. Pierzynski, TEX, C	125	440	58	120	181	86	20	1	13	64	21	59	0	0	0.273	0.306	0.411	0.717	109
Alex Avila, DET, C	125	420	54	110	187	66	26	3	15	60	61	111	1	1	0.262	0.356	0.445	0.801	117
Brian McCann, ATL, C	110	400	46	100	170	64	19	0	17	64	46	74	3	1	0.250	0.327	0.425	0.752	128
Russell Martin, PIT, C	125	410	56	102	167	67	20	0	15	46	52	89	6	2	0.249	0.333	0.407	0.741	145
J.P. Arencibia, TOR, C	105	350	48	78	154	41	17	1	19	60	27	109	0	1	0.223	0.279	0.440	0.719	181
Jarrod Saltalamacchia, BOS, C	110	360	48	82	167	39	21	2	20	55	39	116	0	0	0.228	0.303	0.464	0.767	199
Carlos Ruiz, PHI, C	100	320	46	94	148	60	24	0	10	40	36	43	2	2 1	0.294	0.365	0.463	0.828	200
John Jaso, OAK, C/DH Kurt Suzuki, WAS, C	115	330	46 44	85	133	55 62	20 18	2	8	45	52	47 51	3 1	0	0.258	0.359	0.403	0.762	230 272
A.J. Ellis, LAD, C	110	360		91 102	139	63 76		0 1	10 6	49 46	30 57	51 60		0	0.253 0.279	0.310	0.386	0.696	272
Chris Iannetta, LAA, C	115 115	365 380	42 45	102 89	141 147	70 59	19 15	2	13	46 45	57 61	69 97	0 1	1	0.279	0.377 0.340	0.386 0.387	0.763 0.727	273
Tyler Flowers, CHW, C	110	330	43	71	136	40	14	0	17	43	36	118	1	1	0.234	0.292	0.307	0.727	274
Rob Brantly, MIA, C	110	340	42	93	138	40 60	27	0	6	38	29	58	0	1	0.213	0.232	0.406	0.737	442
Ryan Lavarnway, BOS, C	90	290	39	71	123	43	16	0	12	37	30	74	0	Ö	0.245	0.316	0.400	0.740	454
Derek Norris, OAK, C	80	270	28	60	105	38	10	1	11	40	32	84	7	3	0.222	0.305	0.389	0.694	463
Jason Castro, HOU, C	110	310	39	82	122	56	18	2	6	36	36	62	0	Ő	0.265	0.341	0.394	0.735	480
Wilson Ramos, WAS, C	85	270	34	69	112	45	14	1	9	35	25	54	Õ	õ	0.256	0.319	0.415	0.733	488
Travis d'Arnaud, NYM, C	60	200	31	54	90	33	13	1	7	31	19	48	2	1	0.270	0.333	0.450	0.783	493
Austin Romine, NYY, C	70	275	34	73	99	57	11	0	5	35	21	52	1	1	0.265	0.318	0.360	0.678	502
Ramon Hernandez, COL, C	80	265	25	72	110	50	14	Ō	8	37	19	41	0	0	0.272	0.320	0.415	0.736	506
Welington Castillo, CHC, C	90	290	29	69	116	44	14	0	11	39	29	83	0	0	0.238	0.307	0.400	0.707	512
Geovany Soto, TEX, C	70	220	35	52	89	31	13	0	8	37	18	55	0	0	0.236	0.294	0.405	0.699	513
Yorvit Torrealba, COL, C	91	305	30	79	113	57	16	0	6	29	23	57	3	3	0.259	0.311	0.370	0.681	531
Ryan Hanigan, CIN, C	91	262	26	72	94	58	10	0	4	32	37	30	0	0	0.275	0.365	0.359	0.723	560
John Buck, NYM, C	90	280	25	64	107	41	13	0	10	35	27	80	0	0	0.229	0.296	0.382	0.679	576
Erik Kratz, PHI, C	65	190	20	47	84	26	13	0	8	33	18	44	0	0	0.247	0.312	0.442	0.755	582
Nick Hundley, SD, C	75	253	27	61	102	37	14	3	7	31	21	65	0	3	0.241	0.299	0.403	0.702	592
Miguel Olivo, CIN, C	70	200	23	46	77	30	8	1	7	25	18	114	3	2	0.230	0.294	0.385	0.679	616
Devin Mesoraco, CIN, C	75	200	26	50	83	32	10	1	7	20	21	38	1	1	0.250	0.321	0.415	0.736	620
Mike Zunino, SEA, C	50	160	24	41	70	24	11	0	6	22	19	39	0	0	0.256	0.335	0.438	0.773	636
Jose Molina, TB, C	100	280	29	62	93	45	10	0	7	25	23	68	2	2	0.221	0.281	0.332	0.613	648
David Ross, BOS, C	58	150	16	41	70	25	9	1	6	25	18	46	0	1	0.273	0.351	0.467	0.818	649
George Kottaras, KC, C	67	165	20 23	36 44	70 75	19 29	8 7	1 0	8 8	25 30	27 34	39 62	1 0	0 0	0.218	0.328	0.424 0.354	0.752	663 672
Chris Snyder, WAS, C Yasmani Grandal, SD, C	72 60	212 200	23 14	44 56	75 89	29 37	7 12	0	0 7	30 18	34 32	62 44	0	0	0.208 0.280	0.317 0.379	0.354	0.671 0.824	672 677
Josh Thole, TOR, C	97	288	21	73	92	58	13	0	2	26	30	44	0	1	0.253	0.379	0.319	0.643	719
Francisco Cervelli, NYY, C	46	130	15	35	45	28	5	1	1	20	14	24	2	1	0.255	0.340	0.346	0.686	744
Rod Barajas, ARI, C	60	155	16	34	61	21	6	Ö	7	21	11	33	0	ò	0.200	0.271	0.394	0.665	745
Kelly Shoppach, SEA, C	75	199	21	40	74	23	8	1	8	22	18	80	Ő	õ	0.201	0.267	0.372	0.639	747
Lou Marson, CLE, C	79	233	27	50	66	37	11	1	1	18	29	56	5	2	0.215	0.302	0.283	0.585	750
Ronny Paulino, SEA, C	63	202	18	53	70	40	11	ò	2	20	14	33	õ	0	0.262	0.310	0.347	0.657	751
Yan Gomes, CLE, 1B/C	40	110	12	28	50	16	7	Õ	5	15	8	30	1	Õ	0.255	0.305	0.455	0.760	770
Brayan Pena, DET, C	67	197	15	48	64	36	10	Õ	2	23	11	25	1	õ	0.244	0.284	0.325	0.609	782
Tim Federowicz, LAD, C	50	150	18	37	57	23	11	Õ	3	17	15	36	0	Õ	0.247	0.315	0.380	0.695	784
Gerald Laird, ATL, C	63	180	19	43	63	30	9	1	3	16	14	32	1	1	0.239	0.294	0.350	0.644	793
Jeff Mathis, MIA, C	77	221	21	43	68	28	10	0	5	22	10	67	2	1	0.195	0.229	0.308	0.537	801
Hector Sanchez, SF, C	44	124	11	34	48	24	8	0	2	18	4	29	0	0	0.274	0.297	0.387	0.684	808
Michael McKenry, PIT, C	51	143	14	33	57	19	9	0	5	17	15	42	0	0	0.231	0.304	0.399	0.702	809
-																			



# First Baseman

Player	G	AB	R	н	тв	1B	2B	3B	HR	RBI	BB	ко	SB	CS	BA	OBP	SLG	OPS	Roto Rank
Albert Pujols, LAA, 1B/DH	155	590	108	175	327	95	44	0	36	113	58	69	7	2	0.297	0.360	0.554	0.914	7
Buster Posey, SF, 1B/C	140	510	73	157	260	99	35	1	22	94	62	93	1	1	0.308	0.383	0.510	0.893	11
Joey Votto, CIN, 1B Carlos Santana, CLE, 1B/C/DH	155 145	560 520	105 79	178 139	317 243	98 84	50 30	1 1	29 24	108 84	98 98	127 108	7 3	5 4	0.318 0.267	0.419 0.383	0.566 0.467	0.986 0.851	13 19
Joe Mauer, MIN, 1B/C/DH	130	495	76	156	219	114	30	3	9	79	73	66	6	3	0.315	0.403	0.442		20
Prince Fielder, DET, 1B	160	565	93	170	313	98	36	1	35	106	86	94	1	0	0.301	0.393	0.554	0.947	23
Adrian Gonzalez, LAD, 1B	160	610 430	87 67	190	318 212	120 60	40 22	2 0	28 27	111 74	62 62	111 130	1 2	1 1	0.311	0.375 0.348	0.521	0.896	43 50
Mike Napoli, BOS, 1B/C Paul Goldschmidt, ARI, 1B	140 150	430 535	67 95	109 149	212	60 81	22 40	2	27 26	74 98	62 61	141	∠ 16	5	0.253 0.279	0.346	0.493 0.507	0.841 0.859	50 54
Allen Craig, STL, 1B/OF	145	560	90	171	297	103	39	0	29	106	44	102	2	1	0.305	0.356	0.530	0.886	55
Edwin Encarnacion, TOR, 1B/DH	155	565	87	153	290	88	29	0	36	100	67	94	10	3	0.271	0.348	0.513	0.861	57
Freddie Freeman, ATL, 1B Billy Butler, KC, 1B/DH	155 160	570 600	95 70	163 182	280 299	98 116	38 40	2 1	25 25	100 102	70 59	133 100	2 2	1 1	0.286 0.303	0.364 0.366	0.491 0.498	0.855 0.864	89 103
Anthony Rizzo, CHC, 1B	155	600	80	175	295	111	35	2	27	88	51	118	5	2	0.292	0.347	0.490		103
Mark Teixeira, NYY, 1B	125	470	72	118	224	67	23	1	27	88	60	90	1	1	0.251	0.336	0.477	0.812	107
Mark Trumbo, LAA, 1B/DH/OF	150	570	69	152	288	87	29	1	35	102	38	150	3	3	0.267	0.312		0.818	111
Chris Davis, BAL, 1B/DH/OF Eric Hosmer, KC, 1B	140 155	510 545	73 71	139 149	263 246	79 98	28 26	0 4	32 21	90 70	32 50	165 91	2 18	1 3	0.273 0.273	0.315 0.334	0.516	0.831 0.786	131 154
Ike Davis, NYM, 1B	155	510	74	138	259	77	30	2	29	90	67	128	0	0	0.273	0.355	0.508	0.863	182
Ryan Howard, PHI, 1B	150	560	76	133	253	75	26	2	30	104	67	193	0	0	0.237	0.319	0.452	0.771	202
Corey Hart, MIL, 1B/OF	110	410	68	110	205	61	25	2	22	62	34	102	5	2	0.268	0.324	0.500	0.824	206
Justin Morneau, MIN, 1B/DH Kendrys Morales, SEA, 1B/DH	145 145	550 520	71 67	155 152	258 260	100 95	30 31	2 1	23 25	90 81	59 32	100 95	0 0	0 0	0.282 0.292	0.351 0.333	0.469 0.500	0.820 0.833	215 216
Nick Swisher, CLE, 1B/DH/OF	150	535	80	140	241	83	35	0	22	88	84	134	1	2	0.252	0.362	0.300	0.812	231
Michael Cuddyer, COL, 1B/OF	140	510	78	133	242	70	38	4	21	80	54	102	6	3	0.261	0.332	0.475	0.806	233
Paul Konerko, CHW, 1B/DH	145	520	61	148	244	102	21	0	25	83	60	90	0	0	0.285	0.359	0.469	0.828	234
Kevin Youkilis, NYY, 1B/3B Adam LaRoche, WAS, 1B	140 150	460 560	84 70	119 147	213 257	71 88	24 33	2 1	22 25	81 86	65 65	105 144	0 1	0 0	0.259 0.263	0.350 0.339	0.463 0.459	0.814 0.798	236 246
Adam Dunn, CHW, 1B/DH	150	545	83	112	241	55	21	0	36	91	95	210	0	1	0.205	0.323	0.439		248
Yonder Alonso, SD, 1B	155	555	64	161	252	102	43	Ō	16	80	71	99	4	2	0.290	0.371	0.454	0.825	252
Michael Young, PHI, 1B/3B/DH	155	600	85	176	242	133	30	3	10	72	38	75	2	2	0.293	0.335	0.403	0.739	253
Mark Reynolds, CLE, 1B/3B/DH Brandon Moss, OAK, 1B/OF	150 135	515 440	82 70	111 115	231 221	54 63	25 25	1 0	31 27	84 74	79 42	191 126	3 2	3 2	0.216 0.261	0.320 0.326	0.449 0.502	0.768 0.828	254 277
Logan Morrison, MIA, 1B/OF	135	500	66	132	242	75	29	3	25	82	<del>4</del> 2 55	94	1	0	0.201	0.320	0.484		278
Todd Frazier, CIN, 1B/3B	150	500	63	126	239	65	33	4	24	82	46	125	5	2	0.252	0.315	0.478	0.793	283
Brandon Belt, SF, 1B	150	480	59	133	222	79	33	7	14	71	67	120	12	4	0.277	0.366	0.463	0.828	286
Matt Carpenter, STL, 1B/2B/3B/OF Chris Carter, HOU, 1B/DH/OF	140 125	440 400	67 63	122 92	196 189	77 46	28 20	5 1	12 25	72 68	51 58	83 133	2 3	1 2	0.277 0.230	0.352	0.445 0.472	0.798	297 301
Jeff Keppinger, CHW, 1B/2B/3B/DH	130	500	69	147	212	109	24	1	13	55	36	40	0	1	0.294	0.341	0.424	0.765	302
Adam Lind, TOR, 1B/DH	145	550	54	134	230	86	23	2	23	79	40	115	0	0	0.244		0.418	0.713	306
Chris Parmelee, MIN, 1B/OF	145	450	60	112	202	65	24	3	20	70	55	94	0	0	0.249	0.331	0.449	0.780	312
Mitch Moreland, TEX, 1B Brett Wallace, HOU, 1B	120 135	415 440	51 51	113 120	192 201	72 79	22 20	0 2	19 19	59 54	32 48	88 119	2 0	1 0	0.272 0.273	0.324	0.463	0.787 0.801	313 320
Lance Berkman, TEX, 1B/DH	100	324	50	90	158	55	18	1	16	53	61	66	2	3	0.278	0.392	0.488	0.880	323
Carlos Pena, HOU, 1B/DH	155	480	66	101	189	58	20	1	22	68	82	171	1	2	0.210	0.326	0.394	0.719	327
Garrett Jones, PIT, 1B/OF	140	405	50	102	189	54	28	1	19	61	41	90	0	0		0.321	0.467		330
Carlos Lee, MIA, 1B Ty Wigginton, STL, 1B/3B	115 136	460 432	45 52	129 105	184 175	97 68	20 20	1 1	11 16	55 55	32 42	35 94	2 3	1	0.280	0.327 0.310		0.727 0.715	337 341
Tyler Colvin, COL, 1B/OF	117		46	82	157	43	18	6	15	49	22	92	4	1		0.297		0.776	359
Todd Helton, COL, 1B	110	360	55	95	144	63	23	1	8	52	57	68	0	0	0.264			0.765	373
Jordan Pacheco, COL, 1B/3B	120	380	45 44	107	148	76	25	2 1	4	46	21	47	5 3	2 0		0.319		0.709	386
Gaby Sanchez, PIT, 1B James Loney, TB, 1B	110 140	360 440	44 41	93 121	150 167	59 91	22 22	0	11 8	46 48	52 29	85 55	3 2	2		0.352 0.320			390 396
Chris Johnson, ATL, 1B/3B	100		33	82	132	54	16	2	10	42	14	81	3	1		0.306			419
Justin Smoak, SEA, 1B	118		42	94	159	61	17	0	16	51	50	102	1	0		0.307		0.687	423
Sean Rodriguez, TB, 1B/2B/3B/OF/SS	120	339 330	45 33	78 83	124 130	50 56	18	2	8 9	36	29 12	86 20	10	3 3	0.230	0.291 0.278		0.657	427 451
Yuniesky Betancourt, PHI, 1B/2B/3B Lyle Overbay, BOS, 1B	120 100	330 300	33 36	оз 75	123	56 48	16 16	2 1	9 10	45 37	12 31	39 66	2 1	3 0		0.278			451
John Mayberry, PHI, 1B/OF	88	240	31	61	105	37	14	0	10	34	20	57	3	1		0.312		0.749	468
Juan Rivera, NYY, 1B/OF	120	300	33	78	119	55	14	0	9	36	20	40	1	1		0.306			476
Mike Olt, TEX, 1B	70	220	31	50 70	93 112	29 58	10	0	11	34 24	33 16	79 58	2	1		0.328	0.423	0.751	503 528
Greg Dobbs, MIA, 1B/3B/OF Daric Barton, OAK, 1B	114 91	298 302	26 38	79 76	113 110	58 52	14 18	1 2	6 4	34 28	16 57	58 60	2 3	1 1		0.303 0.370			528 539
Chris McGuiness, CLE, 1B	100	280	31	67	110	44	13	0	10	30	30	64	0	1		0.313			552
Nate Freiman, HOU, 1B/DH	80	220	24	58	95	38	11	1	8	26	18	47	1	1		0.319			562
Brent Lillibridge, CHC, 1B/2B/OF/SS	88	158	27 24	35 52	60 01	23 30	5 13	1	6	18	10 24	56 62	9	4 0	0.222 0.241	0.268 0.317		0.648	563 587
Eric Hinske, ARI, 1B Matt LaPorta, CLE, 1B	113 80	216 262	24 26	5∠ 61	91 100	30 39	13	1 1	8 8	31 33	24 23	62 62	0 0	0		0.317		0.738 0.676	587 594
Alex Gonzalez, MIL, 1B/3B/SS	80	210	23	50	83	31	12	0	7	26	20	86	1	1	0.238	0.304	0.395	0.700	629
Jeff Baker, TEX, 1B/OF	81	198	22	51	77	34	12	1	4	23	12	48	2	0	0.258	0.300	0.389	0.689	647



# Second Baseman

Player	G	AB	R	Н	ΤВ	1B	2B	3B	HR	RBI	BB	ко	SB	CS	BA	OBP	SLG	OPS	Roto Ran
Robinson Cano, NYY, 2B	160	630	107	197	342	115	49	3	30	95	43	94	4	3	0.313	0.357	0.543	0.899	8
Dustin Pedroia, BOS, 2B	155	605	98	180	284	115	44	3	18	89	73	73	22	7	0.298	0.373	0.469	0.843	14
an Kinsler, TEX, 2B	155	630	100	165	284	99	37	5	24	78	74	82	27	7	0.262	0.339	0.451	0.790	18
Jose Altuve, HOU, 2B	155	600	84	182	260	130	36	6	10	44	40	76	35	14	0.303	0.347	0.433	0.780	51
Ben Zobrist, TB, 2B/OF/SS	155	560	85	150	262	86	37	6	21	78	92	110	17	6	0.268	0.371	0.468	0.839	59
Jason Kipnis, CLE, 2B	155	600	82	162	249	115	24	6	17	70	65	118	26	6	0.270	0.341	0.415	0.756	63
Rickie Weeks, MIL, 2B	150	570	87	148	267	87	30	4	27	73	68	142	13	3	0.260	0.339	0.468	0.807	69
Brandon Phillips, CIN, 2B	150	600	88	164	251	113	32	2	17	81	43	81	13	4	0.273	0.322	0.418	0.740	78
Aaron Hill, ARI, 2B	150	570	85	150	251	92	35	3	20	77	48	81	12	5	0.263	0.320	0.440	0.761	91
Josh Rutledge, COL, 2B/SS	145	565	78	159	259	98	37	9	15	69	23	103	16	6	0.281	0.310	0.458	0.768	92
Neil Walker, PIT, 2B	155	585	78	165	257	108	38	3	16	85	56	117	5	4	0.282	0.345	0.439	0.784	106
Dan Uggla, ATL, 2B	160	590	89	136	244	80	30	0	26	94	81	179	2	2	0.231	0.323	0.414	0.737	115
Marco Scutaro, SF, 2B/SS	155	605	89	179	240	136	33	2	8	68	46	55	7	4	0.296	0.346	0.397	0.742	119
Chase Utley, PHI, 2B	125	465	74	125	205	82	23	3	17	69	62	68	14	2	0.269	0.355	0.441	0.796	120
Dustin Ackley, SEA, 2B	160	630	88	162	251	110	30	7	15	65	68	129	14	5	0.257	0.330	0.398	0.728	122
Daniel Murphy, NYM, 2B	155	575	71	175	247	122	42	3	8	73	41	74	8	4	0.304	0.351	0.430	0.780	136
Danny Espinosa, WAS, 2B/SS	160	585	77	137	235	81	34	2	20	64	54	177	21	7	0.234	0.299	0.402	0.701	148
Martin Prado, ARI, 2B/3B/OF	155	625	85	189	274	131	43	3	12	65	56	73	12	6	0.302	0.360	0.438	0.798	166
Howie Kendrick, LAA, 2B	150	565	65	160	234	113	31	5	11	70	30	111	14	8	0.283	0.319	0.414	0.733	170
Emilio Bonifacio, TOR, 2B/OF	125	490	66	137	178	107	21	7	2	28	53	100	42	8	0.280	0.350	0.363	0.713	255
Kelly Johnson, TB, 2B/DH/OF	140	500	68	118	197	76	22	3	17	59	58	152	12	4	0.236	0.315	0.394	0.709	258
Gordon Beckham, CHW, 2B	150	515	66	129	209	85	26	0	18	66	41	94	3	3	0.250	0.306	0.406	0.712	260
Jedd Gyorko, SD, 2B/3B	150	500	64	137	226	90	26	0	21	61	51	111	1	1	0.274	0.341	0.452	0.793	294
Matt Carpenter, STL, 1B/2B/3B/OF	140	440	67	122	196	77	28	5	12	72	51	83	2	1	0.277	0.352	0.445	0.798	297
Jeff Keppinger, CHW, 1B/2B/3B/DH	130	500	69	147	212	109	24	1	13	55	36	40	0	1	0.294	0.341	0.424		302
Omar Infante, DET, 2B	150	570	64	154	226	109	28	7	10	49	34	69	11	3	0.270	0.311	0.396	0.708	311
Darwin Barney, CHC, 2B	155	540	75	147	200	111	25	5	6	41	29	60	8	2	0.272	0.309	0.370	0.680	318
Jamey Carroll, MIN, 2B/3B/SS	145	480	68	138	164	116	19	2	1	42	57	69	8	3	0.287	0.363	0.342	0.705	329
Mark Ellis, LAD, 2B	120	465	68	121	172	87	25	1	8	37	42	76	7	2	0.260	0.321	0.370	0.691	340
Cliff Pennington, ARI, 2B/SS	130	440	52	107	155	76	21	3	7	40	38	88	17	6	0.243	0.303	0.352		350
Brian Roberts, BAL, 2B	100	365	55	99	151	64	26	1	8	33	43	64	10	3	0.271	0.348	0.414		351
Chris Nelson, COL, 2B/3B	110	370	48	105	154	73	23	1	8	46	25	83	4	2	0.284	0.329	0.416	0.745	360
Ryan Roberts, TB, 2B/3B	107	329	48	79	130	51	16	1	11	42	36	69	9	5	0.240	0.315	0.395	0.710	376
Logan Forsythe, SD, 2B	100	310	46	87	127	64	13	3	7	27	35	56	9	3	0.281	0.354	0.410	0.763	393
Donovan Solano, MIA, 2B	135	410	45	110	149	81	22	4	3	39	26	77	10	2	0.268	0.312	0.363	0.675	400
Sean Rodriguez, TB, 1B/2B/3B/OF/SS	120	339	45	78	124	50	18	2	8	36	29	86	10	3	0.230	0.291	0.366	0.657	427
Skip Schumaker, LAD, 2B/OF	120	372	46	102	132	80	17	2	3	36	32	55	2	2	0.274	0.332	0.355	0.687	441
Ryan Raburn, CLE, 2B/OF	100	321	40	79	131	48	20	1	10	41	20	86	1	1	0.246	0.290	0.408	0.698	444
Vaicer Izturis, TOR, 2B/3B/SS	94	317	38	83	112	60	20	ò	3	28	26	43	11	4	0.240	0.318	0.353	0.671	445
Yuniesky Betancourt, PHI, 1B/2B/3B	120	330	33	83	130	56	16	2	9	45	12	39	2	3		0.278	0.394	0.672	451
Tyler Greene, HOU, 2B/SS	130	450	23	104	178	63	24	1	16	17	45	136	18	6	0.231	0.301	0.396	0.697	452
Jerry Hairston, LAD, 2B/3B/OF	106	335	38	87	123	64	16	1	6	36	29	42	4	3	0.260	0.319	0.367		457
Jurickson Profar, TEX, 2B	75	255	35	66	103	44	13	3	6	31	29	46	7	3	0.259	0.335	0.404	0.738	458
Alexi Casilla, MIN, 2B	91	258	37	65	89	46	15	3	1	24	19	38	, 14	2	0.252	0.303	0.345	0.648	467
Brandon Inge, PIT, 2B/3B	110	362	36	81	129	40 53	17	2	9	24 49	34	100	2	2	0.232	0.303	0.345	0.647	483
Chris Getz, KC, 2B	85	264	32	67	79	57	8	2	0	20	20	30	15	4	0.224		0.299	0.606	403 504
			~ ~			-		1			~ ~		~	_					
Ryan Theriot, SF, 2B Stephen Lombardozzi, WAS, 2B/OF	110 105	300 315	36 33	81 92	98 122	67 71	12 15	3	1 3	23 21	20 16	36 37	8 3	5 2		0.316 0.326			507 516
•														2					
Brian Dozier, MIN, 2B/SS	110	360	34 26	88 51	126	63 26	17 0	3	5	34 25	27 10	70 68	5 12			0.297			520
Elliot Johnson, KC, 2B/SS	96	228	26	51	78	36	8	2	5	25	19	68 62	12	6		0.283			535 526
Daniel Descalso, STL, 2B/3B/SS	120	330	37	83	116	60	16	4	3	30	32	63 65	4	2		0.318			536
Robert Andino, SEA, 2B/SS	94	301	37	73	101	55	13	0	5	23	27	65	6	3		0.305			543
Brent Lillibridge, CHC, 1B/2B/OF/SS	88	158	27	35	60	23	5	1	6	18	10	56	9	4		0.268			563
Jemile Weeks, OAK, 2B	70	220	26	56	78	40	11	4	1	14	18	33	10	4		0.311			605
Josh Harrison, PIT, 2B/SS	84	222	28	56	81	39	11	4	2	16	6	30	6	2		0.272			633
Orlando Hudson, CHW, 2B/3B	55	190	26	46	63	35	7	2	2	18	20	37	6	2	0.242	0.314	0.332	0.646	652



# Third Baseman

Player	G	AB	R	Н	ΤВ	1B	2B	3B	HR	RBI	BB	КО	SB	CS	BA	OBP	SLG	OPS	Roto Rank
Miguel Cabrera, DET, 3B	160	600	110	203	365	119	45	0	39	133	79	95	3	2	0.338	0.415	0.608	1.024	2
Evan Longoria, TB, 3B/DH	150	560	91	161	294	92	36	2	31	108	76	122	5	2	0.287	0.373	0.525	0.898	33
David Wright, NYM, 3B	155	585	88	177	291	112	39	3	23	98	81	122	12	7	0.303	0.387	0.497	0.885	40
Adrian Beltre, TEX, 3B/DH	150	585	91	178	310	111	34	1	32	95	35	78	1	1	0.304	0.344	0.530	0.873	46
Chase Headley, SD, 3B	140	530	75	147	243	95	29	2	21	84	70	132	13	5	0.277		0.458	0.820	64
Hanley Ramirez, LAD, 3B/SS	110	450	57	115	194	72	24	2	17	64	47	94	14	6	0.256	0.326	0.431	0.757	72
Aramis Ramirez, MIL, 3B	145	555	85	162	287	94	39	1	28	100	44	79	4	1		0.344	0.517		76
Ryan Zimmerman, WAS, 3B	145	565	93	162	283	96	38	1	27	100	60	103	3	2	0.287	0.355	0.501	0.856	77
Will Middlebrooks, BOS, 3B	150	520	70	142	256	82	33	0	27	96	27	141	8	3	0.273	0.309	0.492		118
Pedro Alvarez, PIT, 3B	155	545	73	139	267	78	27	1	33	94	57	176	1	0	0.255	0.326	0.490	0.815	146
Pablo Sandoval, SF, 3B	145	520	65	159	271	98	34	3	24	82	45	76	1	2	0.306	0.361	0.521	0.882	147
David Freese, STL, 3B	145	505	70	151	249	100	27	1	23	85	57	120	2	2	0.299	0.370	0.493		155
Martin Prado, ARI, 2B/3B/OF	155	625	85	189	274	131	43	3	12	65	56	73	12	6	0.302	0.360	0.438	0.798	166
Brett Lawrie, TOR, 3B	145	570	70	160	257	106	30	5	19	71	41	104	15	7	0.281	0.329	0.451	0.780	168
Mike Moustakas, KC, 3B	155	590	77	153	265	94 06	32	1	26	82	40 52	111	6	3	0.259	0.306	0.449	0.756	201
Kyle Seager, SEA, 3B	155 140	555 460	64 84	150	244 213	96 71	34 24	0 2	20 22	76 81	52 65	99 105	12 0	6 0	0.270 0.259	0.333 0.350	0.440	0.772 0.814	232 236
Kevin Youkilis, NYY, 1B/3B	140	400 600	85	119 176	213	133	24 30	2	10	72	38	75	2	2	0.259	0.335	0.463 0.403	0.739	253
Michael Young, PHI, 1B/3B/DH Mark Reynolds, CLE, 1B/3B/DH	155	515	82	111	242	54	30 25	3	31	72 84	30 79	75 191	2 3	2 3	0.293	0.335	0.403	0.759	253 254
Trevor Plouffe. MIN. 3B	150	535	74	135	247	79	27	2	27	72	45	111	2	2	0.210	0.320	0.449		256
Todd Frazier, CIN, 1B/3B	150	500	63	126	239	65	33	4	24	82	43 46	125	2 5	2	0.252	0.310	0.402	0.793	283
Lonnie Chisenhall, CLE, 3B	150	480	65	134	219	90	22	3	19	68	30	89	4	2	0.279	0.322	0.456	0.778	289
Jedd Gyorko, SD, 2B/3B	150	500	64	137	226	90	26	0	21	61	51	111	1	1	0.273	0.341	0.452		203
Manny Machado, BAL, 3B	155	550	70	135	219	90	23	5	17	70	38	115	7	3	0.245	0.294	0.398	0.692	296
Matt Carpenter, STL, 1B/2B/3B/OF	140	440	67	122	196	77	28	5	12	72	51	83	2	1	0.277				297
Jeff Keppinger, CHW, 1B/2B/3B/DH	130	500	69	147	212	109	24	1	13	55	36	40	0	1	0.294	0.341	0.424	0.765	302
Josh Donaldson, OAK, 3B	140	470	62	116	194	70	30	0	16	64	45	104	7	3	0.247		0.413	0.725	310
Placido Polanco, MIA, 3B	135	560	71	159	200	128	25	2	4	53	33	47	1	0	0.284	0.324	0.357	0.681	324
Jamey Carroll, MIN, 2B/3B/SS	145	480	68	138	164	116	19	2	1	42	57	69	8	3	0.287	0.363	0.342	0.705	329
Ty Wigginton, STL, 1B/3B	136	432	52	105	175	68	20	1	16	55	42	94	3	1	0.243	0.310	0.405	0.715	341
Alberto Callaspo, LAA, 3B	130	430	53	117	165	87	21	0	9	50	51	51	3	2	0.272	0.349	0.384	0.733	347
Adeiny Hechavarria, MIA, 3B/SS	145	465	52	124	173	89	26	4	5	42	27	93	12	4	0.267	0.307	0.372	0.679	348
Alex Rodriguez, NYY, 3B/DH	80	315	48	82	133	57	12	0	13	45	39	75	5	2	0.260	0.342	0.422	0.764	354
Chris Nelson, COL, 2B/3B	110	370	48	105	154	73	23	1	8	46	25	83	4	2	0.284	0.329	0.416	0.745	360
Ryan Roberts, TB, 2B/3B	107	329	48	79	130	51	16	1	11	42	36	69	9	5	0.240	0.315	0.395	0.710	376
Jordan Pacheco, COL, 1B/3B	120	380	45	107	148	76	25	2	4	46	21	47	5	2			0.389	0.709	386
Juan Francisco, ATL, 3B	120	340	40	82	142	48	21	0	13	57	18	114	2	2	0.241	0.279	0.418	0.697	388
Wilson Betemit, BAL, 3B	94	313	39	87	142	55	20	1	11	43	33	94	1	1	0.278	0.347		0.800	402
Scott Sizemore, OAK, 3B	106	340	46	82	132	52	20	0	10	46	46	102	4	2	0.241	0.332	0.388	0.720	410
Luis Cruz, LAD, 3B/SS	125	410	40	113	164	78	27	0	8	46	20	51	1	1	0.276	0.309	0.400	0.709	411
Chris Johnson, ATL, 1B/3B	100	300 339	33 45	82 78	132	54 50	16 18	2	10 8	42 36	14 29	81 86	3	1 3	0.273 0.230	0.306 0.291	0.440 0.366	0.746	419 427
Sean Rodriguez, TB, 1B/2B/3B/OF/SS Matt Dominguez, HOU, 3B	120 120	339 430	45 41	109	124 164	50 77	20	2 1	0 11	30 39	29 32	86 66	10 0	0	0.250	0.291	0.380	0.657 0.687	427 443
Maicer Izturis, TOR, 2B/3B/SS	94	430 317	38	83	112	60	20 20	0	3	39 28	32 26	43	11	4	0.255	0.305	0.353	0.671	443 445
Yuniesky Betancourt, PHI, 1B/2B/3B	94 120	330	33	83	130	56	16	2	9	20 45	12	43 39	2	3	0.252	0.278	0.333	0.672	445
Danny Valencia, BAL, 3B	94	339	36	86	129	60	17	1	8	44	21	62	1	2	0.252			0.678	456
Jerry Hairston, LAD, 2B/3B/OF	106	335	38	87	123	64	16	1	6	36	29	42	4	3		0.319			457
lan Stewart, CHC, 3B	110		30	83	141	55	12	2	14	42	43	103	2	3		0.313			475
Brandon Inge, PIT, 2B/3B	110		36	81	129	53	17	2	9	49	34	100	2	2		0.290			483
Adam Kennedy, LAD, 3B	112		34	73	103	52	16	1	4	28	27	48	8	2		0.309			511
Greg Dobbs, MIA, 1B/3B/OF	114		26	79	113	58	14	1	6	34	16	58	2	1		0.303			528
Daniel Descalso, STL, 2B/3B/SS	120	330	37	83	116	60	16	4	3	30	32	63	4	2		0.318			536
Kevin Kouzmanoff, MIA, 3B	72	262	28	63	101	41	14	0	8	35	12	47	1	0		0.274			551
Ryan Wheeler, COL, 3B	55	160	24	46	74	30	9	2	5	27	13	33	1	2		0.341			561
Mike Aviles, CLE, 3B/SS	90	250	20	61	90	43	12	1	5	29	11	39	6	2		0.276			581
Pedro Ciriaco, BOS, 3B/SS	56	160	19	44	59	32	10	1	1	13	5	30	10	3		0.297			619
Juan Uribe, LAD, 3B	120	350	29	77	118	51	18	1	7	36	25	76	1	1	0.220	0.272	0.337	0.609	623
Alex Gonzalez, MIL, 1B/3B/SS	80	210	23	50	83	31	12	0	7	26	20	86	1	1		0.304			629
			~ .	4.0		~~	~	~	~	~ .							~	0 705	~~~
Eric Chavez, ARI, 3B Orlando Hudson, CHW, 2B/3B	68 55	183 190	21 26	48 46	75 63	33 35	9 7	0 2	6 2	24 18	17 20	41 37	0 6	0 2	0.262	0.325 0.314			637 652



# <u>Shortstop</u>

Player	G	AB	R	Н	ТВ	1B	2B	3B	HR	RBI	BB	КО	SB	CS	BA	OBP	SLG	OPS	Roto Rank
Troy Tulowitzki, COL, SS	150	570	92	172	311	100	37	3	32	102	63	81	8	3	0.302	0.371	0.546	0.917	9
Jose Reyes, TOR, SS	155	635	98	189	289	128	35	13	13	61	55	60	36	9	0.298	0.354	0.455	0.809	12
Starlin Castro, CHC, SS	160	640	76	196	292	139	33	9	15	80	36	94	27	12	0.306	0.343	0.456	0.799	24
Ian Desmond, WAS, SS	155	590	81	163	271	102	36	3	22	81	37	126	26	8	0.276	0.319	0.459	0.778	34
Jimmy Rollins, PHI, SS	150	600	91	158	253	106	29	3	20	59	58	75	26	7	0.263	0.328	0.422	0.750	58
Ben Zobrist, TB, 2B/OF/SS	155	560	85	150	262	86	37	6	21	78	92	110	17	6	0.268	0.371	0.468	0.839	59
Elvis Andrus, TEX, SS	160	630	88	184	248	138	33	8	5	65	56	84	26	11	0.292	0.350	0.394	0.744	68
Hanley Ramirez, LAD, 3B/SS	110	450	57	115	194	72	24	2	17	64	47	94	14	6	0.256	0.326	0.431	0.757	72
Josh Rutledge, COL, 2B/SS	145	565	78	159	259	98	37	9	15	69	23	103	16	6	0.281	0.310	0.458	0.768	92
Asdrubal Cabrera, CLE, SS	150	590	75	162	266	101	38	3	20	78	59	111	10	5	0.275	0.341	0.451	0.791	93
Marco Scutaro, SF, 2B/SS	155	605	89	179	240	136	33	2	8	68	46	55	7	4	0.296	0.346	0.397		119
Erick Aybar, LAA, SS	140	545	70	157	231	108	33	7	9	52	29	66	24	7	0.288	0.324	0.424	0.748	121
Alexei Ramirez, CHW, SS	155	600	71	164	235	121	28	2	13	68	24	80	15	6	0.273	0.301	0.392	0.693	137
Jean Segura, MIL, SS	150	500	65	133	170	109	15	5	4	44	42	83	39	13	0.266	0.323	0.340	0.663	138
Derek Jeter, NYY, DH/SS	150	640	93	185	248	144	29	2	10	52	50	94	8	4	0.289	0.341	0.388	0.728	139
Danny Espinosa, WAS, 2B/SS	160	585	77	137	235	81	34	2	20	64	54	177	21	7	0.234	0.299	0.402		148
Andreiton Simmons, ATL, SS	150	500	65	144	205	106	24	5	9	59	41	61	15	6	0.288	0.342	0.410	0.752	187
J.J. Hardy, BAL, SS	150	610	80	157	258	104	28	2	23	66	41	102	0	0	0.257	0.304		0.727	188
Everth Cabrera, SD, SS	125	435	53	109	147	81	21	4	3	28	51	112	48	6	0.251	0.329	0.338	0.667	223
Alcides Escobar, KC, SS	155	600	64	156	207	119	27	6 1	4	44	29	86 106	29	7	0.260	0.294	0.345	0.639	257
Hiroyuki Nakajima, OAK, SS	150	530	68	144	213	100	31	1	12	55	44	106	6	3	0.272	0.328	0.402	0.729	259
Yunel Escobar, TB, SS	145	540	69	147	204	110	26	2	9	54	56	62	7	3	0.272	0.341	0.378	0.718	261
Zack Cozart, CIN, SS	145	570	77 62	143 136	236 215	88 97	35 33	2 2	18 14	40 68	37 47	108	6 0	2 1	0.251	0.297 0.312	0.414	0.711	314 322
Jhonny Peralta, DET, SS	150	540				87 75	33 25	2 5				108	3	2	0.252		0.398 0.427	0.710	
Stephen Drew, BOS, SS	110	440 480	60 68	117 138	188 164	75 116	25 19	2	12 1	55 42	48 57	92 69	8	2	0.266 0.287	0.338 0.363	0.427	0.705	325 329
Jamey Carroll, MIN, 2B/3B/SS Adeiny Hechavarria, MIA, 3B/SS	145 145	460 465	52	124	173	89	26	4	5	42 42	27	93	。 12	3 4	0.267	0.303	0.342	0.705	329
Cliff Pennington, ARI, 2B/SS	130	440	52	107	155	76	20	3	7	40	38	88	17	6	0.207	0.303	0.372	0.656	350
Jed Lowrie, OAK, SS	110	380	51	97	170	59	20	1	17	46	47	70	1	1	0.255	0.337	0.447		353
Luis Cruz, LAD, 3B/SS	125	410	40	113	164	78	27	ò	8	46	20	51	1	1	0.235	0.309	0.400	0.709	411
Ruben Tejada, NYM, SS	140	550	63	151	188	117	32	1	1	31	57	96	3	2	0.275	0.343	0.342	0.684	415
Brendan Ryan, SEA, SS	130	430	49	104	138	79	19	3	3	38	33	86	12	4	0.242	0.296	0.321	0.617	421
Sean Rodriguez, TB, 1B/2B/3B/OF/SS	120	339	45	78	124	50	18	2	8	36	29	86	10	3	0.230	0.291	0.366	0.657	427
Willie Bloomquist, ARI, SS	87	287	41	81	107	62	14	3	2	22	15	45	12	8	0.282	0.318	0.373	0.691	432
Maicer Izturis, TOR, 2B/3B/SS	94	317	38	83	112	60	20	0	3	28	26	43	11	4	0.262	0.318	0.353	0.671	445
Clint Barmes, PIT, SS	140	470	45	111	170	74	26	0	11	47	41	94	0	1	0.236	0.297	0.362	0.659	446
Tyler Greene, HOU, 2B/SS	130	450	23	104	178	63	24	1	16	17	45	136	18	6	0.231	0.301	0.396	0.697	452
Brandon Crawford, SF, SS	150	460	47	108	155	75	25	2	6	47	39	98	2	2	0.235	0.295	0.337	0.632	466
Billy Hamilton, CIN, SS	40	110	21	29	40	21	5	3	0	11	11	27	25	6	0.264	0.331	0.364	0.694	471
Pedro Florimon, MIN, SS	120	420	51	97	132	72	18	4	3	35	46	135	6	4	0.231	0.307	0.314	0.621	487
Pete Kozma, STL, SS	120	360	41	81	116	60	13	2	6	37	32	64	4	1	0.225	0.288	0.322	0.610	519
Brian Dozier, MIN, 2B/SS	110	360	34	88	126	63	17	3	5	34	27	70	5	2	0.244	0.297	0.350	0.647	520
Elliot Johnson, KC, 2B/SS	96	228	26	51	78	36	8	2	5	25	19	68	12	6	0.224	0.283	0.342	0.626	535
Daniel Descalso, STL, 2B/3B/SS	120	330	37	83	116	60	16	4	3	30	32	63	4	2	0.252	0.318	0.352	0.669	536
Robert Andino, SEA, 2B/SS	94	301	37	73	101	55	13	0	5	23	27	65	6	3	0.243	0.305	0.336	0.640	543
Eduardo Nunez, NYY, SS	60	149	21	41	57	30	8	1	2	16	10	17	13	3	0.275	0.321	0.383	0.703	548
Brent Lillibridge, CHC, 1B/2B/OF/SS	88	158	27	35	60	23	5	1	6	18	10	56	9	4			0.380	0.648	563
Mike Aviles, CLE, 3B/SS	90	250	20	61	90	43	12	1	5	29	11	39	6	2	0.244		0.360	0.636	581
Dee Gordon, LAD, SS	50	160	20	43	53	35	6	2	0	10	10	26	14	4	0.269	0.312		0.643	597
Pedro Ciriaco, BOS, 3B/SS	56	160	19	44	59	32	10	1	1	13	5	30	10	3		0.297		0.666	619
Alex Gonzalez, MIL, 1B/3B/SS	80	210	23	50	83	31	12	0	7	26	20	86	1	1			0.395		629
Josh Harrison, PIT, 2B/SS Jayson Nix, NYY, 3B/SS	84 74	222	28	56 46	81 79	39	11	4	2	16	6 15	30 61	6	2			0.365		633
Jayson Nix, NYY, 38/55 Jonathan Herrera, COL, SS	74 80	215 243	24	46 63	78 78	28 53	11 7	0 1	7 2	23 16	15 23	61	4	2 2	0.214 0.259	0.265	0.363		653 654
	89 65	243 180	30 20			53 32				16 27		38 40	3 ⊿	2			0.321	0.644	
Wilson Valdez, SF, 2B/SS Ramon Santiago, DET, 2B/SS	65 102	269	20 29	44 66	62 88	32 52	8 9	2 2	2 3	27 23	16 22	40 44	4 1	1			0.344		656 671
Didi Gregorius, ARI, SS	65	269 230	29 23	66 59	00 81	52 44	9 10	2	3 2	23 23	22 14	44 38	1	2			0.327		692
John McDonald, PIT, SS	05 72	192	23 21	59 46	72	44 31	9	1	2 5	23 22	14	38 29	1	2			0.352		692 694
Jason Bartlett, SD, SS	50	180	23	40 44	58	33	9	1	1	15	17	29 35	5	2			0.375		709
Jose Iglesias, BOS, SS	50 50	175	21	46	56	39	5	1	1	12	9	29	4	2			0.322		731
							2	•	•		5	-0	•	-	0.200	0.200	0.020	0.010	



# <u>Outfielder</u>

<b>Player</b> Ryan Braun, MIL, OF	<b>G</b> 155	<b>AB</b> 600	<b>R</b> 106	<b>Н</b> 187	<b>TB</b> 345	<b>1B</b> 107	<b>2B</b> 40	<b>3B</b> 2	<b>HR</b> 38	<b>RBI</b> 109	<b>BB</b> 60	<b>ко</b> 120	<b>SB</b> 29	<b>CS</b> 6	<b>BA</b> 0.312	<b>OBP</b> 0.374	<b>SLG</b> 0.575	<b>OPS</b> 0.949	Roto Rank
Mike Trout, LAA, OF	160	620	121	189	335	114	35	9	31	72	70	148	45	7	0.305	0.374	0.540	0.949	3
Matt Kemp, LAD, OF	155	570	106	167	309	99	29	4	35	109	65	150	27	9	0.293	0.365	0.542	0.907	6
Giancarlo Stanton, MIA, OF	150	530	92	154	329	73	33	2	46	108	66	166	7	3	0.291	0.369	0.621	0.990	15
Josh Hamilton, LAA, OF	145	550	101	162	316	87	34	3	38	116	45	131	6	3	0.295	0.348	0.575	0.922	16
Carlos Gonzalez, COL, OF	140	550	94	165	294	98	33	6	28	95	57	120	22	6	0.300	0.366	0.535	0.900	22
Andrew McCutchen, PIT, OF	160 150	595 530	98 90	172 141	299 282	107 76	31 26	6 2	28 37	90 98	76 83	129 108	24 7	10 2	0.289 0.266	0.370 0.365	0.503 0.532	0.872	29 30
Jose Bautista, TOR, OF Yoenis Cespedes, OAK, DH/OF	145	530 530	90 81	161	202	101	20 29	4	27	90 96	63 50	108	, 19	2 5	0.200	0.365	0.532	0.897	30
Justin Upton, ATL, OF	155	580	110	165	285	102	32	5	26	82	73	132	17	7	0.284	0.364		0.856	39
Jay Bruce, CIN, OF	155	555	95	148	295	78	30	3	37	105	65	150	8	4	0.267	0.344	0.532		41
Bryce Harper, WAS, OF	155	585	108	166	292	98	36	6	26	69	67	127	22	6	0.284	0.357	0.499	0.857	42
Adam Jones, BAL, OF	160	640	98	182	312	114	35	4	29	85	34	128	15	6	0.284	0.320	0.487		44
Jacoby Ellsbury, BOS, OF	150	610	91	179	279	119	37	6	17	66	43	81	34	10	0.293	0.340	0.457	0.797	45
Allen Craig, STL, 1B/OF	145	560	90	171	297	103	39	0	29	106	44	102	2	1	0.305	0.356	0.530	0.886	55
Jason Heyward, ATL, OF	155	560	88	148	271	89 86	25	4	30	90 70	62	137	22	6	0.264	0.338	0.484	0.822	56
Ben Zobrist, TB, 2B/OF/SS Alex Gordon, KC, OF	155 160	560 640	85 98	150 191	262 312	86 117	37 48	6 5	21 21	78 81	92 77	110 145	17 13	6 6	0.268 0.298	0.371 0.374	0.468 0.487		59 73
Matt Holliday, STL, OF	155	600	90 94	178	301	109	40	2	26	100	77	130	3	2	0.290		0.407		73
Alex Rios, CHW, OF	155	600	85	172	276	114	33	4	21	82	30	88	21	6	0.287	0.321	0.460	0.781	75
Melky Cabrera, TOR, OF	155	640	94	197	298	136	37	8	16	69	49	89	18	7	0.308	0.357	0.466	0.823	81
Michael Bourn, CLE, OF	155	630	98	171	231	129	29	8	5	51	67	147	48	14	0.271	0.341	0.367		82
Ryan Doumit, MIN, C/DH/OF	130	485	60	132	214	83	32	1	16	69	35	97	0	0	0.272	0.321	0.441	0.762	87
Desmond Jennings, TB, OF	150	560	94	149	241	97	28	8	16	56	64	127	37	5	0.266	0.341		0.772	88
Shane Victorino, BOS, OF	150	580	78	152	245	96	33	9	14	64	58	82	43	7	0.262	0.329		0.752	90
Carlos Gomez, MIL, OF	150	465	84	119	213	74	19	3	23	54	26	108	35	6	0.256	0.295	0.458	0.753	98
Carl Crawford, LAD, OF	145	560	89	158	246	108	27	8	15	74	43	104	24	7	0.282	0.333	0.439	0.773	99
Shin-Soo Choo, CIN, OF	155	590 575	103 91	170 169	278 248	109 117	36 35	3 7	22 10	55 55	76 52	144 115	16 30	5	0.288 0.294	0.369 0.352	0.471	0.841 0.784	100 105
Alejandro De Aza, CHW, OF Ben Revere, PHI, OF	145 150	610	91 84	178	240 211	154	35 16	7	1	38	32 34	62	30 48	14 12	0.294	0.352	0.431 0.346	0.784	110
Mark Trumbo, LAA, 1B/DH/OF	150	570	69	152	288	87	29	1	35	102	38	150	3	3	0.267		0.505	0.818	111
Norichika Aoki, MIL, OF	155	545	85	159	235	106	39	5	9	54	42	55	33	7		0.342	0.431	0.774	112
Nick Markakis, BAL, OF	155	620	90	187	288	123	44	3	17	88	65	78	4	2	0.302	0.368	0.465	0.832	113
B.J. Upton, ATL, OF	150	550	80	129	228	77	27	3	22	76	68	157	32	8	0.235	0.319	0.415	0.733	114
Curtis Granderson, NYY, OF	130	470	87	115	232	62	19	4	30	88	59	147	8	3	0.245	0.329	0.494		129
Lorenzo Cain, KC, OF	150	540	76	157	246	109	24	7	17	62	43	112	22	4	0.291	0.343		0.799	130
Chris Davis, BAL, 1B/DH/OF	140	510	73	139	263	79	28	0	32	90	32	165	2	1	0.273	0.315		0.831	131
Nelson Cruz, TEX, OF	145 150	540 580	83 101	142 164	264 263	75 106	39 32	1 11	27 15	86 57	45 59	132 149	7 16	4 8	0.263 0.283	0.320 0.349	0.489 0.453	0.809 0.802	132 133
Austin Jackson, DET, OF Josh Willingham, MIN, DH/OF	140	500	78	127	203 251	67	32 28	0	32	100	59 68	149	1	2	0.263	0.349	0.455	0.802	133
Josh Reddick, OAK, OF	155	605	79	155	290	88	30	6	31	83	59	123	8	3	0.256	0.322	0.479	0.802	135
Ichiro Suzuki, NYY, OF	160	670	85	192	253	151	29	4	8	59	40	68	26	7	0.287	0.327	0.378	0.704	152
Angel Pagan, SF, OF	155	610	93	167	243	115	35	10	7	52	50	95	30	8	0.274		0.398	0.727	153
Martin Prado, ARI, 2B/3B/OF	155	625	85	189	274	131	43	3	12	65	56	73	12	6	0.302	0.360	0.438	0.798	166
Carlos Beltran, STL, OF	140	510	74	133	242	77	29	1	26	83	65	111	10	5	0.261	0.344	0.475	0.819	167
Michael Morse, SEA, OF	140	520	68	148	257	92	29	1	26	85	38	127	0	0	0.285		0.494		169
Brett Gardner, NYY, OF	150	480	85	129	176	98	20	6	5	35	58	87	42	10	0.269	0.348	0.367		183
Hunter Pence, SF, OF Dexter Fowler, COL, OF	160 150	610 500	85 85	160 140	265 239	104 86	29 25	5 13	22 16	90 63	51 73	139 132	4 14	2 6	0.262 0.280	0.319	0.434 0.478	0.754	184 185
Cameron Maybin, SD, OF	150	500 515	85 74	137	203	98	25 22	7	10	49	73 49	132	35	8	0.260	0.372	0.478		186
Andre Ethier, LAD, OF	145	525	75	148	248	93	32	1	22	86	-58	109	1	2		0.353			203
Michael Saunders, SEA, OF	150	555	78	137	246	77	34	3	23	67	51	154	18	5			0.443		204
Coco Crisp, OAK, DH/OF	110	425	63	113	172	77	22	5	9	46	39	59	40	5	0.266	0.328	0.405	0.732	205
Corey Hart, MIL, 1B/OF	110	410	68	110	205	61	25	2	22	62	34	102	5	2	0.268	0.324		0.824	206
Leonys Martin, TEX, OF	120	460	67	142	229	91	31	4	16	55	39	102	15	8	0.309		0.498	0.861	217
Starling Marte, PIT, OF	150	510	79	137	231	84	28	9	16	52	28	138	22	11	0.269		0.453		218
Torii Hunter, DET, OF	155	590	77	156	248	108	25	2	21	82	55	137	7	5	0.264	0.327	0.420	0.747	219
Juan Pierre, MIA, OF Jon Jay, STL, OF	145 150	565 540	74 79	166	195 215	144 125	16 27	5 4	1 6	36 53	35 44	38 84	37 21	12 9	0.294		0.345 0.398	0.680	220 221
Wil Myers, TB, OF	130	480	79		233	80	25	5	22	78	44 50	120	6	3		0.333			221
Nick Swisher, CLE, 1B/DH/OF	150	535	80	140	241	83	35	0	22	88	84	134	1	2		0.362		0.812	231
Michael Cuddyer, COL, 1B/OF	140	510	78	133	242	70	38	4	21	80	54	102	6	3	0.261		0.475		233
Dayan Viciedo, CHW, OF	155	525	69	139	242	91	20	1	27	84	34	109	0	1	0.265	0.309	0.461	0.770	235
Adam Eaton, ARI, OF	115	450	73	131	191	89	31	4	7	33	63	82	25	10	0.291		0.424	0.803	237
Peter Bourjos, LAA, OF	150	500	78	135	221	83	29	12	11	48	43	125	24	6	0.270		0.442		247
Jason Kubel, ARI, OF	145	520	69	138	245	83	28	2	25	84	56	133	0	1		0.337		0.808	249
Rajai Davis, TOR, OF	127	431	58	113	160	80	24	4	5	41	23	81	43	12		0.300		0.671	250
Justin Ruggiano, MIA, OF	135	420	55	115	197	67	31	0	17	63	43	124	20	12		0.341	0.469	0.810	251
Emilio Bonifacio, TOR, 2B/OF	125 140	490 500	66 68	137	178	107 76	21 22	7	2 17	28 50	53 58	100 152	42 12	8 1		0.350	0.363		255 258
Kelly Johnson, TB, 2B/DH/OF Brandon Moss, OAK, 1B/OF	140 135	500 440	68 70	118 115	197 221	76 63	22 25	3 0	17 27	59 74	58 42	152 126	12 2	4 2	0.236	0.315 0.326	0.394 0.502		258 277
	135	440 500	66		242	03 75	25 29	3	27	74 82	42 55	94	2	2		0.320			278
Logan Morrison MIA 18/OF			50	.02		10		0	20	<u> </u>	50	J-T		<u> </u>	J.207	0.001	0.404	0.021	210
Logan Morrison, MIA, 1B/OF Alfonso Soriano, CHC, OF	140	510	58	128	244	69	30	1	28	86	35	138	4	2	0.251	0.299	0.478	0.778	279



Player	G	AB	R	н	ТВ	1B	2B	3B	HR	RBI	BB	ко	SB	CS	BA	OBP	SLG	OPS	Roto Rank
Jayson Werth, WAS, OF	150	550	73	140	228	92	27	2	19	66	81	138	13	4	0.255	0.350	0.415	0.765	281
Ryan Ludwick, CIN, OF	135	475	60	127	225	76	27	1	23	89	46	110	0	0	0.267	0.332	0.474	0.806	282
David Murphy, TEX, OF	140	435	62	128	201	85	27	2	14	60	45	68	12	6	0.294	0.360	0.462	0.822	284
Drew Stubbs, CLE, OF	120	515	79	120	184	85	19	3	13	48	49	166	28	8	0.233	0.300	0.357	0.657	285
Delmon Young, PHI, DH/OF	143	539	62	150	234	101	31	1	17	83	24	93	2	2	0.278	0.309	0.434	0.743	287
Colby Rasmus, TOR, OF	145	545	78 59	127	235	73 54	24	6	24	80 70	57	136	4	2 1	0.233	0.306	0.431	0.737	288
Carlos Quentin, SD, OF Domonic Brown, PHI, OF	120 145	410 500	58 68	108 132	212 217	54 82	29 30	0 5	25 15	79 70	45 63	63 94	1 9	5	0.263 0.264	0.336 0.346	0.517 0.434		290 291
Jeff Francoeur, KC, OF	150	570	65	149	241	98	29	3	19	68	30	114	7	4	0.261	0.298	0.434	0.721	292
Michael Brantley, CLE, OF	145	520	62	152	216	106	35	4	7	56	48	58	13	6	0.292		0.415	0.767	293
Matt Joyce, TB, OF	135	440	65	110	198	63	25	3	19	68	58	110	6	2	0.250	0.337	0.450	0.787	295
Matt Carpenter, STL, 1B/2B/3B/OF	140	440	67	122	196	77	28	5	12	72	51	83	2	1	0.277	0.352	0.445	0.798	297
Lucas Duda, NYM, OF	145	480	61	124	215	73	30	2	19	77	60	126	1	0	0.258	0.341	0.448	0.789	298
Raul Ibanez, SEA, DH/OF	143	493	63	125	214	75	29	3	18	76	45	94	3	1	0.254		0.434		299
Cody Ross, ARI, OF Chris Cartor, HOLL 18/DH/OF	135 125	469 400	65 63	122 92	204 189	75 46	29 20	1 1	17 25	66 68	43 58	115 133	5 3	2 2	0.260 0.230	0.322 0.328	0.435 0.472	0.757	300 301
Chris Carter, HOU, 1B/DH/OF Vernon Wells, LAA, OF	123	400	58	92 109	202	40 62	20	2	22	61	29	68	6	2	0.230	0.320	0.472	0.800	303
Will Venable, SD, OF	140	400	59	101	166	63	21	7	10	43	35	95	22	5	0.253	0.313	0.400	0.728	304
Travis Snider, PIT, OF	135	480	60	119	204	69	32	1	17	66	52	130	7	3	0.248	0.321	0.425	0.746	305
Justin Maxwell, HOU, OF	130	420	60	89	164	52	17	2	18	66	56	150	14	7	0.212	0.305	0.390	0.695	307
Chris Young, OAK, OF	135	440	61	105	190	55	32	1	17	56	50	105	12	5	0.239	0.316	0.432		308
Andy Dirks, DET, OF	120	410	67	119	188	78	25	4	12	47	28	67	4	2	0.290	0.336	0.459	0.794	309
Chris Parmelee, MIN, 1B/OF	145	450	60	112	202	65 77	24	3	20	70	55	94	0	0	0.249	0.331	0.449	0.780	312
Brennan Boesch, DET, OF Seth Smith, OAK, DH/OF	127 135	454 406	59 59	117 105	187 185	77 60	24 25	2 5	14 15	58 54	34 44	95 86	6 5	2 2	0.258 0.259	0.309 0.331	0.412 0.456	0.721	315 316
Aaron Hicks, MIN, OF	120	400	56	105	168	64	28	8	6	38	47	93	20	8	0.255		0.430	0.762	317
Jonny Gomes, BOS, DH/OF	135	450	64	102	177	59	26	2	15	66	45	150	6	3	0.227	0.297	0.393	0.690	319
Nate Schierholtz, CHC, OF	135	430	56	117	179	78	26	3	10	56	36	72	6	3	0.272		0.416	0.745	321
Andres Torres, SF, OF	128	410	60	100	162	59	28	5	8	39	50	104	19	6	0.244	0.326	0.395	0.721	326
Garrett Jones, PIT, 1B/OF	140	405	50	102	189	54	28	1	19	61	41	90	0	0	0.252	0.321	0.467		330
David DeJesus, CHC, OF	145	510	71	136	197	96	27	5	8	48	52	93	3	3	0.267	0.335	0.386	0.721	331
Nate McLouth, BAL, OF	120 120	370 440	56 51	92 110	150 173	60 71	18 26	2 2	12 11	34 49	43 28	73 92	15 10	4 3	0.249 0.250	0.327 0.295	0.405 0.393	0.732 0.688	332 338
Franklin Gutierrez, SEA, OF Tyler Colvin, COL, 1B/OF	117	328	46	82	157	43	18	6	15	49	20	92 92	4	1	0.250		0.393	0.000	359
Gerardo Parra, ARI, OF	136	398	48	110	158	79	20	5	6	37	33	78	10	3	0.276		0.397	0.729	363
Roger Bernadina, WAS, OF	118	317	39	82	124	58	14	2	8	33	28	70	16	3	0.259	0.319	0.391	0.710	372
Chris Denorfia, SD, OF	113	313	45	88	131	62	16	3	7	30	27	51	11	5	0.281	0.338	0.419	0.757	375
Nolan Reimold, BAL, DH/OF	100	300	40	74	134	44	14	2	14	46	28	64	6	2	0.247	0.311	0.447		380
Darin Mastroianni, MIN, OF	100	305	45	78	111	55	16	4	3	24	41	61	22	6	0.256	0.344	0.364		382
Jose Tabata, PIT, OF Darin Ruf, PHI, OF	99 90	357 270	52 38	98 73	136 131	71 41	20 19	3 0	4 13	24 42	32 33	59 60	14 1	9 1	0.275 0.270	0.334 0.350	0.381 0.485	0.715 0.835	383 405
Brett Jackson, CHC, OF	100	300	40	67	126	35	17	3	12	32	37	111	14	5	0.223	0.309	0.400	0.729	407
Jesus Guzman, SD, OF	98	267	32	74	119	45	20	2	7	46	26	57	6	2	0.277	0.341	0.446	0.787	409
Avisail Garcia, DET, OF	80	300	38	86	124	64	12	4	6	29	14	55	8	4	0.287	0.318	0.413	0.732	418
Chris Heisey, CIN, OF	112	276	40	71	120	46	12	2	11	34	18	72	4	2	0.257		0.435	0.738	426
Sean Rodriguez, TB, 1B/2B/3B/OF/SS	120 106	339	45 35	78 63	124 115	50 36	18 14	2 1	8 12	36 39	29 20	86 62	10 5	3 1	0.230	0.291	0.366	0.657	427 438
Scott Hairston, CHC, OF Skip Schumaker, LAD, 2B/OF	120	268 372	46	102	132	80	17	2	3	36	32	55	2	2	0.235 0.274		0.429 0.355	0.717 0.687	430
Ryan Raburn, CLE, 2B/OF	100	321	40	79	131	48	20	1	10	41	20	86	1	1	0.246		0.408	0.698	444
Collin Cowgill, NYM, OF	90	270	36	68	95	49	14	2	3	26	29	64	14	6	0.252	0.324		0.676	448
Jerry Hairston, LAD, 2B/3B/OF	106	335	38	87	123	64	16	1	6	36	29	42	4	3		0.319			457
Eric Thames, SEA, OF	90	316	42	78	134	46	18	4	10	31	19	88	2	1		0.290			462
Tony Campana, ARI, OF John Mayberry, PHI, 1B/OF	92 88	158 240	25 31	40 61	44 105	36 37	4 14	0 0	0 10	6 34	10 20	36 57	27 3	2 1		0.298 0.312	0.278	0.576 0.749	464 468
Eric Young, COL, OF	75	181	32	48	60	40	5	2	1	11	20 19	34	19	4		0.335		0.666	408
Juan Rivera, NYY, 1B/OF	120	300	33	78	119	55	14	0	9	36	20	40	1	1		0.306			476
Kirk Nieuwenhuis, NYM, OF	91	282	40	71	106	51	12	1	7	28	25	98	4	4		0.313		0.689	481
Shelley Duncan, TB, DH/OF	81	228	29	52	97	29	12	0	11	38	24	64	1	1	0.228		0.425	0.727	508
J.D. Martinez, HOU, OF	90	240	25	67	105	45	13	2	7	36	21	56	0	0	0.279		0.438	0.775	510
Jason Bay, SEA, OF	80	230	30	58	91	40	10	1	7	30	29	61	4	1		0.336			514
Stephen Lombardozzi, WAS, 2B/OF Tyler Moore, WAS, OF	105 75	315 156	33 20	92 41	122 80	71 22	15 9	3 0	3 10	21 29	16 14	37 46	3 3	2 0		0.326 0.324	0.387		516 525
Greg Dobbs, MIA, 1B/3B/OF	114	298	26	79	113	58	14	1	6	34	16	40 58	2	1		0.303			528
Gregor Blanco, SF, OF	75	210	29	55	75	42	8	3	2	16	27	51	12	3		0.346			530
Ronnier Mustelier, NYY, OF	90	240	26	66	98	47	12	1	6	24	16	35	4	2	0.275	0.320	0.408		532
Rick Ankiel, HOU, OF	88	250	31	59	96	37	14	1	7	25	22	75	5	2		0.298	0.384		553
Casper Wells, SEA, OF	75	198	29	48	84	29	10	1	8	27	17	57	2	1		0.302			554
Jordan Schafer, ATL, OF Brent Lillibridge, CHC, 1B/2B/OF/SS	63 88	205 158	29 27	47 35	64 60	36 23	7 5	2 1	2 6	12 18	21 10	59 56	16 9	4 4		0.301 0.268	0.312 0.380		555 563
Reed Johnson, ATL, OF	00 111	239	27 29	35 69	60 98	23 48	5 16	2	о З	21	8	58	9 2	4 2	0.222		0.380		563 564
Endy Chavez, KC, OF	74	207	26	55	79	41	8	2	4	20	8	27	6	4		0.293	0.382		567
Laynce Nix, PHI, OF	97	201	22	53	91	32	12	1	8	26	17	54	1	1	0.264	0.321	0.453		572
Chris Coghlan, MIA, OF	65	240	34	57	85	38	14	1	4	20	21	48	6	4		0.299			573
Craig Gentry, TEX, OF	69	135	20	39	50	31	6	1	1	14	8	26	11	2	0.289	0.329	0.370		577
Jackie Bradley, BOS, OF	70	200	26	50 71	78 05	32	12	2	4	22	23	44	6 1	3 ₁		0.327			578 570
Ryan Sweeney, BOS, OF	84	257	32	71	95	51	17	2	1	26	23	44	1	1	0.276	0.336	0.370	0.705	579



Player	G	AB	R	н	тв	1B	2B	3B	HR	RBI	BB	КО	SB	CS	BA	OBP	SLG	OPS	Roto Rank
Ryan Kalish, BOS, OF	60	155	24	40	66	23	12	1	4	20	13	36	6	3	0.258	0.315	0.426	0.741	583
Austin Kearns, MIA, OF	88	233	31	58	86	41	11	1	5	24	29	69	2	2	0.249	0.332	0.369	0.701	584
Melky Mesa, NYY, OF	60	170	22	40	68	25	8	1	6	16	15	48	9	3	0.235	0.297	0.400	0.697	586
Matt Diaz, NYY, OF	100	250	26	64	93	44	15	1	4	29	22	53	2	1	0.256	0.316	0.372	0.688	588
Jarrod Dyson, KC, OF	49	131	24	31	39	25	4	2	0	6	14	29	17	2	0.237	0.310	0.298	0.608	589



# Designated Hitter

Player	G	AB	R	Н	ТВ	1B	2B	3B	HR	RBI	BB	КО	SB	CS	BA	OBP	SLG	OPS	Roto Rai
Albert Pujols, LAA, 1B/DH	155	590	108	175	327	95	44	0	36	113	58	69	7	2	0.297	0.360	0.554	0.914	7
Carlos Santana, CLE, 1B/C/DH	145	520	79	139	243	84	30	1	24	84	98	108	3	4	0.267	0.383	0.467	0.851	19
loe Mauer, MIN, 1B/C/DH	130	495	76	156	219	114	30	3	9	79	73	66	6	3	0.315	0.403	0.442	0.846	20
David Ortiz, BOS, DH	130	470	77	133	247	73	33	0	27	90	68	81	0	0	0.283	0.374	0.526	0.899	27
Evan Longoria, TB, 3B/DH	150	560	91	161	294	92	36	2	31	108	76	122	5	2	0.287	0.373	0.525	0.898	33
oenis Cespedes, OAK, DH/OF	145	530	81	161	279	101	29	4	27	96	50	106	19	5	0.304	0.364	0.526	0.890	38
Adrian Beltre, TEX, 3B/DH	150	585	91	178	310	111	34	1	32	95	35	78	1	1	0.304	0.344	0.530	0.873	46
Edwin Encarnacion, TOR, 1B/DH	155	565	87	153	290	88	29	0	36	100	67	94	10	3	0.271	0.348	0.513	0.861	57
/ictor Martinez, DET, DH	150	560	72	171	268	114	37	0	20	99	49	59	1	0	0.305	0.361	0.479	0.840	61
Jesus Montero, SEA, C/DH	145	540	55	147	228	104	24	0	19	71	40	104	0	0	0.272	0.322	0.422	0.745	80
Ryan Doumit, MIN, C/DH/OF	130	485	60	132	214	83	32	1	16	69	35	97	0	0	0.272	0.321	0.441	0.762	87
Billy Butler, KC, 1B/DH	160	600	70	182	299	116	40	1	25	102	59	100	2	1	0.303	0.366	0.498	0.864	103
Mark Trumbo, LAA, 1B/DH/OF	150	570	69	152	288	87	29	1	35	102	38	150	3	3	0.267	0.312	0.505	0.818	111
Chris Davis, BAL, 1B/DH/OF	140	510	73	139	263	79	28	0	32	90	32	165	2	1	0.273	0.315	0.516	0.831	131
losh Willingham, MIN, DH/OF	140	500	78	127	251	67	28	0	32	100	68	143	1	2	0.254	0.343	0.502	0.845	134
Derek Jeter, NYY, DH/SS	150	640	93	185	248	144	29	2	10	52	50	94	8	4	0.289	0.341	0.388	0.728	139
Coco Crisp, OAK, DH/OF	110	425	63	113	172	77	22	5	9	46	39	59	40	5	0.266	0.328	0.405	0.732	205
ustin Morneau, MIN, 1B/DH	145	550	71	155	258	100	30	2	23	90	59	100	0	0	0.282	0.351	0.469	0.820	215
Kendrys Morales, SEA, 1B/DH	145	520	67	152	260	95	31	1	25	81	32	95	0	0	0.292	0.333	0.500	0.833	216
ohn Jaso, OAK, C/DH	115	330	46	85	133	55	20	2	8	45	52	47	3	1	0.258	0.359	0.403	0.762	230
Nick Swisher, CLE, 1B/DH/OF	150	535	80	140	241	83	35	0	22	88	84	134	1	2	0.262	0.362	0.450	0.812	231
Paul Konerko, CHW, 1B/DH	145	520	61	148	244	102	21	Õ	25	83	60	90	0	0	0.285	0.359	0.469	0.828	234
Adam Dunn, CHW, 1B/DH	150	545	83	112	241	55	21	õ	36	91	95	210	Õ	1	0.206	0.323	0.442	0.766	248
Aichael Young, PHI, 1B/3B/DH	155	600	85	176	242	133	30	3	10	72	38	75	2	2	0.293		0.403	0.739	253
Aark Reynolds, CLE, 1B/3B/DH	150	515	82	111	231	54	25	1	31	84	79	191	3	3	0.216	0.320	0.449	0.768	254
Kelly Johnson, TB, 2B/DH/OF	140	500	68	118	197	76	22	3	17	59	58	152	12	4	0.236		0.394	0.700	254
Delmon Young, PHI, DH/OF	143	539	62	150	234	101	31	1	17	83	24	93	2	2	0.230	0.309	0.334	0.743	230
Raul Ibanez, SEA, DH/OF	143	493	63	125	214	75	29	3	18	76	45	94	3	1	0.270		0.434	0.743	299
Chris Carter, HOU, 1B/DH/OF	125	400	63	92	189	46	20	1	25	68	<del>5</del> 8	133	3	2	0.234	0.310	0.434	0.800	301
Jeff Keppinger, CHW, 1B/2B/3B/DH	130	400 500	69	92 147	212	109	20	1	13	55	36	40	0	1	0.230	0.328	0.472	0.765	301
	145	550	54	134	230	86	24	2	23	79	40	115	0	0	0.294	0.295	0.424	0.703	302
Adam Lind, TOR, 1B/DH			-					2 5						2					
Seth Smith, OAK, DH/OF	135	406	59	105	185	60	25		15	54	44	86	5		0.259	0.331	0.456	0.787	316
Jonny Gomes, BOS, DH/OF	135	450	64	102	177	59	26	2	15	66	45	150	6	3	0.227	0.297		0.690	319
Lance Berkman, TEX, 1B/DH	100	324	50	90	158	55	18	1	16	53	61	66	2	3	0.278	0.392	0.488	0.880	323
Carlos Pena, HOU, 1B/DH	155	480	66	101	189	58	20	1	22	68	82	171	1	2	0.210	0.326	0.394	0.719	327
uke Scott, TB, DH	97	323	43	83	157	44	21	1	17	50	35	77	3	0	0.257	0.330	0.486	0.816	345
Alex Rodriguez, NYY, 3B/DH	80	315	48	82	133	57	12	0	13	45	39	75	5	2	0.260		0.422	0.764	354
Nolan Reimold, BAL, DH/OF	100	300	40	74	134	44	14	2	14	46	28	64	6	2	0.247	0.311	0.447	0.758	380
ravis Hafner, NYY, DH	93	313	37	84	142	53	17	1	13	47	40	73	1	0	0.268	0.351	0.454	0.805	394
im Thome, BAL, DH	86	239	32	64	127	34	13	1	16	45	43	78	0	0	0.268	0.379	0.531	0.911	403
helley Duncan, TB, DH/OF	81	228	29	52	97	29	12	0	11	38	24	64	1	1	0.228	0.302	0.425	0.727	508
late Freiman, HOU, 1B/DH	80	220	24	58	95	38	11	1	8	26	18	47	1	1	0.264	0.319	0.432	0.751	562
Ben Francisco, CLE, DH/OF	90	207	21	51	80	33	12	1	5	26	20	42	4	2	0.246	0.313	0.386	0.699	609
ack Cust, HOU, DH	60	191	23	47	73	31	11	0	5	25	37	71	1	1	0.246	0.368	0.382	0.751	651
ason Giambi, CLE, 1B/DH	70	132	15	32	59	19	6	0	7	25	24	39	1	0	0.242	0.359	0.447	0.806	664
Daniel Nava, BOS, DH/OF	49	143	20	34	52	20	12	0	2	20	19	36	1	0	0.238	0.327		0.691	754
Steve Pearce, BAL, DH/OF	42	94	9	22	34	15	4	1	2	14	11	23	0	1		0.314		0.676	915
Vily Mo Pena, SEA, DH	20	56	8	12	26	6	2	0	4	8	2	20	0	0	0.214	0.241		0.706	936
Nilly Aybar, TB, DH	33	90	7	20	30	14	4	0	2	14	10	20	0	0	0.222	0.300	0.333	0.633	958
Nick Johnson, BAL, DH	0	0	0	0	0	0	0	0	0	0	0	0	0	0	0.000	0.000	0.000	0.000	1409
/anny Ramirez, OAK, DH	0	0	0	0	0	0	0	0	0	0	0	0	0	0	0.000	0.000		0.000	1409
Jorge Posada, NYY, DH	0	0	0	0	0	0	0	0	0	0	0	0	0	0	0.000	0.000		0.000	1409
Vladimir Guerrero, TOR, DH	0	0	0	0	0	0	0	0	0	0	0	0	0	0	0.000	0.000		0.000	1409
		13	1	2	3	1	1	Õ	Õ	Õ	Õ	4	Õ	Õ		0.154		0.385	



# **Starting Pitcher**

Player	W	L	ERA	APP	GS	QS	CG	SO	GF	HD	S	BS	INN	HA	ER	HRA	BBI	К	WHIP	Roto Rank
Clayton Kershaw, LAD, SP	19	7 7	2.426	33	33	25	3	2	0	0 0	0 0	0 0	230	180	62 72	15	59	238	1.039	4
Justin Verlander, DET, SP David Price, TB, SP	19 18	7	2.700 2.760	33 33	33 33	24 26	5 3	1 1	0 0	0	0	0	240 225	195 190	72 69	21 18	64 60	237 225	1.079 1.111	5 10
Stephen Strasburg, WAS, SP	17	8	2.925	32	32	22	2	1	Ő	Õ	0	Ő	200	162	65	18	56	240	1.090	17
Cole Hamels, PHI, SP	17	9	2.920	33	33	24	3	1	0	0	0	0	225	196	73	25	50	220	1.093	21
Cliff Lee, PHI, SP	15	9	3.013	32	32	23	4	1	0	0	0	0	230	210	77	23	33	215	1.056	25
CC Sabathia, NYY, SP Felix Hernandez, SEA, SP	18 15	7 10	3.217 3.217	33 33	33 33	24 24	2 5	1 3	0 0	0 0	0 0	0 0	235 235	218 200	84 84	21 18	52 63	222 225	1.149 1.119	26 35
Zack Greinke, LAD, SP	16	7	3.396	33	33	24	2	0	0	0	0	0	233	183	83	20	54	215	1.077	36
Matt Cain, SF, SP	15	9	2.864	33	33	23	3	2	0	0	0	0	220	181	70	20	54	188	1.068	37
Jered Weaver, LAA, SP	17	7	2.972	33	33	24	3	2	0	0	0	0	215	178	71	22	55	172	1.084	47
Adam Wainwright, STL, SP	18	9	2.930	33	33	23	4	2	0	0	0	0	215	198	70	17	57	191	1.186	48
R.A. Dickey, TOR, SP Chris Sale, CHW, SP	16 16	9 9	3.191 3.117	33 32	33 32	24 22	3 2	2 1	0 0	0 0	0 0	0 0	220 205	189 180	78 71	22 23	56 59	200 210	1.114 1.166	49 52
Madison Bumgarner, SF, SP	16	9	3.129	33	33	22	2	2	0	0	0	0	203	190	73	19	51	201	1.148	53
James Shields, KC, SP	16	10	3.404	33	33	22	3	1	0	0	0	0	230	215	87	23	56	220	1.178	60
Yovani Gallardo, MIL, SP	18	8	3.337	33	33	24	2	1	0	0	0	0	205	181	76	25	73	210	1.239	65
Gio Gonzalez, WAS, SP	18 17	9 8	3.249	33 33	33 33	22 22	3 1	1 0	0 0	0 0	0 0	0 0	205 195	176 180	74 74	16 22	80 65	207 223	1.249 1.256	66 67
Max Scherzer, DET, SP Yu Darvish, TEX, SP	15	。 10	3.415 3.557	33 32	33 32	22	1	0	0	0	0	0	210	171	83	19	89	223	1.238	70
Johnny Cueto, CIN, SP	16	8	2.930	33	33	23	3	1	õ	Ő	0	õ	215	203	70	17	57	165	1.200	83
Mat Latos, CIN, SP	15	10	3.557	33	33	21	2	1	0	0	0	0	210	182	83	23	63	191	1.167	94
lan Kennedy, ARI, SP	16	10	3.723	33	33	21	1	1	0	0	0	0	220	214	91	27	51	200	1.204	95
Roy Halladay, PHI, SP Kris Medlen, ATL, PP/SP	14 15	11 8	3.404 3.050	32 30	32 30	21 22	3 3	1 2	0 0	0 0	0 0	0 0	230 180	216 168	87 61	23 16	56 34	189 152	1.183 1.122	96 97
Kris Medlen, ATL, RP/SP Jake Peavy, CHW, SP	13	8 9	3.050	30 32	30 32	22 21	3 2	2 1	0	0	0	0	220	199	61 86	29	34 54	152	1.122	97 101
Josh Johnson, TOR, SP	13	9	3.240	32	32	22	1	0 0	Õ	õ	õ	õ	200	173	72	13	62	178	1.175	108
Jeff Samardzija, CHC, SP	11	10	3.556	32	32	21	2	1	0	0	0	0	205	182	81	23	62	203	1.190	123
Jordan Zimmermann, WAS, SP	13	9	3.458	32	32	20	0	0	0	0	0	0	190	172	73	19	44	158	1.137	124
C.J. Wilson, LAA, SP Dan Haren, WAS, SP	16 14	8 12	3.643 3.600	34 33	34 33	21 21	2 2	0 1	0 0	0 0	0 0	0 0	210 210	189 204	85 84	19 26	84 51	184 163	1.300 1.214	140 141
Hiroki Kuroda, NYY, SP	14	12	3.433	33	33	21	1	0	0	0	0	0	210	204	82	20 24	53	158	1.233	141
Mike Fiers, MIL, SP	8	8	3.733	30	20	12	Ö	õ	Õ	õ	õ	õ	135	121	56	16	39	138	1.185	151
Matt Moore, TB, SP	13	11	3.454	32	32	20	1	0	0	0	0	0	185	160	71	19	76	179	1.276	157
Brandon Morrow, TOR, SP	13	9	3.505	31	31	20	2	1	0	0	0	0	190	171	74	21	70	173	1.268	158
Doug Fister, DET, SP Shaun Marcum, NYM, SP	13 12	10 9	3.600 3.600	32 31	32 31	21 20	2 0	0 0	0 0	0 0	0 0	0 0	210 190	216 174	84 76	19 23	42 51	163 160	1.229 1.184	159 160
Mike Minor, ATL, SP	13	10	3.923	32	32	19	1	0	0	0	0	0	195	184	85	26	56	162	1.231	161
Matt Garza, CHC, SP	10	9	3.494	27	27	18	2	1	0	0	0	0	170	157	66	21	53	162	1.235	162
Homer Bailey, CIN, SP	13	12	3.814	33	33	20	2	0	0	0	0	0	210	210	89	26	49	175	1.233	171
Jonathon Niese, NYM, SP	12	10 9	3.555	32	32	21	1	0	0	0	0	0	200	189	79 65	20	56	167	1.225	172
Alexi Ogando, TEX, RP/SP Wade Miley, ARI, SP	13 14	9 12	3.441 3.645	30 32	30 32	18 20	1 1	1 0	0 0	0 0	0 0	0 0	170 200	154 198	65 81	21 20	42 49	132 151	1.153 1.235	173 174
Anibal Sanchez, DET, SP	12	11	3.554	32	32	20	2	1	Ő	Ő	0	õ	195	190	77	20	54	171	1.251	175
Phil Hughes, NYY, SP	12	9	3.960	29	29	17	2	1	0	0	0	0	175	165	77	23	47	144	1.211	176
Lance Lynn, STL, SP	13	11	3.695	32	32	19	0	0	0	0	0	0	190	172	78	19	72	179	1.284	189
Marco Estrada, MIL, SP	11	9	3.795	30 33	30 33	18	0 1	0	0	0	0 0	0 0	185	174 209	78	25	49 33	181	1.205	190
Tommy Milone, OAK, SP A.J. Griffin, OAK, SP	13 12	11 9	3.600 3.600	30 30	33 30	19 18	1	0 0	0 0	0 0	0	0	200 175	209 168	80 70	22 19	35 35	149 146	1.210 1.160	191 192
Brett Anderson, OAK, SP	13	8	3.240	28	28	20	1	1	Ő	Ő	0	õ	175	171	63	14	41	132	1.211	193
Andy Pettitte, NYY, SP	13	9	3.553	31	31	19	0	0	0	0	0	0	190	177	75	19	59	154	1.242	194
Clay Buchholz, BOS, SP	14	11	3.512	32	32	20	2	1	0	0	0	0	205	202	80	23	57	146	1.263	195
Wei-Yin Chen, BAL, SP Jaime Garcia, STL, SP	14 12	10 8	3.870 3.405	33 30	33 30	20 19	1 2	0 1	0 0	0 0	0 0	0 0	200 185	196 188	86 70	27 12	51 43	156 152	1.235 1.249	196 207
Hisashi Iwakuma, SEA, RP/SP	13	10	3.503	31	31	19	0	0	0	0	0	0	185	174	72	16	43 58	148	1.249	208
Vance Worley, MIN, SP	12	10	3.550	30	30	18	1	0	0	0	0	0	180	169	71	18	56	158	1.250	209
A.J. Burnett, PIT, SP	12	12	3.820	32	32	19	1	0	0	0	0	0	205	195	87	23	71	184	1.298	210
Ryan Dempster, BOS, SP	13	11	3.785	32	32	20	0	0	0	0	0	0	195	186	82	22	65	167	1.287	211
Alex Cobb, TB, SP Trevor Cahill, ARI, SP	11 12	10 14	3.649 3.686	30 33	30 33	18 19	1 1	1 1	0 0	0 0	0 0	0 0	185 210	174 197	75 86	16 19	49 72	156 170	1.205 1.281	212 213
Kyle Lohse, MIL, SP	12	12	3.863	33	33	19	0	ò	0	0	0	Ő	205	207	88	25	43	132	1.220	213
Ryan Vogelsong, SF, SP	13	10	3.600	32	32	20	0	0	0	0	0	0	195	185	78	17	65	152	1.282	224
Jason Hammel, BAL, SP	12	9	3.653	29	29	20	2	1	0	0	0	0	170	155	69	15	57	155	1.247	225
Chad Billingsley, LAD, SP	12	10	3.739	32	32	19	1	0	0	0	0	0	195	186	81	15	67	173	1.297	226
Jeremy Hellickson, TB, SP Jon Lester, BOS, SP	12 13	10 13	3.405 3.732	32 33	32 33	19 18	1 2	0 0	0 0	0 0	0 0	0 0	185 205	168 202	70 85	21 23	60 73	134 173	1.232 1.341	227 228
Gavin Floyd, CHW, SP	12	11	3.915	32	32	19	1	0	0	0	0	0	203	202 194	87	23 24	62	167	1.280	238
Paul Maholm, ATL, SP	14	10	3.785	32	32	21	1	1	Õ	Õ	Ő	Õ	195	191	82	17	59	139	1.282	239
Brandon McCarthy, ARI, SP	12	10	3.551	29	29	18	2	0	0	0	0	0	185	190	73	16	37	130	1.227	240
James McDonald, PIT, SP	12	11	3.950	31	31	18 17	1	1	0	0	0	0	180	169	79 75	22 19	60	164 154	1.272	241
Dillon Gee, NYM, SP Tim Hudson, ATL, SP	10 14	10 11	3.750 3.729	30 33	30 33	17 21	1 1	0 0	0 0	0 0	0 0	0 0	180 210	170 199	75 87	18 16	48 58	154 112	1.211 1.224	242 262
Jarrod Parker, OAK, SP	12	12	3.870	32	32	18	1	0	0	0	0	0	200	188	86	18	73	167	1.305	263
Tim Lincecum, SF, SP	12	13	4.038	32	32	18	1	0	0	0	0	0	185	169	83	19	84	193	1.368	264



Player	W	L	ERA	APP	GS	QS	CG	SO	GF	HD	S	BS	INN	HA	ER	HRA	BBI	К	WHIP	Roto Rank
Wandy Rodriguez, PIT, SP	13	12	3.688	33	33	19	0	0	0	0	0	0	205	208	84	20	62	148	1.317	265
Matt Harrison, TEX, SP	12	12	3.729	32	32	19	2	1	0	0	0	0	210	210	87	21	56	138	1.267	266
Derek Holland, TEX, SP	10	11	3.932	31	31	17	2	1	0	0	0	0	190	180	83	23	59	163	1.258	267
Tommy Hanson, LAA, SP Bronson Arroyo, CIN, SP	11 13	12 11	4.011 3.915	30 32	30 32	18 19	0 1	0 1	0 0	0 0	0 0	0 0	175 200	160 205	78 87	21 27	66 42	165 116	1.291 1.235	268 269
Hyun-Jin Ryu, LAD, SP	12	11	3.789	31	31	18	Ö	0	0	Ő	0	Ő	190	186	80	19	65	152	1.321	328
Juan Nicasio, COL, SP	11	10	3.938	30	30	17	Ō	Ō	Ō	0	0	0	160	153	70	20	53	151	1.288	333
Ted Lilly, LAD, SP	10	9	3.927	27	27	17	0	0	0	0	0	0	165	147	72	20	46	126	1.170	334
Mark Buehrle, TOR, SP	14	11	3.977	33	33	20	1	0	0	0	0	0	215	232	95	22	45	122	1.288	335
Bartolo Colon, OAK, SP Edwin Jackson, CHC, SP	12 11	10 12	3.695 4.061	31 32	31 32	17 19	0 1	0 0	0 0	0 0	0 0	0 0	190 195	203 190	78 88	21 20	32 63	108 156	1.237 1.297	336 339
Josh Beckett, LAD, SP	10	10	3.989	30	30	17	1	0	0	0	0	0	185	181	82	20	53	148	1.265	342
Jason Vargas, LAA, SP	12	13	4.029	33	33	18	2	1	Ō	0	0	0	210	211	94	28	56	133	1.271	343
Chris Tillman, BAL, SP	11	11	3.950	31	31	17	0	0	0	0	0	0	180	175	79	22	58	142	1.294	344
Jeff Niemann, TB, SP	9	8	3.780	25	25	14	0	0	0	0	0	0	150	136	63	15	43	127	1.193	346
Andrew Cashner, SD, RP/SP Roy Oswalt, TEX, SP	10 9	9 9	3.658 3.490	26 24	26 21	15 13	0 1	0 1	0 1	0 0	0 0	0 0	155 137	142 131	63 53	16 13	62 33	140 115	1.316 1.200	349 352
Shelby Miller, STL, RP/SP	9	9	3.825	24	27	15	0	0	0	0	0	0	160	148	68	18	62	155	1.312	355
Dan Straily, OAK, SP	9	11	4.024	28	28	14	Ő	Õ	Õ	Õ	Õ	Õ	170	150	76	21	62	147	1.247	356
Chris Capuano, LAD, SP	10	12	4.121	32	32	18	0	0	0	0	0	0	190	192	87	25	51	152	1.279	357
Ivan Nova, NYY, SP	11	10	4.150	30	30	17	1	0	0	0	0	0	180	178	83	22	60	154	1.322	358
Matt Harvey, NYM, SP Zach McAllister, CLE, SP	8 10	10 11	3.950 4.114	30 31	30 31	18 16	0 0	0 0	0 0	0 0	0 0	0 0	180 175	165 171	79 80	18 23	74 49	174 138	1.328 1.257	361 362
Jorge De La Rosa, COL, SP	11	10	3.918	32	32	18	0	0	0	0	0	0	170	159	74	19	72	145	1.359	364
Bud Norris, HOU, SP	9	14	4.311	32	32	17	Õ	Õ	Õ	Õ	Õ	Õ	190	184	91	23	70	184	1.337	365
Ervin Santana, KC, SP	10	12	4.050	32	32	18	2	1	0	0	0	0	200	194	90	27	67	151	1.305	366
Patrick Corbin, ARI, SP	10	11	3.938	27	27	15	0	0	0	0	0	0	160	158	70	20	44	126	1.262	367
John Danks, CHW, SP Scott Diamond, MIN, SP	11 11	12 11	4.005 3.780	31 32	31 32	18 19	1 1	0 0	0 0	0 0	0 0	0 0	200 200	203 209	89 84	22 20	64 44	144 109	1.335 1.265	368 369
Tim Stauffer, SD, SP	11	10	3.812	28	28	16	0	0	0	0	0	0	170	168	72	17	51	115	1.288	370
Clayton Richard, SD, SP	13	12	3.935	33	33	20	1	1	Õ	Õ	Õ	Õ	215	229	94	22	57	117	1.330	371
Ross Detwiler, WAS, SP	11	10	3.754	31	31	17	0	0	0	0	0	0	175	178	73	16	51	117	1.309	374
Drew Smyly, DET, RP/SP	9	9	3.881	28	28	16	0	0	0	0	0	0	160	151	69	18	57	140	1.300	377
Felix Doubront, BOS, SP Mike Leake, CIN, SP	10 11	12 13	4.300 4.026	32 32	32 32	18 18	0 1	0 0	0 0	0 0	0 0	0 0	180 190	172 200	86 85	22 25	74 46	172 127	1.367 1.295	379 381
Scott Baker, CHC, SP	9	12	4.423	29	29	14	1	0	0	0	0	0	175	168	86	25	40	146	1.235	384
Wade Davis, KC, RP/SP	11	11	4.121	30	30	17	0	0	Ō	0	Ō	0	190	186	87	21	74	150	1.368	385
Lucas Harrell, HOU, SP	10	12	3.969	32	32	17	0	0	0	0	0	0	195	188	86	15	76	145	1.354	387
Josh Collmenter, ARI, RP/SP	8	6	3.531	30	18	9	0	0	5	0	0	0	122	114	48	15	25	90	1.136	392
Miguel Gonzalez, BAL, SP Erik Bedard, HOU, SP	9 9	12 12	4.150 4.077	30 31	30 31	18 16	0 0	0 0	0 0	0 0	0 0	0 0	180 170	167 155	83 77	24 19	64 77	138 155	1.283 1.365	397 398
Travis Wood, CHC, SP	9	12	4.400	31	31	17	õ	ŏ	õ	Ő	Ő	õ	180	167	88	24	60	140	1.261	404
Trevor Bauer, CLE, SP	8	11	4.077	27	27	14	0	0	0	0	0	0	170	154	77	21	81	166	1.382	406
Justin Masterson, CLE, SP	12	13	4.410	33	33	20	1	0	0	0	0	0	200	206	98	16	76	156	1.410	408
Anthony Bass, SD, RP/SP Jacob Turner, MIA, SP	10 9	11 11	4.114 4.011	30 30	30 30	16 17	0 0	0 0	0 0	0 0	0 0	0 0	175 175	173 181	80 78	19 18	64 45	136 121	1.354 1.291	413 414
Wily Peralta, MIL, SP	10	11	4.166	30	30	16	0	0	0	0	0	0	175	161	81	18	45 86	152	1.411	414
Ricky Nolasco, MIA, SP	11	13	4.320	32	32	18	2	1	Õ	Õ	Õ	Õ	200	222	96	20	47	136	1.345	417
Philip Humber, HOU, RP/SP	9	12	4.200	30	30	16	0	0	0	0	0	0	180	184	84	22	54	134	1.322	422
Scott Feldman, CHC, SP	9	13	4.217	30	30	15	0	0	0	0	0	0	175	181	82	19	49	130	1.314	425
Jake Westbrook, STL, SP Kyle Kendrick, PHI, RP/SP	12 10	13 11	3.989 4.063	32 29	32 29	17 15	1 1	0 0	0 0	0 0	0 0	0 0	185 175	194 184	82 79	14 19	62 49	107 113	1.384 1.331	429 431
Joe Blanton, LAA, SP	8	11	4.622	30	30	15	Ö	Ő	0	Ő	0	Ő	185	198	95	25	41	152	1.292	433
Jose Quintana, CHW, SP	10	12	4.038	31	31	17	0	0	0	0	0	0	185	195	83	21	56	119	1.357	434
Henderson Alvarez, MIA, SP	10	13	4.061	32	32	15	2	1	0	0	0	0	195	210	88	22	46	108	1.313	435
Edinson Volquez, SD, SP Francisco Liriano, PIT, SP	10 8	12 11	4.300 4.394	32 28	32 28	17 14	0 0	0 0	0 0	0 0	0 0	0 0	180	168 155	86 83	18 19	100 85	168 166	1.489 1.412	436 439
Jhoulys Chacin, COL, SP	10	11	4.050	32	32	17	0	0	0	0	0	0	170 160	157	72	18	68	116	1.406	439
Ubaldo Jimenez, CLE, SP	10	14	4.431	33	33	16	Õ	Õ	Õ	Õ	0	Õ	195	189	96	22	95	162	1.456	449
Jeremy Guthrie, KC, SP	10	13	4.258	32	32	16	1	0	0	0	0	0	205	216	97	27	59	118	1.341	453
Joe Saunders, SEA, SP	10	12	4.405	31	31	16	1	0	0	0	0	0	190	200	93	23	51	112	1.321	459
David Phelps, NYY, RP/SP Barry Zito, SF, SP	7 12	5 12	3.845 4.378	30 32	15 32	8 17	0 0	0 0	0 0	3 0	0 0	0 0	110 185	106 190	47 90	13 21	34 76	94 119	1.273 1.438	461 469
Rick Porcello, DET, SP	11	12	4.378	31	31	17	0	0	0	0	0	0	180	208	90 86	16	44	112	1.400	409
Aaron Harang, LAD, SP	9	11	4.050	30	30	16	0	0	0	0	0	0	180	183	81	18	74	128	1.428	474
John Lackey, BOS, SP	9	12	4.476	30	30	16	0	0	0	0	0	0	185	194	92	21	58	130	1.362	477
Jordan Lyles, HOU, SP	8	12	4.500	31	31	15	0	0	0	0	0	0	180	194	90	22	48	134	1.344	479
Luis Mendoza, KC, SP Chris Narveson, MIL, SP	11 8	12 12	4.350 4.364	32 30	32 30	17 15	0 0	0 0	0 0	0 0	0 0	0 0	180 165	193 165	87 80	16 20	60 64	108 130	1.406 1.388	485 486
Nate Eovaldi, MIA, SP	8	12	4.129	30	30	16	0	0	0	0	0	0	170	174	78	15	64	123	1.400	489
Michael Pineda, NYY, SP	6	5	3.918	15	15	8	0	0	0	0	0	0	85	72	37	11	28	79	1.177	491
Jake Arrieta, BAL, SP	6	8	4.148	20	20	11	0	0	0	0	0	0	115	109	53	14	40	104	1.296	497
Freddy Garcia, SD, RP/SP	10	7 7	4.402	28 25	23	13	0	0	4	0 0	0 0	0 0	137	145	67 46	19	42	91 92	1.365	499 500
Joe Kelly, STL, RP/SP Brad Peacock, HOU, SP	8 7	7 11	3.764 4.388	35 28	14 28	8 14	0 0	0 0	0 0	0	0	0	110 160	112 144	46 78	9 18	39 80	83 137	1.373 1.400	500 505
Jeff Francis, COL, SP	9	11	4.219	30	30	14	0	0	0	0	0	0	160	189	75	20	34	105	1.394	509



Player	W	L	ERA	APP	GS	QS	CG	SO	GF	HD	S	BS	INN	HA	ER	HRA	BBI	Κ	WHIP	Roto Rank
Kyle Gibson, MIN, SP	5	4	3.706	15	15	8	0	0	0	0	0	0	85	75	35	8	27	79	1.200	515
Blake Beavan, SEA, SP	9	13	4.524	31	31	15	0	0	0	0	0	0	185	202	93	27	31	86	1.260	518
Franklin Morales, BOS, RP/SP	6	5	3.918	40	8	4	0	0	0	11	0	0	85	76	37	11	31	80	1.259	522
Jeff Karstens, PIT, SP	6	9	4.032	27	20	10	0	0	0	0	0	0	125	129	56	17	24	78	1.224	523
Kevin Correia, MIN, SP	9	12	4.378	31	31	15	0	0	0	0	0	0	185	203	90	23	47	99	1.351	537
Colby Lewis, TEX, SP	5	5	3.918	14	14	8	0	0	0	0	0	0	85	77	37	12	23	73	1.177	540
Carlos Zambrano, MIA, RP/SP	9	8	4.235	32	21	12	0	0	2	2	0	0	136	132	64	12	67	104	1.463	541
Brandon Beachy, ATL, SP	5	4	3.712	14	14	8	0	0	0	0	0	0	80	68	33	8	27	69	1.188	544
Zach Britton, BAL, SP	7	7	3.991	20	20	12	0	0	0	0	0	0	115	113	51	10	49	96	1.409	545
Brandon Maurer, SEA, SP	7	9	4.239	26	26	12	0	0	0	0	0	0	155	153	73	17	67	121	1.419	546
Tyler Skaggs, ARI, SP	6	6	4.029	18	18	10	0	0	0	0	0	0	105	101	47	12	31	75	1.257	549
Carlos Villanueva, CHC, RP/SP	5 9	4 12	4.168 4.600	40 32	10 32	5 15	0 0	0 0	6 0	5 0	0 0	1 0	95 180	88 200	44 92	14 22	33 50	86 110	1.274 1.389	557 558
Liam Hendriks, MIN, SP Jonathan Sanchez, PIT, SP	9 6	8	4.800	32 23	32 22	7	0	0	0	0	0	0	120	200	92 57	22 14	50 72	117	1.446	559
Jair Jurrjens, BAL, SP	7	9	4.207	23 24	24	13	0	0	0	0	0	0	150	156	69	14	48	90	1.360	565
Ricky Romero, TOR, SP	8	10	4.380	24	24 26	12	0	0	0	0	0	0	150	150	73	17	40 68	113	1.453	566
Garrett Richards, LAA, RP/SP	8	11	4.447	30	30	15	Ő	Ő	0	Ő	0	0	170	170	84	17	76	123	1.447	568
John Lannan, PHI, SP	10	10	4.473	28	28	14	Ő	Ő	0	Ő	0	0	165	170	82	16	64	92	1.418	570
J.A. Happ, TOR, SP	6	6	3.960	25	10	5	õ	õ	õ	õ	ŏ	ŏ	75	70	33	9	30	71	1.333	571
Erasmo Ramirez, SEA, SP	5	5	3.800	15	15	8	Õ	õ	õ	õ	õ	õ	90	94	38	10	20	68	1.267	574
David Huff, CLE, SP	6	8	4.333	21	21	10	Õ	Õ	Õ	Õ	Õ	Õ	135	142	65	16	36	88	1.319	585
Eric Stults, SD, SP	8	10	4.333	38	20	9	õ	õ	õ	õ	ŏ	õ	135	144	65	15	42	78	1.378	595
Cory Luebke, SD, SP	4	4	3.600	13	13	7	0	0	0	0	0	0	70	65	28	8	19	58	1.200	602
Carlos Carrasco, CLE, SP	6	7	4.114	20	18	9	0	0	0	0	0	0	105	109	48	10	35	77	1.371	606
Jerome Williams, LAA, RP/SP	5	6	3.927	40	12	6	0	0	0	0	0	0	110	115	48	12	31	73	1.327	611
Zack Wheeler, NYM, SP	5	5	3.960	13	13	7	0	0	0	0	0	0	75	67	33	8	31	65	1.307	614
Tyler Cloyd, PHI, SP	4	4	3.938	13	13	7	0	0	0	0	0	0	80	81	35	10	18	63	1.238	625
Tommy Hunter, BAL, RP/SP	8	5	4.604	25	18	8	0	0	2	0	0	1	115	129	59	22	25	63	1.335	630
Dallas Braden, OAK, SP	4	5	3.455	11	11	6	2	1	0	0	0	0	70	66	27	6	16	43	1.166	631
Jon Garland, SEA, SP	5	6	3.614	14	14	9	0	0	0	0	0	0	85	77	34	9	36	55	1.335	641
Christian Friedrich, COL, SP	4	8	4.410	20	20	8	0	0	0	0	0	0	100	98	49	13	31	83	1.290	642
Gerrit Cole, PIT, SP	4	6	4.050	14	14	8	0	0	0	0	0	0	80	73	36	7	30	68	1.288	650
Daniel Bard, BOS, SP	3	3	3.436	55	0	0	0	0	8	12	0	0	55	46	21	4	21	54	1.218	661
Cole De Vries, MIN, SP	5	7	4.300	15	15	8	0	0	0	0	0	0	90	92	43	11	22	57	1.267	665
Jeff Locke, PIT, SP	4	6	4.129	15	15	7	0	0	0	0	0	0	85	80	39	8	33	71	1.329	670
Daniel Hudson, ARI, SP	4	3	3.877	11	11	6	0	0	0	0	0	0	65	64	28	7	17	51	1.246	674
Julio Teheran, ATL, SP	5 4	6 3	4.341 4.015	15 50	15 0	8 0	0 0	0 0	0 1	0 5	0 0	0 0	85 65	83 61	41 29	9 9	30 22	64 56	1.329 1.277	678 680
Brett Cecil, TOR, RP/SP Chris Archer, TB, SP	4	4	3.986	12	12	6	0	0	0	0	0	0	70	61	29 31	9 7	34	64	1.357	683
Drew Pomeranz, COL, SP	6	9	4.680	25	25	11	0	0	0	0	0	0	125	127	65	17	56	103	1.464	686
Travis Blackley, OAK, RP/SP	5	8	4.500	45	12	6	õ	õ	Ő	õ	0	Ő	110	114	55	10	34	76	1.345	691
Brian Duensing, MIN, RP/SP	5	9	4.275	45	15	7	õ	õ	õ	õ	ŏ	õ	120	133	57	12	33	77	1.383	697
Wade LeBlanc, MIA, RP/SP	5	8	4.224	22	16	8	Ō	Ō	Ō	0	Ō	Ō	98	104	46	13	33	68	1.398	704
Mark Rogers, MIL, SP	3	5	4.162	14	14	7	Ō	Ō	Ō	0	Ō	Ō	80	72	37	10	37	76	1.363	705
Jason Marguis, SD, SP	7	11	4.500	25	25	13	0	0	0	0	0	0	150	171	75	17	50	92	1.473	715
Luke Hochevar, KC, SP	4	4	4.292	55	0	0	0	0	4	7	0	0	65	63	31	7	22	54	1.308	721
Drew Hutchison, TOR, SP	5	3	4.602	11	11	4	0	0	0	0	0	0	59	59	30	8	20	49	1.347	735
Jake Odorizzi, TB, SP	4	6	4.235	15	15	8	0	0	0	0	0	0	85	77	40	10	37	59	1.341	736
Joel Pineiro, BAL, SP	6	5	4.440	17	16	9	1	0	1	0	0	0	99	112	49	10	24	51	1.369	742
Roberto Hernandez, TB, SP	7	11	4.564	26	26	14	0	0	0	0	0	0	140	155	71	16	47	76	1.443	748
Bruce Chen, KC, SP	3	5	4.050	50	0	0	0	0	4	5	0	0	60	58	27	7	19	47	1.283	760
Danny Duffy, KC, SP	4	6	4.725	14	14	6	0	0	0	0	0	0	80	73	42	9	40	73	1.413	763
Chris Young, WAS, SP	2	3	3.396	9	9	5	0	0	0	0	0	0	53	47	20	7	19	39	1.245	778
Daisuke Matsuzaka, CLE, SP	4	6	4.447	25	12	5	0	0	0	0	0	0	85	83	42	9	38	67	1.423	779
Danny Hultzen, SEA, SP	3	4	4.418	10	10	4	0	0	0	0	0	0	55	44	27	7	30	54	1.345	787
Martin Perez, TEX, SP	5	7	4.600	25	15	7	0	0	0	0	0	0	90 72	91	46	8	38	62	1.433	795
Kevin Slowey, MIA, SP	4	5 ⊿	5.023	15 10	12	4	0	0	0	0	0	0	72 55	83 40	40 26	10 6	11 24	50	1.312	831
Felipe Paulino, KC, SP Chris Volstad, COL, SP	2 7	4 11	4.255 5.137	10 27	10 27	5 12	0	0	0	0 0	0 0	0 0	55 151	49 170	26 86	6 10	24 51	50 93	1.327 1.467	841 846
Randall Delgado, ARI, SP	2	11 5	3.938	27 12	27 12	4	1 0	0 0	0 0	0	0	0	151 64	170 59	86 28	19 6	51 28	93 47	1.359	846 857
Carlos Silva, BOS, SP	2 3	2	3.930 4.301	7	7	4	0	0	0	0	0	0	04 38	39 40	20 18	4	20 8	47 27	1.274	864
Carl Pavano, MIN, SP	3	4	4.200	10	10	4 5	0	0	0	0	0	0	60	40 67	28	7	10	30	1.283	865
Brian Matusz, BAL, RP/SP	2	4	4.200	45	0	0	0	0	0	5	0	0	55	52	20 25	7	24	30 47	1.382	869
Brad Lincoln, TOR, RP/SP	3	3	4.739	25	7	4	0	0	3	3	0	0	63	67	33	9	18	47	1.356	876
Jamie Moyer, BAL, SP	4	5	5.073	10	, 10	4	1	õ	0	0	0	Ő	55	59	31	10	13	33	1.309	883
······································	•	-		. •		•	•	•	-	-	-	-								



# **Relief Pitcher**

Player Craig Kimbrel, ATL, RP	<b>W</b> 3	L 2	<b>ERA</b> 1.661	<b>APP</b> 65	<b>GS</b> 0	<b>QS</b> 0	<b>CG</b> 0	<b>SO</b> 0	<b>GF</b> 56	<b>HD</b> 0	<b>S</b> 43	<b>BS</b> 4	<b>INN</b> 65	<b>HA</b> 38	<b>ER</b> 12	HRA 3	<b>BBI</b> 17	<b>К</b> 113	<b>WHIP</b> 0.846	Roto Rank 31
Jonathan Papelbon, PHI, RP	4	3	2.609	69	Ő	Ő	Ő	Ő	64	0	40	4	69	57	20	7	18	87	1.087	71
Jason Motte, STL, RP	4	3	2.714	62	0	0	0	0	56	0	35	5	63	48	19	6	17	70	1.032	84
Kris Medlen, ATL, RP/SP	15	8	3.050	30	30	22	3	2	0	0	0	0	180	168	61	16	34	152	1.122	97
Fernando Rodney, TB, RP	3	3	2.500	73	0	0	0	0	66	0	39	4	72	54	20	4	19	70	1.014	102
Tom Wilhelmsen, SEA, RP Glen Perkins, MIN, RP	3 4	3 4	2.875 2.779	72 68	0 0	0 0	0 0	0 0	64 59	0 0	39 34	4 6	72 68	57 56	23 21	6 7	26 17	74 72	1.153 1.073	116 125
Rafael Soriano, WAS, RP	2	2	2.396	58	0	0	0	0	59	1	41	4	56	41	15	5	17	54	1.030	125
Joe Nathan, TEX, RP	3	2	2.714	65	Õ	Õ	Õ	Õ	58	0	35	3	63	50	19	6	15	71	1.032	127
Sergio Romo, SF, RP	4	2	2.089	61	0	0	0	0	48	4	30	3	56	42	13	4	11	65	0.946	142
John Axford, MIL, RP	2	4	3.000	73	0	0	0	0	64	0	38	5	72	60	24	7	33	93	1.292	143
Mariano Rivera, NYY, RP	2	3	2.361	62	0	0	0	0	54	0	39	4	61	49	16	5	16	54	1.066	144
Greg Holland, KC, RP Aroldis Chapman, CIN, RP	3 5	4 3	3.046 2.250	64 68	0 0	0 0	0 0	0 0	56 54	0 0	34 41	5 4	65 68	47 42	22 17	4 5	30 31	85 100	1.185 1.073	150 156
Jim Johnson, BAL, RP	3	3	2.250	68	0	0	0	0	54 59	0	39	4 5	67	42 59	21	4	16	42	1.119	163
Steve Cishek, MIA, RP	4	3	2.912	70	Õ	Õ	Õ	Õ	56	Õ	32	5	68	55	22	5	26	72	1.191	164
Rafael Betancourt, COL, RP	2	4	2.953	66	0	0	0	0	53	0	33	5	64	55	21	7	11	65	1.031	165
Alexi Ogando, TEX, RP/SP	13	9	3.441	30	30	18	1	1	0	0	0	0	170	154	65	21	42	132	1.153	173
Joel Hanrahan, BOS, RP	3	3	3.185	66	0	0	0	0	60	0	35	4	65	51	23	6	29	71	1.231	177
Grant Balfour, OAK, RP Jason Grilli, PIT, RP	3 2	3 4	3.214 3.185	70 65	0 0	0 0	0 0	0 0	56 58	0 0	34 33	4 6	70 65	53 48	25 23	5 7	27 29	64 83	1.143 1.185	178 179
J.J. Putz, ARI, RP	2	3	2.454	56	0	0	0	0	45	0	31	4	55	40	23 15	4	13	62	1.000	180
Casey Janssen, TOR, RP	3	4	3.094	64	0	0	0	0	51	0	31	5	64	56	22	6	14	63	1.000	197
Chris Perez, CLE, RP	2	3	3.150	62	Ō	0	Ō	Ō	53	0	35	5	60	47	21	5	19	59	1.100	198
Hisashi Iwakuma, SEA, RP/SP	13	10	3.503	31	31	19	0	0	0	0	0	0	185	174	72	16	58	148	1.254	208
Addison Reed, CHW, RP Huston Street, SD, RP	2	2	3.450	60	0	0	0	0	52	0	32	5	60	51	23	7	17	63	1.133	229
Ryan Madson, LAA, RP	2 3	3 2	2.942 3.054	52 56	0 0	0 0	0 0	0 0	47 48	0 0	27 27	3 4	52 56	41 50	17 19	5 4	13 15	54 55	1.038 1.161	243 244
Brandon League, LAD, RP	3	4	3.044	70	0	0	0	0	40 55	0	29	5	68	63	23	4	25	50	1.294	245
Kenley Jansen, LAD, RP	4	3	2.647	68	õ	õ	õ	õ	12	20	6	2	68	43	20	8	26	105	1.015	270
Carlos Marmol, CHC, RP	2	4	3.600	70	0	0	0	0	58	0	30	5	70	54	28	5	48	86	1.457	271
Jonathan Broxton, CIN, RP	2	4	3.300	60	0	0	0	0	20	25	4	2	60	56	22	6	21	51	1.283	276
Andrew Cashner, SD, RP/SP	10	9	3.658	26	26	15	0	0	0	0	0	0	155	142	63	16	62	140	1.316	349
Shelby Miller, STL, RP/SP Drew Smyly, DET, RP/SP	9 9	9 9	3.825 3.881	27 28	27 28	15 16	0 0	0 0	0 0	0 0	0 0	0 0	160 160	148 151	68 69	18 18	62 57	155 140	1.312 1.300	355 377
Jose Valverde, DET, RP	2	4	3.857	70	0	0	0	0	55	0	32	6	70	57	30	6	30	55	1.243	378
Wade Davis, KC, RP/SP	11	11	4.121	30	30	17	0	Ō	0	Ō	0	0	190	186	87	21	74	150	1.368	385
Brian Wilson, SF, RP	2	3	2.939	49	0	0	0	0	43	0	29	4	49	41	16	3	22	48	1.286	389
Sean Marshall, CIN, RP	6	4	2.375	75	0	0	0	0	19	18	3	1	72	62	19	5	18	82	1.111	391
Josh Collmenter, ARI, RP/SP	8	6	3.531	30	18	9	0	0	5	0	0	0	122	114	48	15	25	90	1.136	392
Brett Myers, CLE, RP Tyler Clippard, WAS, RP	10 4	12 4	4.185 2.786	32 75	32 0	17 0	1 0	0 0	0 11	0 18	0 2	0 2	200 84	208 57	93 26	24 9	56 32	144 100	1.320 1.060	395 399
Jose Veras, HOU, RP	3	4	3.706	68	0	0	Ő	Ő	48	5	24	6	68	54	28	6	39	76	1.368	401
Bobby Parnell, NYM, RP	3	2	2.908	65	Ō	Ō	0	Ō	31	11	18	3	65	58	21	4	20	61	1.200	412
Anthony Bass, SD, RP/SP	10	11	4.114	30	30	16	0	0	0	0	0	0	175	173	80	19	64	136	1.354	413
Santiago Casilla, SF, RP	5	3	2.224	58	0	0	0	0	23	10	11	3	57	43	14	4	24	52	1.182	420
Philip Humber, HOU, RP/SP	9	12 3	4.200	30	30	16	0	0	0	0	0	0	180	184	84	22 3	54	134	1.322	422
Jonny Venters, ATL, RP Ernesto Frieri, LAA, RP	5 3	3 3	2.230 2.779	77 68	0 0	0 0	0 0	0 0	13 14	26 21	2 4	4 2	77 68	58 42	19 21	3 8	37 32	86 94	1.239 1.088	424 428
Bruce Rondon, DET, RP	2	3	3.450	60	0	0	Ő	Ő	42	5	21	4	60	45	23	4	29	61	1.233	430
Kyle Kendrick, PHI, RP/SP	10	11	4.063	29	29	15	1	0	0	Ō	0	0	175	184	79	19	49	113	1.331	431
Mike Adams, PHI, RP	5	3	2.098	69	0	0	0	0	7	32	1	3	64	49	15	4	18	64	1.042	437
David Hernandez, ARI, RP	5	5	3.484	62	3	1	0	0	22	17	6	4	72	56	28	6	31	82	1.203	440
Joaquin Benoit, DET, RP Matt Belisle, COL, RP	3 7	3 6	2.672 3.320	67 77	0 0	0 0	0 0	0 0	16 12	28 20	2 1	4 5	64 81	45 84	19 30	8 6	17 16	74 73	0.969 1.230	450 455
Octavio Dotel. DET. RP	4	4	3.682	63	0	0	0	0	29	8	9	3	59	46	24	6	20	66	1.125	460
David Phelps, NYY, RP/SP	7	5	3.845	30	15	8	Õ	Õ	0	3	Õ	Õ	110	106	47	13	34	94	1.273	461
Luke Gregerson, SD, RP	3	3	2.752	73	0	0	0	0	12	27	4	4	69	54	21	6	19	65	1.063	470
James Paxton, SEA, RP	7	8	4.070	20	20	10	0	0	0	0	0	0	115	96	52	12	56	105	1.322	478
Koji Uehara, BOS, RP	1	2	2.421	48	0	0	0	0	19	12	5	1	48	32	13	7	6	61	0.786	482
Joel Peralta, TB, RP Edward Mujica, STL, RP	2 4	3 3	2.935 3.199	62 65	0 0	0 0	0 0	0 0	12 17	22 17	3 1	2 3	61 70	41 60	20 25	7 9	15 11	65 61	0.913 1.010	484 490
Frank Francisco, NYM, RP	1	3	3.420	50	0	0	0	0	38	3	19	4	50	46	23 19	6	20	54	1.320	490
Drew Storen, WAS, RP	3	2	2.769	65	Ő	Ő	Ő	Õ	16	21	3	2	65	51	20	4	17	59	1.046	494
Robbie Ross, TEX, RP	6	0	2.215	58	0	0	0	0	9	9	0	0	65	55	16	3	23	47	1.200	495
Matt Thornton, CHW, RP	4	6	3.211	66	0	0	0	0	17	22	5	3	62	55	22	3	19	66	1.200	496
David Robertson, NYY, RP	3	4	2.429	66	0	0	0	0	12	26	1	3	63	50	17 67	4	29	84	1.254	498
Freddy Garcia, SD, RP/SP Joe Kelly, STL, RP/SP	10 8	7 7	4.402 3.764	28 35	23 14	13 8	0 0	0 0	4 0	0 0	0 0	0 0	137 110	145 112	67 46	19 9	42 39	91 83	1.365 1.373	499 500
Francisco Rodriguez, MIL, RP	o 4	4	3.090	68	0	0	0	0	12	16	4	2	67	59	40 23	9 5	39 26	63 73	1.269	500 501
Trevor Rosenthal, STL, RP	4	4	3.086	55	3	1	ŏ	ŏ	15	15	0	ō	70	55	24	5	24	68	1.129	517
Jesse Crain, CHW, RP	4	2	2.685	63	0	0	0	0	11	18	1	4	60	44	18	6	27	64	1.177	521
Franklin Morales, BOS, RP/SP	6	5	3.918	40	8	4	0	0	0	11	0	0	85	76	37	11	31	80	1.259	522
Kyuji Fujikawa, CHC, RP	3	3	2.953	64	0	0	0	0	18	14	6	2	64	54	21	6	26	63	1.250	524



Player	W	L	ERA	APP	GS	QS	CG	SO	GF	HD	S	BS	INN	HA	ER	HRA	BBI	К	WHIP	Roto Rank
Alfredo Aceves, BOS, RP	5	3	3.487	66	0	0	0	0	6	12	2	1	80	71	31	9	28	66	1.238	526
Darren Oliver, TOR, RP	3	4	2.237	62	0	0	0	0	12	15	2	3	56	48	14	3	14	54	1.101	527
Kyle Farnsworth, TB, RP	3	3	3.080	52	0	0	0	0	25	5	8	3	50	41	17	3	15	46	1.127	529
Scott Downs, LAA, RP Hisanori Takahashi, CHC, RP	4 5	3 4	2.348 3.938	61 55	0 4	0 2	0 0	0 0	12 17	25 4	3 3	3 1	54 80	43 74	14 35	3 9	15 27	38 73	1.081 1.262	533 534
Ryan Cook, OAK, RP	3	2	2.656	42	4	0	0	0	14	4 11	7	4	41	26	12	2	18	44	1.082	538
Carlos Zambrano, MIA, RP/SP	9	8	4.235	32	21	12	õ	õ	2	2	Ó	0	136	132	64	12	67	104	1.463	541
Eric O'Flaherty, ATL, RP	3	2	1.543	66	0	0	0	0	6	23	0	3	58	48	10	2	19	50	1.149	542
Darren O'Day, BAL, RP	4	1	2.589	52	0	0	0	0	10	13	0	1	49	36	14	6	10	44	0.945	547
Craig Stammen, WAS, RP	4	3	3.388	57	0	0	0	0	2	12	0	0	85 55	74	32	8	32	76 55	1.247	550
Fernando Salas, STL, RP Carlos Villanueva, CHC, RP/SP	2 5	3 4	3.293 4.168	53 40	0 10	0 5	0 0	0 0	27 6	5 5	8 0	3 1	55 95	45 88	20 44	5 14	21 33	55 86	1.207 1.274	556 557
Garrett Richards, LAA, RP/SP	8	11	4.447	30	30	15	0	0	Ő	0	ŏ	ò	170	170	84	17	76	123	1.447	568
Kyle McPherson, PIT, RP	5	6	3.900	15	15	8	0	0	0	0	0	0	90	92	39	9	19	69	1.233	569
Sergio Santos, TOR, RP	2	3	3.600	42	0	0	0	0	22	5	11	3	40	33	16	3	20	51	1.325	575
Antonio Bastardo, PHI, RP	3	2	3.558	51	0	0	0	0	9	15	3	2	43	29	17	5	20	59	1.139	580
Wilton Lopez, COL, RP Luis Ayala, BAL, RP	2 4	4 4	3.130 2.480	69 59	0 0	0 0	0 0	0 0	59 18	19 8	2 0	2 2	69 65	65 66	24 18	6 6	12 17	53 45	1.116 1.270	591 598
Joe Smith, CLE, RP	4	3	2.793	65	0	0	0	0	11	18	Ő	2	58	45	18	3	23	43	1.172	599
Andrew Bailey, BOS, RP	2	3	3.490	50	0	0	0	0	14	22	6	2	49	40	19	5	15	47	1.122	601
Brad Ziegler, ARI, RP	4	3	2.585	69	0	0	0	0	14	15	0	2	63	54	18	2	23	42	1.229	603
Tim Collins, KC, RP	4	4	3.424	70	0	0	0	0	14	11	0	2	68	54	26	6	41	76	1.390	604
Hector Santiago, CHW, RP Tom Gorzelanny, WAS, RP	6 4	9 3	4.371 3.600	25 48	25 0	13 0	0 0	0 0	0 3	0 11	0 0	0 0	140 70	133 61	68 28	19 8	70 27	115 62	1.450 1.257	607 610
Jerome Williams, LAA, RP/SP	5	6	3.927	40	12	6	0	0	0	0	0	0	110	115	20 48	12	31	73	1.327	611
Jose Arredondo, CIN, RP	5	3	3.158	60	0	Ō	0	0	14	8	Ō	1	57	46	20	6	32	55	1.368	612
Mitchell Boggs, STL, RP	3	2	3.090	63	0	0	0	0	18	14	1	2	67	59	23	5	23	53	1.224	613
Javier Lopez, SF, RP	4	1	2.571	72	0	0	0	0	18	16	3	1	49	43	14	1	20	35	1.286	615
Brandon Lyon, NYM, RP	4 2	4 5	3.750 2.761	60 71	0 0	0 0	0 0	0 0	19 14	10 22	6 3	2 3	60 59	60 55	25 18	6 4	20 18	45 51	1.333 1.244	618 621
Sean Burnett, LAA, RP Vinnie Pestano, CLE, RP	2	2	2.562	47	0	0	0	0	13	22	2	2	- 46	33	13	4	18	56	1.244	622
Mark Melancon, PIT, RP	3	2	4.021	45	Ő	Õ	Õ	Ő	23	4	7	2	47	43	21	5	15	43	1.234	624
Kameron Loe, SEA, RP	4	6	3.663	65	0	0	0	0	16	15	1	5	66	66	27	6	17	54	1.251	627
Rex Brothers, COL, RP	4	2	3.500	62	0	0	0	0	8	17	0	4	54	48	21	4	28	71	1.407	628
Tommy Hunter, BAL, RP/SP Jeremy Affeldt, SF, RP	8 3	5 2	4.604 3.086	25 62	18 0	8 0	0 0	0 0	2 12	0 12	0 3	1 2	115 58	129 53	59 20	22 3	25 24	63 52	1.335 1.320	630 632
Craig Breslow, BOS, RP	2	2	3.152	68	0	0	0	0	16	11	2	2	66	58	20	6	24 24	52 59	1.249	634
Ramon Ramirez, SF, RP	2	3	3.208	64	Ō	Ō	0	0	21	6	3	1	67	55	24	5	29	55	1.248	635
Boone Logan, NYY, RP	5	2	3.350	65	0	0	0	0	7	15	0	2	46	42	17	4	20	51	1.358	638
Josh Fields, HOU, RP	2	4	3.400	45	0	0	0	0	11	6	5	2	45	36	17	5	18	48	1.200	640
Clay Hensley, CIN, RP David Aardsma, NYY, RP	4 3	5 3	3.917 3.600	55 55	3 0	0 0	0 0	0 0	15 13	13 14	3 3	2 1	64 55	55 42	28 22	6 6	30 27	55 52	1.321 1.254	643 644
Jon Rauch, NYM, RP	4	4	3.880	62	0	0	0	0	15	11	3	2	56	42 54	24	7	13	41	1.204	646
Heath Bell, ARI, RP	3	4	3.706	67	Õ	Õ	Õ	Õ	14	18	3	3	68	65	28	6	29	65	1.382	657
Logan Ondrusek, CIN, RP	5	2	3.394	63	0	0	0	0	15	11	1	2	58	52	22	7	26	40	1.337	660
Matt Capps, CLE, RP	3	4	3.600	60	0	0	0	0	0	7	4	2	60	62	24	7	10	35	1.200	668
Kelvin Herrera, KC, RP Tony Watson, PIT, RP	2 4	2	2.492 3.613	39 56	0 0	0 0	0 0	0 0	5 8	10 13	2 0	0 2	43 47	40 36	12 19	2 6	10 22	38 45	1.154 1.225	669 675
Tony Sipp, CLE, RP	3	2	3.900	67	0	0	0	0	13	17	1	1	60	30 47	26	10	29	43 59	1.267	676
Ronald Belisario, LAD, RP	4	1	3.643	42	0	0	0	0	9	13	1	2	42	33	17	3	16	36	1.167	679
Brett Cecil, TOR, RP/SP	4	3	4.015	50	0	0	0	0	1	5	0	0	65	61	29	9	22	56	1.277	680
Javy Guerra, LAD, RP	1	2	2.348	31	0	0	0	0	18	1	10	2	31	27	8	1	14	25	1.337	681
Francisco Cordero, HOU, RP Jordan Walden, ATL, RP	5 3	5 3	4.154 3.052	63 41	0 0	0 0	0 0	0 0	10 8	2 12	3 1	2 2	61 38	59 32	28 13	7 2	25 17	44 46	1.385 1.278	684 685
Shawn Camp, CHC, RP	4	4	3.625	72	0	Ő	õ	Ő	19	12	2	3	72	76	29	6	20	44	1.333	688
Travis Blackley, OAK, RP/SP	5	8	4.500	45	12	6	0	0	0	0	0	0	110	114	55	10	34	76	1.345	691
Sam LeCure, CIN, RP	2	3	3.273	45	0	0	0	0	7	7	0	0	55	47	20	6	20	53	1.218	695
Jake McGee, TB, RP	3	1	2.761	38	0	0	0	0	8	8	0	1	29	22	9	3 12	9	35	1.057	696
Brian Duensing, MIN, RP/SP Phil Coke, DET, RP	5 2	9 2	4.275 3.600	45 68	15 0	7 0	0 0	0 0	0 16	0 17	0 4	0 1	120 55	133 53	57 22	5	33 19	77 49	1.383 1.309	697 698
Charlie Furbush, SEA, RP	3	2	3.400	50	0	Ő	õ	Ő	5	6	0	Ö	45	40	17	4	15	46	1.222	699
Wade LeBlanc, MIA, RP/SP	5	8	4.224	22	16	8	0	0	0	0	0	0	98	104	46	13	33	68	1.398	704
Matt Albers, ARI, RP	4	3	3.896	60	0	0	0	0	14	9	0	4	67	62	29	7	29	54	1.358	708
Steve Delabar, TOR, RP	2	2	3.682	34	0	0	0	0	8	6	0	1	37	26	15	6	15	50	1.118	711
Matt Guerrier, LAD, RP Nate Jones, CHW, RP	3 4	4 0	3.576 2.500	53 32	0 0	0 0	0 0	0 0	9 6	13 4	1 0	3 2	50 36	41 34	20 10	5 2	18 16	34 32	1.172 1.389	714 720
Vicente Padilla, BOS, RP	3	2	4.208	27	5	3	0	0	5	9	1	1	51	48	24	7	15	48	1.227	722
Josh Lindblom, TEX, RP	2	2	3.219	50	0	0	0	0	13	12	0	2	50	41	18	6	22	49	1.252	724
Nick Vincent, SD, RP	2	0	1.709	27	0	0	0	0	3	5	0	1	26	19	5	2	7	28	0.987	725
Luis Avilan, ATL, RP	1	0	2.000	31 25	0	0	0	0	2	5	0	0	36 25	27	8 12	1	10	33	1.028	727
Joakim Soria, TEX, RP J.J. Hoover, CIN, RP	2 1	2 0	3.086 2.054	35 28	0 0	0 0	0 0	0 0	8 6	7 1	3 1	1 1	35 31	31 17	12 7	4 2	11 13	33 31	1.200 0.978	728 729
Jerry Blevins, OAK, RP	2	1	3.042	20 51	0	0	0	0	12	8	1	0	47	41	, 16	5	19	42	1.268	733
Dylan Bundy, BAL, RP	4	3	3.927	10	10	6	0	0	0	0	0	0	55	52	24	6	21	44	1.327	737
Louis Coleman, KC, RP	0	2	3.253	45	0	0	0	0	14	6	0	0	55	42	20	10	26	64	1.229	738
Cristhian Martinez, ATL, RP	2	2	3.814	39	0	0	0	0	15	1	0	0	59	55	25	6	15	48	1.186	739



Player	W	L	ERA	APP	GS	QS	CG	SO	GF	HD	S	BS	INN	HA	ER	HRA	BBI	κ	WHIP	Roto Rank
Aaron Crow, KC, RP	2	2	3.189	43	0	0	0	0	13	9	1	4	42	36	15	4	18	43	1.276	743
Tom Layne, SD, RP	2	0	3.240	26	0	0	0	0	5	7	2	1	17	9	6	0	3	25	0.720	746
Burke Badenhop, MIL, RP	2	3	3.758	56	0	0	0	0	15	6	1	1	65	63	27	4	19	47	1.268	755
Guillermo Moscoso, KC, RP	4	4	4.223	16	8	4	0	0	2	0	0	0	60	57	28	7	20	41	1.290	757
Alfredo Simon, CIN, RP	2	2	3.450	40	0	0	0	0	4	6	0	0	60	56	23	6	23	50	1.317	758
Jim Henderson, MIL, RP	1	3	3.522	36	0	0	0	0	6	15	3	4	31	26	12	1	13	45	1.272	759
James Russell, CHC, RP	3	3	4.064	66	2	0	0	0	13	8	1	2	62	66	28	9	16	47	1.323	762
Matt Lindstrom, CHW, RP	2	2	3.331	56	0	0	0	0	9	8	3	2	51	55	19	3	16	40	1.383	764
Evan Meek, PIT, RP	2	2	2.867	35	0	0	0	0	9	7	1	2	38	31	12	2	16	32	1.248	769
Jason Frasor, TEX, RP	2	3	3.719	61	0	0	0	0	12	14	1	3	56	54	23	6	25	58	1.419	771



### **Catcher**

#### J.P. Arencibia, TOR

J.P. Arencibia continued to struggle to hit for average in 2012, but still showed the pop that made him an intriguing option in Fantasy. Despite batting just .225 in the first half, he entered the All-Star break with 14 home runs, 41 RBI and a .426 slugging percentage. Arencibia missed more than a month after breaking his right-hander in July, however, and finished the season with 18 homers and 56 RBI in 102 games. His .435 slugging percentage was on par with his career mark and his .233 average was actually above the .219 he hit in 2011. Arencibia has a ton of power potential at age 26 and should benefit from the Blue Jays bolstering their lineup in the offseason. With catcher being a thin position in Fantasy, plan on targeting Arencibia in the later rounds of most formats on Draft Day as he should be behind the plate most nights for Toronto.

Year	AB	R	Н	HR	RBI	SB	BA	Roto Rank
2013 (proj)	350	48	78	19	60	0	0.223	181
2012	347	45	81	18	56	1	0.233	286
2011	443	47	97	23	78	1	0.219	214

#### Alex Avila, DET

Alex Avila emerged from the 2011 season as one of the most productive catchers in Fantasy, and he appeared to be on the rise. As is often the case with catchers, though, Avila was hampered by a variety of injuries, including hamstring and knee issues, and his offense fell short of expectations in 2012. Avila continued to exercise good plate discipline, but for the bulk of the season, the power just wasn't there. He was particularly sluggish upon returning from a June disabled list stint; in his first 52 games upon being activated, he hit just two home runs and nine doubles. Even if Avila's woes can be chalked up to injuries, it's not especially comforting to Fantasy owners, who have to wonder if he can hold up as an everyday catcher. If Avila reverts to his 2011 form, he could be a steal on draft day, but last season's performance makes him too risky to draft prior to the middle rounds in mixed leagues.

Year	AB	R	Н	HR	RBI	SB	BA	Roto Rank
2013 (proj)	420	54	110	15	60	1	0.262	117
2012	367	42	89	9	48	2	0.243	354
2011	464	63	137	19	82	3	0.295	103

### Rod Barajas, ARI

Rod Barajas endured his worst campaign in years last season and is clearly on the downside of his career at age 37. He batted just .206 with 11 home runs and 31 RBI in 104 games as he lost playing time to backup Michael McKenry. His .343 slugging percentage was more than 60 points below his career mark and his RBI total was his lowest since 2007. The Pirates declined his option for 2013 but Barajas will likely land somewhere and split time behind the plate. Since he still has decent pop for a backstop, plan on targeting Barajas in singleleague formats on Draft Day.

Year	AB	R	Н	HR	RBI	SB	BA	Roto Rank
2013 (proj)	155	16	34	7	21	0	0.219	745
2012	321	29	66	11	31	0	0.206	558
2011	305	29	70	16	47	0	0.230	386

#### Rob Brantly, MIA

When the Marlins acquired Rob Brantly as part of their haul for sending Anibal Sanchez and Omar Infante to the Tigers last July, it appeared the young catcher was probably a year or two away from making a contribution at the big league level. After floundering at Detroit's Triple-A affiliate in Toledo, Ohio, Brantly made a positive impression at Triple-A New Orleans, prompting the Marlins to call him up and hand him the bulk of the playing time behind the plate. He continued his hot-hitting ways after arriving in Miami, putting up a .290/.372/.460 slash line over 113 plate appearances. Brantly flashed the doubles power and solid contact skills he had shown in the minors, but he also showed a penchant for drawing walks that was at odds with his prior track record. As a left-handed batter, Brantly should get the bulk of the at-bats in a platoon with Jeff Mathis next season and if he can sustain the productivity he showed late last season over a full year, he will be worth owning in standard mixed leagues. However, it remains to be seen if he can maintain his patient



approach at the plate, so owners should look to Brantly as more of an option for deeper mixed leagues and NL-only formats.

Year	AB	R	Н	HR	RBI	SB	BA	Roto Rank
2013 (proj)	340	42	93	6	38	0	0.274	442
2012	100	14	29	3	8	1	0.290	678

#### John Buck, NYM

С

С

John Buck parlayed his 2010 career year with the Blue Jays into a three-year deal with the Marlins prior to the 2011 season, but just two years later, the Fish are a mere speck in Buck's rear-view mirror. By late August of last season, Buck had lost his starting catcher's role, as he fell into the lesser side of a platoon arrangement with rookie Rob Brantly. After hitting .192 with 12 homers in his second year with the Marlins, Buck was shipped back to the Blue Jays as part of a 12-player megadeal. Just over a month later, Buck was dealt again, this time to the Mets in the trade that sent R.A. Dickey to Toronto. With New York, Buck will find himself back in a starting role, but that won't make him a viable option in mixed leagues. Though he has some home run power and draws walks, Buck won't produce enough runs or a high enough batting average to merit a roster spot outside of NL-only leagues.

Year	AB	R	Н	HR	RBI	SB	BA	Roto Rank
2013 (proj)	280	25	64	10	35	0	0.229	576
2012	343	29	66	12	41	0	0.192	534
2011	466	41	106	16	57	0	0.227	339

#### Welington Castillo, CHC

Welington Castillo split time behind the plate with Steve Clevenger last season after Geovany Soto was traded and had his most productive campaign in the majors yet. He saw action in 52 games and batted .265 with five home runs and 22 RBI, which were both careers highs. His .418 slugging percentage shows some budding power and the 25-year-old is expected to compete with Clevenger and Dioner Navarro for playing time during the spring. Castillo has the potential to put up some decent power numbers with a full season of atbats, so keep an eye on the position battle during spring training. Castillo is worth targeting in NL-only formats on Draft Day but don't be surprised if he becomes more valuable in Fantasy if his role increases.

Year	AB	R	Н	HR	RBI	SB	BA	Roto Rank
2013 (proj)	290	29	69	11	39	0	0.238	512
2012	170	16	45	5	22	0	0.265	600
2011	13	0	2	0	0	0	0.154	1299

#### Jason Castro, HOU

Jason Castro missed the entire 2011 campaign due to knee surgery and injuries continued to slow his progress in 2012. Splitting time behind the plate, he hit .254 with two homers and 20 RBI in his first 54 games before a knee issue landed him on the disabled list in July. He would return in August and finished the season batting .257 with six homers, 29 RBI and a .401 slugging percentage. The former No. 10 overall pick has yet to live up to expectations but at age 25, Castro still has plenty of time to turn things around. The Astros move to the American League West this season, however, so Castro could be in for another rough campaign. Leave him for AL-only formats on Draft Day.

Year	AB	R	Н	HR	RBI	SB	BA	Roto Rank
2013 (proj)	310	39	82	6	36	0	0.265	480
2012	257	29	66	6	29	0	0.257	491
2011	0	0	0	0	0	0	0.000	1074

С

С

C

С

С

#### Francisco Cervelli, NYY

After appearing in 136 games between 2010 and 2011, hitting .269 with 15 doubles and 60 RBI, Francisco Cervelli spent most fo 2012 toiling in the minors with New York's vagabond Triple-A affiliate. With Russell Martin now out of the picture it looks like Cervelli has a chance to wedge his way back into the majors, competing with Austin Romine and Chris Stewart for the team's catching duties. He has the ability to hit for average, and the path to a regular job is nowhere near as tough as it has been in the past for him. If Cervelli gets a shot at 300 at-bats, he could have value in deep AL-only leagues as a second catcher.

Year	AB	R	Н	HR	RBI	SB	BA	Roto Rank
2013 (proj)	130	15	35	1	20	2	0.269	744
2012	1	1	0	0	0	0	0.000	1059
2011	124	17	33	4	22	4	0.266	532

#### Ryan Doumit, MIN

#### C/DH/OF

During his career in Pittsburgh, Ryan Doumit had stretches where he looked like one of the better offensive catchers in baseball, but every year, some collision or foul tip would force him to miss an extended period of time, making him a non-factor in Fantasy. The move to Minnesota last year promised to keep him on the field by giving him starts at other positions, such as DH and the outfield, and it delivered. His 134 games were a career high. So were his 484 at-bats. As a result, he posted career bests in both home runs (18) and RBI (75), emerging as a top-10 Fantasy catcher. Of course, he won't get drafted as a top-10 catcher in 2013. What he achieved last year was probably the limit of his potential, so Fantasy owners will naturally flock to those with more upside. Plus, Doumit is still an injury risk as he approaches his 32nd birthday. Still, the likelihood of him falling out of the top 15 on Draft Day shows just how deep the position has become. In leagues that use only one catcher slot, he's an ideal player to grab in the last round or two. He's more like a middle-rounder in two-catcher leagues.

Year	AB	R	Н	HR	RBI	SB	BA	Roto Rank
2013 (proj)	485	60	132	16	69	0	0.272	87
2012	484	56	133	18	75	0	0.275	176
2011	218	17	66	8	30	0	0.303	442

#### A.J. Ellis, LAD

A.J. Ellis was a surprisingly productive Fantasy option -- particularly in Head-to-Head leagues -- at the beginning of 2013. Long an on-base specialist in the minors, the 31-year-old's high walk rate appeared to translate in his first year of regular major-league duty, leading to a .413 on-base percentage in his first 62 games. But over his final 71 games, his walks were cut in half, leading to a .335 on-base percentage that, when combined with a .254 batting average and .406 slugging percentage, wasn't particularly useful in Fantasy. So was it just a slump? Maybe. But Ellis was a minor-leaguer into his 30s for a reason. Maybe once major-league pitchers figured out his strike zone, he became an easy target for their superior stuff. In leagues that reward on-base percentage, Ellis is still an intriguing Fantasy option, but given his lack of pedigree, the way he tailed off in the second half last year makes him a risky investment in standard Fantasy formats.

Year	AB	R	Н	HR	RBI	SB	BA	Roto Rank
2013 (proj)	365	42	102	6	46	0	0.279	273
2012	423	44	114	13	52	0	0.270	288
2011	85	8	23	2	11	0	0.271	748

#### Tim Federowicz, LAD

At this time a year ago, Tim Federowicz, who the Dodgers acquired in a threeteam deal that sent Trayvon Robinson to the Mariners in 2011, looked like he might have the inside track on the starting job in Los Angeles. But longtime minor-leaguer A.J. Ellis filled the role admirably, providing a .373 on-base percentage that ranked sixth among full-time catchers. If, however, that performance proves to be too good to be true for the soon-to-be 32-year-old, as his second-half numbers suggest, Federowicz is a logical candidate to replace him. The 25-year-old offers a similar skill set -- a good batting eye with enough



pop to hit double-digit home runs -- and, therefore, would be better suited for the Dodgers' star-studded lineup than whatever retread they could find in free agency. He doesn't have a ton of upside (and, seeing the way the Dodgers spend these days, they might be inclined to replace him even if he performs well), but if he gets a shot at regular at-bats in that lineup, he could surprise in Fantasy. Because he's the likely to be the backup to Ellis even if he doesn't replace him outright, Federowicz is worth drafting in NL-only leagues that require the use of two catchers.

Year	AB	R	Н	HR	RBI	SB	BA	Roto Rank
2013 (proj)	150	18	37	3	17	0	0.247	784
2012	3	0	1	0	0	0	0.333	1071
2011	13	0	2	0	1	0	0.154	1278

#### Tyler Flowers, CHW

White Sox catcher Tyler Flowers has some pop and he's shown it through six minor league seasons and limited major league at-bats. Flowers was twice considered a top-100 prospect by Baseball America, but was stuck behind A.J. Pierzynski on his road to major league relevancy. As of the end of the 2012 season, he's following a path very similar to that of Jeff Mathis: a top prospect with promise who cannot seem to sustain a good enough average at the major league level to stick as a starter. Flowers has 12 career home runs in 236 atbats over the last two seasons. Extrapolate that over a full year, and he would hit about 24 home runs. The problem here is the average -- Flowers has hit .211 since 2011. Expected to take over as the full-time catcher with A.J. Pierzynski going to the Rangers, view Flowers as a backstop with some power, but don't expect much in batting average, unless the regular playing time helps get him into some kind of a groove (it happened in the minors). Consider him, for now, having the ceiling of J.P. Arencibia. He is draftable in AL-only formats and deeper mixed leagues for those would-be owners feeling optimistic about a batting average rise.

Year	AB	R	Н	HR	RBI	SB	BA	Roto Rank
2013 (proj)	330	41	71	17	44	1	0.215	275
2012	136	19	29	7	13	2	0.213	632
2011	110	13	23	5	16	0	0.209	702

#### <u>Yasmani Grandal</u>, SD

The stage was set for Yasmani Grandal to have a grand sophomore showing in 2013. He arrived midway through 2012 with better numbers than anyone could have asked from a rookie catcher playing half his games at PETCO Park, demonstrating better-than-expected power and a batting eye beyond his years. His .394 on-base percentage ranked fifth among catchers with at least 150 atbats. If he could sustain that pace over a full campaign, he'd rank up there with Joe Mauer and Buster Posey. He also stood to benefit from the Padres' decision to bring in the fences at PETCO this offseason. Yup, that stage was set all right. Too bad Grandal had to blow it by getting busted for PED use in early November. Now he'll have to sit out the first 50 games of 2013, which means his starting point won't be that much earlier than it was in 2012. Plus, Fantasy owners can't help but wonder if the PED use influenced his numbers. Granted, he was a top prospect and all, but him being so productive so early on seemed a little too good to be true. Once you get beyond the top 15 catchers or so, Grandal is probably worth the gamble in leagues that require the use of two catchers. But in one-catcher leagues where you'd have to stash him on your bench for two months, take a pass.

Year	AB	R	Н	HR	RBI	SB	BA	Roto Rank
2013 (proj)	200	14	56	7	18	0	0.280	677
2012	192	28	57	8	36	0	0.297	393
2011	0	0	0	0	0	0	0.000	1074

the get hi the for no

С

С

С

#### Ryan Hanigan, CIN

Ryan Hanigan had a delightfully unexpected 2012 campaign for the Reds, playing in 137 games and posting a .274 average with two home runs and 14 doubles. It was nothing earth-shattering, but Hanigan did provide an alternative to the 20 home run, .222 average breed of catchers for NL-only owners looking to not kill their batting average. At some point, Devin Mesoraco will take over as catcher, but Hanigan provides a nice batting average as a second catcher in NL-only leagues until that time comes.

Year	AB	R	н	HR	RBI	SB	BA	Roto Rank
2013 (proj)	262	26	72	4	32	0	0.275	560
2012	317	25	87	2	24	0	0.274	552
2011	266	27	71	6	31	0	0.267	459

#### Ramon Hernandez, LAD

Ramon Hernandez began the 2012 season as the Rockies' starting catcher and mentor to young Wilin Rosario, but it took just over a month for Rosario to wrest the starting job from the 36-year-old veteran. Hernandez returns to the Rockies in 2013, and once again, he will sit behind Rosario on the depth chart. Hernandez's 52 games played last season -- his lowest total since his 1999 rookie year -- resulted from injuries as well from the challenge presented by Rosario. He didn't just lose playing time last year; Hernandez lost 65 points off his batting average, hitting only .217. When he did play, he struck out at a rate above his career norm and also walked less, so Hernandez is starting to show signs of serious decline. With Rosario firmly entrenched in a starting role, Hernandez is no longer a viable option in mixed leagues, and even in NL-only leagues, he is no more than a late-round option.

Year	AB	R	н	HR	RBI	SB	BA	Roto Rank
2013 (proj)	265	25	72	8	37	0	0.272	506
2012	184	16	40	5	28	0	0.217	642
2011	298	28	84	12	36	0	0.282	376

#### Nick Hundley, SD

Heading into 2012, Nick Hundley seemed like he had a hold on the Padres' starting catcher job. No, he wasn't an All-Star-caliber player, but he was coming off a career-high .824 OPS and looked like he'd be able to hold off newly acquired prospect Yasmani Grandal for at least a year or so. But then, when the games actually started, he was nothing short of disastrous. The Padres stuck it out with him for three months before turning the page to Grandal, who was hitting .323 between two minor-league stops, and the rest was history. Or so it seemed. With the news this offseason that Grandal will miss the first 50 games of 2013 for PED use, Hundley gets the second chance of a lifetime. Granted, Grandal was so successful as a rookie that Hundley doesn't have a legitimate chance of winning the job back from him, but if he can get his batting average back up in the .250 range during those first two months Grandal is out, he has enough pop to factor in leagues that require the use of two catchers. Particularly in NL-only formats, Hundley is worth a look on Draft Day.

Year	AB	R	н	HR	RBI	SB	BA	Roto Rank
2013 (proj)	253	27	61	7	31	0	0.241	592
2012	204	14	32	3	22	0	0.157	919
2011	281	34	81	9	29	1	0.288	387

#### Chris lannetta, LAA

When the Rockies shipped Chris lannetta to the Angels prior to last season, everyone assumed his time as a relevant Fantasy option had reached an end. After all, up to that point in his career, he had hit .262 at Colorado and .208 everywhere else. Yup, that wrist surgery he ended up needing in early May might as well have been a death knell. But a funny thing happened when he returned a couple weeks after the All-Star break. He hit just like he did during his time with the Rockies, seemingly oblivious to playing in a pitcher's park. Well, that's not entirely true. He hit only .209 at home. But everywhere else --Boston, Oakland, Minnesota -- he demonstrated the combination of power and patience that made him such a highly regarded prospect oh so many years ago. The kind that Fantasy owners have only seen in spurts. Those spurts may come on the road now instead of at home, but at least you now have some



С

С

С

hope they'll come. With the recent influx of talent at catcher, lannetta probably doesn't have much value in single-catcher formats -- especially since, even when he's walking and homering, he doesn't offer much in the way of batting average -- but don't be surprised if you end up using him as a stopgap at some point.

Year	AB	R	Н	HR	RBI	SB	BA	Roto Rank
2013 (proj)	380	45	89	13	45	1	0.234	274
2012	221	27	53	9	26	1	0.240	492
2011	345	51	82	14	55	6	0.238	253

#### John Jaso, OAK

C/DH

С

John Jaso enjoyed a career campaign in his first season in Seattle and became a decent contributor in Fantasy as well. Despite playing his home games in the spacious Safeco Field, he slugged a career-high 10 homers with 50 RBI and a .456 slugging percentage while seeing action in 108 contests. Most of his appearances came as a DH but he continued to split time behind the plate as well. Jaso was traded to the Athletics in the offseason in the Michael Morse deal and appears to be a great fit for what Billy Beane likes to do in Oakland. The 29-year-old owns a career .359 on-base percentage and has some decent pop for a backstop. Jaso is expected to back up Derek Norris in 2013 and could see some at-bats at DH, though even that field is crowded, so plan on targeting him in AL-only formats on Draft Day.

Year	AB	R	Н	HR	RBI	SB	BA	Roto Rank
2013 (proj)	330	46	85	8	45	3	0.258	230
2012	294	41	81	10	50	5	0.276	283
2011	246	26	55	5	27	1	0.224	562

#### Erik Kratz, PHI

With Carlos Ruiz serving a PED suspension for the season's first 25 games, a Fantasy owner could fill the hole with Ruiz' direct replacement, Erik Kratz, who hit .248 with nine home runs in 141 at-bats for the Phillies last season. Kratz, 32, has shown flashes of power in the minors, with four seasons of double-digit home runs since 2007, despite only getting more than 353 at-bats once. And he won't kill you with his average, which could float around .250. As a cheap source of power who will play a lot over the season's first month, Kratz can be rostered in NL-only leagues, with the understanding that he's waiver wire material come May.

Year	AB	R	Н	HR	RBI	SB	BA	Roto Rank
2013 (proj)	190	20	47	8	33	0	0.247	582
2012	141	14	35	9	26	0	0.248	556
2011	6	0	2	0	0	0	0.333	1057

#### Ryan Lavarnway, BOS

Ryan Lavarnway has a bit of a problem. He has done all he can do in the minors to prove he's ready for the big leagues -- three straight seasons of 20 or more home runs (including 32 in 435 at-bats in 2011), three with 20 or more doubles and a .286 average in 1,691 minor league at-bats. However, in 153 atbats with Boston in 2012, Lavarnway managed a .157 average with two home runs and eight doubles. And it's looking like his path to playing time is currently blocked by MIke Napoli, Jarrod Saltalamacchia and David Ross, which has sparked dueling rumors of a move to first base or a trade. A trade will change the fortunes of everyone, but, for now, Lavarnway is a reserve candidate for Alonly formats.

Year	AB	R	Н	HR	RBI	SB	BA	Roto Rank
2013 (proj)	290	39	71	12	37	0	0.245	454
2012	153	11	24	2	12	0	0.157	1028
2011	39	5	9	2	8	0	0.231	823

С

#### Jonathan Lucroy, MIL

Brewers catcher Jonathan Lucroy was in the midst of what appeared to be a breakout season, when late last May, he was the recipient of a bad break. Lucroy sustained a broken bone in his right hand when a piece of luggage fell on it in his hotel room, and the mishap cost him nearly two months. The injury barely slowed Lucroy down, as he hit .299 with seven home runs over 53 games once he returned from the disabled list. The 26-year-old finished with a .320 batting average, 12 homers and 58 RBI over just 96 games. Lucroy is more known for his gap power, but he added some home run thump to his repertoire in 2012. He enters the coming season with more questions than just whether he can sustain his power production. A .300-plus average was a pleasant surprise for Lucroy, as he had not for that high of an average since playing in Class A. Lucroy was able to achieve much of his progress by reducing his strikeouts, but a .305 average on grounders suggests that he had more than a few hits find the holes in the infield. One might be tempted to draft Lucroy as a top 10 catcher based on last season's production, but with the potential for some loss of power and batting average, he is really more of a top 15 option.

Year	AB	R	Н	HR	RBI	SB	BA	Roto Rank
2013 (proj)	410	59	121	13	63	3	0.295	79
2012	316	46	101	12	58	4	0.320	194
2011	430	45	114	12	59	2	0.265	259

#### Lou Marson, CLE

Lou Marson played 70 games at catcher for the Indians in 2012, hitting .226 with four steals. A career .220 hitter, Marson may see about 250 at-bats in 2013, but won't offer any power or average, although he could get about five steals. He has no Fantasy value at this time.

Year	AB	R	Н	HR	RBI	SB	BA	Roto Rank
2013 (proj)	233	27	50	1	18	5	0.215	750
2012	195	27	44	0	13	4	0.226	661
2011	243	26	56	1	19	4	0.230	608

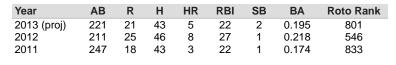
#### Russell Martin, PIT

Russell Martin remains a matter of taste. If you like your catchers to have a lot of power, mix in a few steal, and toe the line of possibly *hurting* your batting average, then Martin is your man. He set a career high for home runs in 2012, with 21, while simultaneously managing a career-low in batting average, with .211. And as a Pirate, Martin no longer has the cozy confines of hitter-friendly Yankee Stadium (where he hit 13 home runs last year) to call home. Martin has the ability to hit for average; as an All-Star in 2007 and 2008, he hit .286 over the two-year span, but it seems that, in his 2012 contract year, he was willing to sacrifice the average for power, bringing a bunch of strikeouts (career high 95) along for the ride. He should be drafted toward the end of the middle rounds in most drafts.

Year	AB	R	н	HR	RBI	SB	BA	Roto Rank
2013 (proj)	410	56	102	15	46	6	0.249	145
2012	422	50	89	21	53	6	0.211	272
2011	417	57	99	18	65	8	0.237	176

#### Jeff Mathis, MIA

Jeff Mathis enjoyed one of the better campaigns of his career in his first season in Toronto in 2012 after being traded from the Angels during the offseason. He saw action in 71 games and hit eight home runs with 27 RBI -- his best numbers since 2008. The 29-year-old was traded again during the current offseason, this time to Miami in the blockbuster deal that sent Jose Reyes and Josh Johnson to Toronto, and could see some decent playing time with the Marlins. He will be counted on to mentor the young Rob Brantly in South Florida, but since Brantly is far from a finished production at this point, Mathis should play at least a couple times a week. Keep in mind that new Marlins manager Mike Redmond, a former catcher himself, prefers a more defensive backstop, which Mathis has been considered for much of his career. Mathis has some decent pop but plan on leaving him for NL-only formats on Draft Day.



#### Joe Mauer, MIN

С

С

C

1B/C/DH

This time a year ago, Joe Mauer was on shaky ground in Fantasy. Bilateral leg weakness had forced him to the DL early in 2011, and when he returned, he wasn't the same, collecting just 17 extra-base hits in his final 73 games. But the theory at the time was that he hadn't taken the necessary steps to rehabilitate his lower body after offseason knee surgery, leading to the leg weakness and the reduced power. Whether or not that theory was accurate, Mauer was back in form in 2012. He hit .325 with a .438 slugging percentage in April and never looked back. One measure that may have helped keep him healthy and productive was splitting his starts evenly between catcher and either DH or first base. As he enters his age-30 season, his time behind the plate will likely contend to dwindle as the Twins attempt to preserve him for the long haul, but that's not such a bad thing for his Fantasy value. Less time behind the plate means less need for off days, which means more at-bats, which means more Fantasy production. Mauer was always an elite Fantasy catcher, of course, but now that he's not catching as much, he's even more deserving of an earlyround pick. Buster Posey is about the only catcher worth selecting ahead of him.

Year	AB	R	Н	HR	RBI	SB	BA	Roto Rank
2013 (proj)	495	76	156	9	79	6	0.315	20
2012	545	81	174	10	85	8	0.319	70
2011	296	38	85	3	30	0	0.287	427

#### Brian McCann, ATL

Brian McCann just couldn't catch a break in 2012. Not only did he miss out on an All-Star nod for the first time in his seven full seasons, but he put up numbers befitting of Rod Barajas. The league-wide infatuation with the infield shift condemned him to a low batting average early, and just when he seemed to be getting on track in July, hitting .309 with nine homers and a 1.104 OPS during a 19-game stretch, he came down with a frayed labrum and cyst in his right shoulder. McCann's attempts to play through the injury only put him in a deeper hole, and by the end of the year, he was pretty much confined to a reserve role behind David Ross. Though he had surgery in the offseason to correct the problem, the damage proved to be worse than expected, meaning his rehabilitation will likely extend into the regular season. With free agency approaching in 2013, McCann will be plenty motivated to return to the field, but if he rushes and ends up playing at less than 100 percent, he'll run into the same problems he had last August and September. At age 29, he still has the potential to perform like an elite Fantasy catcher, but seeing as he's on the winding road of recovery right now, you wouldn't want to invest more than a middle-round pick in him.

Year	AB	R	Н	HR	RBI	SB	BA	Roto Rank
2013 (proj)	400	46	100	17	64	3	0.250	128
2012	439	44	101	20	67	3	0.230	249
2011	466	51	126	24	71	3	0.270	137



#### Michael McKenry, PIT

Michael McKenry provided the Pirates with some decent pop at the backup catcher spot in 2012 and ended up having a career campaign. He hit 12 home runs with 39 RBI and a .422 slugging percentage in 240 at-bats as he saw minimal playing time behind Rod Barajas. The 27-year-old has been a favorite of manager Clint Hurdle since arriving in Pittsburgh in 2011 and could see his role increase heading into this season. With the Pirates giving Russell Martin a two-year deal in the offseason, however, it looks as though McKenry will continue to platoon at catcher. His power numbers extrapolate into some decent stats with a full season of at-bats, but since that is not likely to happen in 2013, leave McKenry for NL-only formats on Draft Day.

Year	AB	R	Н	HR	RBI	SB	BA	Roto Rank
2013 (proj)	143	14	33	5	17	0	0.231	809
2012	240	25	56	12	39	0	0.233	440
2011	180	17	40	2	11	0	0.222	777

#### Devin Mesoraco, CIN

One of Cincinnati's most anticipated prospects, Devin Mesoraco fizzled in 2012, hitting just .212 with five home runs and eight doubles in 165 at-bats. Mesoraco failed to deliver on the promise of his minor league power and what seemed to be a solid batting average, playing sparingly throughout the season, with Ryan Hanigan getting the lion's share of work behind the plate. His season hit a low point in July, when Mesoraco was suspended for bumping an umpire and then placed on the seven-day concussion DL. There's still hope for Mesoraco in 2013, but it's best to play it safe, as Hanigan is lined up to get most of the playing time again. He's best taken as a second catcher in deep NL-only leagues.

Year	AB	R	Н	HR	RBI	SB	BA	Roto Rank
2013 (proj)	200	26	50	7	20	1	0.250	620
2012	165	17	35	5	14	1	0.212	701
2011	50	5	9	2	6	0	0.180	907

#### Jose Molina, TB

Jose Molina has been a backup for most of his career, but last season, he was the Rays' primary catcher, starting 80 games. Molina has never been known for his bat, and he didn't help that perception in 2012, batting .223. He did club a career-high eight home runs, which may not sound like much, but over 251 atbats, it's a sign of decent power. However, Molina is not a strong bet to start much more than half of the schedule, hit for average or get on base frequently. He will play just enough and provide just enough offense to merit a pick in AL-only leagues.

Year	AB	R	н	HR	RBI	SB	BA	Roto Rank
2013 (proj)	280	29	62	7	25	2	0.221	648
2012	251	27	56	8	32	3	0.223	490
2011	171	19	48	3	15	2	0.281	574

#### Yadier Molina, STL

Remember when Yadier Molina was that defensive-minded catcher you drafted only if you missed out on the big bats at the position and didn't want to settle for someone who'd destroy your batting average in the later rounds? Safe to say he's undergone a transformation of sorts, trailing only Buster Posey in OPS among catchers with at least 400 at-bats last year. And Posey won NL MVP, you know. So was it legitimate? Well, really all that changed for Molina was the increase in power, and it happened in his late 20s, when such increases are common. What should also ease your mind is that it didn't happen all at once. He took an intermediate step in 2011, nearly doubling his previous career high in home runs, before taking a great, big, Papa Bear step last year. His contact rate has always been abnormally high, so no reason to doubt his batting average. If in a worst-case scenario you're getting a .300 hitter who bats in the middle of a potent lineup, then you have to agree Molina is one of the safest catchers in Fantasy. Where to draft him is a matter of debate, but once Posey goes off the board, he's as viable as anybody.

Year	AB	R	Н	HR	RBI	SB	BA	Roto Rank
2013 (proj)	510	59	150	18	72	10	0.294	32
2012	505	65	159	22	76	12	0.315	61
2011	475	55	145	14	65	4	0.305	135

#### Jesus Montero, SEA

С

С

С

C/DH

Jesus Montero showed some prolific power during his time in the minors and during his callup with the Yankees in 2011, but disappointed a bit in his first full season in the majors. He batted just .245 with eight home runs and 28 RBI in the first half before picking it up a bit after the All-Star break. He would end up batting .260 with 15 homers and 62 RBI in 135 games while splitting time behind the plate and at DH. His inconsistencies at the plate caused his ownership to drop as the season went on and his .386 slugging percentage was well below the .590 mark he posted in 2011. The Mariners are moving the fences in at Safeco Field this offseason, which should benefit Montero, but the lack of pop in the lineup around him leaves little protection for the 23-year-old. Still, Montero provides rare production at catcher and should be a hot commodity on Draft Day, based on his potential. If you draft him in the middle-to-late rounds, you might get great value for the pick.

Year	AB	R	Н	HR	RBI	SB	BA	Roto Rank
2013 (proj)	540	55	147	19	71	0	0.272	80
2012	515	46	134	15	62	0	0.260	257
2011	61	9	20	4	12	0	0.328	663

#### Miguel Montero, ARI

С

1R/C

Miguel Montero has hit 33 home runs over his last two seasons. And he's one of the rare catchers who can flirt with 20 home runs while keeping a nice batting average (.284 over the last two years). While Montero had a nice season overall in 2012, there were a couple disturbing trends. For the first time in his career, Montero had more than 100 strikeouts. And he didn't just eke across the century mark -- he had 130 whiffs. He also lost 11 doubles from his 2011 total (from 36 to 25). But his OPS went up as he almost doubled his walks and he played in 141 games. Montero isn't a flashy 30-home run hitter, but he spreads enough goodness around to be a top Fantasy contributor at catcher. He should be taken as a No. 1 catcher, probably in the middle to late rounds.

Year	AB	R	Н	HR	RBI	SB	BA	Roto Rank
2013 (proj)	490	62	128	17	76	0	0.261	85
2012	486	65	139	15	88	0	0.286	133
2011	493	65	139	18	86	1	0.282	112

#### Mike Napoli, BOS

The 352 at-bats Mike Napoli managed in 2012 with Texas were the fewest for him since 2008, thanks to a quad injury. He still managed 24 home runs, but Napoli's average dipped to a career-low .227. And he would have been on pace for fewer than 20 doubles had he played a full season. One thing working in Napoli's favor, as far as Fantasy value, is his ability to play first base, which should get him more at-bats on days which he's not catching for the Red Sox. Napoli has 30 home run potential, and while his career .259 average isn't sparkling, it's a decent number considering it comes with some nice power. Fenway Park isn't markedly friendlier than Rangers Ballpark in Arlington, but it sometimes has transformative powers for scrappy power hitters like Napoli. Expect him to play the Green Monster to his advantage, and don't be surprised if his average spikes back up to the .280 level, as Napoli has a .306 average and 1.107 OPS in 62 career at-bats in Fenway. He should be drafted among the top catchers in 2013.

Year	AB	R	Н	HR	RBI	SB	BA	Roto Rank
2013 (proj)	430	67	109	27	74	2	0.253	50
2012	352	53	80	24	56	1	0.227	235
2011	369	72	118	30	75	4	0.320	54



#### Derek Norris, OAK

When the Athletics made Derek Norris part of the haul they received from the Nationals in exchange for Gio Gonzalez last offseason, it was not clear whether they were getting a catcher who could hit at the big league level. In his final season in the Nationals' farm system, Norris hit just .210 at Double-A Harrisburg, as strikeouts and popups got the best of him. He didn't stop hitting for power, though, and after hitting .271 with nine homers at Triple-A Sacramento, the A's called Norris up in June and gave him the bulk of the catching duties. Once again, Norris was swinging for the fences, and his approach did net him seven homers in 209 at-bats, but it also saddled him with a .201 batting average. If Norris can learn to hit for both power and average in the majors, like he had at times during his minor league career, he could be a valuable catcher for all Fantasy formats. For now, though, Norris will serve as John Jaso's backup, and he can be ignored outside of AL-only leagues.

Year	AB	R	н	HR	RBI	SB	BA	Roto Rank
2013 (proj)	270	28	60	11	40	7	0.222	463
2012	209	19	42	7	34	5	0.201	535

#### Miguel Olivo, MIA

Miguel Olivo continued to show some decent pop from behind the plate last season but did not see a ton of playing time in Seattle and had his worst campaign in years. He batted .222 with 12 home runs and 29 RBI in 315 atbats while John Jaso and Jesus Montero saw most of the starts behind the plate. Olivo had his option declined by the Mariners and has not seen a ton of interest on the free-agent market this offseason. The 34-year-old has averaged 16 home runs with 53 RBI and a .427 slugging percentage over the last seven seasons but it looks as though his days of being a reliable option in Fantasy are done. Unless Olivo somehow earns a starting gig in 2013, plan on leaving him for deeper single-league formats on Draft Day.

Year	AB	R	Н	HR	RBI	SB	BA	Roto Rank
2013 (proj)	200	23	46	7	25	3	0.230	616
2012	315	27	70	12	29	3	0.222	478
2011	477	54	107	19	62	6	0.224	236

#### Brayan Pena, DET

Brayan Pena's four-year tenure with the Royals came to an end this offseason, as he signed with the Tigers to be Alex Avila's backup. In his first season in Kansas City, Pena showed some promise, as he batted .273 with six home runs in just 165 at-bats. Pena's playing time has increased somewhat over the last two seasons, but his production didn't. With batting averages under .250 in both 2011 and 2012 and little extra-base power, Pena figures to be little more than AL-only filler in 2013.

Year	AB	R	н	HR	RBI	SB	BA	Roto Rank
2013 (proj)	197	15	48	2	23	1	0.244	782
2012	212	16	50	2	25	0	0.236	675
2011	222	17	55	3	24	0	0.248	629

#### Salvador Perez, KC

Salvador Perez was a relative unknown when he burst onto the scene with a .331 batting average during a late-season trial in 2011, but the Royals bought into him right away, locking him up to a long-term deal. He then promptly tore the meniscus in his left knee and had to have surgery, sidelining him for about half of 2012. Fortunately, when he finally returned in late June, he demonstrated the same exceptional contact rate that allowed him to hit over .300 as a rookie, striking out just once in his first 32 at-bats. His ability to put bat on ball is unprecedented in this day and age, particularly for a catcher, and all but guarantees he'll deliver a high batting average. To put it in perspective, even though his BABIP was a relatively unimpressive .299 in 2012, he still managed to hit .301. And it's not like he's a one-trick pony. His 11 home runs in 76 games would translate to about 20 over a full season. Given how advanced he is as a hitter, the 22-year-old has the potential to develop into a force once he peaks physically. He's pretty good even now -- maybe not Buster Posey good or even Matt Wieters good, but right in that next tier. His lack of walks may irk some Head-to-Head owners, but otherwise, Perez is a safe and exciting pick



С

C

С

Year	AB	R	Н	HR	RBI	SB	BA	Roto Rank
2013 (proj)	400	56	122	15	58	0	0.305	86
2012	289	38	87	11	39	0	0.301	311
2011	148	20	49	3	21	0	0.331	507

#### A.J. Pierzynski, TEX

in the middle rounds.

We can say with near-certainty that A.J. Pierzynski will not repeat his power outburst from 2012, which produced a career-high 27 home runs. His nextclosest total came in 2005, when Pierzynski hit 18 home runs. He had a handful of double-digit home run seasons mixed in, but a breakout 27 home-run season for a catcher usually comes from a 25-year-old, not a 35-year-old. Pierzynski's average is sustainable -- if anything, his .278 was low by his standards -- and his 18 doubles should probably rise to about 22 in 2013. But don't draft Pierzynski hoping for 25 home runs again -- you'll be lucky if he hits 15. And things are further complicated with him likely sharing at-bats with Geovany Soto. Pierzynski is best left for the later rounds of most drafts, as a backup catcher.

Year	AB	R	Н	HR	RBI	SB	BA	Roto Rank
2013 (proj)	440	58	120	13	64	0	0.273	109
2012	479	68	133	27	77	0	0.278	113
2011	464	38	133	8	48	0	0.287	310

#### Buster Posey, SF

1B/C

С

Buster Posey's 2012 season began with a great deal of uncertainty, as he had not played since the previous May due to a gruesome injury to his leg and ankle. The grisly aftermath of the violent home plate collision between Posey and Marlins outfielder Scott Cousins had faded by November, as Posey had collected the National League MVP award, a batting title and a World Series championship. Posey had no problem rediscovering the home run power he established in his 2010 rookie season, as he mashed 24 homers in 2012. He didn't merely keep pace with his rookie level of performance, as he saw huge increases in his doubles and walk rates. The improvement could be sustainable as Posey became a more productive line drive hitter. According to FanGraphs, Posey hit 19 line drive doubles in 148 games in 2012 as compared to five in 108 games in 2010. With the proven ability to hit for power and average and a likely spot in the middle of the Giants' order, Posey is arguably the most valuable catcher in Fantasy, and he is sure to be the first backstop drafted in many leagues.

Year	AB	R	Н	HR	RBI	SB	BA	Roto Rank
2013 (proj)	510	73	157	22	94	1	0.308	11
2012	530	78	178	24	103	1	0.336	25
2011	162	17	46	4	21	3	0.284	522

#### Wilson Ramos, WAS

С

Wilson Ramos returned from his harrowing offseason experience of being kidnapped in Venezuela to assume the starting catcher's role with the Nationals last spring. Ramos did not get to enjoy his return to work for long, as he tore his ACL in a game in mid-May. As a result of two surgeries on his right knee, Ramos missed the remainder of the season, but he is expected to be ready for spring training. Manager Davey Johnson wants to ease Ramos back into his job, so Kurt Suzuki will begin the year as the team's starting catcher while Ramos will fill a backup role. If Ramos can prove he is healthy enough to field his position on a regular basis -- and if he performs well -- he could still earn a larger share of playing time. Because Ramos can hit for power, he could make a solid contribution in standard mixed league, should he earn at least an even share of starts. That makes him worth drafting in the later rounds in standard mixed leagues.

Year	AB	R	н	HR	RBI	SB	BA	Roto Rank
2013 (proj)	270	34	69	9	35	0	0.256	488
2012	83	11	22	3	10	0	0.265	732
2011	389	48	104	15	52	0	0.267	258

#### Austin Romine, NYY

With Russell Martin packing his bags for Pittsburgh, the Yankees have a threeheaded catching monster lined up for 2012, with only two of the options likely making the team. Austin Romine and Francsico Cervelli are the two best starting candidates, with the 24-year-old Romine, twice ranked among Baseball America's top 100 prospects, looking like he is headed to Triple-A, at least initially, as he shakes off rust from a 2011 almost entirely lost to a back injury. Romine has decent power and has stolen as many as 11 bases in a minor league season. He has a career .278 minor league batting average and should be in line for plenty of doubles when he arrives. For now, though, it looks like Cervelli will start, with Stewart backing him up, and Romine falling somewhere between an AL-only reserve and a keeper league option.

Year	AB	R	н	HR	RBI	SB	BA	Roto Rank
2013 (proj)	275	34	73	5	35	1	0.265	502
2012	0	0	0	0	0	0	0.000	1079
2011	19	2	3	0	0	0	0.158	1273

#### Wilin Rosario, COL

С

С

C

С

Wilin Rosario started the 2012 season as the lesser half of a catching timeshare with veteran Ramon Hernandez, but it only took about a month and a half for him to force his way into a clear starting role. Just as he had done in parts of two seasons in Double-A, Rosario hit home runs at a torrid pace off of big league pitchers, even though he had been skipped over Triple-A. In 117 games, the rookie connected for 28 homers, though 18 of those came in the thin air of Coors Field. Rosario may rely on his home park to boost his power stats, but he will be back as the Rockies' backstop in 2013, so there is no reason to expect his home run production to drop off. Unlike his predecessor, Chris lannetta, Rosario is not as reliant on a high flyball rate to post big power numbers, so he can be counted on to hit for a decent batting average. With ample playing time in store, Rosario is a safe bet to be drafted as a top 10 catcher in mixed leagues.

Year	AB	R	Н	HR	RBI	SB	BA	Roto Rank
2013 (proj)	425	62	109	27	67	2	0.256	62
2012	396	67	107	28	71	4	0.270	114
2011	54	6	11	3	8	0	0.204	820

#### David Ross, BOS

After four years of impressive slugging percentages during 150-at-bat stints as the backup to Brian McCann in Atlanta, David Ross moves on to Boston in 2013, where he may have an even harder time securing regular at-bats. Not only does he have to contend with last year's starter, another former backup to McCann in Jarrod Saltalamacchia, but he also has to watch out for up-and-comer Ryan Lavarnway and (perhaps) free agent signee Mike Napoli. Of those, Ross figures to be the one most often replacing Saltalamacchia behind the plate, but what good will another 150 at-bats do him? He has pop, but Ross is no more than a late-round pick in AL-only leagues that require the use of two catchers.

Year	AB	R	Н	HR	RBI	SB	BA	Roto Rank
2013 (proj)	150	16	41	6	25	0	0.273	649
2012	176	18	45	9	23	1	0.256	529
2011	152	14	40	6	23	0	0.263	571

#### Carlos Ruiz, PHI

Despite missing 38 late-season games with plantar fasciitis, Carlos Ruiz had a career year across the board in 2012, setting highs in home runs (16), RBI (68), doubles (32), batting average (.325), and steals (four). And then, in November, Ruiz got hit with a 25-game PED suspension, and the world let out a collective "a-hal" To Ruiz' credit, this was for amphetamines, not steroids, so it was more of a focus thing than muscle-building. And since we've seen what he is capable of doing while missing 38 games, not having him for 25 doesn't seem like such a terrible prospect. Ruiz' numbers were essentially even at home and on the road, although he did have a much higher average in the first half of the season. But his peripherals didn't change much, outside of his HR/FB rate spiking (via FanGraphs). Based on his career prior to 2012 and the revelation



that he tested positive for PEDs, Ruiz is a good bet to dip back down in most categories. But we can't fully ignore last season, so the dip may not be that dramatic. It's not crazy to expect Ruiz to hit double-digits in home runs again, but he will end up much closer to 10 home runs than 20. His regression and suspension should combine to make him a late-round selection in most leagues.

Year	AB	R	Н	HR	RBI	SB	BA	Roto Rank
2013 (proj)	320	46	94	10	40	2	0.294	200
2012	372	56	121	16	68	4	0.325	130
2011	410	49	116	6	40	1	0.283	317

#### Jarrod Saltalamacchia, BOS

С

С

Jarrod Saltalamacchia seemed to finally realize his potential in 2012, breaking out for 25 home runs in 405 at-bats. Sure, he only hit .222, but that's the going rate for mid-level, power-hitting catchers in today's game. The big question heading into 2013 with Saltalamacchia is what his role might play -- how the Red Sox will handle his playing time with Mike Napoli, David Ross and Ryan Lavarnway now in the mix. Saltalamacchia was broken into the league -- with both Texas and Atlanta -- with catcher/first base duality in mind, so if Ryan Lavarnway or Napoli (who also have the same dual-eligibility mold) don't slide to first, then Saltalamachia can. But who are we kidding? A trade has to be on its way. This team has four catchers right now. No matter where he lands, though, if you buy into the home runs leveling off, Saltalamacchia could be a late-round pick as your starting catcher in 2013. If you see regression and a sharing of at-bats, however, you may want to look elsewhere.

Year	AB	R	Н	HR	RBI	SB	BA	Roto Rank
2013 (proj)	360	48	82	20	55	0	0.228	199
2012	405	55	90	25	59	0	0.222	238
2011	358	52	84	16	56	1	0.235	269

#### Hector Sanchez, SF

Going into last season, Hector Sanchez had played just 59 games above Class A, and 13 of those were in the majors, but the Giants entrusted Sanchez as their backup catcher. With Buster Posey getting the occasional start at first base, Sanchez managed to start 48 games last season, and he came through with a .280 batting average, 34 RBI and 15 doubles in 218 at-bats. The 23-year-old had also shown doubles power in the minors, but last season he was helped by a .228 batting average on flyballs in play that was 93 points above the league average. Sanchez probably won't see an increase in playing time this season, and he could very well see a dip in his production, since he is unlikely to get so many flyball hits again. Consider him as filler in NL-only leagues.

Year	AB	R	Н	HR	RBI	SB	BA	Roto Rank
2013 (proj)	124	11	34	2	18	0	0.274	808
2012	218	22	61	3	34	0	0.280	496
2011	31	0	8	0	1	0	0.258	1062

#### Carlos Santana, CLE

#### 1B/C/DH

The good news on Carlos Santana: in 2012, he brought his average up, struck out less and saw his on-base percentage rise. He also played 21 games at first base, giving him eligibility at two positions in most leagues heading into 2013. The bad news? His home runs, doubles and OPS all fell. Santana is valuable in points leagues, as he gets valuable walks, but in Roto leagues, it's not especially comforting to have a small rise in average while watching his home runs dip. Santana's 18 home runs still put him in the top 10 among catchers, but he has 25 -- even 30 -- home run potential. Points leaguers can fall back on his walks, but Roto owners can find a catcher with power and an unimpressive average at a much cheaper price (Mike Napoli, Jarrod Saltalamacchia, Wilin Rosario) than the early round tag on Santana.

Year	AB	R	Н	HR	RBI	SB	BA	Roto Rank
2013 (proj)	520	79	139	24	84	3	0.267	19
2012	507	72	128	18	76	3	0.252	156
2011	552	84	132	27	79	5	0.239	102

#### Geovany Soto, TEX

С

Geovany Soto has power. That much, we know. But his .248 career batting average is not representative of his capabilities at the plate -- he's more feast or famine. In the last five seasons, Soto has produced averages of .285, .218, .280, .228, and .198. The upside to the average fluctuations? Soto has averaged about 16 home runs per season in that span. There's really no telling what average will come off his bat in 2013, so it's best to expect about .220 and then take anything above that as a pleasant bonus. You get Soto for his moderate power and then close your eyes and cross your fingers with the rest. The Rangers' signing of A.J. Pierzynski complicates things a bit -- unless Ron Washington gets creative with his lineups, Soto is probably stuck in a platoon, making him a gamble as a second catcher in AL-only drafts.

Year	AB	R	н	HR	RBI	SB	BA	Roto Rank
2013 (proj)	220	35	52	8	37	0	0.236	513
2012	324	45	64	11	39	1	0.198	441
2011	421	46	96	17	54	0	0.228	315

#### Kurt Suzuki, WAS

С

С

Though Kurt Suzuki has never excelled in any particular Fantasy category, there was a time when he was a decent mixed league option. Because Suzuki didn't miss many starts for the A's and didn't miss on many attempts at contact, he would be among the top catchers in base hits. Over the last three seasons, Suzuki still made contact at a good rate, but increasingly he would pop the ball up for easy outs. The steady drop in batting average finally led to an erosion of his playing time last season, and by early August, Suzuki had been ticketed out of Oakland. Traded to make room for prospect Derek Norris, Suzuki found regular playing time again with the Nationals, and he also rediscovered a higher batting average. Having reduced his popup and strikeout rates, Suzuki hit .267 in 43 games with Washington. Though it's hard to judge from a two-month sample, perhaps Suzuki's resurgence was for real. However, playing time is just as important to Suzuki's value and he will be splitting time behind the plate with Wilson Ramos. That makes Suzuki no more than a late-round option for owners in standard mixed leagues.

Year	AB	R	Н	HR	RBI	SB	BA	Roto Rank
2013 (proj)	360	44	91	10	49	1	0.253	272
2012	408	36	96	6	43	2	0.235	445
2011	460	54	109	14	44	2	0.237	314

#### Josh Thole, TOR

After showing progress at the plate over the previous two seasons, Josh Thole suffered a serious setback in 2012 as he batted a career-low .234. He also hit just one home run with 21 RBI in 321 at-bats and lost playing time to Kelly Shoppach after he was acquired from the Red Sox. The Mets traded him to the Blue Jays in the R.A. Dickey deal during the offseason and the 26-year-old is expected to backup J.P. Arencibia behind the plate. Thole will benefit from a more potent lineup in Toronto and could end up being the personal catcher for Dickey based on their history in New York. Since he probably won't see a ton of playing time over Arencibia, however, plan on leaving him for AL-only formats -- at best -- on Draft Day.

Year	AB	R	Н	HR	RBI	SB	BA	Roto Rank
2013 (proj)	288	21	73	2	26	0	0.253	719
2012	321	24	75	1	21	0	0.234	702
2011	340	22	91	3	40	0	0.268	479

#### Matt Wieters, BAL

Once again, Fantasy owners went into 2012 expecting great things from former top prospect Matt Wieters, and once again, he failed to live up to those expectations. True, he did set career highs in several categories -- including games played, home runs and RBI -- but to be one of the top offensive catchers in the game, he'll have to do better than a .249 batting average and.764 OPS. So what are the reasons you might fall for it again this year? Well, Wieters' best work came in September, when he not only hit .296 with six home runs but also walked at a rate more in line with his minor-league numbers, which may suggest he's beginning to get a leg up on major-league pitching. Of course, if



you feel like you've heard that before, that's because he did about the same thing last season, only in August as well as September. So was it progress or just a well-timed hot streak? Considering he's still only 26, either one is plausible, but as many times as Wieters has fooled us in the past, you're better off expecting his usual production in 2013. That production is good enough to rank him among the top six catchers in Fantasy, but it keeps him out of the Buster Posey and Joe Mauer class.

Year	AB	R	Н	HR	RBI	SB	BA	Roto Rank
2013 (proj)	525	70	140	26	89	2	0.267	28
2012	526	67	131	23	83	3	0.249	143
2011	500	72	131	22	68	1	0.262	128

#### Mike Zunino, SEA

С

С

For the Mariners to draft a player in 2012 who would effectively render last offseason's big addition, Jesus Montero, nothing more than a DH for the foreseeable future, he'd have to be a special talent. That Mike Zunino is, winning both Baseball America College Player of the Year and the Golden Spikes Award in 2012. A well-rounded hitter with a keen batting eye and plus power, he wasn't the least bit intimidated in his first professional season, hitting .360 with 13 homers in only 161 at-bats as he advanced all the way to Double-A Jackson. The minor leagues don't look like they're going to be much of an obstacle for Zunino, which is probably why the Mariners preemptively cleared a spot for him by trading John Jaso to the Athletics this offseason. Regardless of whether the Mariners intended for the 22-year-old to be on the fast track, he's on it, which means Fantasy owners should look for him to arrive at some point in 2013. And if his transition to the majors is anything like his transition to the minors, he'll make winners out of the Fantasy owners who invested a late-round pick in him.

Year	AB	R	Н	HR	RBI	SB	BA	Roto Rank
2013 (proj)	160	24	41	6	22	0	0.256	636

#### Travis d'Arnaud, NYM

You know how every June or so, that one prospect arrives with such a bang that the owner who had the foresight to stash him at the beginning of the season almost has an unfair advantage the rest of the way? For most of 2012, Travis d'Arnaud looked like he'd be that guy ... well, the one who came after Mike Trout and Bryce Harper anyway. He was hitting over .300 with an OPS over .900 -- achieving those marks for a second straight step up the organizational ladder -- and his 16 home runs ranked third in the Pacific Coast League. That was in June. Unfortunately, the month ended not with a promotion, but with a torn posterior cruciate ligament in his left knee, sidelining him for the rest of the season. Talk about a missed opportunity. Fortunately, the next one should be in short order with his new team, the Mets. As the prize of the R.A. Dickey deal, d'Arnaud will get an opportunity to start behind the plate at some point in 2013. The only question is whether or not it'll be on opening day. His only real competition for the job is John Buck , who has hit .213 over the last two seasons. Still, if the rebuilding Mets want to delay d'Arnaud's arbitration clock, they might send him to the minors for the first couple months. Clearly, the 24year-old has nothing more to learn there. He's on the verge of becoming the next great catcher in Fantasy, whether in April or June. If you want to be the owner who had the foresight to stash him, you better target him late in mixedleague drafts.

Year	AB	R	н	HR	RBI	SB	BA	Roto Rank
2013 (proj)	200	31	54	7	31	2	0.270	493
2012	0	0	0	0	0	0	0.000	1079

# First Baseman

#### Yonder Alonso, SD

When Yonder Alonso homered five times in only 88 at-bats during a late-season trial with the Reds, he looked ready to anchor the middle of just about any lineup in baseball. Unfortunately, the presence of Joey Votto forced the Reds to make it someone else's lineup, and that lineup just so happened to line up in San Diego, where home runs go to die. It was a stark contrast from the bandbox of Great American Ballpark, and it showed in his numbers. In more than six times the atbats he had in 2012, Alonso failed to hit even twice as many homers, his slugging percentage plummeting from .545 to .393. What's curious is that even though six of his nine homers came on the road, his slugging percentage was actually lower there than at home, which suggests he may have altered his swing to compensate for the cavernous PETCO Park. The one silver lining for Alonso is that the Padres opted to move in the fences in the offseason, so if he's able to recapture what he had in Cincinnati, he has a chance to get his career back on track. As he nears his 26th birthday, though, he won't get infinite chances. Until you see sure signs of a turnaround, you're probably better off leaving Alonso for NL-only leagues.

Year	AB	R	Н	HR	RBI	SB	BA	Roto Rank
2013 (proj)	555	64	161	16	80	4	0.290	252
2012	549	47	150	9	62	3	0.273	248
2011	88	9	29	5	15	0	0.330	603

#### Brandon Belt, SF

1B

**1B** 

Unlike in his 2011 rookie season, Brandon Belt got a genuine chance at regular playing time last season, but he didn't produce home runs like he had as a minor league prospect. Nonetheless, there were clear signs of progress for the Giants' primary first baseman. Belt struck out far less often and drew walks at a higher rate. He also raised his batting average 50 points as he rediscovered the line drive power he displayed in the minors. The reappearance of Belt's doubles power -- he produced 27 doubles in 411 at-bats -- was a boon to owners in points leagues. After hitting nine home runs in an abbreviated rookie season, Belt's output of seven homers last year had to be a letdown. He will be just shy of his 25th birthday on opening day, so Belt is a strong bet to improve, as he could add home run power to the gains he achieved last season. Owners in standard mixed leagues should pursue a safer option to man first base, but because of his untapped potential, taking Belt in the later rounds would be an advisable gamble.

Year	AB	R	н	HR	RBI	SB	BA	Roto Rank
2013 (proj)	480	59	133	14	71	12	0.277	286
2012	411	47	113	7	56	12	0.275	222
2011	187	21	42	9	18	3	0.225	541

#### Lance Berkman, TEX

After a resurgent 2011 in which he re-entered the MVP discussion with his best all-around numbers in three years, Lance Berkman got a painful reminder of his 36 years of age last May, when he tore the meniscus in his right knee. He then got another reminder in early August when, after a two-month rehabilitation from surgery, he went back on the DL with inflammation in the same knee. At that point, he was pretty much thinking retirement. But then the Rangers came knocking late in the offseason, offering him eight figures and a chance to become a full-time DH. The transition to DH isn't always a seamless one, but in theory, this move has the potential to restore Berkman's Fantasy value. Injuries have been the main thing slowing him down the last four years. When healthy, he's still a .900-OPS guy, as he showed in 2011. The move to Texas reduces his risk of injury by keeping him off the field and puts him back in an extremely hitter-friendly environment. Of course, a regression for the 37-year-old would render all the benefits of the DH spot moot, but as long as you hold off on drafting Berkman until the late rounds, he could prove to be a worthwhile gamble.

Year	AB	R	Н	HR	RBI	SB	BA	Roto Rank
2013 (proj)	324	50	90	16	53	2	0.278	323
2012	81	12	21	2	7	2	0.259	734
2011	488	90	147	31	94	2	0.301	30

## Billy Butler, KC

After watching him linger in the 15-20 homer range for three years, perhaps you



decided Billy Butler had already peaked as a power hitter and was little more than expensive source of batting average and doubles. Oh, ye of little faith. Butler arrived relatively early in his professional career, so he was still in his early 20s for most of those 15-to-20-homer seasons. Upon turning 26 in 2012, which some talent evaluators consider the beginning of a player's peak years, he peaked with 29 home runs. It wasn't the most unexpected turn of events. The scouts had predicted he would hit for power when he was coming up through the minors. It caught many Fantasy owners by surprise, though, just because it hadn't happened yet. Furthermore, the homers were distributed fairly evenly from start to finish, which adds some legitimacy to the breakout, and Butler achieved the new heights in power without sacrificing the batting average that made him such a highly regarded Fantasy option in the first place. Now that average and power are both in his arsenal, not much separates him from the elite first basemen -- that's right, he's eligible at first base -- like Prince Fielder and Adrian Gonzalez. He'll go a couple rounds later just because he lacks their track record, but clearly, "expensive" no longer applies to Butler entering 2013.

Year	AB	R	Н	HR	RBI	SB	BA	Roto Rank
2013 (proj)	600	70	182	25	102	2	0.303	103
2012	614	72	192	29	107	2	0.313	27
2011	597	74	174	19	95	2	0.291	70

#### Matt Carpenter, STL

Nobody expected much from Matt Carpenter when he made the Cardinals out of spring training last year. Overshadowed by Matt Adams and Zack Cox in the minor-league system, he wasn't as much a building block for the future as a 26year-old who had nowhere else to go. But beginning the first week of the season, when he filled in for an injured Lance Berkman, Carpenter showed the Cardinals he had a bat worth keeping him in the lineup. And they found creative ways to get it there, letting him spell an injury-prone David Freese or fill in for a banged-up Carlos Beltran from time to time. They even gave him a couple starts at second base and liked his performance there enough to give him an extended look at the position this spring. Of course, top prospect Kolten Wong will eventually claim second base, but among the candidates currently deemed major league-ready, Carpenter certainly offers the most offensively. With a good on-base percentage and doubles and triples pop, he would have genuine mixedleague appeal if he won a starting job. It's too much of a long shot for you to target him outside of NL-only formats, though.

Year	AB	R	Н	HR	RBI	SB	BA	Roto Rank
2013 (proj)	440	67	122	12	72	2	0.277	297
2012	296	44	87	6	46	1	0.294	309
2011	15	0	1	0	0	0	0.067	1339

#### 1B/DH Chris Carter, HOU

1B/DH/OF

1B/2B/3B/OF

As a minor leaguer, Chris Carter showed impressive power, but he was also strikeout-prone. Up until last season, Carter failed to produce during his major league callups with Oakland, as he made too little contact, and he didn't produce the power to make up for it. In 2012, Carter finally started to make good on his potential. His 83 strikeouts in 218 at-bats held his batting average down to .239, but in that limited playing time, he blasted 16 home runs and drove in 39 runs. Carter played well enough that he served as the A's starting first baseman for much of the second half of the season before eventually settling into a platoon with Brandon Moss. Now with the Astros, Carter has a chance to expand his playing time even further, getting opportunities to play at first base, left field and designated hitter. He probably won't get enough at-bats to be relevant in standard mixed leagues, but Carter is worth targeting in any format deeper than that.

Year	AB	R	Н	HR	RBI	SB	BA	Roto Rank
2013 (proj)	400	63	92	25	68	3	0.230	301
2012	218	38	52	16	39	0	0.239	341
2011	44	2	6	0	0	0	0.136	1369

**1B/DH** 

#### Tyler Colvin, COL

Tyler Colvin surprised many Fantasy owners with his 20-homer rookie season in 2010, but just as quickly as he earned attention, he fell into obscurity just a year later. Coming back from a collapse lung, he hit just .150 in 2011, so expectations were low when Colvin came over to the Rockies last offseason. He took full advantage of Coors Field, hitting 11 of his 18 homer runs there and batting .338 (as opposed to .244 on the road). Colvin logged 136 games, making at least 30 appearances at first base, center field and right field. He should get a healthy amount of playing time at those positions again in 2013, so even without an everyday job, Colvin should produce enough to be worth a pick in deeper mixed leagues.

Year	AB	R	Н	HR	RBI	SB	BA	Roto Rank
2013 (proj)	328	46	82	15	49	4	0.250	359
2012	420	62	122	18	72	7	0.290	123
2011	206	17	31	6	20	0	0.150	832

#### Allen Craig, STL

1B/OF

Chances are Allen Craig wasn't drafted in your Fantasy league last year. At the time, he was recovering from offseason knee surgery and didn't have an everyday job waiting for him. When he did finally return as an injury replacement for Lance Berkman on May 1, he wound up hitting .404 (19 for 47) with five homers in his first 12 games. With that, his playing time was no longer in question. Perhaps it shouldn't have been in the first place. At every other stage of his professional career -- be it as a minor-leaguer, a part-timer during the 2011 season or an injury replacement during the 2011 postseason -- Craig proved capable of hitting .300 with a .900 OPS. So why wouldn't it translate to full-time duty? Now that he's proven it does, having maintained a batting average right around .300 for the final five months of 2012, a starting job -- whether at first base or the outfield -- is Craig's for the foreseeable future. He may not have much room to improve at age 28, but considering he averaged more Head-to-Head points per game than high-profile teammate Matt Holliday last year, he's worthy of an early round pick just as he is.

Year	AB	R	Н	HR	RBI	SB	BA	Roto Rank
2013 (proj)	560	90	171	29	106	2	0.305	55
2012	469	76	144	22	92	2	0.307	68
2011	200	33	63	11	40	5	0.315	286

#### Michael Cuddyer, COL

1B/OF

1B/DH/OF

After struggling to hit for power in his two seasons at Target Field, Michael Cuddyer left the Twins for a three-year, \$31.5 million deal with the Rockies. Coors Field went a long way towards helping Cuddyer to revive his career, as he slugged .489 for his highest mark since playing his home games in the Metrodome. He certainly enjoyed an assist from his home park, as his slugging percentage was .515 at home. Unfortunately, those stats were compiled through just 101 games, as Cuddyer missed almost all of the season's final two months due to an oblique injury. He is set to return for spring training, and as long as he remains with Colorado, he will have value for owners in standard mixed leagues. Even with the potential for 25 to 30 homers, Cuddyer remains a late-round option, as he provides only modest help with batting average and stolen bases.

Year	AB	R	Н	HR	RBI	SB	BA	Roto Rank
2013 (proj)	510	78	133	21	80	6	0.261	233
2012	358	53	93	16	58	8	0.260	198
2011	529	70	150	20	70	11	0.284	92

## Chris Davis, BAL

On the one hand, you could argue Chris Davis did what he always does in 2012, posting a pathetic 169-to-37 strikeout-to-walk ratio that kept his on-base percentage below .330 and led to one especially long cold streak. But on the other hand, he hit 33 homers, which is, you know, awesome. He hadn't even hit 20 since 2009. The key was getting off to a hot start. After the way Davis hit in April and May, the Orioles were willing to stick with him during that two-month drought from June 15 to Aug. 17 in which he hit .187 with a .551 OPS, and he rewarded them by hitting .326 with 15 home runs and a 1.104 OPS over his final 36 games. Unfortunately, because those end-of-the-year numbers are so fresh on the minds of Fantasy owners, particularly the ones who had or faced Davis in the playoffs, they have the potential to inflate his value on Draft Day. He may

**1B/OF** very well hit 30 homers again if the Orioles are willing to ride out his peaks and valleys, but he isn't going to avoid the valleys, not with that strikeout-to-walk rate. Because his 2012 performance, as good as it was, was only good enough to make him the No. 22 first baseman in Head-to-Head leagues, your best bet is to treat Davis as a cheap source of power worth drafting in the later rounds.

Year	AB	R	Н	HR	RBI	SB	BA	Roto Rank
2013 (proj)	510	73	139	32	90	2	0.273	131
2012	515	75	139	33	85	2	0.270	79
2011	199	25	53	5	19	1	0.266	526

#### Ike Davis, NYM

**1B** 

Ike Davis had his 2011 campaign cut short due to an ankle injury but proved last season that he can be a big-time run producer for the Mets. Despite batting just .201 in the first half, he hit 12 home runs with 49 RBI and turned things around in a big way down the stretch. Davis would post 20 homers with a .542 slugging percentage over his final 75 games to finish the year with 32 long balls and 90 RBI. While there were rumors he could be on the move in the offseason, Davis enters 2013 as the starting first baseman in New York and should only benefit from the fences being moved in at Citi Field. His career .235 average and .415 slugging percentage at home should go up and the 25-year-old has a legitimate chance at driving in 100 runs for the first time. Davis seems primed for a breakout campaign so consider him solid option in most Fantasy formats on Draft Day, worthy of being selected in the middle rounds.

Year	AB	R	н	HR	RBI	SB	BA	Roto Rank
2013 (proj)	510	74	138	29	90	0	0.271	182
2012	519	66	118	32	90	0	0.227	132
2011	129	20	39	7	25	0	0.302	480

#### Greg Dobbs, MIA

1B/3B/OF

Aside from Hanley Ramirez's half-season at the hot corner, the Marlins have had problems finding a regular third baseman over the last two years, but Greg Dobbs has received 114 starts at the position over that span. The Marlins signed Placido Polanco this offseason, so starts will probably be harder to come by for Dobbs in 2013. Even as a starter, Dobbs has limited appeal for Fantasy, as he has lost some of the home run thump he showed when he was with the Phillies. Dobbs still has gap power, so he can produce a decent batting average, but that's about all that Fantasy owners can count on. Only consider drafting Dobbs in deeper NL-only leagues.

Year	AB	R	Н	HR	RBI	SB	BA	Roto Rank
2013 (proj)	298	26	79	6	34	2	0.265	528
2012	319	26	91	5	39	4	0.285	381
2011	411	38	113	8	49	0	0.275	334

#### Adam Dunn, CHW

1B/DH

It's almost like 2011 never happened for Adam Dunn. Riding a streak of seven straight seasons with 38 or more home runs, Dunn signed with the White Sox before the 2011 season and completely bottomed out, hitting 11 home runs with a .159 average in 415 at-bats. And then 2012 arrived, and Dunn, with the help of hitting coach Don Cooper, began mashing the ball again. His 41 home runs were the most since 2004, when he hit 46. He led MLB in both walks and strikeouts. His average flirted with the Mendoza Line, finally finishing at .204. and the 6-foot-6, 285-pound designated hitter/first baseman even stole two bases. Dunn would be lucky, at this point, to see his average get anywhere close to his .240 lifetime mark, but you aren't drafting Dunn for that aspect of his game. He's pure power. And now that he's fixed whatever ailed him in 2011, he seems primed to maybe even improve on those numbers in 2013, with some momentum hopefully carrying over to this spring. He makes for a decent selection toward the end of the middle rounds in most drafts.

Year	AB	R	Н	HR	RBI	SB	BA	Roto Rank
2013 (proj)	545	83	112	36	91	0	0.206	248
2012	539	87	110	41	96	2	0.204	88
2011	415	36	66	11	42	0	0.159	647



#### Edwin Encarnacion, TOR

Edwin Encarnacion finally had the breakout Fantasy owners had been waiting for in 2012, as he became an elite producer. He batted .295 with 23 home runs and 58 RBI in the first half and continued his power surge after the All-Star break. Encarnacion would end up setting career marks with 42 homers, 110 RBI and a .557 slugging percentage. Oh, and throw in 13 stolen bases for good measure. He finished fourth in the majors in home runs and tied for fifth in RBI. At age 29, Encarnacion could just be scratching the surface of his power potential and with the offseason moves the Blue Jays made, he should have plenty of opportunities to drive in runs in 2013. Plan on targeting Encarnacion in the first few rounds on Draft Day as a solid source of power.

Year	AB	R	Н	HR	RBI	SB	BA	Roto Rank
2013 (proj)	565	87	153	36	100	10	0.271	57
2012	542	93	152	42	110	13	0.280	6
2011	481	70	131	17	55	8	0.272	134

#### Prince Fielder, DET

In his first season as a Tiger, Prince Fielder clearly missed hitting at his former home of Miller Park, but the move didn't prevent him from being one of the top Fantasy first basemen. He hit 18 home runs in 81 games at Comerica Park, as opposed to hitting 24 in the same number of games at Miller Park in 2011, and accordingly, his power and run production numbers sagged. Fielder made up for the mild power slump by cutting back on strikeouts, and the additional contact helped him to achieve a career-high .313 batting average. If he can combine his newfound knack for contact with the power that made him a perennial threat to hit 40 homers, Fielder could be one of the top producing first baseman in all of Fantasy, worthy of a first-round pick. Before you use a first-rounder on the big slugger, be aware that he did not hit for nearly as much power on the road has he did at Miller Park during his last two years in Milwaukee. Without help from the Brewers' home park, Fielder's best power-hitting days may be behind him. Still, he is likely to be one of the top three first basemen, and it will require an early-round pick to get him.

Year	AB	R	н	HR	RBI	SB	BA	Roto Rank
2013 (proj)	565	93	170	35	106	1	0.301	23
2012	581	83	182	30	108	1	0.313	19
2011	569	95	170	38	120	1	0.299	17

#### Todd Frazier, CIN

Todd Frazier is going to enter 2013 with eligibility at both first and third base. And he'll be a viable candidate at both after putting up a .273 average with 19 home runs and 26 doubles in just 422 at-bats last season. Frazier benefited from timely injuries to Scott Rolen and Joey Votto in 2012, allowing him to show off his talents, which would have otherwise been buried on the bench. Heading into 2013, Frazier is penciled in as the starting third baseman, but he also played seven games in the outfield last year, so there exist some scenarios -mostly among Reds fans -- where Frazier starts in place of free agent Ryan Ludwick. Either way, outfield eligibility will only increase his value. Frazier should be a mid-to-late round selection in most drafts, able to help in average and power categories in 2013.

Year	AB	R	Н	HR	RBI	SB	BA	Roto Rank
2013 (proj)	500	63	126	24	82	5	0.252	283
2012	422	55	115	19	67	3	0.273	177
2011	112	17	26	6	15	1	0.232	617

#### Freddie Freeman, ATL

In a season full of ups and downs, Freddie Freeman somehow ended up right back where he started in 2012, with an OPS nearly identical to the one he put together as a rookie in 2011. While the lack of progression might be discouraging to some, keep in mind Freeman achieved that OPS despite losing nearly 25 points on his batting average. He made up the difference with a higher walk rate and improved power, which are the more important measurements for a budding middle-of-the-order hitter. Granted, you'd like to see a higher batting average from him, but you also have to account for that .193 mark he put up during a 29-game period in May and June when he was battling blurred vision and a bruised index finger. The bottom line is Freeman did make progress in 2012, even if it didn't show up in the OPS. It may have been subtle, but he's only



**1B/DH** 23. The big jump likely won't come until he's 25 or 26. Where he is now, he's already a top-12 first baseman in Fantasy, and continued development (not to mention improved health) could easily put him in the top 10. Give him a look after the Billy Butler and Mark Teixeira types go off the board.

Year	AB	R	Н	HR	RBI	SB	BA	Roto Rank
2013 (proj)	570	95	163	25	100	2	0.286	89
2012	540	91	140	23	94	2	0.259	84
2011	571	67	161	21	76	4	0.282	105

#### Paul Goldschmidt, ARI

**1B** 

1B/3B

Quick question: who led all first basemen in steals in 2012? Answer: Paul Goldschmidt with 18. In 315 minor league games over three years, Goldschmidt had 17 total steals. Expected to hit for power and average, he returned some unexpected value on the basepaths as well, but only after a slow start. After a sad little April that saw him hit just .193 in 18 games, Goldschmidt exploded in May and June, hitting 10 home runs and driving in 27 runs. In June alone, he had a 1.147 OPS. Goldschmidt finished the season with a .286 average and 20 home runs over 514 at-bats. And he stole 12 of his 18 bases over the last three months of the season. You want Goldschmidt for the 25-year-old's still-developing power -- the speed is just a nice little door prize. He should be taken in most drafts in the middle rounds.

Year	AB	R	Н	HR	RBI	SB	BA	Roto Rank
2013 (proj)	535	95	149	26	98	16	0.279	54
2012	514	82	147	20	82	18	0.286	42
2011	156	28	39	8	26	4	0.250	438

#### Adrian Gonzalez, LAD

1B

**1B** 

If Adrian Gonzalez's first season in Boston was a disappointment -- and by some of the more optimistic projections, it was -- his second was an abject disaster. He couldn't get his power stroke going, homering just twice in April, May and June. In 2011, he had an excuse for hitting only 27 homers. He had undergone shoulder surgery in the offseason. But this? This didn't make any sense. With his batting average languishing in the .260 range for most of that stretch, he's one of the biggest reasons why the Red Sox fell out of the race. And once they fell out of the race, he had to go, landing once again in the NL West, only this time with the Dodgers. Back on familiar turf, Gonzalez was at least steady with the batting average even if his power didn't improve. On the surface, the jump from Fenway Park to Dodger Stadium wasn't the greatest thing for his Fantasy value, but he did have success at PETCO Park all those years. And though the still-unexplained loss of power is troubling, his second half (in which he hit .317 with 12 homers and an .878 OPS) was significantly better than his first. Since he's no longer a lock for 30 homers, Gonzalez clearly isn't a first-round pick anymore, but he's still a good enough hitter to rank among the top six or seven first basemen.

Year	AB	R	Н	HR	RBI	SB	BA	Roto Rank
2013 (proj)	610	87	190	28	111	1	0.311	43
2012	629	75	188	18	108	2	0.299	57
2011	630	108	213	27	117	1	0.338	9

**1R** 

#### Alex Gonzalez, MIL

# Alex Gonzalez has been inconsistent in recent years, but he started off the 2012 season as if it was going to be one of his better years. One month in from opening day, Gonzalez had a .259/.326/.457 slash line that would have put him on pace for one of his best seasons, but a torn ACL in his right knee put him out of commission for the rest of the year. For awhile, the Brewers got by with journeymen at shortstop, but they acquired prospect Jean Segura from the Angels in late July, and he was given a starting role within days of arriving. Gonzalez, now a free agent, could return to the Brewers, but if he did, he would likely be Segura's backup. Should he sign on as some team's starting shortstop, he showed early last season that he still has some pop in his bat. He has not been one to hit for average or produce runs consistently, so at best, Gonzalez is an option for owners in league-specific formats.

Year	AB	R	Н	HR	RBI	SB	BA	Roto Rank
2013 (proj)	210	23	50	7	26	1	0.238	629
2012	81	8	21	4	15	1	0.259	690
2011	564	59	136	15	56	2	0.241	263

#### Corey Hart, MIL

**1B/OF** 

**1B** 

**1B** 

Corey Hart moved to a new position in 2012, but at the plate, very little had changed from the previous two seasons. Mat Gamel tore the ACL in his right knee one month into the season, and that necessitated Hart's move from the outfield to first base. He responded by posting his second 30-homer season and tying a career high with 91 runs scored, and he finished among the top 10 first basemen in standard Rotisserie and Head-to-Head formats. Aside from a slight uptick in strikeouts and a corresponding dip in batting average, Hart has been a beacon of consistency since 2010, and at age 31, he could keep this pace up for at least another year or two. Though he will remain at first base, Hart got more than enough playing time in at right field to be outfield-eligible for 2013. That will help his value a little, but because he may need knee surgery and could miss up to six weeks of the season, wait until the middle rounds of standard mixed league drafts to take Hart.

Year	AB	R	н	HR	RBI	SB	BA	Roto Rank
2013 (proj)	410	68	110	22	62	5	0.268	206
2012	562	91	152	30	83	5	0.270	53
2011	492	80	140	26	63	7	0.285	78

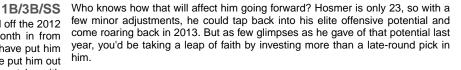
#### Todd Helton, COL

Todd Helton has missed plenty of time in recent seasons due to health issues, but his 69 games played in 2012 was his lowest total since his first year in the majors back in 1997. He was plagued by a hip injury, and when he finally had surgery in August, his season came to an end. He also underwent a minor arthroscopic procedure on his left knee this offseason, but Helton still plans on being ready for spring training and his 17th season with the Rockies. The days of Helton being a sure-fire .300 hitter are long gone, and he is even further removed from being a power threat. Add in his perennial health issues, and owners have little reason to pursue Helton as anything more than a low-end first base option in NL-only leagues.

Year	AB	R	Н	HR	RBI	SB	BA	Roto Rank
2013 (proj)	360	55	95	8	52	0	0.264	373
2012	240	31	57	7	37	1	0.237	453
2011	421	59	127	14	69	0	0.302	145

#### Eric Hosmer, KC

After an impressive rookie showing in which he hit .357 with nine home runs and a .965 OPS in his final 143 at-bats -- numbers that more or less jibe with his minor-league track record -- something went horribly wrong for Eric Hosmer in 2012. At first, the league-wide infatuation with the infield shift seemed to be to blame. He was batting only .204 over the first two months. But even after he made the necessary adjustments, he wasn't back to being the player we saw in 2011, hitting just .246 the rest of the way. His strikeout rate was up. He wasn't driving the ball. In short, he was a mess. Now, he wouldn't be the first high-profile youngster to struggle in his sophomore season. Jason Heyward was just as bad in 2011 before bouncing back in 2012. But Heyward could blame a shoulder injury for his regression. By all accounts, Hosmer was healthy in 2012 -- well, until late September, anyway, when he suffered a tear in his rotator cuff.



Year	AB	R	Н	HR	RBI	SB	BA	Roto Rank
2013 (proj)	545	71	149	21	70	18	0.273	154
2012	535	65	124	14	60	16	0.232	189
2011	523	66	153	19	78	11	0.293	80

#### Ryan Howard, PHI

1B

Ryan Howard gets a pass for his 2012 half-season. Returning from an Achilles injury, Howard had to shake off rust and continue to play his way back into a rhythm as the mostly dead Phillies made a late-season push at an improbable wild card berth. And then he broke his toe in late September and ended the season the same way he began it: on the DL. Howard hit .219 with 14 home runs over 260 at-bats in the effort. The silver lining to the season was that he displayed enough power for would-be owners to be optimistic about a fresh start in 2013. His days of hitting .300 -- or even .280 -- may be long gone, but we hedge because Howard's average has crazy fluctuations and is nearly impossible to predict. His value, however, lies in his power. A healthy Howard is a sure thing to hit 30 home runs and 40 are definitely not out of reach. With half a season to shake off rust, as well as a full offseason to fully heal and distance himself from the Achilles injury, Howard has set himself up to return to his All-Star ways in 2013. He should be off the board by the middle rounds of most drafts.

Year	AB	R	Н	HR	RBI	SB	BA	Roto Rank
2013 (proj)	560	76	133	30	104	0	0.237	202
2012	260	28	57	14	56	0	0.219	371
2011	557	81	141	33	116	1	0.253	50

#### Chris Johnson, ATL

1B/3B

Chris Johnson played 44 games with the Diamondbacks after a July trade and immediately began hammering the ball. His power streak eventually died down, but he finished his 147 at-bat stint with Arizona sporting a .286 average with seven home runs and 35 RBI. After being included in the January deal that sent Justin Upton to Atlanta, Johnson currently projects as the starting third baseman for the Braves -- the heir apparent to Chipper Jones -- and, while he isn't the most exciting player in Fantasy, he does have the ability to hit for a nice average (around .270). Given regular at-bats, Johnson could also hit 15-18 home runs. Consider him the poor man's Todd Frazier or Will Middlebrooks. Decent average, decent power, but not enough in either category to have much value outside of NL-only leagues.

Year	AB	R	Н	HR	RBI	SB	BA	Roto Rank
2013 (proj)	300	33	82	10	42	3	0.273	419
2012	488	48	137	15	76	5	0.281	171
2011	378	32	95	7	42	2	0.251	419

#### **Garrett Jones**, PIT

1B/OF

Garrett Jones had a bounce-back campaign for the Pirates a year ago thanks to a strong finish. He hit 15 home runs with 49 RBI and a solid .523 slugging percentage in 74 games after the All-Star break and finished the year with a career-high 27 homers and 86 RBI. His on-base percentage dipped slightly from his down 2011 campaign but his jump in slugging percentage from .433 to .516 made a huge difference in his Fantasy value. The 31-year-old has been too inconsistent to trust in the majority of formats so far in his career, but the potential for 30 homers means he remains an intriguing option. Jones stands to see the majority of the playing time at first base in 2013 and is worth targeting in mixed leagues on Draft Day.

Year	AB	R	Н	HR	RBI	SB	BA	Roto Rank
2013 (proj)	405	50	102	19	61	0	0.252	330
2012	475	68	130	27	86	2	0.274	99
2011	423	51	103	16	58	6	0.243	229



#### Jeff Keppinger, CHW

#### 1B/2B/3B/DH

Jeff Keppinger makes contact. That skill, along with some defensive versatility, landed him a three-year, \$12 million contract with the White Sox and the inside track on the starting third base job. Because Keppinger rarely strikes out, he can be of use to owners looking for help in the batting average category. However, he is not a sure-fire .300 hitter since he has little power. Only once has Keppinger exceeded 30 doubles, and last season's nine home runs with the Rays were a career high. Even though he will be eligible at second base -- an offense-poor position -- in standard formats for 2013, Keppinger just doesn't offer enough offense to be worth drafting in most mixed leagues. He suffered a broken fibula tripping on a flight of stairs this offseason, but he is expected to be ready for spring training. Barring a setback, his potential for a high batting average gives him value in AL-only leagues, especially in Rotisserie formats.

Year	AB	R	Н	HR	RBI	SB	BA	Roto Rank
2013 (proj)	500	69	147	13	55	0	0.294	302
2012	385	46	125	9	40	1	0.325	244
2011	379	39	105	6	35	0	0.277	396

#### Paul Konerko, CHW

1B/DH

**1B** 

**1B** 

Paul Konerko finished 2012 with a .298 batting average and 26 home runs, numbers that look good, but are a far cry from the .366 average and 1.062 OPS he sported on June 2. Why is that date important? It preceded a three-game break in which Konerko had a procedure on his wrist to alleviate the pain caused by a bone chip. From June 7 on, Konerko hit .263 with a .749 OPS. In October, Konerko underwent surgery to remove the loose body and all indications are that he will be ready for spring training. The 37-year-old first baseman is one of the steadier players in Fantasy, with the realistic expectations every year of a .280 average and 33 home runs. He's also durable -- since 2004, he's played in fewer than 144 games just once. In points leagues, Konerko finished slightly behind teammate Adam Dunn in the overall rankings last year (Konerko was 65, Dunn was 61), but with a full season and a (hopefully) healthy wrist ahead of him, Konerko could end up as a top 10 first baseman in 2013, and will likely be drafted by the time double-digit rounds start.

Year	AB	R	Н	HR	RBI	SB	BA	Roto Rank
2013 (proj)	520	61	148	25	83	0	0.285	234
2012	533	66	159	26	75	0	0.298	100
2011	543	69	163	31	105	1	0.300	43

#### Matt LaPorta, CLE

Matt LaPorta may have run out of chances. A former top prospect, LaPorta has gotten 967 at-bats over the last four seasons, but has just a .238 average and 31 total home runs to show for it. With the Indians loading up on players who can man first base (Nick Swisher, Mark Reynolds, Yan Gomes, Chris McGuinness), LaPorta's 2013 looks grim. If he's traded to a team in need of a corner infielder, his outlook may change. But, for now, LaPorta has no value in most Fantasy formats.

Year	AB	R	Н	HR	RBI	SB	BA	Roto Rank
2013 (proj)	262	26	61	8	33	0	0.233	594
2012	58	2	14	1	5	0	0.241	951
2011	352	34	87	11	53	1	0.247	357

#### Adam LaRoche, WAS

After a 2011 season marred by shoulder surgery, Adam LaRoche entered last season as almost a forgotten man in Fantasy. It wasn't just poor 2011 stats or four-plus months of missed time that led to owners' indifference over LaRoche. Several years of mediocre power numbers led owners to view him as a late-round option. LaRoche rewarded those owners who did draft him with his best season in six years, as he hit 33 home runs with 100 RBI to go along with a typical .271 batting average. He actually needed a red-hot September, in which he banged 10 homers and eight doubles, to finish with such an impressive stat line, so for most of the year, LaRoche was not a radically different player than he had been for the bulk of the previous four seasons. Though he was a top 10 first baseman in standard Rotisserie and Head-to-Head formats in 2012, owners can afford to wait until the middle-to-late rounds to pursue him this spring.

Year	AB	R	Н	HR	RBI	SB	BA	Roto Rank
2013 (proj)	560	70	147	25	86	1	0.263	246
2012	571	76	155	33	100	1	0.271	54
2011	151	15	26	3	15	1	0.172	800

#### Brent Lillibridge, CHC

Brent Lillibridge played for three teams in 2012, hitting .250 with three home runs and 13 steals in 190 at-bats. While he shouldn't be a draft pick this season, it's worth keeping track of his situation, as Lillibridge has two straight seasons of 10 or more steals despite not cracking 200 at-bats either year. For a single-league team in need of a band-aid because of injury or demotion, Lillibridge is at least a decent source of speed as a short-term plug-in off the waiver wire.

Year	AB	R	Н	HR	RBI	SB	BA	Roto Rank
2013 (proj)	158	27	35	6	18	9	0.222	563
2012	190	25	37	3	10	13	0.195	583
2011	186	38	48	13	29	10	0.258	306

#### Adam Lind, TOR

1B/DH

1R

**1B/2B/OF/SS** 

After averaging 28 homers and 91 RBI over the previous three seasons, Adam Lind had a fall from grace in Fantasy in 2012. He batted just .186 with a .314 slugging percentage in his first 34 games before being optioned to Triple-A in mid-May. The Blue Jays even took him off the 40-man roster at one point but Lind hit well enough in the minors to be recalled in late June. He regained his form back in the majors and hit .296 with eight home runs and 34 RBI over his final 59 games. There were some rumblings that Toronto might not bring back the 29-year-old in 2013, but after bolstering the lineup with some big acquisitions in the offseason it looks as though Lind will remain the starting first baseman north of the boarder. Coming off a strong second half, Lind should be able to get back on track this season and will have a ton of lineup protection. Consider him worthy of selecting in the late rounds on Draft Day.

Year	AB	R	Н	HR	RBI	SB	BA	Roto Rank
2013 (proj)	550	54	134	23	79	0	0.244	306
2012	321	28	82	11	45	0	0.255	385
2011	499	56	125	26	87	1	0.251	125

#### James Loney, TB

If you take the stats James Loney put up in his 30-game stint with the Red Sox – after being sent back in the Josh Beckett/Carl Crawford megadeal -- and extrapolate them over an entire season, things don't look pretty. Loney hit .230 (a would-be career low) with two home runs and two doubles in 100 at-bats. We're willing to give Loney, now a Tampa Bay Ray, the benefit of the doubt with the average, as he's a career .282 hitter, and imagine a world where he hits about 12 home runs and 30 doubles in his new home. All 2012 Red Sox stats should be taken with a grain of salt and Loney had the extreme case of playing out a disastrous season with a new team on the opposite coast of where he spent his entire career. He offers little power at a position packed with it, but makes for a safe AL-only play and a decent Cl option in deeper leagues. He's a late-round grab, at best, in mixed leagues.

Year	AB	R	Н	HR	RBI	SB	BA	Roto Rank
2013 (proj)	440	41	121	8	48	2	0.275	396
2012	434	37	108	6	41	0	0.249	437
2011	531	56	153	12	65	4	0.288	165



#### Joe Mauer, MIN

#### 1B/C/DH

This time a year ago, Joe Mauer was on shaky ground in Fantasy. Bilateral leg weakness had forced him to the DL early in 2011, and when he returned, he wasn't the same, collecting just 17 extra-base hits in his final 73 games. But the theory at the time was that he hadn't taken the necessary steps to rehabilitate his lower body after offseason knee surgery, leading to the leg weakness and the reduced power. Whether or not that theory was accurate, Mauer was back in form in 2012. He hit .325 with a .438 slugging percentage in April and never looked back. One measure that may have helped keep him healthy and productive was splitting his starts evenly between catcher and either DH or first base. As he enters his age-30 season, his time behind the plate will likely contend to dwindle as the Twins attempt to preserve him for the long haul, but that's not such a bad thing for his Fantasy value. Less time behind the plate means less need for off days, which means more at-bats, which means more Fantasy production. Mauer was always an elite Fantasy catcher, of course, but now that he's not catching as much, he's even more deserving of an early-round pick. Buster Posey is about the only catcher worth selecting ahead of him.

Year	AB	R	Н	HR	RBI	SB	BA	Roto Rank
2013 (proj)	495	76	156	9	79	6	0.315	20
2012	545	81	174	10	85	8	0.319	70
2011	296	38	85	3	30	0	0.287	427

#### John Mayberry, PHI

1B/OF

After showing some promise in power, speed and batting average in 267 at-bats in 2011, John Mayberry ended up being a bit of a disappointment in 2012. With 441 at-bats, Mayberry actually saw his home run numbers (15/14), average (.273/.245) and steals (8/1) numbers go down. He managed seven more doubles, but Mayberry was supposed to make a leap in 2012 that just was never realized. He showed some spark in July and August, hitting .284 with seven home runs in 141 at-bats, but finished the year with a whimper, batting .229 over his final 29 games. Despite his 2012 failures, Mayberry looked to have a starting job locked up...until Delmon Young was brought on board in late January. Now Mayberry is likely relegated to a platoon role at best, and hopes of a bounceback season are essentially shattered. He's a late gamble in NL-only leagues.

Year	AB	R	Н	HR	RBI	SB	BA	Roto Rank
2013 (proj)	240	31	61	10	34	3	0.254	468
2012	441	53	108	14	46	1	0.245	306
2011	267	37	73	15	49	8	0.273	242

#### **Chris McGuiness**, TEX

Chris McGuiness had a fairly busy winter. He was named the Arizona Fall League MVP after hitting .283 with four home runs, 27 RBI, and five doubles. Left unprotected in the Rule 5 draft, he was picked off the Rangers' roster by the Indians and looked like he might start at DH until the Indians signed Michael Bourn, creating a ripple effect that will likely force McGuiness to the bench. The 24-year-old has a big bat -- he hit 23 home runs in 456 at-bats last season for the Rangers' Double-A affiliate in Frisco. And he hit 19 home runs across two levels in 2010. If McGuiness works his way into semi-regular at-bats, he could provide some pop for an AL-only team. He's worth a flier late in those formats.

Year	AB	R	Н	HR	RBI	SB	BA	Roto Rank
2013 (proj)	280	31	67	10	30	0	0.239	552

#### Kendrys Morales, SEA

#### 1B/DH

**1B** 

No one can reasonably classify Kendrys Morales' 2012 as anything less than a success. Returning after missing all of 2011 and most of 2010 with a severe ankle injury that required two surgeries, the 29-year-old slugger hit 22 home runs in 134 games. Still, considering the heights he had reached before the injury, his Fantasy owners were probably a little underwhelmed with the performance. His continued struggles against left-handers forced him into a semi-platoon role on a team overrun with first basemen, but that wasn't even his biggest problem. Never a patient hitter, Morales pretty much has to rate among the best power hitters in the game to make up for his lack of walks, and he didn't. He wasn't the guy who slugged .569 (with a much higher batting average to boot) in 2009. Because he's still in the prime of his career, Morales has a chance to get back on track and perhaps even showed signs of it with a .540



slugging percentage from Aug. 1 to the end of the season. He also figures to see an increase in at-bats now that he's with the Mariners, who need all the offense they can get. True, he's going to a pitcher's park, but he's also leaving one. Given his a career .904 OPS at Safeco Field, his move to the Mariners does more good than harm to his Fantasy value. A year further removed from injury, Morales has genuine sleeper appeal late in mixed-league drafts.

Year	AB	R	Н	HR	RBI	SB	BA	Roto Rank
2013 (proj)	520	67	152	25	81	0	0.292	216
2012	484	61	132	22	73	0	0.273	154
2011	0	0	0	0	0	0	0.000	1074

#### Mitch Moreland, TEX

1B

Mitch Moreland managed his second straight 15 home run season in 2012, despite getting just 327 at-bats. Moreland missed half of June and most of July with injury and played spottily throughout the season, until he made a nice run of starts from August on. Moreland's .275 average was a career high, and he still hit 18 doubles in his limited at-bats. Depending on how things shake out in the offseason, Moreland will start 2013 st first base, but could shift to DH if Mike Olt is brought up mid-season. For now, consider Moreland an AL-only play, with potential as a decent corner infielder -- offering 25 home run potential and a .270 average -- if things break his way and he's allowed to get 500 at-bats.

Year	AB	R	Н	HR	RBI	SB	BA	Roto Rank
2013 (proj)	415	51	113	19	59	2	0.272	313
2012	327	41	90	15	50	1	0.275	270
2011	464	60	120	16	51	2	0.259	221

#### Justin Morneau, MIN

1B/DH

Clearly, Justin Morneau's 2012 was a step up from his disastrous 2011, when -while already recovering from a significant concussion -- he was forced to undergo wrist, knee, foot and neck surgeries. But was it good enough to convince Fantasy owners he's good as new? Probably not. His .773 OPS was still the second-lowest of his career. Then again, a look at the splits reveals some interesting tidbits that might change the way you view him on Draft Day. First of all, he hit .290 with a .902 OPS against right-handers. Granted, he was a disaster against left-handers, but still, a .902 OPS against 60 percent of the pitchers he faced. If he was still feeling the effects of the concussion last year, they wouldn't come and go according to the handedness of the opposing pitcher. Just knowing he's capable of producing a .902 OPS in any scenario is encouraging. Also, he had a 57-game stretch in he middle of last season in which he hit .324 with an .856 OPS, bouncing back from a 55-game stretch at the beginning of the year in which he hit .229 with a .740 OPS. Maybe after all those surgeries, he needed a few months to get his swing right, and once he got it right, he was back to MVP form. That's a dream scenario, of course, but it's plausible enough to make Morneau a worthy sleeper in the middle rounds on Draft Day still.

Year	AB	R	н	HR	RBI	SB	BA	Roto Rank
2013 (proj)	550	71	155	23	90	0	0.282	215
2012	505	63	135	19	77	1	0.267	157
2011	264	19	60	4	30	0	0.227	622

#### Logan Morrison, MIA

#### 1B/OF

Through the first two months of the 2012 season, Logan Morrison flailed his way to a .231 batting average with only three home runs and five doubles. Though Morrison was unable to lift his average higher, the next two months were something of a turnaround, as he clubbed eight home runs and 10 doubles. Just as he was becoming one of the more productive members of a struggling Marlins lineup, Morrison's season came to an end in late July, as he succumbed to his ongoing knee problems and ultimately had surgery in September. While Morrison should be ready to begin his fourth season in Miami on opening day, it's not clear which version will show up. As a rookie, he could be counted on for a decent batting average (.283) and high on-base percentage (.390), thanks to his gap power and patient approach. Over the last two years, Morrison has been more prone to hit flyballs, which has given him home run power at the expense of batting average. While Morrison once looked like a viable pick in standard mixed points leagues, the evaporation of his doubles power makes him a liability in those formats, while he doesn't help enough with home runs or batting average to be a force in Rotisserie. An expected move to first base from left field will further diminish his value. The safe play is to target Morrison in deeper mixed leagues and NL-only formats, while avoiding him in anything shallower.

Year	AB	R	Н	HR	RBI	SB	BA	Roto Rank
2013 (proj)	500	66	132	25	82	1	0.264	278
2012	296	30	68	11	36	1	0.230	449
2011	462	54	114	23	72	2	0.247	171

#### Brandon Moss, OAK

1B/OF

1B/C

When the Athletics installed Brandon Moss as their first baseman last June, they were bringing aboard a top minor league prospect -- from the mid 2000s. Back in 2005, Moss was ranked by Baseball America as their No. 72 prospect, but from that point forward, it had been a slow ride to oblivion. In 2010 and 2011 combined, Moss played in only 22 major league games, so Fantasy owners could be forgiven for thinking that the A's were just giving Moss a proverbial cup of coffee. By the end of June, Moss had already mashed seven homers, and even after losing playing time to Chris Carter for a period midseason, he finished with 21 home runs and a .291 batting average. Moss will likely platoon at first base again in 2013, perhaps with Jed Lowrie this time, and the timeshare situation hurts both players in points leagues. However, Moss can give owners enough power and run production in limited at-bats to be worth using in deeper mixed Rotisserie leagues.

Year	AB	R	Н	HR	RBI	SB	BA	Roto Rank
2013 (proj)	440	70	115	27	74	2	0.261	277
2012	265	48	77	21	52	1	0.291	204
2011	6	0	0	0	0	0	0.000	1301

#### Mike Napoli, BOS

The 352 at-bats Mike Napoli managed in 2012 with Texas were the fewest for him since 2008, thanks to a quad injury. He still managed 24 home runs, but Napoli's average dipped to a career-low .227. And he would have been on pace for fewer than 20 doubles had he played a full season. One thing working in Napoli's favor, as far as Fantasy value, is his ability to play first base, which should get him more at-bats on days which he's not catching for the Red Sox. Napoli has 30 home run potential, and while his career .259 average isn't sparkling, it's a decent number considering it comes with some nice power. Fenway Park isn't markedly friendlier than Rangers Ballpark in Arlington, but it sometimes has transformative powers for scrappy power hitters like Napoli. Expect him to play the Green Monster to his advantage, and don't be surprised if his average spikes back up to the .280 level, as Napoli has a .306 average and 1.107 OPS in 62 career at-bats in Fenway. He should be drafted among the top catchers in 2013.

Year	AB	R	Н	HR	RBI	SB	BA	Roto Rank
2013 (proj)	430	67	109	27	74	2	0.253	50
2012	352	53	80	24	56	1	0.227	235
2011	369	72	118	30	75	4	0.320	54

Mike Olt, TEX

The downside to having a prospect-rich system is the talent eventually bottlenecks at the highest level. That's Mike Olt's biggest problem right now.



Judging by his minor-league track record and 24 years of age, he's ready, but because he has Adrian Beltre blocking him at third base and because he didn't perform well enough in a late-season trial to earn a share of first base, he's fighting just to make the club this spring. Even if he does pick it up at the plate, the Rangers wouldn't want to confine him to first base because part of what makes him so valuable is his ability to play a premium position. So now he's in the same predicament that Todd Frazier was in last year, filling in here and there just to accumulate some at-bats, though not enough to make him an advisable mixed-league option. He's a better player than Frazier -- he draws walks and has a higher ceiling power-wise -- but he's not going to be of much value in the short-term. He's a must-own in long-term keeper leagues and a late-round flyer otherwise.

Year	AB	R	Н	HR	RBI	SB	BA	Roto Rank
2013 (proj)	220	31	50	11	34	2	0.227	503
2012	33	2	5	0	5	1	0.152	1008

#### Jordan Pacheco, COL

1B/3B

Jordan Pacheco probably doesn't have an everyday position to play in the Rockies' lineup this season, but that may not stand in his way of getting regular at-bats. He did start a team-high 80 games at third base a year ago, but Pacheco could be spread around the diamond even more this season. He could see ample time at catcher, giving Wilin Rosario more rest, and he could also fill in for Todd Helton at first base if he continues to miss time due to injury. Owners shouldn't expect many homers from Pacheco, but as a contact hitter with legitimate gap power, he could exceed a .300 batting average for a second straight season. That alone could give Pacheco some mixed league value if he becomes catcher-eligible, but that's not a given, so don't look to target him outside of NL-only leagues on Draft Day.

Year	AB	R	Н	HR	RBI	SB	BA	Roto Rank
2013 (proj)	380	45	107	4	46	5	0.282	386
2012	475	51	147	5	54	7	0.309	199
2011	84	5	24	2	14	0	0.286	735

#### Chris Parmelee, MIN

Ron Gardenhire said back in September that he'd like to give Chris Parmelee a chance to play every day in 2013. The Twins' decision to trade Denard Span and Ben Revere this offseason allows their manager to do just that. Now, the onus is on Parmelee to capitalize. He didn't make the most of a lesser opportunity as a part-timer last year, hitting .229 with a .671 OPS, but as a September call-up in 2011, he showed the kind of power and patience that made him a prospect in the minor leagues and should make him a sleeper on Draft Day. Granted, Parmelee starting for the Twins wouldn't be as big of a deal as, say, Wil Myers starting for the Rays would be. He doesn't have the same upside and is no certainty to make the most of what upside he has. But particularly in points leagues, Parmelee's skill set is the kind that could make him surprisingly productive in Fantasy if he delivers. If you're looking for a bat in the late rounds and don't know where else to turn, take a flier on the 25-year-old.

Year	AB	R	н	HR	RBI	SB	BA	Roto Rank
2013 (proj)	450	60	112	20	70	0	0.249	312
2012	192	18	44	5	20	0	0.229	654
2011	76	8	27	4	14	0	0.355	625

**1R** 

**1B/OF** 

#### Buster Posey, SF

Buster Posey's 2012 season began with a great deal of uncertainty, as he had not played since the previous May due to a gruesome injury to his leg and ankle. The grisly aftermath of the violent home plate collision between Posey and Marlins outfielder Scott Cousins had faded by November, as Posey had collected the National League MVP award, a batting title and a World Series championship. Posey had no problem rediscovering the home run power he established in his 2010 rookie season, as he mashed 24 homers in 2012. He didn't merely keep pace with his rookie level of performance, as he saw huge increases in his doubles and walk rates. The improvement could be sustainable as Posey became a more productive line drive hitter. According to FanGraphs, Posey hit 19 line drive doubles in 148 games in 2012 as compared to five in 108 games in 2010. With the proven ability to hit for power and average and a likely spot in the middle of the Giants' order, Posey is arguably the most valuable catcher in Fantasy, and he is sure to be the first backstop drafted in many leagues.

Year	AB	R	Н	HR	RBI	SB	BA	Roto Rank
2013 (proj)	510	73	157	22	94	1	0.308	11
2012	530	78	178	24	103	1	0.336	25
2011	162	17	46	4	21	3	0.284	522

#### Albert Pujols, LAA

1B/DH

For some reason, Fantasy owners are just itching to move on from Albert Pujols, sniffing out any and every reason to discredit him as a legitimate top-five pick. "Look, he had a career-low .859 OPS last year. Sound the alarm!" Yes, but he got off to an impossibly bad start. From May 22 on, he was as studly as ever, batting .314 with 27 homers and a .968 OPS in 112 games. "Look, his OPS dropped by more than 40 points for the second straight year. Watch out!" Yes, but he battled similar early season struggles in 2011. Beginning on May 30 that year, he hit .322 with 29 homers and a 1.011 OPS in his final 93 games. In both instances, the supposed decline of Pujols is easy to dismiss because his numbers were skewed by an extended period when he simply wasn't right. Maybe his biggest issue is toughness. He's too willing to play through the bumps and bruises that will only become more common as he enters his mid-30s, and his numbers suffer as a result. It's frustrating, but it's certainly no reason to dismiss him in Fantasy. If the past two years are any indication, Pujols will be healthy enough for long enough to make you plenty happy with your hefty investment. He may have slipped behind the younger Miguel Cabrera and Ryan Braun in the rankings, but only by a spot or two.

Year	AB	R	Н	HR	RBI	SB	BA	Roto Rank
2013 (proj)	590	108	175	36	113	7	0.297	7
2012	607	85	173	30	105	8	0.285	23
2011	579	105	173	37	99	9	0.299	11

#### Mark Reynolds, CLE

1B/3B/DH

Mark Reynolds lowered the bar with his performance in 2012. In previous years, you could at least trust him to deliver 30-35 homers. He may have taken a winding path there, hitting 12 in the span of two weeks after hitting one in the span of two months, and he may have piled up a record number of strikeouts along the way. But, in the end, the home runs would be there. Last year, though, he had only 23 to go along with his typically low batting average and high number of strikeouts. True, 15 came in August and September, which suggests he simply needed more time to get on the winding path last year, perhaps because he missed nearly three weeks in May with an oblique injury. But the bottom line is if you can't trust him deliver 30-35 homers over the course of a season, he's not worth much in Fantasy. This year, Reynolds gets a fresh start in Cleveland, where he'll be under even more pressure to deliver. Likewise, he'll be under more pressure to deliver in Fantasy as exclusively a first baseman. If you need homers late, he's a viable corner infielder, but his skill set gives him the potential to do more harm than good for your Fantasy team.

Year	AB	R	Н	HR	RBI	SB	BA	Roto Rank
2013 (proj)	515	82	111	31	84	3	0.216	254
2012	457	65	101	23	69	1	0.221	207
2011	534	84	118	37	86	6	0.221	73

#### 1B/C Juan Rivera, NYY

**1B** 

1B/2B/3B/OF/SS

James Loney's struggles are well documented, but with Juan Rivera providing just as little as his platoon partner last year, the Dodgers had no choice but to trade for Adrian Gonzalez in August. Rivera, who showed a knack for hitting left-handed pitchers earlier in his career, couldn't muster more than a .745 OPS against them last year. Overall, he hit only .244, the lowest mark of his career, and in doing so, may have confined himself to the bench for the remainder of his career. His last 20-homer season was four years ago, after all. Since then, he's hitting .252 with a .697 OPS. Unless he winds up with a bigger role than expected somewhere, Rivera isn't worth targeting even in league-specific formats.

Year	AB	R	Н	HR	RBI	SB	BA	Roto Rank
2013 (proj)	300	33	78	9	36	1	0.260	476
2012	312	30	76	9	47	1	0.244	405
2011	466	46	120	11	74	5	0.258	212

#### Anthony Rizzo, CHC

After a disappointing 49-game stint in the majors with the Padres in 2011, Anthony Rizzo was traded to the Cubs in the offseason and finally showed signs of becoming a reliable power hitter. He tweaked his swing and began the season at Triple-A, where he batted .342 with 23 home runs and 62 RBI in 70 games. Chicago held him back as long as they could, but finally called him up in late June. Rizzo ended up batting .285 with 15 home runs, 48 RBI and a .463 slugging percentage in 87 games for the Cubs. While he struck out 63 times in 337 at-bats, the 23-year-old has a ton of upside entering 2013. With the potential to hit 30-plus homers, plan on targeting Rizzo in most Fantasy formats as a nice power source somewhere in the middle rounds.

Year	AB	R	Н	HR	RBI	SB	BA	Roto Rank
2013 (proj)	600	80	175	27	88	5	0.292	104
2012	337	44	96	15	48	3	0.285	243
2011	128	9	18	1	9	2	0.141	1064

#### Sean Rodriguez, TB

Sean Rodriguez began the 2012 season as the Rays' starting shortstop, but after batting .190 with one home run in April, his season took a slow but steady nosedive. Rodriguez was needed to fill in at third base for the injured Evan Longoria, but his playing time there eventually got sparse, and in the mean time, Elliot Johnson had settled in as the everyday shortstop. The Rays demoted Rodriguez to Triple-A Durham in August, and less than a week after his demotion, Rodriguez punched a locker and fractured his hand. The 27-year-old is unlikely to get an opportunity to start again in 2013, but his versatility gives him a good chance to win a bench role. Rodriguez may have been a power hitter in the minors, but offensively, he has been a disappointment in five major

Year	AB	R	н	HR	RBI	SB	BA	Roto Rank
2013 (proj)	339	45	78	8	36	10	0.230	427
2012	301	36	64	6	32	5	0.213	479
2011	373	45	83	8	36	11	0.223	362

league seasons, so he is little more than a low-end option for AL-only leagues.



#### Gaby Sanchez, PIT

Gaby Sanchez was an All-Star for the Marlins in 2011, when he hit 19 home runs with 78 RBI, but endured the worst campaign of his career in 2012. He batted just .202 with a .306 slugging percentage in 55 games for Miami before being sent to Triple-A in early July. He was then traded to Pittsburgh at the deadline and the change of scenery did not help much. Sanchez saw just 299 at-bats in the majors last season and finished with 30 RBI and a .341 slugging percentage. The 29-year-old will likely platoon with Garrett Jones at first base for the Pirates in 2013, but based on the year he's coming off of, his appeal in Fantasy is minimal at this point. While he proved in his days with the Marlins to be a viable option in mixed leagues, plan on leaving Sanchez for NL-only formats on Draft Day.

Year	AB	R	Н	HR	RBI	SB	BA	Roto Rank
2013 (proj)	360	44	93	11	46	3	0.258	390
2012	299	30	65	7	30	1	0.217	555
2011	572	72	152	19	78	3	0.266	116

#### Carlos Santana, CLE

1B/C/DH

**1B** 

The good news on Carlos Santana: in 2012, he brought his average up, struck out less and saw his on-base percentage rise. He also played 21 games at first base, giving him eligibility at two positions in most leagues heading into 2013. The bad news? His home runs, doubles and OPS all fell. Santana is valuable in points leagues, as he gets valuable walks, but in Roto leagues, it's not especially comforting to have a small rise in average while watching his home runs dip. Santana's 18 home runs still put him in the top 10 among catchers, but he has 25 -- even 30 -- home run potential. Points leaguers can fall back on his walks, but Roto owners can find a catcher with power and an unimpressive average at a much cheaper price (Mike Napoli, Jarrod Saltalamacchia, Wilin Rosario) than the early round tag on Santana.

Year	AB	R	Н	HR	RBI	SB	BA	Roto Rank
2013 (proj)	520	79	139	24	84	3	0.267	19
2012	507	72	128	18	76	3	0.252	156
2011	552	84	132	27	79	5	0.239	102

#### Justin Smoak, SEA

Justin Smoak continued to show minimal progress as a Fantasy option for much of 2012, but a strong finish could be a sign of things to come for the 26-year-old. He batted .241 with 10 home runs and 29 RBI in the first 49 games before his offensive game went into a deep freeze. Fast forward to his numbers after 90 games and owners saw him batting .189 with a .320 slugging percentage while hitting just three homers and driving in 18 runs over a 51-game stretch. Smoak was then sent to the minors to work on his swing. He returned in mid-August and batted .288 with a .475 slugging percentage over the final 42 games of the season and finished with 19 homers and 51 RBI for the year. Smoak again enters the season as the starting first baseman in Seattle and owners are hoping this is the season he finally puts it all together. The fences being moved in at Safeco Field help so there is a good chance Smoak becomes a reliable option. Plan on targeting him in AL-only formats and some deeper mixed leagues on Draft Day.

Year	AB	R	Н	HR	RBI	SB	BA	Roto Rank
2013 (proj)	419	42	94	16	51	1	0.224	423
2012	483	49	105	19	51	1	0.217	328
2011	427	38	100	15	55	0	0.234	343

#### Nick Swisher, CLE

#### 1B/DH/OF

Nick Swisher continued his remarkably consistent play in 2012, hitting .272 with 24 home runs and 93 runs batted in. He scored 75 runs and tied a career-high with 36 doubles. Over the last three years, Swisher has averaged 25 home runs, 89 RBI and hits at about a .274 rate. Pick nearly any offensive stat and Swisher came close to that three-year average last season. At 32, Swisher is about to begin the downside of his peak, but he's shown enough consistency to believe that he will at least come close to these numbers no matter where he lands. The move to Cleveland in 2013 -- out of cozy Yankee Stadium -- may initially look like a cause for concern, but Swisher actually hit more home runs on the road in 2012, so it's not an end-all, be-all. Expect 2012-type numbers from Swisher in 2013 -- he's at least earned that much based on his solid performances the last



1B few seasons. He makes for a nice middle round pick on Draft Day.

Year	AB	R	н	HR	RBI	SB	BA	Roto Rank
2013 (proj)	535	80	140	22	88	1	0.262	231
2012	537	75	146	24	93	2	0.272	93
2011	526	81	137	23	85	2	0.260	96

#### Mark Teixeira, NYY

Mark Teixeira had a 2012 he'd like to forget. He spent the first month of the year battling a respiratory illness and the last month mostly sidelined with an injured calf. The middle was good, but not great. Teixeira's .807 OPS was the lowest of his career. His .251 average was boosted by a seven-game stretch at the end of May where he hit .407 with three home runs, although Teixeira did have a nice July, in which he managed a .298 average with seven home runs, 27 RBI and a 1.017 OPS. Overall, though, he was a huge Fantasy disappointment, despite finishing as a top-five first baseman in points leagues. His scoring was erratic, his streak of 30 home runs was snapped at eight seasons and his string of 20point weeks (in Weeks 15-17) got owners excited just in time for him to sputter with an injury and another drop in production. His average, which was .290 over his first seven seasons, continued to wallow well below that, at .251 -- his third straight season of an average below .257. Perhaps the fresh start to 2013, with no illness or injury at the beginning, will get Teixeira on the right track. The power is still there, but don't expect a huge rebound in average, even though his early career numbers would suggest the possibility is there. Teixeira's history should have him drafted in the early rounds.

Year	AB	R	Н	HR	RBI	SB	BA	Roto Rank
2013 (proj)	470	72	118	27	88	1	0.251	107
2012	451	66	113	24	84	2	0.251	135
2011	589	90	146	39	111	4	0.248	31

#### Mark Trumbo, LAA

For a while in 2012, Mark Trumbo made the Angels' offseason decision to pay Albert Pujols \$240 million look downright silly. The displaced first baseman was the one putting up All-Star numbers, forcing the Angels to carve out a spot in the outfield for him by hitting .311 with 26 homers and a .995 OPS in his first 82 games. But then came his final 62 games, when he hit .213 with six homers and a .561 OPS. So what happened? Well, the easiest explanation is that Trumbo developed back spasms related to a rib injury on July 29 -- right about the time his season-ending slump began. Of course, that's also the oversimplified explanation. Most likely, Trumbo's miserable second half was also the product of a long overdue regression to the mean. The Angels signed Pujols because they identified Trumbo as an all-or-nothing slugger whose streakiness was offset by all the home runs he would hit. It just so happened the streakiness was more extreme than anyone would have imagined. True, we obviously don't know what would have happened if not for the back issues, but considering Trumbo posted a 153-to-36 strikeout-to-walk ratio, you have to believe a .260ish batting average is on the high end of what he's able to sustain over a full season. If his 30-plus home runs are worth it to you, feel free to target him with a middle-round pick.

Year	AB	R	н	HR	RBI	SB	BA	Roto Rank
2013 (proj)	570	69	152	35	102	3	0.267	111
2012	544	66	146	32	95	4	0.268	74
2011	539	65	137	29	87	9	0.254	81

#### 1B/DH/OF

**1B** 

#### Joey Votto, CIN

Joey Votto had a busy 2012, signing a 10-year extension with the Reds in April, then injuring his knee and missing almost two months from July to September. Still, in 111 games, Votto hit 14 home runs, took 94 walk and produced a 1.041 OPS. He hit 44 doubles in 374 at-bats. An elite option overall, Votto is probably second to only Albert Pujols in terms of Fantasy value in most leagues, especially points formats, where his walks and doubles give him more value. Votto will be gone in most drafts by the end of the first round. With 35 home run potential and an average that is essentially guaranteed to finish over .310, Votto should produce big numbers with a healthy 2013.

Year	AB	R	Н	HR	RBI	SB	BA	Roto Rank
2013 (proj)	560	105	178	29	108	7	0.318	13
2012	374	59	126	14	56	5	0.337	139
2011	599	101	185	29	103	8	0.309	18

#### Brett Wallace, HOU

1B

**1B** 

Brett Wallace began last season in the minors to transition to third base, but ended up seeing most of his playing time at first base anyway. He hit .333 with two homers and four RBI during an 11-game stretch during June, but was sent back to Triple-A once Carlos Lee returned from injury. Wallace was recalled for good in late July, however, and became a regular in the lineup with Lee and Chris Johnson no longer in Houston. He would end up batting .253 with nine home runs and 24 RBI in 229 at-bats in the majors. Wallace has posted solid numbers throughout his career in the minors and while he has been inconsistent in the majors, the 26-year-old heads into 2013 as the starting first baseman. With first base being a deep position in Fantasy, plan on targeting Wallace in AL-only formats on Draft Day.

Year	AB	R	н	HR	RBI	SB	BA	Roto Rank
2013 (proj)	440	51	120	19	54	0	0.273	320
2012	229	24	58	9	24	0	0.253	509
2011	336	37	87	5	29	1	0.259	443

#### Ty Wigginton, STL

If there is such a thing as certainty in baseball, it is this: Ty Wigginton will get 300 at-bats. The Cardinals are his eighth team over a 12-year career, and Wigginton -- who enters almost every season labeled as a utility player who will see some at-bats here and there -- has gotten 300 at-bats every year but two. He has a decent .263 career average, has averaged more than 20 doubles a season since 2007 and hasn't dipped into single digits in home runs since 2005. The Cardinals have enough moving parts and injury risks to give would-be Wigginton owners hope that he will contribute in Fantasy. Eligible at first and third base in 2013, Wigginton makes for a decent late-round pick as a spare corner infielder in NL-only drafts.

Year	AB	R	Н	HR	RBI	SB	BA	Roto Rank
2013 (proj)	432	52	105	16	55	3	0.243	341
2012	315	40	74	11	43	1	0.235	377
2011	401	52	97	15	47	8	0.242	251

#### Kevin Youkilis, NYY

1B/3B

1B/3B

Kevin Youkilis had a nightmare of a season between Boston and the Chicago White Sox in 2012, hitting a career-low .235 with just 15 doubles and 60 RBI in 122 games. His .745 OPS and .336 OBP were also the lowest of his career. Youkilis was pushed out of his third base job in Boston, traded to Chicago and never dug himself out of a season-long rut, complicated by nagging injuries to his knee, toe, rib and back. It was the second straight season Youkilis saw injuries accompanied with a dip in production. But he will be motivated in 2013, playing for his one-time rival, the Yankees, and hitting in a comfortable stadium with power bats behind him. From 2008 to 2010, Youkilis batted .300 or above. He's hit as many as 29 home runs in a season and has twice gone over 40 doubles. The skill is there, but Youkilis, turning 34 this season, hasn't played 125 games since 2009 and has never played 150 games in any season during his career. A high-risk, high-reward play, Youkilis -- who is eligible at both first base and third base this season -- could see his average rise back to the .300 level and is a good bet for at least 23-25 home runs. He makes for a nice middle round selection in most formats.



Year	AB	R	н	HR	RBI	SB	BA	Roto Rank
2013 (proj)	460	84	119	22	81	0	0.259	236
2012	438	72	103	19	60	0	0.235	210
2011	431	68	111	17	80	3	0.258	131

#### Michael Young, PHI

1B/3B/DH

Michael Young, the jack-of-all trades for the Rangers the last few years, will be eligible at first and third base going into 2013, despite playing nearly every infield position in 2012. And Young's move to Philly -- from one hitter's park to another -- will likely have little impact on his power numbers. Young will play third for Philadelphia and will likely stay there unless injury hits one of the allstars at the other infield positions. While Young, 36, isn't the flashy, home-run hitting corner infielder that is the norm now in Fantasy, he does have a career .301 average, doesn't strike out a ton and points league participants can expect about 35 doubles from him every year. It's safe to consider 2012 a slump, although as he advances in age, there is some decline mixed in, as well (just not enough to justify that 2012 drop-off). One interesting misconception with Young is that he steals a lot of bases -- he hasn't hit double digits in steals since 2008 and his career high is 13. That lack of steals makes him less valuable in Rotisserie formats, although his yearly tendency to pick up middle infield eligibility does give him a tiny boost in value over similarly skilled counterparts. He should be off the board in the later rounds of mixed leagues, and will be a solid, cheap NL-only play in 2013.

Year	AB	R	Н	HR	RBI	SB	BA	Roto Rank
2013 (proj)	600	85	176	10	72	2	0.293	253
2012	611	79	169	8	67	2	0.277	174
2011	631	88	213	11	106	6	0.338	28

# Second Baseman

## Dustin Ackley, SEA

Dustin Ackley took a huge step back in 2012 and was one of the bigger disappointments in Fantasy. After an impressive callup in 2011, he batted just .233 before the All-Star break and actually got worse in the second half. Ackley hit .217 with a .275 on-base percentage down the stretch and finished the year batting a lowly .226 with 12 home runs and 50 RBI. He showed in college and during his brief stint in the minors that he can hit for average and still has plenty of time to turn things around at age 25. Another poor year could be a devastating blow to his Fantasy value, however, and Ackley will not have a ton of lineup protection in Seattle. While the fences coming in at Safeco Field should help, target Ackley in the later rounds of mixed leagues on Draft Day. Don't let him fall too far, however, as he is a prime candidate for a bounce-back campaign.

Year	AB	R	Н	HR	RBI	SB	BA	Roto Rank
2013 (proj)	630	88	162	15	65	14	0.257	122
2012	607	84	137	12	50	13	0.226	208
2011	333	39	91	6	36	6	0.273	348

#### Jose Altuve, HOU

2B

**2B/SS** 

2**B** 

2B

After an impressive callup in 2011, Jose Altuve took his game to the next level in 2012 and became a reliable option in Fantasy. He batted .303 with five homers, 27 RBI and 15 stolen bases in the first half en route to earning his first trip to the midsummer classic. While his numbers would fall off slightly after the All-Star break, Altuve still finished with a .290 average and his 33 steals were 12th-best in the majors. Don't be fooled by Altuve's small stature. There's room for growth in the power department. Add his speed and ability to hit for average and you've got someone with decent appeal heading into the 2013 season -- especially given how thin the position is. Owners should plan on targeting the 22-year-old in the middle rounds of most formats on Draft Day.

Year	AB	R	Н	HR	RBI	SB	BA	Roto Rank
2013 (proj)	600	84	182	10	44	35	0.303	51
2012	576	80	167	7	37	33	0.290	94
2011	221	26	61	2	12	7	0.276	506

#### Robert Andino, SEA

The Orioles didn't intend to make Robert Andino an everyday player in 2012, but with Brian Roberts again confined to the DL for virtually the entire season, that's what he became. Of course, starting at second base didn't make him a starting second baseman. Instead, it just made him a liability. After experimenting with other options at the position late last season, the Orioles decided to remove Andino from the equation this offseason, shipping him to the Mariners for Trayvon Robinson. In Seattle, Andino will compete for the starting shortstop job with another light-hitting, sure-handed middle infielder in Brendan Ryan, but you shouldn't necessarily be rooting for him to win it. Now that he's in a lesser lineup and a worse hitting environment, Andino is clearly just a last resort in Fantasy.

Year	AB	R	Н	HR	RBI	SB	BA	Roto Rank
2013 (proj)	301	37	73	5	23	6	0.243	543
2012	384	41	81	7	28	5	0.211	500
2011	457	63	120	5	36	13	0.263	249

#### Darwin Barney, CHC

Darwin Barney made strides as a second baseman last season and even took home the Gold Glove award for the first time in his career. He also picked up the pace at the plate as he posted career highs with seven home runs and 44 RBI. The 27-year-old has made some decent progress in his first three seasons in the majors but his stats do not make him the most attractive Fantasy option. Barney has slugged just .354 with a .660 OPS over the last two years and has not shown much potential for a power increase. While he can hit for average at times and plays a solid second base, leave Barney for NL-only formats on Draft Day.

Year	AB	R	Н	HR	RBI	SB	BA	Roto Rank
2013 (proj)	540	75	147	6	41	8	0.272	318
2012	548	73	139	7	44	6	0.254	255
2011	529	66	146	2	43	9	0.276	240

#### Gordon Beckham, CHW

Gordon Beckham briefly came alive in 2012 and reminded everyone why he was such a highly touted prospect. And then he came crashing back to earth with no regard for his new owners, eventually pulling himself back up to finish the season on somewhat of a high note. It all added up to a .234 batting average with a career-high 16 home runs. But owners who play the waiver wire may remember him more fondly, as they picked him up in droves in May and June, as his average climbed into the .240s thanks to a .276 average in June --getting the best of him. Then they dropped him at the first signs of the Beckham of old showing his ugly head, avoiding the bulk of his .188 average in July (and getting out before the .235 average in August). Over the past two seasons, Beckham had a .232 average and 26 total home runs in 1,024 at-bats. Though he's shown signs of legitimacy, Beckham's been unable to sustain it and, therefore, has little value outside of AL-only leagues.

Year	AB	R	Н	HR	RBI	SB	BA	Roto Rank
2013 (proj)	515	66	129	18	66	3	0.250	260
2012	525	62	123	16	60	5	0.234	237
2011	499	60	115	10	44	5	0.230	322

#### Emilio Bonifacio, TOR

2B/OF

Thumb and knee injuries derailed what could have otherwise been a productive 2012 season for Emilio Bonifacio. Limited to just 64 games, Bonifacio still managed to swipe 30 bases, as well as score 30 runs for the offense-starved Marlins. Not only does he get the chance to start 2013 with a clean bill of health, but Bonifacio will enjoy the benefits of hitting in the Blue Jays' stacked lineup. Having been included in the 12-player swap between Miami and Toronto, Bonifacio will get his first exposure to the American League. It's not clear how the move will impact his stolen base totals, but owners should continue to count on Bonifacio to be among Fantasy's most prolific contributors in the category. Just don't expect him to become a power hitter just because he's moving to Rogers Centre and the power-heavy AL East. Bonifacio's game is ground balls and speed. As long as he stays healthy and racks up steals, he will be worth drafting around the same time you would take a second-tier second baseman. Though Bonifacio is currently eligible only as an outfielder, he is expected to compete for the Blue Jays' everyday second baseman job.

Year	AB	R	н	HR	RBI	SB	BA	Roto Rank
2013 (proj)	490	66	137	2	28	42	0.280	255
2012	244	30	63	1	11	30	0.258	329
2011	565	78	167	5	36	40	0.296	66

#### Robinson Cano, NYY

2B

There's little fault one can find with Robinson Cano. In 2012, he established career highs in home runs (33), walks (61), OPS (.929), total bases (345) and tied a career best in doubles (48). His .313 average marked the fourth straight season with an average above .300. And while he didn't build on the eight steals from 2011, not many owners are going to complain about three steals thrown on top of all this offensive goodness. Cano has played in no fewer than 159 games in each of the last six seasons and is in a lineup that allows him to reach triple-digits in runs and RBI. If he isn't the best Fantasy second baseman, he's definitely in the top three. He'll be drafted in the first round of most formats.

Year	AB	R	Н	HR	RBI	SB	BA	Roto Rank
2013 (proj)	630	107	197	30	95	4	0.313	8
2012	627	105	196	33	94	3	0.313	11
2011	623	104	188	28	118	8	0.302	12



#### 2B

#### Matt Carpenter, STL

Nobody expected much from Matt Carpenter when he made the Cardinals out of spring training last year. Overshadowed by Matt Adams and Zack Cox in the minor-league system, he wasn't as much a building block for the future as a 26year-old who had nowhere else to go. But beginning the first week of the season, when he filled in for an injured Lance Berkman, Carpenter showed the Cardinals he had a bat worth keeping him in the lineup. And they found creative ways to get it there, letting him spell an injury-prone David Freese or fill in for a banged-up Carlos Beltran from time to time. They even gave him a couple starts at second base and liked his performance there enough to give him an extended look at the position this spring. Of course, top prospect Kolten Wong will eventually claim second base, but among the candidates currently deemed major league-ready, Carpenter certainly offers the most offensively. With a good on-base percentage and doubles and triples pop, he would have genuine mixedleague appeal if he won a starting job. It's too much of a long shot for you to target him outside of NL-only formats, though.

Year	AB	R	Н	HR	RBI	SB	BA	Roto Rank
2013 (proj)	440	67	122	12	72	2	0.277	297
2012	296	44	87	6	46	1	0.294	309
2011	15	0	1	0	0	0	0.067	1339

#### Jamey Carroll, MIN

#### 2B/3B/SS

**2**R

When the Twins signed Jamey Carroll to a two-year, \$6.75 million deal prior to last season, it seemed a little loopy. Why would a small-market club pay a slaphitting, 38-year-old reserve infielder that much money? Hey, they had to fill that gaping hole at shortstop somehow. Needless to say, it didn't turn out so well. Carroll walked enough to keep the Twins coming back to him when all their other middle infield options faltered, but he was more of a stopgap than a solution no matter where they stuck him. As the Twins stand now, he figures to fill the same role in 2013, which is of course amazing news for Fantasy owners. The ones who like sarcasm, anyway. If you reach the end of an AL-only draft and still haven't filled your middle infield spot, Carroll will at least give you some at-bats. That's about the extent of his value, though.

Year	AB	R	Н	HR	RBI	SB	BA	Roto Rank
2013 (proj)	480	68	138	1	42	8	0.287	329
2012	470	65	126	1	40	9	0.268	279
2011	452	52	131	0	17	10	0.290	338

#### Alexi Casilla, BAL

After spending the last six years as Minnesota's "well, if we have to" option at second base, Alexi Casilla gets an opportunity to fill the same role for Baltimore in 2013. Sure, the Orioles are hoping Brian Roberts will be healthy enough that they won't have to resort to Casilla, but given the way the last few years have gone for their longtime leadoff hitter, chances are Casilla is going to come away with his usual 300-350 at-bats. That's not such a great thing for Fantasy owners. Yeah, the guy can run a bit, having stolen 21 bases in 22 chances last year, but he's a virtual nothing with the bat and has seemingly maxed out his potential at age 28. He might be worth a flier as a middle infielder in AL-only leagues, but otherwise, you can wait until Casilla gives you a reason to pick him up off the waiver wire.

Year	AB	R	Н	HR	RBI	SB	BA	Roto Rank
2013 (proj)	258	37	65	1	24	14	0.252	467
2012	299	33	72	1	30	21	0.241	353
2011	323	52	84	2	21	15	0.260	331

#### Daniel Descalso, STL

2B/3B/SS

Two years into his big-league career, Daniel Descalso has become sort of the designated stand-in around the Cardinals' infield. In 2011, he was primarily the starter at third base when David Freese was sidelined with the latest of his injuries. In 2012, he was primarily the starter at second base just because the Cardinals didn't have anyone better. Come 2013, he might not have a place to stand anymore. True, heading into the year, Descalso is once again the favorite to start at second base, but with displaced on-base machine Matt Carpenter feverishly working to learn the position and top prospect Kolten Wong knocking on the door to the majors, Descalso is on the verge of a benching. Frankly, you wouldn't have it any other way in Fantasy. He provides almost nothing



1B/2B/3B/OF offensively and, at age 26, has nearly maxed out his potential. If late in an NLonly draft, you're desperate for someone who'll give you at-bats right out of the gate, Descalso is a reasonable choice, but don't expect those at-bats to last all year.

Year	AB	R	Н	HR	RBI	SB	BA	Roto Rank
2013 (proj)	330	37	83	3	30	4	0.252	536
2012	374	41	85	4	26	6	0.227	484
2011	326	35	86	1	28	2	0.264	477

#### Brian Dozier, MIN

**2B/SS** 

The Twins, feeling the need to make a declaration of some sort after big free agent signing Jamey Carroll flamed out, declared Brian Dozier their starting shortstop in early May last year. He had some measure of upside and was at least something different from the same cast of nobodies they had been running out there. Unfortunately, he wasn't any better. Though his minor-league track record suggested he would at least make consistent contact and get on base -which is exactly what Jamey Carroll was supposed to do -- he instead struck out every fifth at-bat and hit .234. So the Twins turned to Pedro Florimon in mid-August and never looked back. Florimon, a former Orioles farmhand, is pretty much all glove, so if Dozier shows marked improvement in spring training or at Triple-A Rochester, he could easily reclaim the job. In a best-case scenario, he'll provide double-digit homers and steals, so he's worth a look as a middle infielder in AL-only Rotisserie leagues.

Year	AB	R	Н	HR	RBI	SB	BA	Roto Rank
2013 (proj)	360	34	88	5	34	5	0.244	520
2012	316	33	74	6	33	9	0.234	420

#### Mark Ellis, LAD

**2B** 

Mark Ellis was never a huge contributor offensively, but at age 35, the modest power he used to provide is now effectively zilch. His slugging percentage over the last three seasons is .363. The Dodgers may not have minded taking whatever he gave him last year, but now that they have hundreds of millions of dollars invested in their immediate future, you can expect them to hold their second baseman to a higher standard in 2013. To that end, they acquired Skip Schumaker from the Cardinals in the offseason, presumably to play against right-handed pitchers. Ellis hit .321 with an .877 OPS against lefties last year, so they wouldn't want to remove from the picture entirely. Of course, if he was barely relevant in Fantasy as a full-timer, he'll make nary a dent as a part-timer. Unless you get desperate for a middle infielder in an NL-only league, you can ignore Ellis on Draft Day.

Year	AB	R	Н	HR	RBI	SB	BA	Roto Rank
2013 (proj)	465	68	121	8	37	7	0.260	340
2012	415	62	107	7	31	5	0.258	314
2011	480	55	119	7	41	14	0.248	264

#### Danny Espinosa, WAS

#### 2B/SS

**2B** 

2**B** 

For the second time in his two full major league seasons, Nationals second baseman Danny Espinosa wasn't far off from a 20-20 campaign. In his rookie season, he fell short on the stolen base end, and then last year, Espinosa delivered 20 steals but only 17 home runs. Those two categories went a long way toward making Espinosa a top 12 second baseman in standard Rotisserie and Head-to-Head formats, but there were signs a repeat of that ranking might be in danger. Espinosa has never been an especially choosy hitter, but his plate discipline took a turn for the worse as he swung at more pitches, particularly those outside the strike zone. More strikeouts and less power were by-products of that trend. Because he filled in at shortstop for 34 games last season, Espinosa will have shortstop eligibility in 2013, but with second base being a shallow position, the multi-position eligibility doesn't really add much value. It could be easy for owners to overrate Espinosa due to his positions and 20-20 potential, but if he continues to struggle with pitch recognition his batting average, home runs and stolen bases could all decline. Whether you use him at second base or shortstop, Espinosa is best reserved for the later rounds in standard mixed league drafts.

Year	AB	R	н	HR	RBI	SB	BA	Roto Rank
2013 (proj)	585	77	137	20	64	21	0.234	148
2012	594	82	147	17	56	20	0.247	118
2011	573	72	135	21	66	17	0.236	115

#### Logan Forsythe, SD

Logan Forsythe wasn't just an afterthought for Fantasy owners entering 2012. He was practically a non-entity. His foot surgery that landed him on the DL for the first two months didn't even register in most leagues because the Padres had Orlando Hudson to play second base. Well ... they did until they didn't, his poor performance prompting his release in mid-May, just when Forsythe was gearing up to return. Forsythe didn't take long to make an impression in Fantasy, hitting .409 with a 1.273 OPS in his first week on the job. No, he didn't sustain that pace or provide a bunch of homers or steals the rest of the way, which might be why some Fantasy owners have yet to take notice. But he did contribute just enough across the board -- via a solid walk rate, a decent number of doubles and triples and, yes, a few homers and steals -- to factor in mixed leagues. Don't believe it? Fine. Just know that in standard Head-to-Head leagues, he averaged about as many Fantasy points per game as Danny Espinosa. Because his ceiling only goes so high, you wouldn't want to overvalue Forsythe on Draft Day, but if you play in a deep enough league that someone like Neil Walker would go off the board in the middle rounds, you might be just as well off snagging Forsythe late.

Year	AB	R	Н	HR	RBI	SB	BA	Roto Rank
2013 (proj)	310	46	87	7	27	9	0.281	393
2012	315	45	86	6	26	8	0.273	336
2011	150	12	32	0	12	3	0.213	789

#### Chris Getz, KC

For all the talent the Royals have brought up to the majors (or traded away) in recent years, they still haven't come up with anyone better than Chris Getz to man second base. And so, the 29-year-old is poised to begin his fourth straight season as the team's primary option at the position. He'll face a challenge from Johnny Giavotella, whose minor-league numbers suggest he should get the better of Getz, but so far at the major-league level, Getz has outshined him. That's saying something. Between injuries to his ribs, leg and thumb, Getz managed to hit .275 with a .672 OPS in 2012 -- both highs for a season in which he had at least 100 at-bats -- but chances are no Fantasy owners noticed or cared. If Getz remains the de facto starter all year, he'll contribute somewhere in the neighborhood of 20 stolen bases, but with little else to show for his starting role, he's irrelevant outside of deeper Rotisserie leagues.

Year	AB	R	Н	HR	RBI	SB	BA	Roto Rank
2013 (proj)	264	32	67	0	20	15	0.254	504
2012	189	22	52	0	17	9	0.275	519
2011	380	50	97	0	26	21	0.255	304

#### Jedd Gyorko, SD

On the basis of numbers alone, Jedd Gyorko deserved a shot in the majors last



year. The Padres didn't give it to him mostly because they didn't know how he fit in at the time. Chase Headley was breaking out with MVP-like numbers, making him suddenly part of the long-term picture as well. Logan Forsythe was emerging at second base, making Gyorko's transition there something that didn't need to be rushed. So at Triple-A Tucson he sat, except when the time came to bat. Then, he hit -- and oh, did he it. If anything, his 2012 numbers were brought down by his time at Double-A San Antonio. Of course, that's probably the biggest reason to doubt his top-prospect status. As impressive as his minorleague track record is, his best numbers came in the two leagues most skewed toward hitters, the California League and the Pacific Coast League. In two stints in between, his OPS dropped below .800. Even with the fences coming in at PETCO Park, his power stroke is no certainty to translate. Still, he's a wellrounded enough hitter to make an impact in Fantasy, particularly if he moves to second base. Right now, that's the most-likely scenario. The Padres would be willing to move Forsythe to shortstop if Gyorko proves he's ready this spring. Because of that, the 24-year-old has sleeper appeal even in standard mixed leagues.

Year	AB	R	Н	HR	RBI	SB	BA	Roto Rank
2013 (proj)	500	64	137	21	61	1	0.274	294

#### Jerry Hairston, LAD

Jerry Hairston filled the role of utility player admirably last year, starting at three different positions (four if you count DH) for the Dodgers. That said, he was more of an able body than a trend setter when in the lineup. At age 36, he doesn't run much anymore, and he was never the power hitter his brother is. If Luis Cruz falters at third base and Hairston ends up being the one to replace him, the journeyman will be worth owning in NL-only leagues just for the at-bats. Understand that the majority of those at-bats will be hollow, though.

Year	AB	R	Н	HR	RBI	SB	BA	Roto Rank
2013 (proj)	335	38	87	6	36	4	0.260	457
2012	238	19	65	4	26	1	0.273	543
2011	337	43	91	5	31	3	0.270	392

#### Josh Harrison, PIT

Josh Harrison served as a super utility man for the Pirates last season, but did not do a whole lot with the bat. He hit just .233 with three homers and 16 RBI while stealing seven bases in 249 at-bats. Harrison batted .272 with a .374 slugging percentage during his call-up in 2011, however, so he could still have some upside. His versatility gives him some low-end appeal in Fantasy but without the offense and playing time to back it up, plan on ignoring the 25-yearold in all but the deepest of NL-only formats in 2013.

Year	AB	R	Н	HR	RBI	SB	BA	Roto Rank
2013 (proj)	222	28	56	2	16	6	0.252	633
2012	249	34	58	3	16	7	0.233	527
2011	195	21	53	1	16	4	0.272	566

#### Aaron Hill, ARI

If Aaron Hill didn't have the best year of his career in 2012, he definitely came close. His .302 average was the highest of his career, his 26 home runs, 44 doubles and 14 steals all qualified as the second most and his .882 OPS blew his previous career high away. At 31 years old, Hill is still in his prime years and he's found a nice park in which to hit in Arizona. It would be foolish to ignore the .225 average and .660 OPS he posted in 2010 and 2011, but he does have three 25 home run seasons in his last four now, along with a career .272 average, so that 2011 season split between the Blue Jays and Diamondbacks looks more like the aberration. A top option at a position that's looking shallow in 2013, Hill should be one of the first five second basemen off the board on Draft Day.

Year	AB	R	Н	HR	RBI	SB	BA	Roto Rank
2013 (proj)	570	85	150	20	77	12	0.263	91
2012	609	93	184	26	85	14	0.302	18
2011	520	61	128	8	61	21	0.246	164

2B/SS n, but did

**2**R

2B/3B/OF

Play FREE Fantasy Baseball

2B/3B

#### Orlando Hudson, CHW

Orlando Hudson is far removed from the days of 12 home runs and a .270 average. and with his decreased at-bats as he settles into utility roles (he's eligible at second and third base this season), Hudson may be removed from the days of 12 steals, as well. But here's a fun fact: in just 260 at-bats, Hudson, 35, managed to finish 11th in baseball in triples, with eight. Unfortunately, those triples carried a .204 average with them, and just six steals. Hudson may have some value in very deep points leagues, but his days of mixed league -- or even shallow single-league -- draftability are most likely gone.

Year	AB	R	Н	HR	RBI	SB	BA	Roto Rank
2013 (proj)	190	26	46	2	18	6	0.242	652
2012	260	21	53	3	28	6	0.204	617
2011	398	54	98	7	43	19	0.246	227

#### **Omar Infante**, DET

2**R** 

2B/3B/SS

2B/3B

The Tigers' July deal with the Marlins is generally known as the "Anibal Sanchez trade", but Omar Infante made the trip from Miami to Detroit in that deal as well. Then again, Infante didn't do much to distinguish himself once he got to the Motor City. With the Marlins, he put himself on pace to hit more than 40 doubles, but in 64 games with the Tigers, he hit only seven, while turning in a .257 batting average. Infante reverted to being more of a ground ball hitter, just as he had been over the previous two seasons. Perhaps the change had nothing to do with the move, and Infante's power burst was just one of those odd mid-career aberrations. Fantasy owners would be best off to trust Infante's larger body of work, which shows him to be a mediocre offensive player, even though he has the ability to hit for average. Even among a weak crop of second basemen, at best, Infante merits a late-round pick in mixed league drafts.

Year	AB	R	н	HR	RBI	SB	BA	Roto Rank
2013 (proj)	570	64	154	10	49	11	0.270	311
2012	554	69	152	12	53	17	0.274	144
2011	579	55	160	7	49	4	0.276	255

#### Maicer Izturis, TOR

It's not like anyone had been counting down the years until Maicer Izturis hit the free agent market. He wasn't Josh Hamilton or anything. He had spent the last eight seasons spelling one player or another around the Angels infield, serving as the requisite safety valve as they broke in youngsters like Howard Kendrick and Erick Aybar. Nothing special. But at least one team saw something special in him. The Blue Jays not only inked Izturis to a three-year, \$10 million deal, but they anointed him their starting second baseman -- and stood by it even after landing Emilio Bonifacio in a blockbuster trade with the Marlins. Now, Izturis is no Bonifacio. He isn't going to steal 40 or 50 bases. His 17 steals in 19 opportunities last year were an outlier compared to the rest of his career. In fact, you might have a hard time identifying just what Izturis brings to the table offensively. It's not that he's bad -- it's just that he doesn't excel at anything. He's the ideal utility infielder, basically. Maybe the Blue Jays will soon recognize his offensive shortcomings, or maybe he'll play such good defense that they won't care. Either way, he remains just an AL-only option with his new team.

Year	AB	R	н	HR	RBI	SB	BA	Roto Rank
2013 (proj)	317	38	83	3	28	11	0.262	445
2012	289	35	74	2	20	17	0.256	379
2011	449	51	124	5	38	9	0.276	273

#### Elliot Johnson, KC

Elliot Johnson offered a nice combination of stolen bases and moderate power as a minor leaguer, but for years, he had just fallen short of making the Rays' roster. After playing 70 games for Tampa Bay in 2011, Johnson played an important role in 2012, appearing in 123 games, including a team-leading 68 starts at shortstop. Johnson did deliver 18 steals, but he hit only .242 with six home runs, and he had struggles defensively. With Yunel Escobar set to be the Rays' everyday shortstop, it's hard to imagine Johnson getting another chance at significant playing time, especially with Sean Rodriguez and Reid Brignac looming as alternatives off the bench. Only because of the potential for steals, Johnson is worth considering in deep AL-only leagues.

8	Year	AB	R	Н	HR	RBI	SB	BA	Roto Rank
)	2013 (proj)	228	26	51	5	25	12	0.224	535
5	2012	297	32	72	6	33	18	0.242	332
۱	2011	160	20	31	4	17	6	0.194	615

#### Kelly Johnson, TB

2B/DH/OF

**2**R

Kelly Johnson endured his worst campaign since 2009 in his first full season with the Blue Jays last year. He struggled to hit for average for the second year in a row and slugged a career-low .365. While his 16 home runs, 55 RBI and 14 stolen bases were decent, his power and run production fell off for the third consecutive season. Johnson signed with the Rays in the offseason and should begin the year as the starting second baseman. The team has already said he could see time at DH and in the outfield as well, as manager Joe Maddon loves versatility in his players. The 31-year-old has the potential to be a 20-20 performer so hopefully Maddon will be able to get the best out of Johnson. Still, he has averaged more than 150 strikeouts while batting just .245 over the last three seasons, so owners should temper expectations. Target Johnson in the late rounds on Draft Day.

Year	AB	R	Н	HR	RBI	SB	BA	Roto Rank
2013 (proj)	500	68	118	17	59	12	0.236	258
2012	507	61	114	16	55	14	0.225	213
2011	545	75	121	21	58	16	0.222	141

#### Howie Kendrick, LAA

Howard Kendrick looked like he was finally breaking out in 2011, when he nearly doubled his previous career high with 18 home runs. But 2012 quickly put that to rest. Kendrick's eight homers were his fewest in four years, and it's not like he made any strides in other areas. Now that he's seven years into his majorleague career, you can safely assume he won't develop into the batting title contender his minor-league numbers made him out to be. He hasn't even hit .290 since 2009. Given his poor batting eye, that's a bigger issue than you'd think. Among the 115 batters with at least 500 at-bats last season, Kendrick ranked 104th with 29 walks. Factor in his limited base-stealing potential, and he doesn't have anything to offer Fantasy owners if he's not hitting homers. And again, those 18 in 2011 were, to this point in his career, an aberration. Now, he did dramatically improve his doubles rate in the second half, giving him a higher slugging percentage than in the first half, which offers some assurance that he'll have better seasons than the one he just had. But if a best-case scenario for him is a repeat of those 18 homers, Kendrick deserves no more than a lateround pick in mixed leagues.

Year	AB	R	Н	HR	RBI	SB	BA	Roto Rank
2013 (proj)	565	65	160	11	70	14	0.283	170
2012	550	57	158	8	67	14	0.287	151
2011	537	86	153	18	63	14	0.285	69

#### Jeff Keppinger, CHW

1B/2B/3B/DH Jeff Keppinger makes contact. That skill, along with some defensive versatility, landed him a three-year, \$12 million contract with the White Sox and the inside track on the starting third base job. Because Keppinger rarely strikes out, he can be of use to owners looking for help in the batting average category. However, he is not a sure-fire .300 hitter since he has little power. Only once has Keppinger exceeded 30 doubles, and last season's nine home runs with the Rays were a career high. Even though he will be eligible at second base -- an offense-poor position -- in standard formats for 2013, Keppinger just doesn't offer enough offense to be worth drafting in most mixed leagues. He suffered a broken fibula tripping on a flight of stairs this offseason, but he is expected to be ready for spring training. Barring a setback, his potential for a high batting

Year	AB	R	Н	HR	RBI	SB	BA	Roto Rank
2013 (proj)	500	69	147	13	55	0	0.294	302
2012	385	46	125	9	40	1	0.325	244
2011	379	39	105	6	35	0	0.277	396

average gives him value in AL-only leagues, especially in Rotisserie formats.



**2B/SS** 

#### lan Kinsler, TEX

Rangers second baseman Ian Kinsler took another step back as a Fantasy force in 2012, as his home runs dipped from 32 in 2011 to just 19 in 2012. He also saw losses in steals (30 in 2011 to 21 in 2012), walks (89 to 60) and runs scored (121 to 105). But, hey, his doubles increased. This was also the third time in four years that Kinsler's batting average wallowed in the .250 area (.253 in 2009, .286 in 2010, .255 in 2011, .256 in 2012). Thanks to a series of factors (Pedroia being injured, lack of depth at second base), Kinsler still finished third among second basemen in 2012. But he's heading in the wrong direction in nearly every offensive category and needs to right the ship before he can be considered elite at the position again. He's still an early round draft pick, but be prepared for him to continue spinning his wheels in the mud.

Year	AB	R	Н	HR	RBI	SB	BA	Roto Rank
2013 (proj)	630	100	165	24	78	27	0.262	18
2012	655	105	168	19	72	21	0.256	45
2011	620	121	158	32	77	30	0.255	14

#### **Jason Kipnis, CLE**

2B

2B

Cleveland second baseman Jason Kipnis had two very different halves in 2012. His final line was impressive: a .257 average with 14 home runs and 31 steals in 591 at-bats. But Kipnis hit .277 with 11 home runs and 20 of the steals in the first half, dropping to just .233 with three home runs and 11 steals in the second half. His second half was mainly dragged down by a hauntingly bad August, in which Kipnis hit .180 in 24 games. From Sept. 1 on, Kipnis hit .274, his secondhighest average of any month. This is somewhat encouraging, as it suggests Kipnis just hit a wall in August and bounced back in September, as opposed to him flailing without a clue in the second half of the year. Consider Kipnis a top option at second base for 2013, capable of carrying a nice average, hitting for some power (maybe 15 home runs) and flirting with 30 steals again. He should be off the board by the time double-digit rounds approach.

Year	AB	R	Н	HR	RBI	SB	BA	Roto Rank
2013 (proj)	600	82	162	17	70	26	0.270	63
2012	591	86	152	14	76	31	0.257	51
2011	136	24	37	7	19	5	0.272	456

#### Brent Lillibridge, CHC

#### **1B/2B/OF/SS**

**2B/OF** 

Brent Lillibridge played for three teams in 2012, hitting .250 with three home runs and 13 steals in 190 at-bats. While he shouldn't be a draft pick this season, it's worth keeping track of his situation, as Lillibridge has two straight seasons of 10 or more steals despite not cracking 200 at-bats either year. For a singleleague team in need of a band-aid because of injury or demotion, Lillibridge is at least a decent source of speed as a short-term plug-in off the waiver wire.

Year	AB	R	Н	HR	RBI	SB	BA	Roto Rank
2013 (proj)	158	27	35	6	18	9	0.222	563
2012	190	25	37	3	10	13	0.195	583
2011	186	38	48	13	29	10	0.258	306

#### Stephen Lombardozzi, WAS

Even though he didn't have a steady job at any position, Steve Lombardozzi found plenty of work in his rookie season with the Nationals, starting 83 games and playing in a total of 126 games. He was every bit the contact hitter that he had been in the minors, but Lombardozzi's results fell a little short of the standard he set in his various minor league stops. Instead of flirting with .300, Lombardozzi hit just .273, and he did so with very little power and only five stolen bases. While it's doubtful that he will ever be much of a home run threat, Lombardozzi should produce more doubles and triples this season, and the potential is there for a 20-steal season. Even without a regular role, Lombardozzi can do enough good things to be worth drafting in NL-only leagues.

Year	AB	R	н	HR	RBI	SB	BA	Roto Rank
2013 (proj)	315	33	92	3	21	3	0.292	516
2012	384	40	105	3	27	5	0.273	401
2011	31	3	6	0	1	0	0.194	1060

#### **Daniel Murphy**, NYM

Daniel Murphy began 2012 as the opening day second baseman in New York, but did not take the next step many owners thought he would. After hitting .320 with six home runs, 49 RBI and a .448 slugging percentage over 391 at-bats in 2011, he regressed a bit in 571 at-bats in 2012. He batted .295 in the first half and fell off a bit after the All-Star break, finishing the year hitting .291 with six homers and 65 RBI. Murphy also slugged just .403 with a .332 on-base percentage. The 40 doubles were nice for all those points-leaguers out there, and With the fences coming in at Citi Field, the 27-year-old should be able to increase his offensive production in 2013. Second base might be the thinnest position in Fantasy and Murphy is a solid option if you grab him with a late-round pick on Draft Day.

Year	AB	R	Н	HR	RBI	SB	BA	Roto Rank
2013 (proj)	575	71	175	8	73	8	0.304	136
2012	571	62	166	6	65	10	0.291	160
2011	391	49	125	6	49	5	0.320	202

#### **Chris Nelson, NYY**

2B/3B

Chris Nelson was the Rockies' primary third baseman at the start of last season and at the end, but it was a tumultuous ride in between. He had separate disabled list stints for a wrist injury and an irregular heartbeat, and he also spent time filling in as the regular second baseman, while Marco Scutaro subbed for an injured Troy Tulowitzki. The opportunities allowed Nelson to accumulate a career-high 377 plate appearances, and he made good use of them, hitting .301 on the season. With only nine home runs, Nelson didn't offer much power, though, and a .377 BABIP helped to keep his average high, even though he struck out 84 times in 345 at-bats. Nelson will have a chance to open as the Rockies' starting third baseman again this year, but Jordan Pacheco and Ryan Wheeler will provide competition. Even if Nelson earns regular playing time, owners should expect a lower batting average but not necessarily more power. Despite last season's success, Nelson can go undrafted outside of NL-only leagues.

Year	AB	R	Н	HR	RBI	SB	BA	Roto Rank
2013 (proj)	370	48	105	8	46	4	0.284	360
2012	345	45	104	9	53	2	0.301	247
2011	180	20	45	4	16	3	0.250	583

#### **Dustin Pedroia**, BOS

Dustin Pedroia played much of 2012 with breaks or sprains to his thumb, pinky and ring fingers. He had a career low in OPS, he lost 17 points on his batting average from 2011 -- and that was about it. He had fewer home runs partially because he had fewer at-bats. He actually increased his doubles from the previous year (from 37 to 39) and he still managed 20 steals. Other players, in a lost season, would have bailed and opted for surgery. Pedroia kept his Fantasy owners in the hunt, though, with a 15/20 season and some points-friendly stats. Expect a healthy Pedroia to get his OPS back up, while continuing to hit 35-plus doubles. He should even get his home run total back into the 20s. With second base extremely shallow in 2013, expect Pedroia to be drafted in the first three rounds.

Year	AB	R	Н	HR	RBI	SB	BA	Roto Rank
2013 (proj)	605	98	180	18	89	22	0.298	14
2012	563	81	163	15	65	20	0.290	72
2011	635	102	195	21	91	26	0.307	10



2**B** 

**2B** 

#### Cliff Pennington, ARI

When Cliff Pennington was dealt to the Diamondbacks this offseason, the part of the trade that sent Chris Young to Oakland was what drew the most attention. Given that Pennington owns a career .249 batting average with just 24 home runs over 525 games, Fantasy owners would have to look hard to find something to get excited about. Once a stolen base threat, Pennington hasn't nabbed more than 15 bags in either of the last two seasons. However, there is one trend that should give owners some mild optimism. Pennington hit all six of his home runs on the road last season, and in his three years as a full-timer, 15 of his 20 homers have come away from O.co Coliseum. While this won't make him viable in standard mixed leagues, the potential for Pennington to reach double digits in homers and steals -- now that he gets to play his home games at Chase Field -- elevates his value among shortstops in deeper mixed leagues, as well as in NL-only leagues.

Year	AB	R	Н	HR	RBI	SB	BA	Roto Rank
2013 (proj)	440	52	107	7	40	17	0.243	350
2012	418	50	90	6	28	15	0.215	376
2011	515	57	136	8	58	14	0.264	178

#### **Brandon Phillips, CIN**

**2B** 

2B/3B/OF

Brandon Phillips continued to be the Brandon Phillips Fantasy players know and love in 2012, nearly duplicating his 2011 and 2010 seasons with 18 home runs (18 in 2011 and 2010), 15 steals (14 in 2011, 16 in 2010) and a .281 average (.287 combined in 2011 and 2010). Phillips saw a slight drop-off in doubles, going from 38 in 2011 to 30 in 2012, but it was a minor guibble. At 31, Phillips is essentially the same player he was over the past five seasons, with slightly less of a speed output but slightly more to offer in batting average. A top option at a shallow position for 2013, just hit copy and paste on his 2012 (or 2011 ... or 2010) batting line, and expect that from him in 2013. He should be off most draft Brian Roberts, BAL boards by the middle rounds.

Year	AB	R	Н	HR	RBI	SB	BA	Roto Rank
2013 (proj)	600	88	164	17	81	13	0.273	78
2012	580	86	163	18	77	15	0.281	66
2011	610	94	183	18	82	14	0.300	37

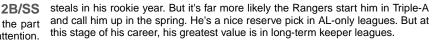
#### Martin Prado, ARI

That's more like it, right? After slumping to a .260 batting average during a 2011 season in which he battled a staph infection, Prado got back to the .300 mark in 2012. And though his main contributions in Fantasy were doubles and runs scored, he emerged as a viable steals threat as well, swiping 17 bases. His modest across-the-board totals made him a reliable mixed-league option even when his eligibility was limited to third base and the outfield, but his value soared later in the year when he got the five games necessary to gain eligibility at shortstop and second base. Of course, he's not eligible at either position anymore, and now that he's with the Diamondbacks, having come over from Atlanta in the Justin Upton trade, he'll most likely play third base exclusively. Because Prado won't provide more than 10-15 home runs or stolen bases in a given year, he doesn't have the upside to rate among the elite players at third base or the outfield, but seeing as he's hit .300 or better four of the last five season, he's as safe as you'll find among that next tier.

Year	AB	R	н	HR	RBI	SB	BA	Roto Rank
2013 (proj)	625	85	189	12	65	12	0.302	166
2012	617	81	186	10	70	17	0.301	76
2011	551	66	143	13	57	4	0.260	195

#### Jurickson Profar, TEX

Jurickson Profar's 2013 role is still unclear. Turning 20 in February, Profar is one of the Rangers' -- and baseball's -- best prospects. But he has a problem, in two parts. First, Profar could use some more minor league seasoning. As a lateseason call-up, he had just three hits in 17 at-bats (with one of those hits being a home run). Second, he needs a position. Right now, the Rangers are stuffed with middle infielders, to the point where Michael Young, a perfectly serviceable second baseman and shortstop, is slated to be their DH again. Profar has power, speed and hits for average -- a dangerous combination in Fantasy -- but is marginalized by a number of moving parts right now. In a best case scenario, he gets the starting shortstop role and hits .260 with 18 home runs and 25



Year	AB	R	Н	HR	RBI	SB	BA	Roto Rank
2013 (proj)	255	35	66	6	31	7	0.259	458
2012	17	2	3	1	2	0	0.176	994

#### Ryan Raburn, CLE

2B/OF

Ryan Raburn had a 2012 season he would probably like to forget. Playing regularly for the Tigers through the middle of May, mostly at second base, Raburn lost his grip on a starting job by hitting only .146 over his first 37 games. He endured a demotion to Triple-A Toledo, but when he returned in mid-June, the seven-year veteran played more sporadically. By August, Raburn's season was all but over, as he appeared in only three games over the last two months of the season, sidelined by thumb and quadriceps injuries. This offseason, the Tigers released Raburn, but he found a chance for redemption with the Indians, who signed him in January. Raburn will compete for a utility spot this spring, and given his ability to play multiple infield and outfield positions, he could land a job. Should that happen, Raburn won't likely play enough to have an impact in most Fantasy leagues, but last season aside, he has shown the ability to hit for power. That potential makes him worth considering in deeper AL-only leagues.

Year	AB	R	Н	HR	RBI	SB	BA	Roto Rank
2013 (proj)	321	40	79	10	41	1	0.246	444
2012	205	14	35	1	12	1	0.171	1055
2011	387	53	99	14	49	1	0.256	267

2**B** 

Just when it looked like Brian Roberts' stroke of bad luck was over, that the nightmare of his 20-month rehabilitation from a self-inflected concussion late in 2010 had reached its end, he found a way back to the DL last year, tearing the labrum in his hip less than a month back on the job. Though he attempted to rehabilitate the injury, he eventually gave in to surgery in early August. He should be healthy in time for spring training, but given his recent history and 35 years of age, you have to wonder how long he'll stay that way ... or if he'll even be effective anymore. In his prime, Roberts was an on-base machine who contributed an elite number of doubles and steals, but with a .244 batting average and .648 OPS in the three years since all this trouble began, we haven't seen that version of him since 2009. The number of competent second basemen in AL-only leagues is limited enough that Roberts is worth a flier in those formats, but mixed-league owners shouldn't bother with him.

Year	AB	R	Н	HR	RBI	SB	BA	Roto Rank
2013 (proj)	365	55	99	8	33	10	0.271	351
2012	66	2	12	0	5	1	0.182	1065
2011	163	18	36	3	19	6	0.221	587

#### Ryan Roberts, TB

2B/3B

Late-blooming Ryan Roberts didn't get an extended opportunity to play regularly until 2011, at the age of 30, but in that season, he showed that the decent power numbers he put up in the minors were no fluke. The 19 homers that Roberts hit in the '11 season helped him to be among the top 10 second basemen and third basemen in Fantasy. However, in 2012, Roberts' power dissipated, and by July, the Diamondbacks were ready to try other options (namely, Ryan Wheeler and Chris Johnson) at third base. Getting dealt to the Rays a week before the trade deadline, he settled in as Tampa Bay's second baseman. In his 60 games with the Rays, he did experience a power resurgence, though he batted .214. With the signing of free agent second baseman Kelly Johnson, Roberts appears to be out of a starting job for 2013, though he could see ample playing time against left-handed starting pitchers. That part-time role, however, should relegate Roberts to AL-only leagues.

Year	AB	R	Н	HR	RBI	SB	BA	Roto Rank
2013 (proj)	329	48	79	11	42	9	0.240	376
2012	439	51	103	12	52	10	0.235	265
2011	482	86	120	19	65	18	0.249	90



2**B** 

#### Sean Rodriguez, TB

Sean Rodriguez began the 2012 season as the Rays' starting shortstop, but after batting .190 with one home run in April, his season took a slow but steady nosedive. Rodriguez was needed to fill in at third base for the injured Evan Longoria, but his playing time there eventually got sparse, and in the mean time, Elliot Johnson had settled in as the everyday shortstop. The Rays demoted Rodriguez to Triple-A Durham in August, and less than a week after his demotion, Rodriguez punched a locker and fractured his hand. The 27-year-old is unlikely to get an opportunity to start again in 2013, but his versatility gives him a good chance to win a bench role. Rodriguez may have been a power hitter in the minors, but offensively, he has been a disappointment in five major league seasons, so he is little more than a low-end option for AL-only leagues.

Year	AB	R	Н	HR	RBI	SB	BA	Roto Rank
2013 (proj)	339	45	78	8	36	10	0.230	427
2012	301	36	64	6	32	5	0.213	479
2011	373	45	83	8	36	11	0.223	362

#### Josh Rutledge, COL

2B/SS

Josh Rutledge's prospect status soared in 2011, when he blistered California League pitching for a .346 batting average. Last season, he proved that his performance was not just the by-product of playing in an extremely hitter-friendly circuit, as he hit .306 with 13 home runs in 87 Texas League games. A groin injury to shortstop Troy Tulowitzki ultimately forced Rutledge to be recalled in mid-July, and he responded by hitting .345 with seven home runs through the end of August. Rutledge's power and ability to make contact waned over the season's final month, raising concerns about whether he can sustain his initial level of production over a full season. With Tulowitzki returning, Rutledge will move over to second base, but with that position being no deeper than shortstop, Rutledge holds significant value, simply because of the potential he has shown. While his late-season swoon and relative inexperience make him a risky pick, he has enough upside to justify a pick in the middle rounds of a standard mixed league draft.

Year	AB	R	Н	HR	RBI	SB	BA	Roto Rank
2013 (proj)	565	78	159	15	69	16	0.281	92
2012	277	37	76	8	37	7	0.274	326

#### Skip Schumaker, LAD

2B/OF

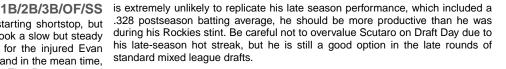
**2B/SS** 

Skip Schumaker had been as much of a mainstay for the Cardinals as any player since Albert Pujols left, having gotten semi-regular playing time at either left field or second base since 2008. But with his at-bats dwindling in recent years, the Cardinals decided this offseason that they no longer had a need for him, shipping him to Los Angeles for a minor-leaguer. With the star-studded Dodgers, Schumaker could potentially have a resurgence of sorts. Not only will he provide insurance for Carl Crawford, who's recovering from Tommy John surgery, but he could potentially emerge as the better half of a lefty-righty platoon with 35-year-old Mark Ellis at second base. Of course, Schumaker's lack of power or speed limits his appeal to NL-only leagues, but if he gets to bat in the right spot in that lineup, he could be a sneaky middle infielder in those formats.

Year	AB	R	Н	HR	RBI	SB	BA	Roto Rank
2013 (proj)	372	46	102	3	36	2	0.274	441
2012	272	37	75	1	28	1	0.276	463
2011	367	34	104	2	38	0	0.283	424

#### Marco Scutaro, SF

Usually when a player joins the Rockies, Fantasy owners salivate at the thought of the extra-base power that comes with the move. Even for a doubles hitter like Marco Scutaro, a schedule full of home games at Coors Field seems sure to generate a windfall. Things didn't work out that way when Scutaro got to Denver. Through late July, he was batting .271 with four home runs and 16 doubles. In a strange twist, it took a trade to pitcher-friendly San Francisco for Scutaro's season to take off. As the Giants' regular second baseman, Scutaro struck out just 14 times in 243 at-bats, hitting .362 with three home runs and 16 doubles -basically the same power output he had in Colorado, but in less than two-third of the at-bats. He will reprise his role as the Giants' second baseman in 2013, as he signed a three-year, \$20 million deal with the team this offseason. Though he



Year	AB	R	Н	HR	RBI	SB	BA	Roto Rank
2013 (proj)	605	89	179	8	68	7	0.296	119
2012	620	87	190	7	74	9	0.306	90
2011	395	59	118	7	54	4	0.299	194

#### Donovan Solano, MIA

2B

**2B** 

**2**R

After toiling for seven years in the Cardinals' farm system, Donovan Solano got his first taste of the majors in 2012. He came to spring training with the Marlins and nearly made the opening day roster. He had to wait until May for his callup, and by August, he was the everyday second baseman. Solano's opportunity to be a starter came as a result of the Marlins trading away Omar Infante and, subsequently, Emilio Bonifacio missing almost the entire last two months with thumb and knee injuries. The pared-down Marlins will probably rely on Solano to man the keystone position again in 2013. Based on his minor league numbers, it appears that Solano overachieved with a .295 batting average last season, and he doesn't offer much in terms of power or steals. Solano will get at-bats, though, and the potential for at least a decent batting average makes him a reasonable low-end play in NL-only leagues.

Year	AB	R	Н	HR	RBI	SB	BA	Roto Rank
2013 (proj)	410	45	110	3	39	10	0.268	400
2012	285	29	84	2	28	7	0.295	400

#### Ryan Theriot, SF

Ryan Theriot spent much of last season as the Giants' starting second baseman, but shortly after the team acquired Marco Scutaro from the Rockies in late July, he lost his job and nearly all of his playing time. The Giants couldn't be faulted for benching Theriot, as he provided little besdies his typical batting average around .270. Earlier in his career, Theriot drew walks and got on base frequently, but his plate discipline has eroded over the last three years. Now a free agent, Fantasy owners shouldn't expect Theriot to land a starting role, but he should be able to find work as a utility infielder. As such, he could give owners double-digit steals and be worth using in deeper league-specific formats.

Year	AB	R	Н	HR	RBI	SB	BA	Roto Rank
2013 (proj)	300	36	81	1	23	8	0.270	507
2012	352	45	95	0	28	13	0.270	340
2011	442	46	120	1	47	4	0.271	342

#### Dan Uggla, ATL

Dan Uggla's .233 batting average in 2011 felt like more than a .233 batting average because of the way he achieved it, rebounding to hit .296 with a .948 OPS in the second half after hitting .185 with a .621 OPS in the first half. Likewise, his .220 batting average in 2012 felt like less than a .220 batting average because from about June 6 to the end of the season -- a span of 99 games -- he was positively worthless in Fantasy, hitting .185 with nine home runs and a .644 OPS. The lack of home runs is especially discouraging. Uggla is no stranger to cold streaks or low batting averages, but 30 home runs were a given for him over the first six years of his career. Seeing him finish with only 19 is almost unfathomable. And because it happened alongside an unprecedented cold streak in his age-32 season, you have to question whether or not reduced bat speed is the culprit. If that's the case, Uggla could be in the early stages of a swift and ugly decline. Or he may have just had a down year. No matter which way you lean, you have to acknowledge he's no longer the safe bet he used to be. Rickie Weeks and Brandon Phillips should be long gone before you make a play for Uggla.

Year	AB	R	Н	HR	RBI	SB	BA	Roto Rank
2013 (proj)	590	89	136	26	94	2	0.231	115
2012	523	86	115	19	78	4	0.220	159
2011	600	88	140	36	82	1	0.233	86



#### Chase Utley, PHI

Chase Utley played, essentially, two half seasons in 2011 and 2012. He showed up late to both, gave glimpses of his past greatness, but didn't exactly overwhelm enough for Fantasy owners to flock in droves. Coming into 2013, however, Utley looks healthy and ready to return to form. While his batting average has been in a tailspin since 2007, the flashes we've seen of him the last two seasons -- especially the 2012 version -- suggest that he still has some pop in his bat. And his creaky knees haven't sapped him of his speed. Extrapolate last year over a full season, and Utley has 20-20 numbers, along with about 30 doubles. He's capable of getting the average back up to .290, and there's reason to expect his power and speed numbers to improve as he starts 2013 healthy and as a member of the Phillies, not doing base-running exercises at the spring training complex. He will be off the board in the early-to-middle rounds of most drafts.

Year	AB	R	Н	HR	RBI	SB	BA	Roto Rank
2013 (proj)	465	74	125	17	69	14	0.269	120
2012	301	48	77	11	45	11	0.256	252
2011	398	54	103	11	44	14	0.259	205

#### Neil Walker, PIT

2B

2**R** 

Neil Walker did not have as productive of a campaign as he did in 2011 a year ago, but still finished as a top 20 second baseman in Fantasy. While he set a new career mark with 14 home runs, injuries limited him to 129 games and he finished with 69 RBI and 62 runs scored. A herniated disc in his back ended his season in September but the 27-year-old is expected to be ready for the start of spring training and could be in for his best season yet. Walker has compiled a .429 slugging percentage with a .341 on-base percentage over the last three years and based on his numbers in 2012, he should be able to pick up his power numbers this season. Walker will still be available in the middle rounds on Draft Day, but could make a difference at a thin position.

Year	AB	R	Н	HR	RBI	SB	BA	Roto Rank
2013 (proj)	585	78	165	16	85	5	0.282	106
2012	472	62	132	14	69	7	0.280	155
2011	596	76	163	12	83	9	0.273	104

#### Jemile Weeks, OAK

Jemile Weeks personified the sophomore slump in 2012, as his batting average slid from .303 in his rookie season to .221. Weeks' offensive shortcomings, which also included muted run and stolen base production, stemmed from his penchant for hitting grounders. It's not clear where his line drive power went, but Weeks dealt with a series of nagging injuries in his second season in Oakland, which could have been responsible for his depleted production. Weeks dealt with health issues in the minors as well, so it's not a given that he will bounce back to have a healthy and productive season. He also has to earn the opportunity to play regularly, but with Scott Sizemore and Grant Green also in the mix at second base, Weeks could wind up on the bench or in Triple-A. Though he could end up being relevant in standard mixed leagues, on draft day, Weeks should only be on the minds of owners in AL-only leagues.

Year	AB	R	Н	HR	RBI	SB	BA	Roto Rank
2013 (proj)	220	26	56	1	14	10	0.255	605
2012	444	54	98	2	20	16	0.221	412
2011	406	50	123	2	36	22	0.303	180

#### Rickie Weeks, MIL

Rickie Weeks began 2012 as a much more patient hitter than he had been in the past, but the results only served to test the patience of Fantasy owners. Longer plate appearances resulted in more walks but also far more strikeouts than usual, which robbed Weeks of points on his batting average and extra-base power. He was far less selective over the last three months of the season, and his relative impatience paid off in the form of a .269/.350/.478 slash line. Those numbers are very much in line with Weeks' production from 2009 to 2011, so it appears that Weeks' .183/.303/.306 line from the first three months was just an outlier. Even with those bad months weighing down his overall numbers, Weeks finished as a top 12 second baseman in standard Rotisserie and Head-to-Head formats. He can probably be had in the early portion of the middle rounds, and if he can stay healthy and maintain more consistency, he could wind up being a



2B steal.

Year	AB	R	Н	HR	RBI	SB	BA	Roto Rank
2013 (proj)	570	87	148	27	73	13	0.260	69
2012	588	85	135	21	63	16	0.230	127
2011	453	77	122	20	49	9	0.269	121

#### Ben Zobrist, TB

<u>ist</u>, TB

2B/OF/SS

For the past few years, Ben Zobrist has received respect on draft day due to having decent power for a second baseman. The Rays have split Zobrist's time between second base and the outfield over the last five seasons, but many Fantasy owners wouldn't think of using Zobrist in the outfield when his production stacks up so well against most second basemen. At least in Head-to-Head formats, Zobrist didn't just produce well for a middle infielder last season; he was just plain good, as he ranked ninth among all outfielders in standard scoring. Zobrist's mediocre batting average did hold him back in Rotisserie leagues, where he failed to crack the top 30 outfielders, but his penchant for hitting doubles and drawing walks was rewarded in points leagues. Because this season he will be eligible at shortstop as well as second base and outfield, Zobrist should be a hot commodity in the early rounds. Though he doesn't excel in any single category, Zobrist can be counted on for help in virtually every category aside from batting average.

Year	AB	R	н	HR	RBI	SB	BA	Roto Rank
2013 (proj)	560	85	150	21	78	17	0.268	59
2012	560	88	151	20	74	14	0.270	77
2011	588	99	158	20	91	19	0.269	33

## 2B

# Third Baseman

#### Pedro Alvarez, PIT

Pedro Alvarez was one of the biggest disappointments in Fantasy after his dismal 2011 campaign but showed in 2012 why the Pirates took him with the No. 2 overall pick in the 2008 MLB draft. He hit 16 home runs with 50 RBI in the first half and finished with career highs in homers (30), RBI (85) and slugging percentage (.467). While his .244 average was not that impressive, it was well above the .191 mark he posted the year before and it looks as though the 25-year-old is finally ready to become a reliable option in Fantasy. The Pirates are counting on Alvarez, along with Andrew McCutchen and Neil Walker, to reverse the losing trends in Pittsburgh. Fantasy owners are hoping he can continue to progress as a power-hitting third baseman. At a deeper-than-you-might-think position in Fantasy, you could wait fairly late for him on Draft Day and get some good value.

Year	AB	R	Н	HR	RBI	SB	BA	Roto Rank
2013 (proj)	545	73	139	33	94	1	0.255	146
2012	525	64	128	30	85	1	0.244	129
2011	235	18	45	4	19	1	0.191	764

#### Mike Aviles, CLE

3B/SS

3B/DH

3R

Mike Aviles had an interesting offseason, being traded to the Blue Jays in exchange for Boston's new manager, then being sent to the Indians two weeks later. Aviles had a solid season for Boston in 2012, with 13 home runs and 14 steals in 512 at-bats. And while he doesn't project as a starter for Cleveland right now, his ability to play essentially any position makes him valuable in a number of scenarios – if Lonnie Chisenhall fails at third, if Asdrubal Cabrera is injured at shortstop, if Yan Gomes doesn't work out at first, if the team doesn't sign a DH. He heads into 2013 with shortstop eligibility, giving his value a little boost at a shallow position. Aviles won't have mixed league value unless the team names him the starter at one position, but AL-only players should scoop him up in late rounds, or for a \$1 bid, as he could get 400 at-bats and can be plugged into a tough position.

Year	AB	R	Н	HR	RBI	SB	BA	Roto Rank
2013 (proj)	250	20	61	5	29	6	0.244	581
2012	512	57	128	13	60	14	0.250	190
2011	286	31	73	7	39	14	0.255	321

#### Adrian Beltre, TEX

Adrian Beltre continued crushing the ball in 2012, hitting .321 with 36 home runs, 33 doubles and scoring 95 runs. And he added a stolen base for good measure. Among third basemen, Beltre is elite, a staple in the top four alongside Miguel Cabrera, Evan Longoria and David Wright. His five-year stint in Seattle, in which Beltre hit .266 with about 21 home runs per season, seems like a distant memory and aberration at this point. Thee's logic behind thinking Beltre may regress a little in 2013 -- he turns 34 in April and will have some significant punch dropped from the lineup around him with the expected defections of Josh Hamilton and Mike Napoli -- but Beltre still brings both power and average to the table. He should be off the board early in drafts this season.

Year	AB	R	н	HR	RBI	SB	BA	Roto Rank
2013 (proj)	585	91	178	32	95	1	0.304	46
2012	604	95	194	36	102	1	0.321	9
2011	487	82	144	32	105	1	0.296	32

#### Wilson Betemit, BAL

Wilson Betemit has made a career of patching up lineups with obvious holes in them, ably manning both corner infield spots and hitting enough homers to keep from getting replaced. That's basically the role he had for the Orioles last year, and it amounted to 341 at-bats, the second-most of his career. Of course, when he went down with a sore wrist in mid-August, the Orioles didn't have too much trouble replacing him, calling up top prospect Manny Machado to man third base, but they have a brand new hole for Betemit to fill now that Mark Reynolds is in Cleveland. Because Nolan Reimold is also part of that discussion, you again shouldn't count on Betemit for more than 300 at-bats or so. But 300 at-bats he'll give you, most likely with double-digit homers, making him worth a late-round pick in AL-only leagues.

Year	AB	R	н	HR	RBI	SB	BA	Roto Rank
2013 (proj)	313	39	87	11	43	1	0.278	402
2012	341	41	89	12	40	0	0.261	339
2011	323	40	92	8	46	4	0.285	293

#### Miguel Cabrera, DET

Going into last season, many considered Cabrera to be the most valuable player in Fantasy, as he was taking his elite-level first baseman numbers and moving them to the hot corner. Even if he didn't have third base eligibility, Cabrera backed up his average draft position of 2.25, as he won the American League MVP award and became the first player in 45 years to win a Triple Crown. Cabrera may be hard-pressed to repeat his career highs in home runs (44) and RBI (139), but if he falls off his MVP pace, he won't fall far. He has hit .324 or higher in each of the last four seasons, and he has produced six straight 30-plus home run seasons. Sure, Cabrera has been around a long time, but don't forget that he came up as a 20-year-old, and he will be a couple of weeks shy of his 30th birthday on opening day. He should enjoy a few more years at or near this peak level, and he remains worthy of consideration as the first overall pick.

Year	AB	R	Н	HR	RBI	SB	BA	Roto Rank
2013 (proj)	600	110	203	39	133	3	0.338	2
2012	622	109	205	44	139	4	0.330	3
2011	572	111	197	30	105	2	0.344	8

#### Alberto Callaspo, LAA

As the Angels incorporate one superstar after another into their starting lineup, Alberto Callaspo for some reason just won't go away. It's not for a lack of trying. The Angels experimented with Mark Trumbo at third base early last season, but he couldn't hold a candle to Callaspo defensively and ended up in the outfield instead. Once again, the Angels looked to the outfield to patch up their offense this offseason, signing free agent Josh Hamilton to a five-year, \$125 million deal, so once again, Callaspo looks like he'll be the de facto starter at third base. In terms of production, he doesn't deserve it. He managed to reach double-digit home runs for the third time in his career last year, but his lack of doubles and triples kept his slugging percentage in the .360 range and his OPS below .700. He also offers nothing in the way of stolen bases. Because he'll get at-bats, Callaspo is a viable AL-only option entering 2013, but he should be about your last choice at third base.

Year	AB	R	Н	HR	RBI	SB	BA	Roto Rank
2013 (proj)	430	53	117	9	50	3	0.272	347
2012	457	55	115	10	53	4	0.252	277
2011	475	54	137	6	46	8	0.288	222

#### Matt Carpenter, STL

Nobody expected much from Matt Carpenter when he made the Cardinals out of spring training last year. Overshadowed by Matt Adams and Zack Cox in the minor-league system, he wasn't as much a building block for the future as a 26year-old who had nowhere else to go. But beginning the first week of the season, when he filled in for an injured Lance Berkman, Carpenter showed the Cardinals he had a bat worth keeping him in the lineup. And they found creative ways to get it there, letting him spell an injury-prone David Freese or fill in for a banged-up Carlos Beltran from time to time. They even gave him a couple starts at second base and liked his performance there enough to give him an extended look at the position this spring. Of course, top prospect Kolten Wong will eventually claim second base, but among the candidates currently deemed major league-ready, Carpenter certainly offers the most offensively. With a good on-base percentage and doubles and triples pop, he would have genuine mixedleague appeal if he won a starting job. It's too much of a long shot for you to target him outside of NL-only formats, though.

Year	AB	R	Н	HR	RBI	SB	BA	Roto Rank
2013 (proj)	440	67	122	12	72	2	0.277	297
2012	296	44	87	6	46	1	0.294	309
2011	15	0	1	0	0	0	0.067	1339



3B

3B

3R

1B/2B/3B/OF

#### Jamey Carroll, MIN

When the Twins signed Jamey Carroll to a two-year, \$6.75 million deal prior to last season, it seemed a little loopy. Why would a small-market club pay a slaphitting, 38-year-old reserve infielder that much money? Hey, they had to fill that gaping hole at shortstop somehow. Needless to say, it didn't turn out so well. Carroll walked enough to keep the Twins coming back to him when all their other middle infield options faltered, but he was more of a stopgap than a solution no matter where they stuck him. As the Twins stand now, he figures to fill the same role in 2013, which is of course amazing news for Fantasy owners. The ones who like sarcasm, anyway. If you reach the end of an AL-only draft and still haven't filled your middle infield spot, Carroll will at least give you some at-bats. That's about the extent of his value, though.

Year	AB	R	Н	HR	RBI	SB	BA	Roto Rank
2013 (proj)	480	68	138	1	42	8	0.287	329
2012	470	65	126	1	40	9	0.268	279
2011	452	52	131	0	17	10	0.290	338

#### Eric Chavez, ARI

3B

3B

2B/3B/SS

Eric Chavez had a career resurgence in 2012 with the Yankees, hitting .281 (his highest average since 2003) with 16 home runs (his most since 2006) in 278 atbats. The six-time Gold Glove winner showed he could still play at the major league level and parlayed his performance into a contract with the Diamondbacks, who have the not-untouchable Chris Johnson projected as their starter. Chavez is constantly derailed by injuries, but he managed to stay somewhat healthy in 2012 and could carry that momentum over to 300 at-bats in 2013. He's worth a reserve pick in NL-only formats.

Year	AB	R	Н	HR	RBI	SB	BA	Roto Rank
2013 (proj)	183	21	48	6	24	0	0.262	637
2012	278	36	78	16	37	0	0.281	316
2011	160	16	42	2	26	0	0.263	594

#### Lonnie Chisenhall, CLE

Lonnie Chisenhall is projected as the starting third baseman for Cleveland in 2013, after hitting .268 with five home runs and six doubles for the team in 2012 -- a season cut short by almost two months in the minors at the beginning of the season and a fractured forearm in late June. Before the injury, Chisenhall was delivering on some of his potential, hitting .278 with three home runs and two steals in 19 starts (he faded at the end after his return). A former top prospect (he was ranked 25th overall by *Baseball America* before the 2011 season), Chisenhall had little else to prove in the minors, having twice hit 17 or more home runs and carrying a .275 average in over 1,500 at-bats. The job seems to be Chisenhall's to lose, but if he struggles early, there's always a chance -- albeit a minor one -- that new acquisitions Mike Aviles or Mark Reynolds nudge their way into some third base starts. Still, Chisenhall has been solid in his limited MLB time and could emerge as a sleeper bench pick in deeper (16-team) mixed leagues. He has value in AL-only formats as a late-round pick to fill a corner infield spot.

Year	AB	R	Н	HR	RBI	SB	BA	Roto Rank
2013 (proj)	480	65	134	19	68	4	0.279	289
2012	142	16	38	5	16	2	0.268	602
2011	212	27	54	7	22	1	0.255	495

#### Pedro Ciriaco, BOS

3B/SS

Pedro Ciriaco had a breakout campaign in 2012, hitting .293 with 16 steals in 259 at-bats during Boston's disaster of a season. Normally, seeing a 26-year-old produce these numbers would have him ascending the 2013 charts, especially if he's in a group of relatively shallow shortstops. But Boston went out and signed Stephen Drew to a one-year deal, and Jose Iglesias will likely be brought in if (when?) Drew misses his annual chunk of time with injury. This leaves Ciriaco as an odd man out of sorts, although John Farrell has floated the idea of trying him out in center as an alternative. For now, Ciriaco's 2012 efforts look to be for naught, but if he manages to find some playing time this season, he could offer a little bit of value in speed and average categories. For now, though, he is waiver wire fodder in all but the deepest AL-only leagues.

	Year	AB	R	Н	HR	RBI	SB	BA	Roto Rank
)	2013 (proj)	160	19	44	1	13	10	0.275	619
	2012	259	33	76	2	19	16	0.293	346
	2011	33	4	10	0	6	2	0.303	810

#### Luis Cruz, LAD

Given all the big contracts the Dodgers have added to the payroll in the last six months or so, you might be surprised to learn that Luis Cruz is still their projected starter at third base heading into 2013. Sure, he put together a decent batting average last year, including a .331 mark over his final 48 games, but because he doesn't fit the high-profile image the Dodgers are trying to build, he can't afford any sort of letup this season. He's already lacking the power of a prototypical third baseman. Cruz's bat would profile better at, say, shortstop or second base, but the Dodgers already moved him off shortstop in favor of Hanley Ramirez last July, which says something about his defense. In a loaded lineup, Cruz should make an adequate contribution in NL-only leagues, but his lack of upside could bring his time as a starter to an end whenever the Dodgers feel the itch to make a move. You wouldn't want to invest too heavily in him in any format.

Year	AB	R	Н	HR	RBI	SB	BA	Roto Rank
2013 (proj)	410	40	113	8	46	1	0.276	411
2012	283	26	84	6	40	2	0.297	375

#### **Daniel Descalso**, STL

2B/3B/SS

**3B/SS** 

Two years into his big-league career, Daniel Descalso has become sort of the designated stand-in around the Cardinals' infield. In 2011, he was primarily the starter at third base when David Freese was sidelined with the latest of his injuries. In 2012, he was primarily the starter at second base just because the Cardinals didn't have anyone better. Come 2013, he might not have a place to stand anymore. True, heading into the year, Descalso is once again the favorite to start at second base, but with displaced on-base machine Matt Carpenter feverishly working to learn the position and top prospect Kolten Wong knocking on the door to the majors, Descalso is on the verge of a benching. Frankly, you wouldn't have it any other way in Fantasy. He provides almost nothing offensively and, at age 26, has nearly maxed out his potential. If late in an NL-only draft, you're desperate for someone who'll give you at-bats right out of the gate, Descalso is a reasonable choice, but don't expect those at-bats to last all year.

Year	AB	R	Н	HR	RBI	SB	BA	Roto Rank
2013 (proj)	330	37	83	3	30	4	0.252	536
2012	374	41	85	4	26	6	0.227	484
2011	326	35	86	1	28	2	0.264	477

#### Greg Dobbs, MIA

1B/3B/OF

Aside from Hanley Ramirez's half-season at the hot corner, the Marlins have had problems finding a regular third baseman over the last two years, but Greg Dobbs has received 114 starts at the position over that span. The Marlins signed Placido Polanco this offseason, so starts will probably be harder to come by for Dobbs in 2013. Even as a starter, Dobbs has limited appeal for Fantasy, as he has lost some of the home run thump he showed when he was with the Phillies. Dobbs still has gap power, so he can produce a decent batting average, but that's about all that Fantasy owners can count on. Only consider drafting Dobbs in deeper NL-only leagues.

Year	AB	R	Н	HR	RBI	SB	BA	Roto Rank
2013 (proj)	298	26	79	6	34	2	0.265	528
2012	319	26	91	5	39	4	0.285	381
2011	411	38	113	8	49	0	0.275	334



#### Matt Dominguez, HOU

Matt Dominguez was the No. 12 overall pick of the Marlins in 2007 but after disappointing in his time with the club, he was traded to the Astros last July. The move appeared to spark Dominguez as he batted .298 in 45 games at Triple-A Oklahoma City and saw some decent playing time in the majors down the stretch. In 31 games for Houston, he hit .284 with five home runs and 16 RBI. The 23-year-old still has plenty of time to turn around his Fantasy value and will compete for the starting job at third base during the spring. The former top prospect has the defensive skills to make a difference in the majors so it will be up to new manager Bo Porter, who also used to coach with the Marlins, to get Dominguez hitting on a consistent basis. Hitting in Minute Maid Park will also help so target Dominguez in AL-only formats on Draft Day as long as he starts for the Astros in 2013.

Year	AB	R	Н	HR	RBI	SB	BA	Roto Rank
2013 (proj)	430	41	109	11	39	0	0.253	443
2012	109	14	31	5	16	0	0.284	619
2011	45	2	11	0	2	0	0.244	1009

#### Josh Donaldson, OAK

3B

**3B** 

3B

Josh Donaldson started the 2012 season as the Athletics' starting third baseman, but given the way his tenure started out, it looked as if he had blown his one and only chance at becoming a regular. After hitting .094 in his first nine starts, Donaldson earned a trip back to Triple-A Sacramento. He would gain some sporadic playing time with the A's in midseason, but when starting third baseman Brandon Inge went on the disabled list with a dislocated shoulder in August, Donaldson got a second chance. He capitalized on the opportunity, hitting .290 with eight home runs and 26 RBI from August 14 forward. Because Donaldson's 2012 stats are watered down by his poor start, he could be highly underrated in drafts next spring. He has already shown he can hit for power, and if he can bring the strong plate discipline he showed in the minors to the majors, Donaldson could be a sleeper in standard mixed leagues.

Year	AB	R	Н	HR	RBI	SB	BA	Roto Rank
2013 (proj)	470	62	116	16	64	7	0.247	310
2012	274	34	66	9	33	4	0.241	414
2011	0	0	0	0	0	0	0.000	1074

#### Juan Francisco, ATL

Juan Francisco, who the Reds dealt to the Braves last spring mainly because they couldn't find a roster spot for him, hardly set the world afire in his first extended look as a major-leaguer last year. In fact, his numbers were so uninspiring that by mid-June, the Braves had abandoned their plan to make him the preferred platoon option for an aging Chipper Jones. But now, Jones is retired, and though conventional wisdom suggests newly acquired Chris Johnson will replace him at third base, Francisco's performance in the Dominican winter league suggests he deserves a second look. This offseason, the Braves had him lose weight and cut down on the extra movement in his swing, hoping to make better use of the power potential that allowed him to hit nine home runs in 192 at-bats even with so little contact last year. As encouraged as they are by the results, Francisco is in the mix to start in 2013, at least against right-handers. The possibility makes him a fine sleeper in NL-only leagues.

Year	AB	R	н	HR	RBI	SB	BA	Roto Rank
2013 (proj)	340	40	82	13	57	2	0.241	388
2012	192	17	45	9	32	1	0.234	522
2011	93	10	24	3	15	1	0.258	692

#### Todd Frazier, CIN

1B/3B

Todd Frazier is going to enter 2013 with eligibility at both first and third base. And he'll be a viable candidate at both after putting up a .273 average with 19 home runs and 26 doubles in just 422 at-bats last season. Frazier benefited from timely injuries to Scott Rolen and Joey Votto in 2012, allowing him to show off his talents, which would have otherwise been buried on the bench. Heading into 2013, Frazier is penciled in as the starting third baseman, but he also played seven games in the outfield last year, so there exist some scenarios -mostly among Reds fans -- where Frazier starts in place of free agent Ryan Ludwick. Either way, outfield eligibility will only increase his value. Frazier should



be a mid-to-late round selection in most drafts, able to help in average and power categories in 2013.

Year	AB	R	Н	HR	RBI	SB	BA	Roto Rank
2013 (proj)	500	63	126	24	82	5	0.252	283
2012	422	55	115	19	67	3	0.273	177
2011	112	17	26	6	15	1	0.232	617

#### **David Freese**, STL

3B

1B/3B/SS

David Freese came into 2012 with plenty of hype as the defending World Series MVP, and you could argue he delivered on that hype, doubling his previous career high with 20 home runs. But his percentages weren't all that different from his first three years in the majors. He just happened to stay on the field this time, avoiding the freak injuries that limited him to no more than 333 at-bats prior to last year. Because of all that missed time, Freese is probably older than you think. He'll turn 30 within the first month of the 2013 season, so chances are he doesn't have much untapped potential. What you saw from him last year is about the best you can expect from him going forward. So how good is it? Well, it's good enough to make him startable in all Fantasy leagues. High batting average, decent pop -- nothing wrong with that. Of course, Freese still can't hold a candle to Adrian Beltre or Chase Headley or any of the other high-end options at a position that's back to being pretty deep. His power has its limits and he doesn't walk much. Plus, you still have to guard against some injury risk. For mixed-league owners, Freese is more of a middle-round fallback option than a player to target.

Year	AB	R	Н	HR	RBI	SB	BA	Roto Rank
2013 (proj)	505	70	151	23	85	2	0.299	155
2012	501	70	147	20	79	3	0.293	105
2011	333	41	99	10	55	1	0.297	257

#### Alex Gonzalez, MIL

Alex Gonzalez has been inconsistent in recent years, but he started off the 2012 season as if it was going to be one of his better years. One month in from opening day, Gonzalez had a .259/.326/.457 slash line that would have put him on pace for one of his best seasons, but a torn ACL in his right knee put him out of commission for the rest of the year. For awhile, the Brewers got by with journeymen at shortstop, but they acquired prospect Jean Segura from the Angels in late July, and he was given a starting role within days of arriving. Gonzalez, now a free agent, could return to the Brewers, but if he did, he would likely be Segura's backup. Should he sign on as some team's starting shortstop, he showed early last season that he still has some pop in his bat. He has not been one to hit for average or produce runs consistently, so at best, Gonzalez is an option for owners in league-specific formats.

Year	AB	R	Н	HR	RBI	SB	BA	Roto Rank
2013 (proj)	210	23	50	7	26	1	0.238	629
2012	81	8	21	4	15	1	0.259	690
2011	564	59	136	15	56	2	0.241	263

# Play FREE Fantasy Baseball

#### Jedd Gyorko, SD

On the basis of numbers alone, Jedd Gyorko deserved a shot in the majors last year. The Padres didn't give it to him mostly because they didn't know how he fit in at the time. Chase Headley was breaking out with MVP-like numbers, making him suddenly part of the long-term picture as well. Logan Forsythe was emerging at second base, making Gyorko's transition there something that didn't need to be rushed. So at Triple-A Tucson he sat, except when the time came to bat. Then, he hit -- and oh, did he it. If anything, his 2012 numbers were brought down by his time at Double-A San Antonio. Of course, that's probably the biggest reason to doubt his top-prospect status. As impressive as his minorleague track record is, his best numbers came in the two leagues most skewed toward hitters, the California League and the Pacific Coast League. In two stints in between, his OPS dropped below .800. Even with the fences coming in at PETCO Park, his power stroke is no certainty to translate. Still, he's a wellrounded enough hitter to make an impact in Fantasy, particularly if he moves to second base. Right now, that's the most-likely scenario. The Padres would be willing to move Forsythe to shortstop if Gyorko proves he's ready this spring. Because of that, the 24-year-old has sleeper appeal even in standard mixed leagues.

Year	AB	R	Н	HR	RBI	SB	BA	Roto Rank
2013 (proj)	500	64	137	21	61	1	0.274	294

#### Jerry Hairston, LAD

2B/3B/OF

3R

Jerry Hairston filled the role of utility player admirably last year, starting at three different positions (four if you count DH) for the Dodgers. That said, he was more of an able body than a trend setter when in the lineup. At age 36, he doesn't run much anymore, and he was never the power hitter his brother is. If Luis Cruz falters at third base and Hairston ends up being the one to replace him, the journeyman will be worth owning in NL-only leagues just for the at-bats. Understand that the majority of those at-bats will be hollow, though.

Year	AB	R	Н	HR	RBI	SB	BA	Roto Rank
2013 (proj)	335	38	87	6	36	4	0.260	457
2012	238	19	65	4	26	1	0.273	543
2011	337	43	91	5	31	3	0.270	392

#### Chase Headley, SD

Most breakthroughs happen so early in a player's career that you never have reason to question whether or not they will happen. But others take time. Some, in fact, take so long that you're pretty sure they'll never happen, until they do. Which brings us to Headley, the sweet-swinging switch-hitter who, with his four homers during an injury-plagued 2011, appeared to have leveled off as a marginally productive third baseman with favorable road splits. The first half of 2012 looked like more of the same. But something clicked for Headley on Aug. 1 at Cincinnati -- a hitter's park, oddly enough. From that point forward, he hit 19 home runs with a .318 batting average and 1.020 OPS in 220 at-bats. His performance was basically on par with Miguel Cabrera during that stretch, and he earned MVP consideration as a result. So now what? Is Headley elite? Can he do it again? No one can say for sure. But with the fences coming in at PETCO Park, making it not so PETCO Park anymore, we'll basically get to see the road version of Headley every time out. The last two months last year were probably a sneak peak of that. Though you may opt for the more proven Ryan Zimmerman or David Wright on Draft Day, Headley deserves to go off the board in that same class.

Year	AB	R	н	HR	RBI	SB	BA	Roto Rank
2013 (proj)	530	75	147	21	84	13	0.277	64
2012	604	95	173	31	115	17	0.286	7
2011	381	43	110	4	44	13	0.289	250

#### **Orlando Hudson, CHW**

Orlando Hudson is far removed from the days of 12 home runs and a .270 average. and with his decreased at-bats as he settles into utility roles (he's eligible at second and third base this season), Hudson may be removed from the days of 12 steals, as well. But here's a fun fact: in just 260 at-bats, Hudson, 35, managed to finish 11th in baseball in triples, with eight. Unfortunately, those triples carried a .204 average with them, and just six steals. Hudson may have some value in very deep points leagues, but his days of mixed league -- or even



Year	AB	R	Н	HR	RBI	SB	BA	Roto Rank
2013 (proj)	190	26	46	2	18	6	0.242	652
2012	260	21	53	3	28	6	0.204	617
2011	398	54	98	7	43	19	0.246	227

#### Maicer Izturis, TOR

2B/3B/SS

1B/3B

1B/2B/3B/DH

It's not like anyone had been counting down the years until Maicer Izturis hit the free agent market. He wasn't Josh Hamilton or anything. He had spent the last eight seasons spelling one player or another around the Angels infield, serving as the requisite safety valve as they broke in youngsters like Howard Kendrick and Erick Aybar. Nothing special. But at least one team saw something special in him. The Blue Jays not only inked Izturis to a three-year, \$10 million deal, but they anointed him their starting second baseman -- and stood by it even after landing Emilio Bonifacio in a blockbuster trade with the Marlins. Now, Izturis is no Bonifacio. He isn't going to steal 40 or 50 bases. His 17 steals in 19 opportunities last year were an outlier compared to the rest of his career. In fact, you might have a hard time identifying just what Izturis brings to the table offensively. It's not that he's bad -- it's just that he doesn't excel at anything. He's the ideal utility infielder, basically. Maybe the Blue Jays will soon recognize his offensive shortcomings, or maybe he'll play such good defense that they won't care. Either way, he remains just an AL-only option with his new team.

Year	AB	R	Н	HR	RBI	SB	BA	Roto Rank
2013 (proj)	317	38	83	3	28	11	0.262	445
2012	289	35	74	2	20	17	0.256	379
2011	449	51	124	5	38	9	0.276	273

#### Chris Johnson, ATL

Chris Johnson played 44 games with the Diamondbacks after a July trade and immediately began hammering the ball. His power streak eventually died down, but he finished his 147 at-bat stint with Arizona sporting a .286 average with seven home runs and 35 RBI. After being included in the January deal that sent Justin Upton to Atlanta, Johnson currently projects as the starting third baseman for the Braves -- the heir apparent to Chipper Jones -- and, while he isn't the most exciting player in Fantasy, he does have the ability to hit for a nice average (around .270). Given regular at-bats, Johnson could also hit 15-18 home runs. Consider him the poor man's Todd Frazier or Will Middlebrooks. Decent average, decent power, but not enough in either category to have much value outside of NL-only leagues.

Year	AB	R	Н	HR	RBI	SB	BA	Roto Rank
2013 (proj)	300	33	82	10	42	3	0.273	419
2012	488	48	137	15	76	5	0.281	171
2011	378	32	95	7	42	2	0.251	419

#### Jeff Keppinger, CHW

Jeff Keppinger makes contact. That skill, along with some defensive versatility, landed him a three-year, \$12 million contract with the White Sox and the inside track on the starting third base job. Because Keppinger rarely strikes out, he can be of use to owners looking for help in the batting average category. However, he is not a sure-fire .300 hitter since he has little power. Only once has Keppinger exceeded 30 doubles, and last season's nine home runs with the Rays were a career high. Even though he will be eligible at second base -- an offense-poor position -- in standard formats for 2013, Keppinger just doesn't offer enough offense to be worth drafting in most mixed leagues. He suffered a broken fibula tripping on a flight of stairs this offseason, but he is expected to be ready for spring training. Barring a setback, his potential for a high batting average gives him value in AL-only leagues, especially in Rotisserie formats.

Year	AB	R	Н	HR	RBI	SB	BA	Roto Rank
2013 (proj)	500	69	147	13	55	0	0.294	302
2012	385	46	125	9	40	1	0.325	244
2011	379	39	105	6	35	0	0.277	396



2B/3B

#### Brett Lawrie, TOR

Brett Lawrie impressed during a 43-game stint in the majors in 2011 and was the starter at third base from Day 1 for the Blue Jays in 2012. He batted .291 with a .425 slugging percent, eight homers, 33 RBI and 11 stolen bases in the first half but was not the same after suffering an oblique injury in August. Lawrie spent some time on the disabled list and returned in early September to hit .237 with a .361 slugging percentage in his final 25 games. While it was not as impressive as his callup one year earlier, Lawrie showed owners a lot to like in his first full season in the majors and has a ton of potential at age 22. He should continue to progress in 2013 and with the offseason moves Toronto made, will be batting in a potent lineup. Lawrie is not yet at elite status but based on his potential, target him in the early middle rounds on Draft Day.

Year	AB	R	Н	HR	RBI	SB	BA	Roto Rank
2013 (proj)	570	70	160	19	71	15	0.281	168
2012	494	73	135	11	48	13	0.273	162
2011	150	26	44	9	25	7	0.293	391

#### Evan Longoria, TB

#### 3B/DH

3**B** 

3B

Evan Longoria's 2012 season was a letdown for the owners who drafted him, simply because he missed more than half the year with a hamstring injury. When he did appear in the Rays' lineup, though, the former American League Rookie of the Year did what he does best, which is to hit for power and get on base. Longoria's 17 home runs in 74 games would have put him on pace for his third 30-plus homer season, had he played close to a full season. The only aspect of his performance that could be a concern was his 14 doubles, which was well below his normal pace. It was actually the second straight year of declining doubles production, but in 2011, Longoria struggled to get hits in general, batting just .244. That low average was the product of hitting more popups and fewer line drives, but he reversed those trends in 2012. Longoria would be a candidate for a major rebound in any event, not only because of the prospect of playing a full year, but also the likelihood of more doubles. Better yet, he is just entering his prime years, so he could easily take a step forward in all regards. A year ago, he was a legitimate first-rounder, and there is certainly no reason to pass on him that early this year.

Year	AB	R	Н	HR	RBI	SB	BA	Roto Rank
2013 (proj)	560	91	161	31	108	5	0.287	33
2012	273	39	79	17	55	2	0.289	236
2011	483	78	118	31	99	3	0.244	67

#### Manny Machado, BAL

The Orioles sure were anxious to get Manny Machado to the majors. The third overall pick in the 2010 draft had just turned 20 and was hitting only .266 with a .789 OPS at Double-A Bowie when he got the call in early August. And it wasn't just for a cup of coffee, but to be the everyday third baseman -- a position he had played only twice in the minors -- on a team in the thick of its first playoff push in 15 years. Yowzah. So naturally, he homered twice in his second day on the job and never looked back. Considering all that was thrown at him, Machado's performance over the final third of the season was admirable. He collected 18 extra-base hits, including seven homers, in only 191 at-bats, which gives you some idea what he has in store power-wise as he approaches his mid-20s. For the present, though, he has some shortcomings that might prevent him from making a significant Fantasy contribution. His lack of plate discipline -he had a .294 on-base percentage despite a respectable .262 batting average -leaves him open to exploitation and vulnerable to slumps, and he's no longer eligible at shortstop, at least while J.J. Hardy is standing. Given his upside, Machado is obviously a must-have in AL-only and long-term keeper leagues, but in seasonal mixed leagues, he's borderline.

Year	AB	R	Н	HR	RBI	SB	BA	Roto Rank
2013 (proj) 2012					70 26		0.245 0.262	296 480

#### Will Middlebrooks, BOS

Will Middlebrooks wasn't supposed to arrive this early. But the 24 year-old, pressed into duty thanks to a Kevin Youkilis injury, came up and mashed the ball in 2012, forcing the Red Sox to trade Boston hero Youkilis to the White Sox. And then, because nothing could go right for the 2012 Red Sox, Middlebrooks came



up lame in August after 75 games and missed the rest of the season. But the flashes of greatness were there in his 267 at-bat stint -- he hit .288 with 15 home runs. He had 14 doubles. He stole four bases. The sky could be the limit for Middlebrooks in 2013 -- he has nice power and has hit for average in the minors -- and he'll likely be a solid mid-to-late round pick in most drafts.

Year	AB	R	Н	HR	RBI	SB	BA	Roto Rank
2013 (proj)	520	70	142	27	96	8	0.273	118
2012	267	34	77	15	54	4	0.288	250

#### Mike Moustakas, KC

Mike Moustakas' sophomore season was a mixed bag that might leave some Fantasy owners unsure how to approach him in 2013. On the one hand, he showed his power stroke -- which came and went as he worked his way up the minor-league ladder -- would indeed translate to the majors, resulting in 20 home runs. On the other hand, his .296 on-base percentage wasn't something that would keep him employed in the majors for long. Now, at age 24, he's obviously still learning, and the Royals have expressed nothing but optimism about his performance last year. But the bottom line is it wasn't good enough for mixed-league use. No matter where you draft Moustakas in Fantasy, he'll have to take a step forward to justify his draft spot. Even if you know the upside is there for him, you don't know when he'll tap into it. He could explode with 30 homers this year or deliver more of the same. In certain circumstances, the potential reward outweighs the risk, but third base is a deep enough position, with players like Pablo Sandoval, David Freese and Brett Lawrie rounding out the top 12, that you wouldn't want to reach for Moustakas in standard mixed leagues. He'll likely be a middle-to-late-round pick in those formats.

Year	AB	R	Н	HR	RBI	SB	BA	Roto Rank
2013 (proj)	590	77	153	26	82	6	0.259	201
2012	563	69	136	20	73	5	0.242	166
2011	338	26	89	5	30	2	0.263	469

#### Chris Nelson, NYY

2B/3B

**3B** 

Chris Nelson was the Rockies' primary third baseman at the start of last season and at the end, but it was a tumultuous ride in between. He had separate disabled list stints for a wrist injury and an irregular heartbeat, and he also spent time filling in as the regular second baseman, while Marco Scutaro subbed for an injured Troy Tulowitzki. The opportunities allowed Nelson to accumulate a career-high 377 plate appearances, and he made good use of them, hitting .301 on the season. With only nine home runs, Nelson didn't offer much power, though, and a .377 BABIP helped to keep his average high, even though he struck out 84 times in 345 at-bats. Nelson will have a chance to open as the Rockies' starting third baseman again this year, but Jordan Pacheco and Ryan Wheeler will provide competition. Even if Nelson earns regular playing time, owners should expect a lower batting average but not necessarily more power. Despite last season's success, Nelson can go undrafted outside of NL-only leagues.

Year	AB	R	н	HR	RBI	SB	BA	Roto Rank
2013 (proj)	370	48	105	8	46	4	0.284	360
2012	345	45	104	9	53	2	0.301	247
2011	180	20	45	4	16	3	0.250	583

3B

#### Jordan Pacheco, COL

Jordan Pacheco probably doesn't have an everyday position to play in the Rockies' lineup this season, but that may not stand in his way of getting regular at-bats. He did start a team-high 80 games at third base a year ago, but Pacheco could be spread around the diamond even more this season. He could see ample time at catcher, giving Wilin Rosario more rest, and he could also fill in for Todd Helton at first base if he continues to miss time due to injury. Owners shouldn't expect many homers from Pacheco, but as a contact hitter with legitimate gap power, he could exceed a .300 batting average for a second straight season. That alone could give Pacheco some mixed league value if he becomes catcher-eligible, but that's not a given, so don't look to target him outside of NL-only leagues on Draft Day.

Year	AB	R	Н	HR	RBI	SB	BA	Roto Rank
2013 (proj)	380	45	107	4	46	5	0.282	386
2012	475	51	147	5	54	7	0.309	199
2011	84	5	24	2	14	0	0.286	735

#### Trevor Plouffe, MIN

Trevor Plouffe. His name spawned quite a few puns during his torrid June, when he hit 11 home runs. He was on fire. He was in the pudding. He was the magic dragon. He was ... something that couldn't be handled by Tom Cruise while questioning Jack Nicholson on the courtroom floor. He was Plouffe, and he was mighty ... for that one little month, anyway. Unfortunately, about three months came after that, and those three months turned him back into waiver fodder. They didn't lose him his starting job at third base, which means he'll have a chance to taunt Fantasy owners with his streaky power again. Of course, now that he's no longer eligible at shortstop, fewer will be tempted to add him. He can hit home runs -- his minor-league track record tells us that much -- but apparently they'll come in fits and spurts. And with a poor walk rate, he won't have much to offer in between. Plouffe is sort of like J.J. Hardy, only he plays a deeper position, so unless you're one of the last two or three people to fill your third base spot in an AL-only league, you should probably just avoid him in Fantasy. Hey, the Plouffe hurts.

Year	AB	R	Н	HR	RBI	SB	BA	Roto Rank
2013 (proj)	535	74	135	27	72	2	0.252	256
2012	422	56	99	24	55	1	0.235	226
2011	286	47	68	8	31	3	0.238	401

#### Placido Polanco, MIA

Dogged by back, wrist, finger and knee problems in 2012, Placido Polanco produced a disastrous line for his Fantasy owners, hitting just .257 (his lowest average since 1998), with two home runs, 19 RBI and no steals (a career first) in 303 at-bats. The 37-year-old eventually lost his job to Kevin Frandsen and was cut loose by the Phillies after the season, ending up with the decimated Marlins and a starting job at third base. Polanco doesn't supply enough power or speed to be embraced by the masses in Fantasy, and he lost middle infield eligibility in 2010, so he only qualifies at third base (unless the wide-open Marlins throw him at second base for a spell). Polanco can supply average to a team in need, but his days of being a mixed-league contributor are gone. Polanco is a late-round bench addition in NL-only formats.

Year	AB	R	Н	HR	RBI	SB	BA	Roto Rank
2013 (proj)	560	71	159	4	53	1	0.284	324
2012	303	28	78	2	19	0	0.257	606
2011	469	46	130	5	50	3	0.277	299

#### Martin Prado, ARI

2B/3B/OF

That's more like it, right? After slumping to a .260 batting average during a 2011 season in which he battled a staph infection, Prado got back to the .300 mark in 2012. And though his main contributions in Fantasy were doubles and runs scored, he emerged as a viable steals threat as well, swiping 17 bases. His modest across-the-board totals made him a reliable mixed-league option even when his eligibility was limited to third base and the outfield, but his value soared later in the year when he got the five games necessary to gain eligibility at shortstop and second base. Of course, he's not eligible at either position anymore, and now that he's with the Diamondbacks, having come over from Atlanta in the Justin Upton trade, he'll most likely play third base exclusively.



Because Prado won't provide more than 10-15 home runs or stolen bases in a given year, he doesn't have the upside to rate among the elite players at third base or the outfield, but seeing as he's hit .300 or better four of the last five season, he's as safe as you'll find among that next tier.

Year	AB	R	Н	HR	RBI	SB	BA	Roto Rank
2013 (proj)	625	85	189	12	65	12	0.302	166
2012	617	81	186	10	70	17	0.301	76
2011	551	66	143	13	57	4	0.260	195

#### Aramis Ramirez, MIL

1B/3B

**3B** 

3R

In most seasons, you can pencil Aramis Ramirez in for an average close to .300 and roughly 25 home runs. His 2012 campaign was no exception, as Ramirez hit an even .300 with 27 homers, but he gave points league owners an unexpected bonus by hitting a National League-leading 50 doubles. The extrabase explosion helped Ramirez to post his highest RBI (105) and runs (92) totals since 2008. Now that the former Cub and Pirate is returning for his second season with the Brewers, owners have to wonder if he can put up similar numbers again in 2013. Given that Ramirez's doubles production was unprecedented for him, at age 34, owners should probably expect at least a slight dropoff. Still, Ramirez has been consistent enough over the years to merit a pick in the latter part of the early rounds, as he still ranks among the top 10 third basemen.

Year	AB	R	Н	HR	RBI	SB	BA	Roto Rank
2013 (proj)	555	85	162	28	100	4	0.292	76
2012	570	92	171	27	105	9	0.300	14
2011	565	80	173	26	93	1	0.306	47

#### Hanley Ramirez, LAD

3B/SS

**3B** 

An incredible five-year run in Miami came to an unceremonious end midway through 2012, when the Marlins shipped Hanley Ramirez to the Dodgers. At the time, Ramirez was hitting only .246, making his personality flaws a bit harder to overlook, especially coming on the heels of an injury-plagued 2011 in which he hit only .243. Unfortunately, he didn't reverse course with the Dodgers, finishing well short of the .300 mark he used to achieve so easily. A couple positives did come from Ramirez's move to Los Angeles, though. It allowed him to play shortstop again, meaning he retains eligibility at the weakest position in Fantasy. It also put him in a star-studded lineup, giving opposing pitchers no choice but to pitch to him. Still, given the recent downward trend and the lingering questions about his work ethic, Ramirez probably isn't going to get back to get to being the best player in Fantasy. A 20-20 shortstop is hard enough to find that he may still go off the board as early as Round 2 or 3, but at this stage of his career, he's probably closer to dropping behind Ben Zobrist that leapfrogging Troy Tulowitzki and Jose Reyes at the position.

Year	AB	R	Н	HR	RBI	SB	BA	Roto Rank
2013 (proj)	450	57	115	17	64	14	0.256	72
2012	604	79	155	24	92	21	0.257	43
2011	338	55	82	10	45	20	0.243	191

#### Mark Reynolds, CLE

1B/3B/DH

Mark Reynolds lowered the bar with his performance in 2012. In previous years, you could at least trust him to deliver 30-35 homers. He may have taken a winding path there, hitting 12 in the span of two weeks after hitting one in the span of two months, and he may have piled up a record number of strikeouts along the way. But, in the end, the home runs would be there. Last year, though, he had only 23 to go along with his typically low batting average and high number of strikeouts. True, 15 came in August and September, which suggests he simply needed more time to get on the winding path last year, perhaps because he missed nearly three weeks in May with an oblique injury. But the bottom line is if you can't trust him deliver 30-35 homers over the course of a season, he's not worth much in Fantasy. This year, Reynolds gets a fresh start in Cleveland, where he'll be under even more pressure to deliver. Likewise, he'll be under more pressure to deliver in Fantasy as exclusively a first baseman. If you more plate, he's a viable corner infielder, but his skill set gives him the potential to do more harm than good for your Fantasy team.

Year	AB	R	Н	HR	RBI	SB	BA	Roto Rank
2013 (proj)	515	82	111	31	84	3	0.216	254
2012	457	65	101	23	69	1	0.221	207
2011	534	84	118	37	86	6	0.221	73

#### Ryan Roberts, TB

Late-blooming Ryan Roberts didn't get an extended opportunity to play regularly until 2011, at the age of 30, but in that season, he showed that the decent power numbers he put up in the minors were no fluke. The 19 homers that Roberts hit in the '11 season helped him to be among the top 10 second basemen and third basemen in Fantasy. However, in 2012, Roberts' power dissipated, and by July, the Diamondbacks were ready to try other options (namely, Ryan Wheeler and Chris Johnson) at third base. Getting dealt to the Rays a week before the trade deadline, he settled in as Tampa Bay's second baseman. In his 60 games with the Rays, he did experience a power resurgence, though he batted .214. With the signing of free agent second baseman Kelly Johnson, Roberts appears to be out of a starting job for 2013, though he could see ample playing time against left-handed starting pitchers. That part-time role, however, should relegate Roberts to AL-only leagues.

Year	AB	R	н	HR	RBI	SB	BA	Roto Rank
2013 (proj)	329	48	79	11	42	9	0.240	376
2012	439	51	103	12	52	10	0.235	265
2011	482	86	120	19	65	18	0.249	90

#### Alex Rodriguez, NYY

3B/DH

2B/3B

There are two ways to look at Alex Rodriguez's 2012 season. The optimist would point out that he hit 18 home runs and stole 13 bases over just 122 games. Given the chance to average that out over a full 162-game season, he put up solid numbers for a third baseman. The pessimist, however, would argue that the luster has worn off of A-Rod. He's averaged just 124 games played over the last four seasons, so there's no point in imagining a world where he plays 162. And with his hip surgery knocking him out until June, that dreaming will have to wait until 2014. Still, when A-Rod returns, Fantasy owners will still have some unknowns to deal with. For instance, while we could have relied on Rodriguez to flirt with a .300 average in the past, we now have three straight seasons of .273ish averages as the norm. While Rodriguez has hit 30 home runs as recently as 2010, he has averaged just 17 over the last two seasons. Turning 38 this year, it might just be that Alex Rodriguez has gotten old. And staring down a half of a season, at best, it's fully logical to expect a .270 average, five steals and 10 home runs. Rodriguez has, sadly, become a lateround pick in most Fantasy formats.

Year	AB	R	Н	HR	RBI	SB	BA	Roto Rank
2013 (proj)	315	48	82	13	45	5	0.260	354
2012	463	74	126	18	57	13	0.272	120
2011	373	67	103	16	62	4	0.276	146

#### Sean Rodriguez, TB

1B/2B/3B/OF/SS

Sean Rodriguez began the 2012 season as the Rays' starting shortstop, but after batting .190 with one home run in April, his season took a slow but steady nosedive. Rodriguez was needed to fill in at third base for the injured Evan

Longoria, but his playing time there eventually got sparse, and in the mean time, Elliot Johnson had settled in as the everyday shortstop. The Rays demoted Rodriguez to Triple-A Durham in August, and less than a week after his demotion, Rodriguez punched a locker and fractured his hand. The 27-year-old is unlikely to get an opportunity to start again in 2013, but his versatility gives him a good chance to win a bench role. Rodriguez may have been a power hitter in the minors, but offensively, he has been a disappointment in five major league seasons, so he is little more than a low-end option for AL-only leagues.

Year	AB	R	Н	HR	RBI	SB	BA	Roto Rank
2013 (proj)	339	45	78	8	36	10	0.230	427
2012	301	36	64	6	32	5	0.213	479
2011	373	45	83	8	36	11	0.223	362

#### Pablo Sandoval, SF

As he is about to enter his sixth season in the major leagues, Pablo Sandoval isn't getting any easier to get a bead on. In 2009 and 2011, the Panda wowed Fantasy owners with 20-plus homers and batting averages well in excess of .300. But in the seasons immediately following those two campaigns, his numbers trailed off decisively. He has also hurt owners in each of the last two seasons with time missed due to injuries, and in 2012 a broken hamate bone and a strained hamstring contributed to him sitting out 54 games. The one thing we can expect from Sandoval is a low strikeout rate, so even when he struggles to hit for power he can be counted on for at least a decent batting average. That's not enough to make Sandoval an elite third baseman, but the potential for

Year	AB	R	Н	HR	RBI	SB	BA	Roto Rank
2013 (proj)	520	65	159	24	82	1	0.306	147
2012	396	59	112	12	63	1	0.283	200
2011	426	55	134	23	70	2	0.315	108

extra-base power does make him a top 10 option at the position.

#### Kyle Seager, SEA

Kyle Seager had a decent callup in 2011 but added some bulk last offseason and ended up becoming the starting third baseman out of spring training for Seattle. He also became a reliable run producer as he finished with 86 RBI -- 44 of those coming with two outs -- which was tied for third in the majors. After batting just .243 in the first half, Seager got stronger after the All-Star break and ended up with a .259 average, 20 home runs and a .423 slugging percentage. The 25-year-old is versatile enough to play all over the infield but should man the hot corner for the Mariners again in 2013. He should benefit from the fences at Safeco Field being moved in during the offseason. Seager still has some decent upside in Fantasy, so target him in the later rounds of mixed leagues on Draft Day. He's reliable at a surprisingly deep position.

Year	AB	R	Н	HR	RBI	SB	BA	Roto Rank
2013 (proj)	555	64	150	20	76	12	0.270	232
2012	594	62	154	20	86	13	0.259	109
2011	182	22	47	3	13	3	0.258	585

#### Scott Sizemore, OAK

3B

Scott Sizemore was primed to be the Athletics' starting third baseman last year, but a torn ACL put him on the shelf for the entire season. Josh Donaldson eventually settled in as Sizemore's replacement, and he performed well enough that he is likely to reprise the role. That leaves Sizemore to compete with Jemile Weeks and Grant Green for the starting job at second base. In parts of two seasons as a major leaguer, Sizemore has shown decent power, particularly for a middle infielder, but he has logged a .239 batting average in 158 career games. Sizemore has the potential to strike out at a lower rate and get more hits on balls in play, so not only could he provide 15-plus homers with regular playing time, but he could hit .280 or higher. Because none of these achievements are close to sure things, Sizemore is only relevant in AL-only leagues on Draft Day.

Year	AB	R	Н	HR	RBI	SB	BA	Roto Rank
2013 (proj)	340	46	82	10	46	4	0.241	410
2012	0	0	0	0	0	0	0.000	1079
2011	368	50	90	11	56	5	0.245	266



3B

3R

#### lan Stewart, CHC

Ian Stewart was traded from the Rockies to the Cubs before the 2012 campaign and earned the opening day nod at third base for Chicago. He was not able to get much going at the plate, however, as he batted just .201 with five home runs and 17 RBI before wrist surgery ended his season in mid-June. The Cubs resigned Stewart to a one-year deal in the offseason and he is expected to complete for the starting job again. He will have to beat out Luis Valbuena and youngster Josh Vitters but at age 27, the potential is still there to have the breakout campaign owners have been waiting for. Stewart has the potential to hit 20-plus homers and drive in runs but based on his .224 average over the last three seasons, plan on leaving him for the deepest of NL-only formats on Draft Day.

Year	AB	R	Н	HR	RBI	SB	BA	Roto Rank
2013 (proj)	360	30	83	14	42	2	0.231	475
2012	179	16	36	5	17	0	0.201	742
2011	122	14	19	0	6	3	0.156	938

#### Danny Valencia, BAL

3B

3**B** 

1B/3B

Danny Valencia's career has taken a bit of a hard left turn. After seeing over 860 at-bats in 2010 and 2011, hitting .269 with 22 home runs and 112 RBI -- and finishing third in Rookie of the Year voting in 2010 -- Valencia played in just 44 major league games last year, hitting .188 between the Twins and the Red Sox. In late November, Baltimore purchased Valencia from Boston, and it looks like he could get some chances for playing time, despite a disastrous stint in limited time last year -- .199 average and three home runs. If he gets 300 at-bats, which is a possibility, given Baltimore's unsettled situation at DH and Valencia's 14 games there in the minors last year, an owner could see some power and possible average from the 28-year-old. He's a pretty big gamble, but Valencia could be decent bench depth in deep AL-only leagues.

Year	AB	R	н	HR	RBI	SB	BA	Roto Rank
2013 (proj)	339	36	86	8	44	1	0.254	456
2012	154	14	29	3	21	0	0.188	777
2011	564	63	139	15	72	2	0.246	193

#### Ryan Wheeler, COL

Ryan Wheeler had a somewhat inauspicious debut in 2012, arriving in the majors in July and hitting .239 with one home run over 50 games. The 24-yearold was traded to Colorado in the offseason and while his prospects of playing time remain low, he is in a great environment for Fantasy value if things break the right way (for instance, an injury to Chris Nelson). Wheeler has three straight seasons of double-digit home runs in the minors and a .313 batting average over four seasons. He could be dangerous if he cracks the Colorado lineup, but for now he's only worth drafting in reserve rounds of keeper leagues.

Year	AB	R	н	HR	RBI	SB	BA	Roto Rank
2013 (proj)	160	24	46	5	27	1	0.287	561
2012	109	11	26	1	10	1	0.239	805

#### Ty Wigginton, STL

If there is such a thing as certainty in baseball, it is this: Ty Wigginton will get 300 at-bats. The Cardinals are his eighth team over a 12-year career, and Wigginton -- who enters almost every season labeled as a utility player who will see some at-bats here and there -- has gotten 300 at-bats every year but two. He has a decent .263 career average, has averaged more than 20 doubles a season since 2007 and hasn't dipped into single digits in home runs since 2005. The Cardinals have enough moving parts and injury risks to give would-be Wigginton owners hope that he will contribute in Fantasy. Eligible at first and third base in 2013, Wigginton makes for a decent late-round pick as a spare corner infielder in NL-only drafts.

Year	AB	R	Н	HR	RBI	SB	BA	Roto Rank
2013 (proj)	432	52	105	16	55	3	0.243	341
2012	315	40	74	11	43	1	0.235	377
2011	401	52	97	15	47	8	0.242	251

#### David Wright, NYM

The Mets locked up their cornerstone third baseman David Wright with an eightyear, \$138 million deal during the offseason after he had a serious bounce-back campaign in 2012. He batted .351 with 11 home runs and 59 RBI in the first half to earn his sixth career trip to the All-Star game. While his numbers fell off a bit in the second half, Wright ended up hitting .306 with 21 homers, 93 RBI and 15 stolen bases. He also slugged .492 while getting on base at a .391 clip, which was 10 points higher than his career mark. The 30-year-old holds Mets records for hits and RBI and could be in for an even better season in 2013 with the fences being moved in at Citi Field. Wright has proven time and again to be an elite option in Fantasy and should be one of the first third basemen off the board on Draft Day.

Year	AB	R	Н	HR	RBI	SB	BA	Roto Rank
2013 (proj)	585	88	177	23	98	12	0.303	40
2012	581	91	178	21	93	15	0.306	20
2011	389	60	99	14	61	13	0.254	155

#### Kevin Youkilis, NYY

Kevin Youkilis had a nightmare of a season between Boston and the Chicago White Sox in 2012, hitting a career-low .235 with just 15 doubles and 60 RBI in 122 games. His .745 OPS and .336 OBP were also the lowest of his career. Youkilis was pushed out of his third base job in Boston, traded to Chicago and never dug himself out of a season-long rut, complicated by nagging injuries to his knee, toe, rib and back. It was the second straight season Youkilis saw injuries accompanied with a dip in production. But he will be motivated in 2013, playing for his one-time rival, the Yankees, and hitting in a comfortable stadium with power bats behind him. From 2008 to 2010, Youkilis batted .300 or above. He's hit as many as 29 home runs in a season and has twice gone over 40 doubles. The skill is there, but Youkilis, turning 34 this season, hasn't played 125 games since 2009 and has never played 150 games in any season during his career. A high-risk, high-reward play, Youkilis -- who is eligible at both first base and third base this season -- could see his average rise back to the .300 level and is a good bet for at least 23-25 home runs. He makes for a nice middle round selection in most formats.

Year	AB	R	Н	HR	RBI	SB	BA	Roto Rank
2013 (proj)	460	84	119	22	81	0	0.259	236
2012	438	72	103	19	60	0	0.235	210
2011	431	68	111	17	80	3	0.258	131

#### Michael Young, PHI

1B/3B/DH

Michael Young, the jack-of-all trades for the Rangers the last few years, will be eligible at first and third base going into 2013, despite playing nearly every infield position in 2012. And Young's move to Philly -- from one hitter's park to another -- will likely have little impact on his power numbers. Young will play third for Philadelphia and will likely stay there unless injury hits one of the allstars at the other infield positions. While Young, 36, isn't the flashy, home-run hitting corner infielder that is the norm now in Fantasy, he does have a career .301 average, doesn't strike out a ton and points league participants can expect about 35 doubles from him every year. It's safe to consider 2012 a slump, although as he advances in age, there is some decline mixed in, as well (just not enough to justify that 2012 drop-off). One interesting misconception with Young is that he steals a lot of bases -- he hasn't hit double digits in steals since 2008 and his career high is 13. That lack of steals makes him less valuable in Rotisserie formats, although his yearly tendency to pick up middle infield eligibility does give him a tiny boost in value over similarly skilled counterparts. He should be off the board in the later rounds of mixed leagues, and will be a solid, cheap NL-only play in 2013.

Year	AB	R	Н	HR	RBI	SB	BA	Roto Rank
2013 (proj)	600	85	176	10	72	2	0.293	253
2012	611	79	169	8	67	2	0.277	174
2011	631	88	213	11	106	6	0.338	28

# 3B Davi



#### 3B

1B/3B

#### Ryan Zimmerman, WAS

At the end of June last season, it appeared the Ryan Zimmerman Fantasy owners had coveted every spring was gone for good. He limped into July with a .234/.297/.345 slash line that looked like it belonged to Brent Morel or Daniel Descalso rather than that of a two-time Silver Slugger winner. However, Zimmerman had been playing through a shoulder injury. A series of cortisone shots helped him rebound in the second half in a big way. From July 1 on, Zimmerman put up a .319/.384/.580 line powered by 20 home runs and 23 doubles. This offseason, Zimmerman underwent shoulder surgery, so with improved health owners have reason to expect something more like his second-half performance. Granted, Zimmerman has missed 98 games over the last three seasons, so he may have some durability issues. But then again, most of the top Fantasy third basemen not named Miguel Cabrera or Evan Longoria come with question marks. While he should come off the board well after Cabrera and Longoria do, Zimmerman is still worth an early round pick.

**3B** 

Year	AB	R	Н	HR	RBI	SB	BA	Roto Rank
2013 (proj)	565	93	162	27	100	3	0.287	77
2012	578	93	163	25	95	5	0.282	39
2011	395	52	114	12	49	3	0.289	217



# <u>Shortstop</u>

#### Robert Andino, SEA

The Orioles didn't intend to make Robert Andino an everyday player in 2012, but with Brian Roberts again confined to the DL for virtually the entire season, that's what he became. Of course, starting at second base didn't make him a starting second baseman. Instead, it just made him a liability. After experimenting with other options at the position late last season, the Orioles decided to remove Andino from the equation this offseason, shipping him to the Mariners for Trayvon Robinson. In Seattle, Andino will compete for the starting shortstop job with another light-hitting, sure-handed middle infielder in Brendan Ryan, but you shouldn't necessarily be rooting for him to win it. Now that he's in a lesser lineup and a worse hitting environment, Andino is clearly just a last resort in Fantasy.

Year	AB	R	Н	HR	RBI	SB	BA	Roto Rank
2013 (proj)	301	37	73	5	23	6	0.243	543
2012	384	41	81	7	28	5	0.211	500
2011	457	63	120	5	36	13	0.263	249

#### Elvis Andrus, TEX

Despite losing some power and steals from 2011, last season should be considered a good one for Elvis Andrus, who made gains in doubles (27 in 2011, 31 in 2012) and batting average (.279 in 2011 to .286 in 2012). It wasn't the offensive explosion that many had hoped for after improving on his 2010 numbers the previous season, but Andrus is still just 24 and still has to hit his production peak. One minor concern was his increase in strikeouts, upping them from 74 to 96, but Andrus did make a nice leap in OPS, going from .708 to .727, which may be more indicative of the direction in which he's heading. A skilled player who is two days younger than the actor who played Ron Weasley in the *Harry Potter* films, Andrus could flirt with top-five-shortstop status in 2013 and should be taken in the early rounds of most drafts.

Year	AB	R	Н	HR	RBI	SB	BA	Roto Rank
2013 (proj)	630	88	184	5	65	26	0.292	68
2012	629	85	180	3	62	21	0.286	108
2011	587	96	164	5	60	37	0.279	48

#### Mike Aviles, CLE

Mike Aviles had an interesting offseason, being traded to the Blue Jays in exchange for Boston's new manager, then being sent to the Indians two weeks later. Aviles had a solid season for Boston in 2012, with 13 home runs and 14 steals in 512 at-bats. And while he doesn't project as a starter for Cleveland right now, his ability to play essentially any position makes him valuable in a number of scenarios – if Lonnie Chisenhall fails at third, if Asdrubal Cabrera is injured at shortstop, if Yan Gomes doesn't work out at first, if the team doesn't sign a DH. He heads into 2013 with shortstop eligibility, giving his value a little boost at a shallow position. Aviles won't have mixed league value unless the team names him the starter at one position, but AL-only players should scoop him up in late rounds, or for a \$1 bid, as he could get 400 at-bats and can be plugged into a tough position.

Year	AB	R	Н	HR	RBI	SB	BA	Roto Rank
2013 (proj)	250	20	61	5	29	6	0.244	581
2012	512	57	128	13	60	14	0.250	190
2011	286	31	73	7	39	14	0.255	321

#### Erick Aybar, LAA

Chances are most Fantasy owners don't remember Erick Aybar's 2012 as fondly as his 2011, but he finished last year on such a high note that the two ended up being not so different. The disparity in OPS was only three thousandths of a point. True, the drop from 30 steals to 20 was significant, but Aybar at least partially made up for it by raising his batting average to .290, fourth among full-time shortstops. So why don't you remember it? Well, it happened at a point when so many Fantasy owners had already fallen out of the race. Returning from a fractured foot in early August, Aybar hit .347 with four homers, 13 steals and an .868 OPS the rest of the way. Naturally, you shouldn't project those numbers over a full season, but the course correction -- most notably the stolen bases -- should give you some assurance that Aybar's 2011 was legit. The shortstop position has become deep enough with players like Starlin Castro, Asdrubal Cabrera and Ian Desmond emerging over the last couple years that Aybar doesn't belong in the top 10, but his projected production isn't so far off



#### 2B/SS

SS

**3B/SS** 

from that trio. If nothing else, he's probably one of the biggest bargains at the position, especially if your league is shallow enough that you can snag him with a late-round pick.

Year	AB	R	Н	HR	RBI	SB	BA	Roto Rank
2013 (proj)	545	70	157	9	52	24	0.288	121
2012	517	67	150	8	45	20	0.290	146
2011	556	71	155	10	59	30	0.279	79

#### Clint Barmes, PIT

Clint Barmes provided the Pirates with some stability at shortstop in his first season in Pittsburgh but continued to underwhelm as a Fantasy option. He batted just .229 with eight homers and 45 RBI in 144 games. His .321 slugging percentage was nearly 70 points below his career mark and he got on base at a lowly .272 clip. The Pirates have Chase d'Arnaud waiting in the wings but with Barmes signed through 2013, it looks like he will retain his starting job. Owners would be wise to leave the 33-year-old for NL-only formats on Draft Day, however, as his best offensive days appear to be behind him.

Year	AB	R	Н	HR	RBI	SB	BA	Roto Rank
2013 (proj)	470	45	111	11	47	0	0.236	446
2012	455	34	104	8	45	0	0.229	469
2011	446	47	109	12	39	3	0.244	344

#### Willie Bloomquist, ARI

Willie Bloomquist will enter 2013 with shortstop eligibility, but no real clear path to playing time with the Diamondbacks. While he picked up at-bats in place of an injured Stephen Drew in the past, he also brought with him a lot of speed. But in 2012, Bloomquist stole just seven bases -- and was caught stealing 10 times -- in 80 games. This was down from 20 steals in 2011 over 97 games. While his average jumped to a career-high .302 (not counting a 12-game stint in 2002 when he hit .455), Bloomquist looks like he'll get about 250-300 at-bats in 2013. And with his steals totals dropping, the 35-year-old is best left for the waiver wires of NL-only formats.

Year	AB	R	Н	HR	RBI	SB	BA	Roto Rank
2013 (proj)	287	41	81	2	22	12	0.282	432
2012	324	47	98	0	23	7	0.302	347
2011	350	44	93	4	26	20	0.266	282

#### Asdrubal Cabrera, CLE

Even before wrist problems destroyed the final month of 2012 for him, Asdrubal Cabrera was not the same player he was in 2011. His power and speed numbers were down and it left owners wondering if 2011 was the mirage, or if it truly was a leap forward in his year-25 season. The answer may lie somewhere between the two. Cabrera's strikeouts were slightly down, while his walks went up in 2012. However, he went from 25 home runs to 19 and from 17 steals to nine. A 19 home-run, nine steal season -- especially in just 143 games -- is not bad by any means. Cabrera should return to at least his 2012 numbers and don't be surprised if he threatens 20-20 levels again. He's young, he improved his doubles numbers and new manager Terry Francona is not afraid to cut his players loose on the basepaths. Expect Cabrera to be taken in the early middle rounds of most drafts.

Year	AB	R	н	HR	RBI	SB	BA	Roto Rank
2013 (proj)	590	75	162	20	78	10	0.275	93
2012	555	70	150	16	68	9	0.270	137
2011	604	87	165	25	92	17	0.273	34

SS

SS

SS

SS

#### Everth Cabrera, SD

Can you guess who led the NL in stolen bases in 2012? It wasn't Jose Reves, whose nine-figure free agent contract couldn't get him past the 40 mark. It wasn't Michael Bourn, who actually had a down year as far as that goes. It wasn't even Emilio Bonifacio, though it probably would have been if he hadn't lost so much time to injury. Believe it or not, it was Everth Cabrera, who didn't even arrive in the majors until May 17, meaning if he had been around for the other 23.5 percent of the season, he likely would have had somewhere in the neighborhood of 54 stolen bases. Have your attention yet? Here's the problem: He didn't do anything else especially well, hitting only .246, and with top prospect Jedd Gyorko expected to audition at second base this spring, the Padres have too many middle infielders to go around. One of Cabrera, Gyorko and Logan Forsythe figures to be the odd man out, and given the chances Cabrera has gotten already, a league-leading number of stolen bases might not be enough to save him. The good news is he doesn't necessarily need full-time at-bats to contribute in the steals category. As long as you understand he might end up being a one-trick pony, feel free to target Cabrera in the late rounds of Rotisserie drafts.

Year	AB	R	н	HR	RBI	SB	BA	Roto Rank
2013 (proj)	435	53	109	3	28	48	0.251	223
2012	398	49	98	2	24	44	0.246	186
2011	8	1	1	0	0	2	0.125	981

#### Jamey Carroll, MIN

#### 2B/3B/SS

SS

When the Twins signed Jamey Carroll to a two-year, \$6.75 million deal prior to last season, it seemed a little loopy. Why would a small-market club pay a slaphitting, 38-year-old reserve infielder that much money? Hey, they had to fill that gaping hole at shortstop somehow. Needless to say, it didn't turn out so well. Carroll walked enough to keep the Twins coming back to him when all their other middle infield options faltered, but he was more of a stopgap than a solution no matter where they stuck him. As the Twins stand now, he figures to fill the same role in 2013, which is of course amazing news for Fantasy owners. The ones who like sarcasm, anyway. If you reach the end of an AL-only draft and still haven't filled your middle infield spot, Carroll will at least give you some at-bats. That's about the extent of his value, though.

Year	AB	R	н	HR	RBI	SB	BA	Roto Rank
2013 (proj)	480	68	138	1	42	8	0.287	329
2012	470	65	126	1	40	9	0.268	279
2011	452	52	131	0	17	10	0.290	338

#### Starlin Castro, CHC

After leading the National League in hits in 2011, Starlin Castro took a bit of a step back in 2012, but still continued to progress as a solid option in Fantasy. He batted .291 with seven home runs, 43 RBI and 16 stolen bases in the first half en route to earning his second straight trip to the All-Star game. His numbers would fall off a bit in the second half but he still ended up hitting .283 while posting career highs with 14 homers, 78 RBI and 25 stolen bases. He also slugged .430 while playing in all 162 games. Castro's mental lapses have caused management in Chicago to sit him at times in his career, but there is no denying his offensive ability. At age 22, the sky is the limit for how good Castro can be, so plan on grabbing him before the middle rounds on Draft Day as an elite shortstop in Fantasy.

Year	AB	R	н	HR	RBI	SB	BA	Roto Rank
2013 (proj)	640	76	196	15	80	27	0.306	24
2012	646	78	183	14	78	25	0.283	47
2011	674	91	207	10	66	22	0.307	46

#### Pedro Ciriaco, BOS

3B/SS

SS

Pedro Ciriaco had a breakout campaign in 2012, hitting .293 with 16 steals in 259 at-bats during Boston's disaster of a season. Normally, seeing a 26-year-old produce these numbers would have him ascending the 2013 charts, especially if he's in a group of relatively shallow shortstops. But Boston went out and signed Stephen Drew to a one-year deal, and Jose Iglesias will likely be brought in if (when?) Drew misses his annual chunk of time with injury. This leaves Ciriaco as an odd man out of sorts, although John Farrell has floated the idea of trying him out in center as an alternative. For now, Ciriaco's 2012 efforts look to be for



naught, but if he manages to find some playing time this season, he could offer a little bit of value in speed and average categories. For now, though, he is waiver wire fodder in all but the deepest AL-only leagues.

Year	AB	R	Н	HR	RBI	SB	BA	Roto Rank
2013 (proj)	160	19	44	1	13	10	0.275	619
2012	259	33	76	2	19	16	0.293	346
2011	33	4	10	0	6	2	0.303	810

#### Zack Cozart, CIN

After a somewhat hot start (.252 average and nine home runs in the first half) Zack Cozart -- despite five August home runs -- finished an uneven rookie season with a .246 average, 15 home runs and four steals over 138 games. Nothing in Cozart's line is especially shocking, based on what he's shown in the minors, and that's actually a bit of a problem when trying to assign value to him for 2013. Cozart had stolen as many as 30 bases in the minors, hit as many as 17 home runs and batted as high as .310. But he's also had seasons with far less impressive production, as well. There's no doubt he's capable of a .280 average, 18 home runs and 20 steals, but you can't expect those numbers going into 2013. Instead, maybe expect a slightly better average, more steals and keep the power right where it is. Add it all up and you have a bench player in most mixed leagues who will likely be taken in the late rounds of drafts in deeper formats.

Year	AB	R	Н	HR	RBI	SB	BA	Roto Rank
2013 (proj)	570	77	143	18	40	6	0.251	314
2012	561	72	138	15	35	4	0.246	259
2011	37	6	12	2	3	0	0.324	804

#### Brandon Crawford, SF

After getting a taste of regular play in 2011, Brandon Crawford was entrusted with the Giants' starting shortstop job last season. He did pretty much what most observers expected; he hit .248 with little power and played a mean defensive game. Crawford's prowess in the field may not seem relevant for Fantasy, but if nothing else, it does ensure him steady playing time. Given his lack of offense, that's really all that makes Crawford worth noting on draft day in NL-only leagues. Even in those deep formats, owners are better off targeting a more productive shortstop, but he's worth rostering as insurance for your starter. There are worse bench options to have, since as a 26-year-old, Crawford isn't too old to take an unanticipated step forward.

Year	AB	R	н	HR	RBI	SB	BA	Roto Rank
2013 (proj)	460	47	108	6	47	2	0.235	466
2012	435	44	108	4	45	1	0.248	407
2011	196	22	40	3	21	1	0.204	678

#### Luis Cruz, LAD

#### 3B/SS

Given all the big contracts the Dodgers have added to the payroll in the last six months or so, you might be surprised to learn that Luis Cruz is still their projected starter at third base heading into 2013. Sure, he put together a decent batting average last year, including a .331 mark over his final 48 games, but because he doesn't fit the high-profile image the Dodgers are trying to build, he can't afford any sort of letup this season. He's already lacking the power of a prototypical third baseman. Cruz's bat would profile better at, say, shortstop or second base, but the Dodgers already moved him off shortstop in favor of Hanley Ramirez last July, which says something about his defense. In a loaded lineup, Cruz should make an adequate contribution in NL-only leagues, but his lack of upside could bring his time as a starter to an end whenever the Dodgers feel the itch to make a move. You wouldn't want to invest too heavily in him in any format.

Year	AB	R	Н	HR	RBI	SB	BA	Roto Rank
2013 (proj)	410	40	113	8	46	1	0.276	411
2012	283	26	84	6	40	2	0.297	375

SS

SS

#### Daniel Descalso, STL

#### 2B/3B/SS

SS

2**B**/SS

Two years into his big-league career, Daniel Descalso has become sort of the designated stand-in around the Cardinals' infield. In 2011, he was primarily the starter at third base when David Freese was sidelined with the latest of his injuries. In 2012, he was primarily the starter at second base just because the Cardinals didn't have anyone better. Come 2013, he might not have a place to stand anymore. True, heading into the year, Descalso is once again the favorite to start at second base, but with displaced on-base machine Matt Carpenter feverishly working to learn the position and top prospect Kolten Wong knocking on the door to the majors, Descalso is on the verge of a benching. Frankly, you wouldn't have it any other way in Fantasy. He provides almost nothing offensively and, at age 26, has nearly maxed out his potential. If late in an NL-only draft, you're desperate for someone who'll give you at-bats right out of the gate, Descalso is a reasonable choice, but don't expect those at-bats to last all year.

Year	AB	R	н	HR	RBI	SB	BA	Roto Rank
2013 (proj)	330	37	83	3	30	4	0.252	536
2012	374	41	85	4	26	6	0.227	484
2011	326	35	86	1	28	2	0.264	477

#### lan Desmond, WAS

After a couple of seasons with the Nationals that failed to produce many home runs, the version of Ian Desmond that emerged out of Double-A as a potential speed and power threat appeared to be long gone. That version of Desmond reappeared in 2012 -- and with a vengeance. The 27-year-old shortstop sent 25 balls out of the park and swiped 21 bases and he did it in just 130 games with the Nationals. An oblique injury robbed Desmond of close to a month of the schedule, yet he still managed to rank third among all shortstops in standard Rotisserie scoring. His breakout might seem like a fluke to some, but the steals have been there all along and the power was in evidence when he hit 18 home runs over 135 games at Double-A Harrisburg between 2008 and 2009. Desmond isn't the safest bet among shortstops, but he is still worth taking among the first six players at the position.

Year	AB	R	Н	HR	RBI	SB	BA	Roto Rank
2013 (proj)	590	81	163	22	81	26	0.276	34
2012	513	72	150	25	73	21	0.292	38
2011	584	65	148	8	49	25	0.253	149

#### Brian Dozier, MIN

The Twins, feeling the need to make a declaration of some sort after big free agent signing Jamey Carroll flamed out, declared Brian Dozier their starting shortstop in early May last year. He had some measure of upside and was at least something different from the same cast of nobodies they had been running out there. Unfortunately, he wasn't any better. Though his minor-league track record suggested he would at least make consistent contact and get on base -- which is exactly what Jamey Carroll was supposed to do -- he instead struck out every fifth at-bat and hit .234. So the Twins turned to Pedro Florimon in mid-August and never looked back. Florimon, a former Orioles farmhand, is pretty much all glove, so if Dozier shows marked improvement in spring training or at Triple-A Rochester, he could easily reclaim the job. In a best-case scenario, he'll provide double-digit homers and steals, so he's worth a look as a middle infielder in AL-only Rotisserie leagues.

Year	AB	R	Н	HR	RBI	SB	BA	Roto Rank
2013 (proj)	360	34	88	5	34	5	0.244	520
2012	316	33	74	6	33	9	0.234	420

### Stephen Drew, BOS

Most of the 2012 season was a misery for Stephen Drew, but he enters 2013 on something of a high note. Drew missed roughly half the season recovering from ankle surgery that he underwent in July 2011, and when he did return to the Diamondbacks' lineup, he didn't contribute much. He slumped his way to a .193/.290/.311 slash line through August 20, when he got traded to the A's. After starting slowly with Oakland, Drew finished with an upward trend, putting up a .263/.331/.421 line over his final 29 games. This offseason, Drew signed a one-year, \$9.5 million deal with the Red Sox, where he could build on the power resurgence he began during his brief time in Oakland. He will be the opening



day shortstop in Boston, but given last season's extended slump and a careerlong pattern of inconsistency, owners shouldn't reach for Drew prior to the later rounds of standard mixed league drafts.

Year	AB	R	Н	HR	RBI	SB	BA	Roto Rank
2013 (proj)	440	60	117	12	55	3	0.266	325
2012	287	38	64	7	28	1	0.223	497
2011	321	44	81	5	45	4	0.252	359

#### Alcides Escobar, KC

After bringing almost nothing to the table offensively in his first two big-league seasons, Alcides Escobar finally made an impact in Fantasy last year. The key for him was tapping into his speed. Though he still didn't offer much pop or onbase ability, his 35 stolen bases kept him high enough in both the Rotisserie and Head-to-Head rankings that he was pretty much universally owned by season's end. Of course, a career-high .293 batting average no doubt contributed to those stolen bases, and seeing as it was powered by a relatively high BABIP, it's no certainty to last. Still, you can't discount the possibility of a natural progression here. Escobar just turned 26 in the offseason. He's beginning the prime of his career. He's stronger now than when he began, and even if it doesn't translate to more homers, it still probably makes him a better hitter. Any non-power hitter who walks as little as he does has a razor-thin margin for error, though. With Ben Zobrist gaining eligibility at the position and Ian Desmond emerging last year, shortstop has become deep enough that you shouldn't have to reach for Escobar on Draft Day. But if you have a hole to fill at the position and a need for steals in the middle-to-late rounds, he's probably your guy.

Year	AB	R	Н	HR	RBI	SB	BA	Roto Rank
2013 (proj)	600	64	156	4	44	29	0.260	257
2012	605	68	177	5	52	35	0.293	85
2011	548	69	139	4	46	26	0.254	161

#### Yunel Escobar, TB

Yunel Escobar played in a career-high 145 games for the Blue Jays in 2012, but the increased playing time did not have a positive effect on his counting stats. After batting .290 with a .413 slugging percentage in 2011, he hit just .253 a year ago and slugged .344. He also hit nine home runs with 51 RBI. Escobar fell out of favor in Toronto and was traded to the Marlins this offseason in the mega deal that sent Jose Reyes and Josh Johnson north of the boarder. Escobar was slated to play third base for Miami, but he was not in favor of that so the Marlins dealt him up the road to the Rays a month later. The 30-year-old is expected to be the starting shortstop in Tampa Bay on opening day and should benefit from new surroundings. Manager Joe Maddon always seems to get the best out of his players so hopefully Escobar will be able to bounce back in 2013. While he might be worth a look in some deeper mixed leagues on Draft Day, plan on leaving Escobar for AL-only formats.

Year	AB	R	н	HR	RBI	SB	BA	Roto Rank
2013 (proj)	540	69	147	9	54	7	0.272	261
2012	558	58	141	9	51	5	0.253	278
2011	513	77	149	11	48	3	0.290	158

SS

SS

SS

#### Danny Espinosa, WAS

#### 2B/SS

For the second time in his two full major league seasons, Nationals second baseman Danny Espinosa wasn't far off from a 20-20 campaign. In his rookie season, he fell short on the stolen base end, and then last year, Espinosa delivered 20 steals but only 17 home runs. Those two categories went a long way toward making Espinosa a top 12 second baseman in standard Rotisserie and Head-to-Head formats, but there were signs a repeat of that ranking might be in danger. Espinosa has never been an especially choosy hitter, but his plate discipline took a turn for the worse as he swung at more pitches, particularly those outside the strike zone. More strikeouts and less power were by-products of that trend. Because he filled in at shortstop for 34 games last season, Espinosa will have shortstop eligibility in 2013, but with second base being a shallow position, the multi-position eligibility doesn't really add much value. It could be easy for owners to overrate Espinosa due to his positions and 20-20 potential, but if he continues to struggle with pitch recognition his batting average, home runs and stolen bases could all decline. Whether you use him at second base or shortstop, Espinosa is best reserved for the later rounds in standard mixed league drafts.

Year	AB	R	н	HR	RBI	SB	BA	Roto Rank
2013 (proj)	585	77	137	20	64	21	0.234	148
2012	594	82	147	17	56	20	0.247	118
2011	573	72	135	21	66	17	0.236	115

#### Pedro Florimon, MIN

If you think Florimon is one of those colorful little mouse things that your kid used to beg you to buy him, you clearly weren't paying attention to the Twins last August. Pedro Florimon took over as their starting shortstop then and, for whatever reason, won over their coaching staff even though he hit .219 with a .579 OPS. The 26-year-old's minor-league track record hints of more where that came from, so Florimon is about the last player you want on your Fantasy team, whether he's playing every day or not. Chances are a Brian Dozier or Eduardo Escobar will get hot enough at some point to convince the Twins to experiment at the position, so Florimon probably isn't the long-term solution anyway. If you get desperate for a middle infielder in an AL-only league, you can give him a look, but otherwise, stay away.

Year	AB	R	Н	HR	RBI	SB	BA	Roto Rank
2013 (proj)	420	51	97	3	35	6	0.231	487
2012	137	16	30	1	10	3	0.219	750
2011	8	1	1	0	2	0	0.125	1035

#### Alex Gonzalez, MIL

1B/3B/SS

SS

Alex Gonzalez has been inconsistent in recent years, but he started off the 2012 season as if it was going to be one of his better years. One month in from opening day, Gonzalez had a .259/.326/.457 slash line that would have put him on pace for one of his best seasons, but a torn ACL in his right knee put him out of commission for the rest of the year. For awhile, the Brewers got by with journeymen at shortstop, but they acquired prospect Jean Segura from the Angels in late July, and he was given a starting role within days of arriving. Gonzalez, now a free agent, could return to the Brewers, but if he did, he would likely be Segura's backup. Should he sign on as some team's starting shortstop, he showed early last season that he still has some pop in his bat. He has not been one to hit for average or produce runs consistently, so at best, Gonzalez is an option for owners in league-specific formats.

Year	AB	R	Н	HR	RBI	SB	BA	Roto Rank
2013 (proj)	210	23	50	7	26	1	0.238	629
2012	81	8	21	4	15	1	0.259	690
2011	564	59	136	15	56	2	0.241	263

#### Dee Gordon, LAD

Turns out Dee Gordon's .352 batting average in September 2011 wasn't a sign of things to come. The free-swinging sophomore speedster was nowhere near as adept with the bat in 2012, instead piling up outs at the top of the lineup. No wonder the Dodgers were so happy to use Hanley Ramirez at shortstop when they acquired him from the Marlins in late July. Of course, when that trade went down, Gordon was on the DL with a torn ligament in his thumb, but the fact the Dodgers didn't return him to the lineup when he returned from the DL in mid-



September is telling, as is the fact that they've been shopping him this offseason. Clearly, they have reason to wonder if Gordon has stalled in his development. Nobody questions his speed, of course. He somehow managed to steal 32 bases even though he played in only 87 games and reached base at a pathetic .280 clip. But as the saying goes, he can't steal first base. He did compile a .302 batting average during his minor-league career, which offers some reason for hope, but you'd think he'd have a more advanced approach at the plate by age 24. If Gordon lands a starting gig, his upside is high enough that he'll be draftable in all Fantasy formats, but as a reserve, he's just a steals specialist for Rotisserie leagues.

Year	AB	R	Н	HR	RBI	SB	BA	Roto Rank
2013 (proj)	160	20	43	0	10	14	0.269	597
2012	303	38	69	1	17	32	0.228	319
2011	224	34	68	0	11	24	0.304	320

#### Didi Gregorius, ARI

SS

SS

Didi Gregorius had a nice September stint with the Reds in 2012, hitting .300 in 20 at-bats over eight games with two RBI. Gregorius, a 23-year-old shortstop who hails from the Netherlands, is a solid defender who was blocked in Cincinnati but now has a shot at being the starter in Arizona, following a December trade to the Diamondbacks. His .265 average across two levels last year was a step back from his .289, .272 and .298 in the previous three seasons, but he did maintain a .324 OPS by upping his walk rate. He may not explode in 2013, but Gregorius will likely have an impact in NL-only formats if he can wrest the job from Cliff Pennington. As of now, he makes for a decent late flyer.

Year	AB	R	Н	HR	RBI	SB	BA	Roto Rank
2013 (proj)	230	23	59	2	23	1	0.257	692
2012	20	1	6	0	2	0	0.300	995

#### **Billy Hamilton**, CIN

Billy Hamilton didn't spend much time at first base last season. Oh, he got there fine. In fact, his .410 on-base percentage was one of the more underappreciated stats in all the minor leagues. But once he got there, he left there, stealing an obscene 155 bases to set a new minor-league record. His speed has become legendary, complete with stories of him stealing on pitchouts and scoring on pop flies. But unlike other burners throughout history, such as Vince Coleman, Otis Nixon and, more recently, Emilio Bonifacio, he's actually a polished hitter as well. He'll take a walk. He'll split the gap. He'll get the full benefit of his speed instead of just using it to scare defenses (though he'll scare his share of defenses). Even though Hamilton has played only 50 games above Class A, he has grown so much as a hitter that the Reds might award him a job out of spring training. He would play center field, not shortstop -- supposedly to prevent wear and tear -- but because that transition didn't happen until the fall, he'll remain eligible at shortstop for one more glorious year. Even if he doesn't hit right away, Hamilton's speed at that position will make him worth stashing in Fantasy from the outset of 2013.

Year	AB	R	Н	HR	RBI	SB	BA	Roto Rank
2013 (proj)	110	21	29	0	11	25	0.264	471

SS

#### J.J. Hardy, BAL

If J.J. Hardy's 2011 performance seemed too good to be true to you, then his 2012 performance probably has you patting yourself on the back right now. In about 140 more at-bats, he hit eight fewer homers and watched his batting average, on-base percentage and slugging percentage plummet to levels normally reserved for Alex Gonzalez. Which begs the question: Is Hardy the new Gonzalez? He hits more homers than the average shortstop but doesn't get on base, doesn't run and doesn't offer the kind of consistency necessary for Head-to-Head use. So why was 2011 different? Well, for the record, it was only different in June and August, when everything he hit seemed to fly out of the park. Extreme power surges aren't anything new for Hardy -- he homered 14 times during a 33-game span in 2007 and 11 times during a 33-game span in 2008 -- but when he goes a whole season without one, 2012 is what results. Now, if you're short on power numbers late in a Rotisserie draft, you could do worse than Hardy at shortstop, but understand that he's an extreme boom-orbust player. And if he misses a significant period of time with an injury, allowing Manny Machado to slide over to shortstop, he may not get his job back.

Year	AB	R	Н	HR	RBI	SB	BA	Roto Rank
2013 (proj)	610	80	157	23	66	0	0.257	188
2012	663	85	158	22	68	0	0.238	173
2011	527	76	142	30	80	0	0.269	87

#### Josh Harrison, PIT

Josh Harrison served as a super utility man for the Pirates last season, but did not do a whole lot with the bat. He hit just .233 with three homers and 16 RBI while stealing seven bases in 249 at-bats. Harrison batted .272 with a .374 slugging percentage during his call-up in 2011, however, so he could still have some upside. His versatility gives him some low-end appeal in Fantasy but without the offense and playing time to back it up, plan on ignoring the 25-yearold in all but the deepest of NL-only formats in 2013.

Year	AB	R	н	HR	RBI	SB	BA	Roto Rank
2013 (proj)	222	28	56	2	16	6	0.252	633
2012	249	34	58	3	16	7	0.233	527
2011	195	21	53	1	16	4	0.272	566

#### Jose Iglesias, BOS

For a while there, it looked like 2013 would be the year the Red Sox finally committed to prospect Jose Iglesias. Instead, Boston signed Stephen Drew to a one-year deal and Iglesias will have at least another year of seasoning before he takes over in 2014. The 23-year-old is one of the game's top prospects, but has just a .264 minor league average and lacks the eye-popping stolen base and home run numbers to get excited about, at least as Fantasy goes. Eventually, he'll score runs incidentally and should be good for 15-20 steals, but these numbers will likely come in Pawtucket in 2013, at least until injury strikes Drew, which is almost certain to happen at some point. Keeper drafters should take note, but Iglesias isn't worth a roster spot in other formats.

Year	AB	R	Н	HR	RBI	SB	BA	Roto Rank
2013 (proj)	175	21	46	1	12	4	0.263	731
2012	68	5	8	1	2	1	0.118	1338
2011	6	3	2	0	0	0	0.333	984

### Maicer Izturis, TOR

2B/3B/SS

**2B/SS** 

SS

It's not like anyone had been counting down the years until Maicer Izturis hit the free agent market. He wasn't Josh Hamilton or anything. He had spent the last eight seasons spelling one player or another around the Angels infield, serving as the requisite safety valve as they broke in youngsters like Howard Kendrick and Erick Aybar. Nothing special. But at least one team saw something special in him. The Blue Jays not only inked Izturis to a three-year, \$10 million deal, but they anointed him their starting second baseman -- and stood by it even after landing Emilio Bonifacio in a blockbuster trade with the Marlins. Now, Izturis is no Bonifacio. He isn't going to steal 40 or 50 bases. His 17 steals in 19 opportunities last year were an outlier compared to the rest of his career. In fact, you might have a hard time identifying just what Izturis brings to the table offensively. It's not that he's bad -- it's just that he doesn't excel at anything. He's the ideal utility infielder, basically. Maybe the Blue Jays will soon recognize his offensive shortcomings, or maybe he'll play such good defense that they won't

SS care. Either way, he remains just an AL-only option with his new team.

Year	AB	R	Н	HR	RBI	SB	BA	Roto Rank
2013 (proj)	317	38	83	3	28	11	0.262	445
2012	289	35	74	2	20	17	0.256	379
2011	449	51	124	5	38	9	0.276	273

#### Derek Jeter, NYY

Derek Jeter answered all the "washed up" and "age regression" critics in 2012, hitting .316 with 15 home runs and nine steals over 159 games. He led all of baseball in hits. His 32 doubles were his most since 2009 and his 740 plate appearances the most since 2005. But then he broke his ankle in the playoffs and a new wave of concern surfaced. He'll be ready for the start of the season and has a nice history of coming back from injury (in 2003 Jeter hit .324 after separating his shoulder in the season's first game). Jeter won't hit the doubledigit steal mark -- unless he's determined to prove he still has wheels -- but there's no reason to think he can't hit .300 (or at least .290 - outside of his rookie year, he's hit below .290 just once in 18 seasons) with about 30 doubles and maybe 12 home runs. This could always be the year where Jeter, who will be 39 in June, hits the wall and shows his age, but he has proven that even when he's struggling offensively he's able to make the necessary adjustments and start hitting for average again. In 2011, for instance, Jeter was hitting .260 before going on the DL and missing 18 games. He returned on July 4 and hit .331 the rest of the way. Jeter may be aging, but he's doing so gracefully and should at least be given the benefit of the doubt for a decent average and doubles production. He'll likely be off the board in the early rounds.

Year	AB	R	Н	HR	RBI	SB	BA	Roto Rank
2013 (proj)	640	93	185	10	52	8	0.289	139
2012	683	99	216	15	58	9	0.316	48
2011	546	84	162	6	61	16	0.297	95

#### Elliot Johnson, KC

Elliot Johnson offered a nice combination of stolen bases and moderate power as a minor leaguer, but for years, he had just fallen short of making the Rays' roster. After playing 70 games for Tampa Bay in 2011, Johnson played an important role in 2012, appearing in 123 games, including a team-leading 68 starts at shortstop. Johnson did deliver 18 steals, but he hit only .242 with six home runs, and he had struggles defensively. With Yunel Escobar set to be the Rays' everyday shortstop, it's hard to imagine Johnson getting another chance at significant playing time, especially with Sean Rodriguez and Reid Brignac looming as alternatives off the bench. Only because of the potential for steals, Johnson is worth considering in deep AL-only leagues.

Year	AB	R	Н	HR	RBI	SB	BA	Roto Rank
2013 (proj)	228	26	51	5	25	12	0.224	535
2012	297	32	72	6	33	18	0.242	332
2011	160	20	31	4	17	6	0.194	615

### Brent Lillibridge, CHC

1B/2B/OF/SS

Brent Lillibridge played for three teams in 2012, hitting .250 with three home runs and 13 steals in 190 at-bats. While he shouldn't be a draft pick this season, it's worth keeping track of his situation, as Lillibridge has two straight seasons of 10 or more steals despite not cracking 200 at-bats either year. For a single-league team in need of a band-aid because of injury or demotion, Lillibridge is at least a decent source of speed as a short-term plug-in off the waiver wire.

Year	AB	R	Н	HR	RBI	SB	BA	Roto Rank
2013 (proj)	158	27	35	6	18	9	0.222	563
2012	190	25	37	3	10	13	0.195	583
2011	186	38	48	13	29	10	0.258	306



DH/SS

#### Jed Lowrie, OAK

Jed Lowrie was traded from the Red Sox to the Astros last offseason and became the everyday shortstop for Houston. Injuries limited him to just 97 games but he was still able to record career highs with 16 home runs, 42 RBI and 43 runs scored. He also slugged .438 with a .331 on-base percentage. While his .244 average was not impressive, the 28-year-old has some decent pop and should be able to surpass 20 homers with a full season of at-bats. Lowrie was on the move again this offseason as he was traded to the A's as part of a five-player deal. Hiroyuki Nakajima was brought over from Japan to start at shortstop in Oakland so Lowrie will play all over the infield. He should still see regular at-bats and could take over the starting job at one of those positions if he can separate himself. Keep an eye on how things shake out during spring training, but this move likely makes Lowrie more of a target in deeper mixed leagues on Draft Day. Owners should keep in mind that the move to the spacious O.Co Coliseum could cut into his power numbers a bit.

Year	AB	R	Н	HR	RBI	SB	BA	Roto Rank
2013 (proj)	380	51	97	17	46	1	0.255	353
2012	340	43	83	16	42	2	0.244	317
2011	309	40	78	6	36	1	0.252	418

#### John McDonald, PIT

Utility infielder John McDonald wrapped up his fifth straight season with 230 or fewer at-bats in 2012, hitting .249 with six home runs (tying a career-high) and nine doubles. McDonald will enter 2013 with shortstop eligibility, which gives him a little bit of value as a desperation play mid-season when injuries strike your deep NL-only team, but he should be left undrafted in most formats.

Year	AB	R	Н	HR	RBI	SB	BA	Roto Rank
2013 (proj)	192	21	46	5	22	1	0.240	694
2012	197	16	49	6	22	0	0.249	614
2011	227	21	52	2	22	2	0.229	643

#### Hiroyuki Nakajima, OAK

With both Cliff Pennington and Stephen Drew -- the two players who spent the most games at shortstop for Oakland in 2012 -- having departed for other teams this offseason, the Athletics turned to Hiroyuki Nakajima to man the position in 2013. Nakajima is a 30-year-old veteran of Japan's Pacific League, and in 2012, he hit .311 with 13 home runs and 74 RBI for the Seibu Lions. Observers are split on how well Nakajima's offense -- and defense -- will translate to the majors, but he has hit for average and moderate power in his time in Japan. The A's inked him to a two-year deal and are committed to using him as their starting shortstop, so at the very least Nakajima will get at-bats. Since it's uncertain what he will do with those at-bats, it's best to save Nakajima for the later rounds of mixed league drafts.

Year	AB	R	Н	HR	RBI	SB	BA	Roto Rank
2013 (proj)	530	68	144	12	55	6	0.272	259

#### Jayson Nix, NYY

Jayson Nix appeared in 74 games for the Yankees in 2012, hitting a career-high .243, with four home runs and six steals. His value lies in his versatility, as he played second base, short stop, third base and left field. With Kevin Youkilis and Derek Jeter not exactly the pictures of perfect health, it won't be out of the question to see Nix play his way into about 150-200 at-bats, but anything else is probably not possible, as a major injury to any Yankee will likely result in a high-profile move, as opposed to plugging Nix in for a month or more as a starter. A former first-round pick, Nix has no value in Fantasy for 2013.

Year	AB	R	Н	HR	RBI	SB	BA	Roto Rank
2013 (proj)	215	24	46	7	23	4	0.214	653
2012	177	24	43	4	18	6	0.243	539
2011	136	15	23	4	16	4	0.169	711

### Eduardo Nunez, NYY

For a while there, Eduardo Nunez looked like he'd be starting at DH, but then the Yankees went out and signed Travis Hafner late in the offseason. Still, it's not like Hafner will be playing every day. He'll have to make the DH spot



Year	AB	R	Н	HR	RBI	SB	BA	Roto Rank
2013 (proj)	149	21	41	2	16	13	0.275	548
2012	89	14	26	1	11	11	0.292	554
2011	309	38	82	5	30	22	0.265	271

#### **Cliff Pennington, ARI**

SS

SS

SS

**3B/SS** 

2B/SS

SS

When Cliff Pennington was dealt to the Diamondbacks this offseason, the part of the trade that sent Chris Young to Oakland was what drew the most attention. Given that Pennington owns a career .249 batting average with just 24 home runs over 525 games, Fantasy owners would have to look hard to find something to get excited about. Once a stolen base threat, Pennington hasn't nabbed more than 15 bags in either of the last two seasons. However, there is one trend that should give owners some mild optimism. Pennington hit all six of his home runs on the road last season, and in his three years as a full-timer, 15 of his 20 homers have come away from O.co Coliseum. While this won't make him viable in standard mixed leagues, the potential for Pennington to reach double digits in homers and steals -- now that he gets to play his home games at Chase Field -- elevates his value among shortstops in deeper mixed leagues, as well as in NL-only leagues.

Year	AB	R	Н	HR	RBI	SB	BA	Roto Rank
2013 (proj)	440	52	107	7	40	17	0.243	350
2012	418	50	90	6	28	15	0.215	376
2011	515	57	136	8	58	14	0.264	178

### Jhonny Peralta, DET

In Jhonny Peralta's first two full seasons in Detroit, Tigers fans have gotten a taste of the inconsistency that he treated Indians fans to for parts of eight seasons. Fantasy owners once again face a dilemma in sizing up Peralta for draft day: is he the player who hit .299 with 21 homers in 2011 or the guy who lost 60 points on his batting average and hit 13 homers last season? It matters for Fantasy, because when Peralta is at his best, he is a top 12 shortstop, but when he's not, he is barely viable in standard mixed leagues. Since Peralta is just a season removed from being a good source of power, and his contact skills were intact last season, it's not unreasonable to expect a rebound in 2013. Then again, there are more reliable shortstop options available in the middle-to-late rounds in mixed league drafts. There is potential upside in drafting Peralta, but just be aware that you could be stuck with a shortstop whom you will ultimately have to replace through a trade or waiver claim.

Year	AB	R	Н	HR	RBI	SB	BA	Roto Rank
2013 (proj)	540	62	136	14	68	0	0.252	322
2012	531	58	127	13	63	1	0.239	269
2011	525	68	157	21	86	0	0.299	89

SS

#### Alexei Ramirez, CHW

Alexei Ramirez had a season to forget in 2012, as his power and average numbers slipped for the second straight season. He managed to steal 20 bases, but it was hardly a consolation for owners who were looking for 18 home runs and got nine instead. With his average dipping to .265, Ramirez is no longer the precocious "Cuban Missile" of years past -- he's now a 31-year-old veteran who needs to put together a strong 2013 in order to get back into the good graces of Fantasy owners. Step one: take some walks. He had 16 last year, which resulted in a .287 OBP. Step two: get the power back up. Ramirez dipped down to 24 doubles and nine home runs last season. If he can bounce back to 30 and 18, while keeping the 20 steals -- all realistic, but let's be real here, all probably not going to happen -- he can work his way into top 10 shortstop status. More realistic, though? About 14 home runs, 17 steals and a .284 average. He will likely be taken in the middle-to-late rounds of most drafts.

Year	AB	R	Н	HR	RBI	SB	BA	Roto Rank
2013 (proj)	600	71	164	13	68	15	0.273	137
2012	593	59	157	9	73	20	0.265	142
2011	614	81	165	15	70	7	0.269	113

#### Hanley Ramirez, LAD

**3B/SS** 

SS

An incredible five-year run in Miami came to an unceremonious end midway through 2012, when the Marlins shipped Hanley Ramirez to the Dodgers. At the time, Ramirez was hitting only .246, making his personality flaws a bit harder to overlook, especially coming on the heels of an injury-plagued 2011 in which he hit only .243. Unfortunately, he didn't reverse course with the Dodgers, finishing well short of the .300 mark he used to achieve so easily. A couple positives did come from Ramirez's move to Los Angeles, though. It allowed him to play shortstop again, meaning he retains eligibility at the weakest position in Fantasy. It also put him in a star-studded lineup, giving opposing pitchers no choice but to pitch to him. Still, given the recent downward trend and the lingering questions about his work ethic, Ramirez probably isn't going to get back to get to being the best player in Fantasy. A 20-20 shortstop is hard enough to find that he may still go off the board as early as Round 2 or 3, but at this stage of his career, he's probably closer to dropping behind Ben Zobrist that leapfrogging Troy Tulowitzki and Jose Reyes at the position.

Year	AB	R	н	HR	RBI	SB	BA	Roto Rank
2013 (proj)	450	57	115	17	64	14	0.256	72
2012	604	79	155	24	92	21	0.257	43
2011	338	55	82	10	45	20	0.243	191

#### Jose Reyes, TOR

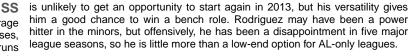
Jose Reyes was the centerpiece of the controversial blockbuster trade between the Blue Jays and Marlins in November, but he had a 2012 season that was also worthy of attention. In his lone season with the Marlins, Reyes notched 40 steals for the first time since 2008. And after posting a disappointing .220 batting average in April he hit .296 the rest of the way. Even though his per-game output was down from the year before, Reyes wound up being the most productive shortstop in Fantasy. With Troy Tulowitzki coming back healthy, Reyes may not repeat the feat, but his combination of excellent contact skills, speed and doubles and triples power will keep him near the top of the shortstop rankings. Moving into a potent Blue Jays lineup won't hurt his value either. Plan on targeting Reyes within the first three rounds in mixed league drafts, as he is likely to be gone by then.

Year	AB	R	Н	HR	RBI	SB	BA	Roto Rank
2013 (proj)	635	98	189	13	61	36	0.298	12
2012	642	86	184	11	57	40	0.287	30
2011	537	101	181	7	44	39	0.337	24

#### Sean Rodriguez, TB

#### 1B/2B/3B/OF/SS

Sean Rodriguez began the 2012 season as the Rays' starting shortstop, but after batting .190 with one home run in April, his season took a slow but steady nosedive. Rodriguez was needed to fill in at third base for the injured Evan Longoria, but his playing time there eventually got sparse, and in the mean time, Elliot Johnson had settled in as the everyday shortstop. The Rays demoted Rodriguez to Triple-A Durham in August, and less than a week after his demotion, Rodriguez punched a locker and fractured his hand. The 27-year-old



Year	AB	R	Н	HR	RBI	SB	BA	Roto Rank
2013 (proj)	339	45	78	8	36	10	0.230	427
2012	301	36	64	6	32	5	0.213	479
2011	373	45	83	8	36	11	0.223	362

#### Jimmy Rollins, PHI

If there is one common thread with the Phillies' offensive superstars (Jimmy Rollins, Chase Utley and Ryan Howard), it is this: we need to throw their batting average out the window, because there's no use in trying to predict if they're going to hit .280 or .250. Look, for instance, at Rollins: a career .270 hitter, his last three seasons have averages of .243, .268 and .250. But you never got Rollins for his average. In 2012, Rollins hit the most home runs (23) since his 2007 MVP campaign. And he continued his streak of stealing 30 bases in every season with 550 or more at-bats. While it's logical to think Rollins may slow down a bit with his speed and power as he enters 2013 at age 34, keep in mind Rollins had to essentially carry the team on his back while Utley (returned on June 27) and Howard (returned on July 6) were rehabbing injuries. From Howard's return forward -- in 75 games -- Rollins hit 15 home runs, scored 54 times and stole 16 bases. With the two big bats back in the mix, Rollins should equalize any age-related drop-off with a better lineup behind him. He will be drafted in the early rounds of most leagues.

Year	AB	R	Н	HR	RBI	SB	BA	Roto Rank
2013 (proj)	600	91	158	20	59	26	0.263	58
2012	632	102	158	23	68	30	0.250	31
2011	567	87	152	16	63	30	0.268	51

### Josh Rutledge, COL

**2B/SS** 

SS

Josh Rutledge's prospect status soared in 2011, when he blistered California League pitching for a .346 batting average. Last season, he proved that his performance was not just the by-product of playing in an extremely hitter-friendly circuit, as he hit .306 with 13 home runs in 87 Texas League games. A groin injury to shortstop Troy Tulowitzki ultimately forced Rutledge to be recalled in mid-July, and he responded by hitting .345 with seven home runs through the end of August. Rutledge's power and ability to make contact waned over the season's final month, raising concerns about whether he can sustain his initial level of production over a full season. With Tulowitzki returning, Rutledge will move over to second base, but with that position being no deeper than shortstop, Rutledge holds significant value, simply because of the potential he has shown. While his late-season swoon and relative inexperience make him a risky pick, he has enough upside to justify a pick in the middle rounds of a standard mixed league draft.

Year	AB	R	Н	HR	RBI	SB	BA	Roto Rank
2013 (proj)	565	78	159	15	69	16	0.281	92
2012	277	37	76	8	37	7	0.274	326

### Ramon Santiago, DET

2B/SS

After three straight seasons with 290 or more plate appearances, Ramon Santiago saw his playing time decline in 2012. In fact, his playing time all but evaporated upon the arrival of Omar Infante, who became the Tigers' regular second baseman after getting traded from the Marlins in July. Infante is back for 2013, so Santiago will likely continue to be a rarely-used utility man. He should rebound from last season's anemic .206 batting average, but given how little playing time he is poised to receive, Santiago will only be a viable option in very deep AL-only leagues.

Year	AB	R	Н	HR	RBI	SB	BA	Roto Rank
2013 (proj)	269	29	66	3	23	1	0.245	671
2012	228	19	47	2	17	1	0.206	792
2011	258	29	67	5	30	0	0.260	482



#### Marco Scutaro, SF

#### Usually when a player joins the Rockies, Fantasy owners salivate at the thought of the extra-base power that comes with the move. Even for a doubles hitter like Marco Scutaro, a schedule full of home games at Coors Field seems sure to generate a windfall. Things didn't work out that way when Scutaro got to Denver. Through late July, he was batting .271 with four home runs and 16 doubles. In a strange twist, it took a trade to pitcher-friendly San Francisco for Scutaro's season to take off. As the Giants' regular second baseman, Scutaro struck out just 14 times in 243 at-bats, hitting .362 with three home runs and 16 doubles -basically the same power output he had in Colorado, but in less than two-third of the at-bats. He will reprise his role as the Giants' second baseman in 2013, as he signed a three-year, \$20 million deal with the team this offseason. Though he is extremely unlikely to replicate his late season performance, which included a .328 postseason batting average, he should be more productive than he was during his Rockies stint. Be careful not to overvalue Scutaro on Draft Day due to his late-season hot streak, but he is still a good option in the late rounds of standard mixed league drafts.

Year	AB	R	Н	HR	RBI	SB	BA	Roto Rank
2013 (proj)	605	89	179	8	68	7	0.296	119
2012	620	87	190	7	74	9	0.306	90
2011	395	59	118	7	54	4	0.299	194

#### Jean Segura, MIL

Just before the July 31 trade deadline, the Angels shipped Jean Segura -- one of their top prospects -- to the Brewers as part of the price for acquiring Zack Greinke. Segura had never played above the Double-A level, but it took the Brewers less than two weeks to install him as their regular shortstop. It didn't go especially well for Segura in Milwaukee, as he hit .264 with seven extra-base hits (no homers) in 163 at-bats. He still has the potential to hit for a higher average, but Segura has already delivered in the stolen base category, swiping seven bags in eight attempts over the season's final two months. He will resume his role as the Brewers' starting shortstop in 2013, but owners shouldn't expect him to show the moderate power and higher batting averages that he displayed in the minors. Though Segura will be a bargain if he develops quickly, it's best not to trust him with a draft pick outside of deeper mixed leagues and NL-only formats.

Year	AB	R	н	HR	RBI	SB	BA	Roto Rank
2013 (proj)	500	65	133	4	44	39	0.266	138
2012	151	19	39	0	14	7	0.258	605

#### Andrelton Simmons, ATL

SS

SS

2B/SS

After losing the starting shortstop job to fellow rookie Tyler Pastornicky in spring training, Andrelton Simmons quickly convinced the Braves they had made the wrong choice and was starting in the big leagues by June 2. He got off to a hot start, too, batting .333 with an .887 OPS after a month. Unfortunately, he broke his pinkie about a week later and missed the next two months. Health wasn't the only area in which Simmons fell short as a rookie. In addition to his high contact rate, his base-stealing ability was supposed to be what set him apart in Fantasy, and yet he attempted just one stolen base in 49 games. After losing Michael Bourn in the offseason, the Braves toyed with the idea of making Simmons their leadoff hitter, so they must feel like he's capable of making an impact on the base paths. Given his lack of power, he'll need to get the green light more often to make a significant impact in Fantasy. Right now, Simmons' greatest asset is bat control, which is more valuable in real life than in Fantasy, so unless your league uses a middle infield spot, you don't much incentive to draft him. He'll likely enter the Elvis Andrus and Asdrubal Cabrera class of shortstops as he matures, but right now, he's a rung down the ladder.

Year	AB	R	Н	HR	RBI	SB	BA	Roto Rank
2013 (proj)	500	65	144	9	59	15	0.288	187
2012	166	17	48	3	19	1	0.289	590

#### Ruben Tejada, NYM

Ruben Tejada made some progress as an option in Fantasy last season but continued to show minimal pop. He was still able to hit for average, however, as he batted .305 in his first 27 games before going on the DL due to a quad injury. Tejada would return in late June and finished the year hitting .289 with one



Year	AB	R	н	HR	RBI	SB	BA	Roto Rank
2013 (proj)	550	63	151	1	31	3	0.275	415
2012	464	53	134	1	25	4	0.289	342
2011	328	31	93	0	36	5	0.284	415

#### Troy Tulowitzki, COL

Troy Tulowitzki has had struggles with staying healthy over his career, but health woes played a bigger role for him than usual in 2012. He missed the last four months of the season due to a groin injury and subsequent surgery, so Tulowitzki's season ended after only 47 games. For the portion of the schedule he did play, Tulowitzki's production was not quite up to his norm, as he hit .287 with eight home runs, but only eight doubles and two stolen bases. Given that the seven-year veteran is expected to be ready for spring training and that his dropoff was mild and over a short time period, there is no reason to think of him as anything less than the best shortstop in Fantasy. No other player at the position has the consistent track record of high batting averages, 30-plus home run production that Tulowitzki has. He is still a legitimate first-round pick in all formats.

Year	AB	R	Н	HR	RBI	SB	BA	Roto Rank
2013 (proj)	570	92	172	32	102	8	0.302	9
2012	181	33	52	8	27	2	0.287	403
2011	537	81	162	30	105	9	0.302	26

#### Wilson Valdez, MIA

Free agent infielder Wilson Valdez has seen his production -- and at-bats -slowly slip every year since 2010. Last season, Valdez hit .206 with four doubles and three steals in 194 at-bats. Just two seasons ago, he was hitting .256 with four home runs and seven steals. Valdez is a utility/bench player who won't see enough at-bats to make a Fantasy impact. His ceiling, even in an optimal situation, isn't worth a pick on Draft Day.

Year	AB	R	Н	HR	RBI	SB	BA	Roto Rank
2013 (proj)	180	20	44	2	27	4	0.244	656
2012	194	15	40	0	15	3	0.206	826
2011	273	39	68	1	30	3	0.249	461

#### Ben Zobrist, TB

For the past few years, Ben Zobrist has received respect on draft day due to having decent power for a second baseman. The Rays have split Zobrist's time between second base and the outfield over the last five seasons, but many Fantasy owners wouldn't think of using Zobrist in the outfield when his production stacks up so well against most second basemen. At least in Head-to-Head formats, Zobrist didn't just produce well for a middle infielder last season; he was just plain good, as he ranked ninth among all outfielders in standard scoring. Zobrist's mediocre batting average did hold him back in Rotisserie leagues, where he failed to crack the top 30 outfielders, but his penchant for hitting doubles and drawing walks was rewarded in points leagues. Because this season he will be eligible at shortstop as well as second base and outfield, Zobrist should be a hot commodity in the early rounds. Though he doesn't excel in any single category, Zobrist can be counted on for help in virtually every category aside from batting average.

Year	AB	R	н	HR	RBI	SB	BA	Roto Rank
2013 (proj)	560	85	150	21	78	17	0.268	59
2012	560	88	151	20	74	14	0.270	77
2011	588	99	158	20	91	19	0.269	33

SS

#### 2B/SS

2B/OF/SS

SS

# **Outfielder**

#### Rick Ankiel, HOU

Rick Ankiel endured the worst campaign of his career since giving up pitching last season. He saw some decent playing time for the Nationals early on in the year and batted .275 with a .425 slugging percentage in his first 25 games. Ankiel would struggle after that, however, and was released in late July after hitting just .228 with five home runs and 15 RBI in 158 at-bats. While there were some rumors that the left-hander might return to the mound this offseason, he ended up signing a minor-league deal with the Astros and will vie for playing time in the outfield during spring training. Houston does not have a ton of experience in the outfield and Ankiel could land a starting job with a solid camp, so keep an eye on the situation. The 33-year-old will only be worth owning in Fantasy with regular at-bats in 2013. If that happens, target Ankiel in deeper AL-only formats on Draft Day.

Year	AB	R	Н	HR	RBI	SB	BA	Roto Rank
2013 (proj)	250	31	59	7	25	5	0.236	553
2012	158	15	36	5	15	1	0.228	682
2011	380	46	91	9	37	10	0.239	325

#### Norichika Aoki, MIL

When the Brewers signed Norichika Aoki to a two-year deal last January, it was not clear where the former Yakult Swallow would fit in with his new club. Particularly once Ryan Braun had his 50-game drug suspension overturned, it appeared that Aoki would struggle to get playing time. A season-ending knee injury to Mat Gamel changed all that, as Aoki eventually took over for Corey Hart in right field, while Hart replaced Gamel at first base. Once installed in the lineup, Aoki didn't give manager Ron Roenicke any reason to remove him, as he hit .288 with 10 home runs, 81 runs, 50 RBI and 30 stolen bases. Aoki will begin the 2013 season as a known quantity with a known role, serving as the Brewers' leadoff hitter. His penchant for stealing bases and scoring runs will give him value in Rotisserie leagues, while his aversion to strikeouts makes him an attractive option in Head-to-Head formats. Regardless of format, owners in standard mixed leagues should target the 31-year-old in the latter portions of the middle rounds.

Year	AB	R	Н	HR	RBI	SB	BA	Roto Rank
2013 (proj)	545	85	159	9	54	33	0.292	112
2012	520	81	150	10	50	30	0.288	81

### Jose Bautista, TOR

OF

OF

OF

Jose Bautista got off to a very slow start in 2012, but was turning things around before a wrist injury derailed his campaign. After batting just .181 with three home runs and 10 RBI in April, he would hit 24 long balls with 55 RBI over his next 67 contests while slugging a stellar .608. Left wrist inflammation landed him on the disabled list in mid-July, however, and Bautista would play in just two more games down the stretch before undergoing surgery in September. The 32year-old is expected to be ready for the start of spring training but owners should keep an eye on his progress during the offseason to make sure he will not have a late start in 2013. Bautista has become a prolific power hitter since coming to Toronto in 2008 and with all of the moves the Blue Jays made during the offseason, he should have plenty of opportunities to drive in runs in a revamped lineup. Bautista has averaged more than 41 home runs with 97 RBI and a .593 slugging percentage over the last three seasons and while there is a bit of an injury risk involved with the three-time All-Star, he is still worth taking with an early pick on Draft Day.

Year	AB	R	Н	HR	RBI	SB	BA	Roto Rank
2013 (proj)	530	90	141	37	98	7	0.266	30
2012	332	64	80	27	65	5	0.241	150
2011	513	105	155	43	103	9	0.302	7

### Jason Bay, SEA

After another dismal campaign in New York, the Mets cut ties with Jason Bay during the offseason even though he had one year and \$16 million left on his deal. He appeared in just 70 games last season due to injuries and inconsistent play, batting a career-low .165 with eight home runs and 20 RBI. His .299 slugging percentage was over 180 points below his career mark and he got on base at a lowly .237 clip. Bay hit just 26 home runs with 124 RBI and a .234 average in his three seasons with the Mets but generated some buzz in free



agency. The 34-year-old signed with the Mariners in the offseason and if he can get back to his old ways, could end up having a bounce-back campaign. He surely cannot do worse than he did a year ago and should see plenty of at-bats on a Seattle team that is still in rebuilding mode. Bay is worth targeting in AL-only formats but owners in the majority of Fantasy leagues should plan on ignoring the three-time All-Star on Draft Day.

Year	AB	R	Н	HR	RBI	SB	BA	Roto Rank
2013 (proj)	230	30	58	7	30	4	0.252	514
2012	194	21	32	8	20	5	0.165	639
2011	444	59	109	12	57	11	0.245	196

#### Carlos Beltran, STL

OF

OF

If Carlos Beltran's triumphant return from knee surgery in 2011 was uplifting, then his follow-up in 2012 was an absolute joyride. Or was it? See, even though his 32 homers represented the most he's had in a season since 2007, his .269 batting average and .842 OPS were significant steps back from his .300 and .910 marks in 2011. And though he seemingly stayed healthier in 2012, he played in only nine more games. In fact, his 151-game slate may have been the worst thing that happened to him. He was about in line with his 2011 percentages at the All-Star break, but in the second half, he hit only .236 with a .742 OPS, including .224 and .667 over his final 44 games. The hand, back and knee injuries he battled during that stretch are of course largely to blame, but in his age-36 season, they'll continue to be the norm for him. Beltran's best chance of continuing to produce at an elite rate in 2013 would be a reduction in playing time, but if the Cardinals elect to go that route, his totals will suffer. One way or another, he figures to take a step back this season, so don't be surprised if he falls outside the top 30 outfielders on Draft Day.

Year	AB	R	н	HR	RBI	SB	BA	Roto Rank
2013 (proj)	510	74	133	26	83	10	0.261	167
2012	547	83	147	32	97	13	0.269	28
2011	520	78	156	22	84	4	0.300	62

### Roger Bernadina, WAS

Coming up through the minors, Roger Bernadina showed that he could produce high batting averages and on-base percentages, yet whenever the Nationals would give him a chance to show his stuff, he would give them reasons to bench or demote him. Bernadina only started 48 games in 2012, but when he did play, he finally put up the kinds of numbers that he appeared to be capable of. In 261 plate appearances, Bernadina hit .291 with a .372 on-base percentage and 15 stolen bases. Bernadina's shot at being a starting outfielder has probably passed him by, but because he can still help with stolen bases in a part-time role, he has some appeal for Rotisserie owners. Particularly in those formats, Bernadina can be targeted in NL-only leagues and possibly some very deep mixed leagues.

Year	AB	R	Н	HR	RBI	SB	BA	Roto Rank
2013 (proj)	317	39	82	8	33	16	0.259	372
2012	227	25	66	5	25	15	0.291	345
2011	309	40	75	7	27	17	0.243	324

#### Gregor Blanco, SF

Spring training stats don't usually mean much, but an exceptionally good spring can provide an opportunity for a previously-ignored player to earn a roster spot. This was the case for Gregor Blanco in 2012, as he parlayed a .333 Cactus League batting average and 13 steals into his first chance at regular playing time in four years. Only in Blanco's 2008 rookie season with the Braves did he make more than the 453 plate appearances he received with the Giants last season. Blanco made good on his stolen base potential, delivering 26 swipes in 32 attempts. Through June 9, Blanco followed up his spring performance with more hot hitting, as he batted .291 with 10 doubles, three triples and three home runs. Over the rest of the season, Blanco's production faded, as line drives turned into grounders, and he hit .216 with eight extra-base hits. Despite the poor finish, Blanco could fill the hole in left field left by Melky Cabrera's departure for Toronto, as he provides a strong defensive presence. With playing time, Blanco could offer another 20-plus stolen base season. He may not give Fantasy owners much else, but the steals make him relevant in deeper Rotisserie formats.

Year	AB	R	Н	HR	RBI	SB	BA	Roto Rank
2013 (proj)	210	29	55	2	16	12	0.262	530
2012	393	56	96	5	34	26	0.244	224

#### Brennan Boesch, NYY

OF

OF

In each of his first two seasons, Brennan Boesch suffered from extreme inconsistency. Last year, Boesch made Fantasy owners long for the old days, as he was consistent but mediocre. Lacking one of his typical extended power binges, Boesch finished with career lows in home runs (12) and doubles (22), even though he set a career high for at-bats (470). With the acquisition of Torii Hunter, the emergence of Andy Dirks and eventual arrival of prospects Avisail Garcia and Nick Castellanos, the Tigers' outfield may not have room for Boesch. He seems unlikely to get as much playing time in 2013 as he has been accustomed to, so Fantasy owners should only target Boesch in deeper AL-only leagues.

Year	AB	R	Н	HR	RBI	SB	BA	Roto Rank
2013 (proj)	454	59	117	14	58	6	0.258	315
2012	470	52	113	12	54	6	0.240	281
2011	428	75	121	16	54	5	0.283	130

### Emilio Bonifacio, TOR

#### 2B/OF

Thumb and knee injuries derailed what could have otherwise been a productive 2012 season for Emilio Bonifacio. Limited to just 64 games, Bonifacio still managed to swipe 30 bases, as well as score 30 runs for the offense-starved Marlins. Not only does he get the chance to start 2013 with a clean bill of health, but Bonifacio will enjoy the benefits of hitting in the Blue Jays' stacked lineup. Having been included in the 12-player swap between Miami and Toronto, Bonifacio will get his first exposure to the American League. It's not clear how the move will impact his stolen base totals, but owners should continue to count on Bonifacio to be among Fantasy's most prolific contributors in the category. Just don't expect him to become a power hitter just because he's moving to Rogers Centre and the power-heavy AL East. Bonifacio's game is ground balls and speed. As long as he stays healthy and racks up steals, he will be worth drafting around the same time you would take a second-tier second baseman. Though Bonifacio is currently eligible only as an outfielder, he is expected to compete for the Blue Jays' everyday second baseman job.

Year	AB	R	н	HR	RBI	SB	BA	Roto Rank
2013 (proj)	490	66	137	2	28	42	0.280	255
2012	244	30	63	1	11	30	0.258	329
2011	565	78	167	5	36	40	0.296	66

#### Peter Bourjos, LAA

After his 26-double, 11-triple, 12-homer and 22-steal campaign in 2011, Peter Bourjos' diverse skill set looked like it would make him a mainstay in the Angels lineup for years to come. But that was before the arrival of Albert Pujols and return of Kendrys Morales created a logjam at the first base and DH spots, leaving Mark Trumbo to find work in the outfield. Because Trumbo got off to a better start than Bourjos last year, he was the one who remained in the lineup when uber-prospect Mike Trout entered the scene in late April. Bourjos isn't



necessarily the victim in this narrative, though. For as well as he performed in 2011, his deplorable strikeout-to-walk ratio hinted of him being more Cameron Maybin than Shane Victorino going forward, and his performance in part-time work last year seemed to verify it. The Angels think enough of Bourjos' ability that they were willing to sacrifice some of their depth at first base to clear a spot for him, dealing Morales to the Mariners this offseason. But with Vernon Wells waiting on the bench, Bourjos will remain on a short leash. Seeing as he's only 26, he's a genuine sleeper in AL-only formats, but he's probably not worth the gamble in mixed leagues.

Year	AB	R	Н	HR	RBI	SB	BA	Roto Rank
2013 (proj)	500	78	135	11	48	24	0.270	247
2012	168	27	37	3	19	3	0.220	601
2011	502	72	136	12	43	22	0.271	119

#### Michael Bourn, CLE

OF

OF

Thanks in large part to his career-high nine homers, Michael Bourn managed to rank among the top 20 outfielders in both Head-to-Head and Rotisserie leagues last year even though his 42 stolen bases were his fewest in four years and his .274 batting average was his second-lowest during that stretch. The former is especially troubling for a player entering his early 30s and perhaps suggests why Bourn had to settle for a lower-than-expected contract with the Indians this offseason. His game mostly depends on speed, so if he loses even half a step, which tends to happen for players as they age, his other numbers could suffer. His .225 batting average in the second half last year may have been the start of it. Or it may have simply been a necessary regression to the mean after he hit .311 in the first half, which would suggest he still has a couple more 60-steal seasons in store for him with his new club. The bottom line is Bourn's skill set still makes him an attractive Fantasy option, but given the warning signs he displayed last year, you might want to drop him outside your top 20 outfielders on Draft Day, if only a couple spots, just to be safe.

Year	AB	R	Н	HR	RBI	SB	BA	Roto Rank
2013 (proj)	630	98	171	5	51	48	0.271	82
2012	624	96	171	9	57	42	0.274	32
2011	656	94	193	2	50	61	0.294	20

#### Jackie Bradley, BOS

Jackie Bradley's first full professional season showed exactly why he was the star of the University of South Carolina's back-to-back national championship teams in 2010 and 2011. After his speed, extra-base pop and stellar batting eye (he had 52 walks to 40 strikeouts during the stint) led to a .359 batting average and .480 on-base percentage (not to be confused with slugging percentage) in 234 at-bats at Class A Salem, the Red Sox promoted him to Double-A Portland midway through the season, where he actually popped two-thirds of his homers while maintaining his high walk rate. He did slow down in enough other areas that the Red Sox will surely send him back to Portland for the start of 2013, but considering he'll be 23 after opening day, his time is coming. With Jacoby Ellsbury ticketed for free agency after the season, the Red Sox may want to get a sneak peak at everything Bradley brings to the table, making him a candidate for a midseason call-up and a prospect well worth monitoring even in singleseason mixed leagues. Remember how valuable Carl Crawford was in his prime? Bradley has the potential for those kinds of numbers, only with an even better on-base percentage.

Year	AB	R	Н	HR	RBI	SB	BA	Roto Rank
2013 (proj)	200	26	50	4	22	6	0.250	578

#### Michael Brantley, CLE

Cleveland outfielder Michael Brantley has seen a steady rise in production over the past three seasons, with a boost in playing time bringing with it a higher average, better walk rate, and, obviously, more counting stats. Brantley isn't the most exciting player -- his ceiling is maybe eight home runs and maybe 15 steals -- but he can be a surprisingly decent force in doubles (he hit 37 last year) and has a nice enough strikeout-to-walk ratio to provide some value in deeper points leagues. Roto owners may not be able to find room for Brantley in starting lineups, but he could be good bench depth as a dependable bat that won't hurt many teams. He should be a late-round pick in AL-only drafts.

Year	AB	R	н	HR	RBI	SB	BA	Roto Rank
2013 (proj)	520	62	152	7	56	13	0.292	293
2012	552	63	159	6	60	12	0.288	163
2011	451	63	120	7	46	13	0.266	198

### Ryan Braun, MIL

OF

OF

OF

A year ago, Braun appeared to be facing a 50-game drug suspension, and Fantasy owners were facing a dilemma over how to approach the slugger on draft day. In February, Braun's suspension was overturned, and he went on to have a typically productive season, finishing second in the National League Most Valuable Player voting. From a power perspective, Braun outdid his 2011 MVP performance, hitting a career-high 41 home runs. He also eclipsed a .300 average and 100 runs for the fourth straight season, and it was his fifth year in a row with more than 100 RBI. If that wasn't enough, he also produced his second consecutive season with 30-plus stolen bases. That combination of elite-level numbers is what makes Braun arguably the most valuable outfielder in Fantasy. He remains someone to target early in the first round.

Year	AB	R	Н	HR	RBI	SB	BA	Roto Rank
2013 (proj)	600	106	187	38	109	29	0.312	1
2012	598	108	191	41	112	30	0.319	2
2011	563	109	187	33	111	33	0.332	3

#### Domonic Brown, PHI

After deadline deals that sent Hunter Pence and Shane Victorino packing, a spot in the outfield opened up, once again, for former top prospect Domonic Brown. The result? Nearly identical numbers from the early season 2011 experiment that had the Phillies sending Brown back to the minors. In 187 at-bats (compared to 184 in 2011), Brown's batting average was actually lower (.235/.245), he hit the same amount of home runs (five), had one more double, one more triple, drove in seven more runs and scored seven fewer. There aren't any splits to speak of that would point to Brown either figuring something out or tailspinning at the end -- he was pretty steady at these numbers from his recall until the end of the season. We know Brown has talent -- he was *Baseball America*'s No. 4 prospect before 2011 and has a career .296 average in the minors -- but he's been remarkably consistent in two stints in the majors. He could end up figuring things out on the job in 2013, but it might be a little optimistic to expect him to produce that 20-20 potential based on what he's done so far in the majors. He's a late-round draft pick in NL-only formats.

Year	AB	R	Н	HR	RBI	SB	BA	Roto Rank
2013 (proj)	500	68	132	15	70	9	0.264	291
2012	187	21	44	5	26	0	0.235	596
2011	184	28	45	5	19	3	0.245	516

#### Jay Bruce, CIN

Jay Bruce set a career high in home runs in 2012 with 34. This broke his previous high of 32, set in 2011. He also set career highs in doubles (35), RBI (99) and steals (nine). In short, the 25 year-old, just now entering his prime, is becoming a dangerous weapon in Fantasy. His average may be the only part of his game that would-be owners could nit-pick, but all things considered, .255 isn't that bad. And it could be lower, considering the averages of other players with 40 home run potential. Bruce may be a bit inconsistent for head-to-head players, who got some weeks of boom or bust from him, but his final numbers make him an elite outfield option and should have him off the board in the early rounds of 2013 drafts.

Year	AB	R	Н	HR	RBI	SB	BA	Roto Rank
2013 (proj)	555	95	148	37	105	8	0.267	41
2012	560	89	141	34	99	9	0.252	35
2011	585	84	150	32	97	8	0.256	49

### Melky Cabrera, TOR

For the second year in a row, Melky Cabrera enters the season with plenty of skeptics, but this time it's for entirely different reasons. A year ago, Fantasy owners were trying to figure out if the 2011 version -- the one who broke out for a .305 average, 18 home runs, 87 RBI, 102 runs and 20 stolen bases for the Royals -- was legitimate. Just as Cabrera seemed to answer his doubters by being even more productive after an offseason trade to the Giants, he was hit with a 50-game suspension for testing positive for testosterone. Now with the Blue Jays, Cabrera will try to reestablish his value. Though he is more of a ground ball hitter, Cabrera could be a 20-homer threat now that he is moving to his best hitter's park since being a Yankee. However, Cabrera has raised his value over the last two years more with speed than power, as he has increased his stolen bases and hit over .300 on grounders in both 2011 and 2012. Doubts about Cabrera's future performance raised by his PED suspension could cause many owners to pass on him as a top 20 outfielder, so there is probably no reason to reach for him in drafts. He could be a huge bargain, though, if he can maintain the level of performance he has established in his two most recent seasons.

Year	AB	R	Н	HR	RBI	SB	BA	Roto Rank
2013 (proj)	640	94	197	16	69	18	0.308	81
2012	459	84	159	11	60	13	0.346	63
2011	658	102	201	18	87	20	0.305	21

### Lorenzo Cain, KC

The Royals traded Melky Cabrera to the Giants last offseason partly because they had Lorenzo Cain raring to go, but that plan quickly backfired when Cain went down in early April with a strained groin. He would end up missing the next three months, forcing the Royals to make due with Quadruple-A speedsters like Jason Bourgeois and Jarrod Dyson. And if that wasn't bad enough, even when Cain returned after the All-Star break, he didn't quite live up to expectations. Yeah, if you project his numbers out over a full season, he would have been a 15-homer, 20-steal guy, but his mediocre batting average prevented him from getting on base enough to be the table setter the Royals wanted him to be. While refrains of "oh, he was a first-time starter" and "give him more time" would normally apply in this situation, Cain is already in the prime of his career. He turns 27 soon after opening day. It's pretty much now or never for him. The good news is Cain will be cheap on Draft Day, so if you want to give him one last chance, you won't have much competition for his services. The bad news is he no longer has the allure of the unknown.

Year	AB	R	Н	HR	RBI	SB	BA	Roto Rank
2013 (proj)	540	76	157	17	62	22	0.291	130
2012	222	27	59	7	31	10	0.266	372
2011	22	4	6	0	1	0	0.273	965

### Tony Campana, ARI

Tony Campana continued to show blazing speed for the Cubs in 2012, but struggles at the plate hindered his appeal in Fantasy once again. He batted .264 with 30 stolen bases and 26 runs scored in 89 games in the majors but also spent some times in the minors. Campana started just 38 games in Chicago and slugged a porous .299 while getting on base at a .308 clip. The 26-year-old would be an attractive option in Rotisserie formats if he's able to earn more playing time in 2013. But with the Cubs' outfield looking full, a future as a reserve/pinch-runner role once again appears to be in the cards. Leave Campana for deeper NL-only and some Rotisserie formats on Draft Day.

Year	AB	R	Н	HR	RBI	SB	BA	Roto Rank
2013 (proj)	158	25	40	0	6	27	0.253	464
2012	174	26	46	0	5	30	0.264	358
2011	143	24	37	1	6	24	0.259	413



OF

OF

#### Matt Carpenter, STL

Nobody expected much from Matt Carpenter when he made the Cardinals out of spring training last year. Overshadowed by Matt Adams and Zack Cox in the minor-league system, he wasn't as much a building block for the future as a 26year-old who had nowhere else to go. But beginning the first week of the season, when he filled in for an injured Lance Berkman, Carpenter showed the Cardinals he had a bat worth keeping him in the lineup. And they found creative ways to get it there, letting him spell an injury-prone David Freese or fill in for a banged-up Carlos Beltran from time to time. They even gave him a couple starts at second base and liked his performance there enough to give him an extended look at the position this spring. Of course, top prospect Kolten Wong will eventually claim second base, but among the candidates currently deemed major league-ready, Carpenter certainly offers the most offensively. With a good on-base percentage and doubles and triples pop, he would have genuine mixedleague appeal if he won a starting job. It's too much of a long shot for you to target him outside of NL-only formats, though.

Year	AB	R	Н	HR	RBI	SB	BA	Roto Rank
2013 (proj)	440	67	122	12	72	2	0.277	297
2012	296	44	87	6	46	1	0.294	309
2011	15	0	1	0	0	0	0.067	1339

#### Chris Carter, HOU

#### 1B/DH/OF

As a minor leaguer, Chris Carter showed impressive power, but he was also strikeout-prone. Up until last season, Carter failed to produce during his major league callups with Oakland, as he made too little contact, and he didn't produce the power to make up for it. In 2012, Carter finally started to make good on his potential. His 83 strikeouts in 218 at-bats held his batting average down to .239, but in that limited playing time, he blasted 16 home runs and drove in 39 runs. Carter played well enough that he served as the A's starting first baseman for much of the second half of the season before eventually settling into a platoon with Brandon Moss. Now with the Astros, Carter has a chance to expand his playing time even further, getting opportunities to play at first base, left field and designated hitter. He probably won't get enough at-bats to be relevant in standard mixed leagues, but Carter is worth targeting in any format deeper than that.

Year	AB	R	Н	HR	RBI	SB	BA	Roto Rank
2013 (proj)	400	63	92	25	68	3	0.230	301
2012	218	38	52	16	39	0	0.239	341
2011	44	2	6	0	0	0	0.136	1369

### Yoenis Cespedes, OAK

DH/OF

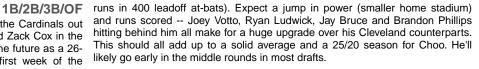
Not everyone was sold on Yoenis Cespedes when the Athletics signed him to a four-year, \$36 million deal last offseason, as some observers thought he might need some time in the minors before making an impact in the majors. To the contrary, Cespedes hit the ground running, homering in three of his first four games with Oakland. He did miss significant amounts of time in May and June with hand and hamstring injuries, and ultimately, he was limited to 129 games. When Cespedes played, though, he helped owners with power and run production, and he also finished with a .292 batting average and 16 stolen bases. Cespedes has the tools to produce like a top 20 outfielder, though he could fall short of that select group if injuries sideline him again. While owners may look to target an outfielder with a more established track record of staying healthy, it is still worthwhile to go after Cespedes with a pick in the early rounds.

Year	AB	R	Н	HR	RBI	SB	BA	Roto Rank
2013 (proj) 2012							0.304 0.292	

### Shin-Soo Choo, CIN

OF

Reds outfielder Shin-Soo Choo had a decent -- but not great -- bounce-back year from an injury-ravaged 2011, in which he only played 85 games. Choo hit .283 with 16 home runs and tied a career-high with 21 steals in 2012. While his power numbers and average weren't back up to his 2008-2010 levels, it was encouraging to see Choo not get stuck in a rut after a disappointing (when he played) 2011. Choo, who was traded to the Reds in a December three-team deal, projects as the starter in center field for Cincinnati and will likely hit leadoff, a role he excelled in last season (a .310 average and .881 OPS, with 12 home



Year	AB	R	Н	HR	RBI	SB	BA	Roto Rank
2013 (proj)	590	103	170	22	55	16	0.288	100
2012	598	88	169	16	67	21	0.283	58
2011	313	37	81	8	36	12	0.259	311

#### Tyler Colvin, COL

**1B/OF** 

Tyler Colvin surprised many Fantasy owners with his 20-homer rookie season in 2010, but just as quickly as he earned attention, he fell into obscurity just a year later. Coming back from a collapse lung, he hit just .150 in 2011, so expectations were low when Colvin came over to the Rockies last offseason. He took full advantage of Coors Field, hitting 11 of his 18 home runs there and batting .338 (as opposed to .244 on the road). Colvin logged 136 games, making at least 30 appearances at first base, center field and right field. He should get a healthy amount of playing time at those positions again in 2013, so even without an everyday job, Colvin should produce enough to be worth a pick in deeper mixed leagues.

Year	AB	R	Н	HR	RBI	SB	BA	Roto Rank
2013 (proj)	328	46	82	15	49	4	0.250	359
2012	420	62	122	18	72	7	0.290	123
2011	206	17	31	6	20	0	0.150	832

#### Collin Cowgill, NYM

OF

Heading into 2013 with his third team in three seasons, Collin Cowgill returns to the National League with the Mets after getting traded from the Diamondbacks to the Athletics last offseason. In his first two seasons as a big leaguer, Cowgill actually spent more time at Triple-A than in the majors, and he failed to help Fantasy owners much with stolen bases, even though he showed off his speed in the minors. All three of the Mets' projected starting outfielders -- Lucas Duda, Kirk Nieuwenhuis and Mike Baxter -- are lefties, so the right-handed Cowgill should get plenty of at-bats against southpaws. Perhaps this is the season that he can hit double digits in stolen bases, but even if he does, Cowgill probably won't do much else to aid Fantasy owners. He is strictly an option for NL-only leagues.

Year	AB	R	Н	HR	RBI	SB	BA	Roto Rank
2013 (proj)	270	36	68	3	26	14	0.252	448
2012	104	10	28	1	9	3	0.269	725
2011	92	8	22	1	9	4	0.239	744

#### Allen Craig, STL

**1B/OF** 

Chances are Allen Craig wasn't drafted in your Fantasy league last year. At the time, he was recovering from offseason knee surgery and didn't have an everyday job waiting for him. When he did finally return as an injury replacement for Lance Berkman on May 1, he wound up hitting .404 (19 for 47) with five homers in his first 12 games. With that, his playing time was no longer in question. Perhaps it shouldn't have been in the first place. At every other stage of his professional career -- be it as a minor-leaguer, a part-timer during the 2011 season or an injury replacement during the 2011 postseason -- Craig proved capable of hitting .300 with a .900 OPS. So why wouldn't it translate to full-time duty? Now that he's proven it does, having maintained a batting average right around .300 for the final five months of 2012, a starting job -whether at first base or the outfield -- is Craig's for the foreseeable future. He may not have much room to improve at age 28, but considering he averaged more Head-to-Head points per game than high-profile teammate Matt Holliday last year, he's worthy of an early round pick just as he is.

Year	AB	R	Н	HR	RBI	SB	BA	Roto Rank
2013 (proj)	560	90	171	29	106	2	0.305	55
2012	469	76	144	22	92	2	0.307	68
2011	200	33	63	11	40	5	0.315	286



#### Carl Crawford, LAD

The Perfect Storm continued to be a perfect mess for the Red Sox in 2012, following up his discouraging first season in Boston with a truncated second season that culminated in Tommy John surgery. His elbow was messed up from the beginning, so you can't glean too much from his numbers. He was also recovering from wrist surgery to start out the year, so clearly he wasn't all together physically. But now, it's been two years since we've seen Crawford deliver big-time Fantasy numbers. He's 31, and speed -- his greatest strength -- is an attribute doesn't age well. He'll get a fresh start in Los Angeles after getting traded to the Dodgers while he was recovering from Tommy John last season, and maybe just leaving the pressure cooker of Boston will allow him to relax and get back to playing the way he did in Tampa Bay. But clearly, he's a risk in Fantasy, because of both his declining health and his diminished production. Given his elite pedigree, he'll be worth a flier in the middle rounds of mixed-league drafts, but you'll want to keep your expectations for Crawford in check

Year	AB	R	Н	HR	RBI	SB	BA	Roto Rank
2013 (proj)	560	89	158	15	74	24	0.282	99
2012	117	23	33	3	19	5	0.282	513
2011	506	65	129	11	56	18	0.255	148

### Coco Crisp, OAK

DH/OF

OF

**1B/OF** 

OF

By now, Fantasy owners know that if they draft Coco Crisp, two things will be inevitable: stolen bases and extended time spent on the disabled list. Crisp endured a variety of injuries and ailments again in 2012, including an ear infection and pinkeye, and he was limited to 120 games in his third season with Oakland. However, Crisp did make good on the other part of the bargain, as he swiped 39 bases in 43 tries. He won't necessarily hit for average or with much power, and with missed time being almost a certainty, owners can't count on a high run or RBI total either. Because Crisp consistently delivers steals, he can be drafted as a top 50 outfielder in Rotisserie formats, in which playing time is not as important. Head-to-Head owners, however, can take a pass on Crisp outside of deeper leagues.

Year	AB	R	Н	HR	RBI	SB	BA	Roto Rank
2013 (proj)	425	63	113	9	46	40	0.266	205
2012	455	68	118	11	46	39	0.259	97
2011	531	69	140	8	54	49	0.264	55

### Nelson Cruz, TEX

Nelson Cruz had a very important career-high in 2012, and it was in ... at-bats. The oft-injured outfielder (Google "Nelson Cruz hamstring" for a walk down memory lane) managed 585 at-bats -- 100 more than his previous high. It didn't translate into increased production in several categories, including home runs, RBI and steals, but Cruz hammered 45 doubles, good for sixth in MLB. A healthy Cruz begets a happy Fantasy owner, and while he didn't flirt with 30 home runs or that .318 average he sported in 2010, the potential to do so is there. Cruz has talent, it's just a question of him repeating his healthy 2012 and being on the field to put his skills on display. That combination of worry and skill will land him as a draft pick on the early side of middle rounds.

Year	AB	R	н	HR	RBI	SB	BA	Roto Rank
2013 (proj)	540	83	142	27	86	7	0.263	132
2012	585	86	152	24	90	8	0.260	75
2011	475	64	125	29	87	9	0.263	72

#### Michael Cuddyer, COL

After struggling to hit for power in his two seasons at Target Field, Michael Cuddyer left the Twins for a three-year, \$31.5 million deal with the Rockies. Coors Field went a long way towards helping Cuddyer to revive his career, as he slugged .489 for his highest mark since playing his home games in the Metrodome. He certainly enjoyed an assist from his home park, as his slugging percentage was .515 at home. Unfortunately, those stats were compiled through just 101 games, as Cuddyer missed almost all of the season's final two months due to an oblique injury. He is set to return for spring training, and as long as he remains with Colorado, he will have value for owners in standard mixed leagues. Even with the potential for 25 to 30 homers, Cuddyer remains a late-round option, as he provides only modest help with batting average and stolen bases.

Year	AB	R	н	HR	RBI	SB	BA	Roto Rank
2013 (proj)	510	78	133	21	80	6	0.261	233
2012	358	53	93	16	58	8	0.260	198
2011	529	70	150	20	70	11	0.284	92

#### **Chris Davis**, BAL

1B/DH/OF

OF

OF

On the one hand, you could argue Chris Davis did what he always does in 2012, posting a pathetic 169-to-37 strikeout-to-walk ratio that kept his on-base percentage below .330 and led to one especially long cold streak. But on the other hand, he hit 33 homers, which is, you know, awesome. He hadn't even hit 20 since 2009. The key was getting off to a hot start. After the way Davis hit in April and May, the Orioles were willing to stick with him during that two-month drought from June 15 to Aug. 17 in which he hit .187 with a .551 OPS, and he rewarded them by hitting .326 with 15 home runs and a 1.104 OPS over his final 36 games. Unfortunately, because those end-of-the-year numbers are so fresh on the minds of Fantasy owners, particularly the ones who had or faced Davis in the playoffs, they have the potential to inflate his value on Draft Day. He may very well hit 30 homers again if the Orioles are willing to ride out his peaks and valleys, but he isn't going to avoid the valleys, not with that strikeout-to-walk rate. Because his 2012 performance, as good as it was, was only good enough to make him the No. 22 first baseman in Head-to-Head leagues, your best bet is to treat Davis as a cheap source of power worth drafting in the later rounds.

Year	AB	R	Н	HR	RBI	SB	BA	Roto Rank
2013 (proj)	510	73	139	32	90	2	0.273	131
2012	515	75	139	33	85	2	0.270	79
2011	199	25	53	5	19	1	0.266	526

### Rajai Davis, TOR

Rajai Davis had a resurgent campaign for the Blue Jays in 2012 as he saw steady playing time in left field and put his speed on full display. He stole 46 bases -- second in the majors to the Angels' Mike Trout -- and hit a career-high eight home runs with 43 RBI. Davis also scored 64 runs while batting .257. With all of the offseason moves Toronto made, however, the 32-year-old heads into 2013 as the fourth outfielder. Melky Cabrera is expected to start in left field for the Blue Jays, but coming off of his suspension for performance-enhancing drugs, Davis could replace him at some point during the year if he fails to live up to expectations. Davis' speed gives him value in Fantasy, but based on what his role will be to begin the season, he will have more value in Rotisserie leagues. Otherwise, target him in AL-only formats on Draft Day.

Year	AB	R	н	HR	RBI	SB	BA	Roto Rank
2013 (proj)	431	58	113	5	41	43	0.262	250
2012	447	64	115	8	43	46	0.257	95
2011	320	44	76	1	29	34	0.237	245

### Alejandro De Aza, CHW

White Sox outfielder Alejandro De Aza took a huge leap in playing time last season, going from an average of 86 at-bats in parts of four previous seasons to 524 at-bats in 131 games with Chicago. He put up solid numbers in the full-time role, with a .281 batting average, nine home runs and 26 steals (although he was caught stealing 12 times, fourth-most in MLB). This all added up to De Aza finishing 86th among batters in 2012, ahead of players like Mark Teixeira, Desmond Jennings and Pedro Alvarez. There's probably not a ton of room for growth here, as De Aza's power is likely topped out at nine or 10 home runs, and with him getting thrown out with regularity, the team may try to curb his basepath activity. The two areas where he may improve are batting average (he could maybe reach .295) and doubles (he had 29 last season). A good player who will neither carry your team on his back nor hurt it, De Aza, who makes for a lower-end outfield starter in leagues that carry five outfielders, should be taken in the company of the Michael Brantleys and Colby Rasmuses of the world in the later rounds of your drafts.

Year	AB	R	Н	HR	RBI	SB	BA	Roto Rank
2013 (proj)	575	91	169	10	55	30	0.294	105
2012	524	81	147	9	50	26	0.281	103
2011	152	29	50	4	23	12	0.329	355



#### David DeJesus, CHC

David DeJesus played in the National League for the first time in his career during 2012 after signing a two-year, \$10 million deal with the Cubs. He continued to show minimal pop for an outfielder as he hit just two home runs before the All-Star break while batting .271 with a .359 on-base percentage. He picked things up in the second half and finished the year with a .263 average, nine homers, 50 RBI and seven stolen bases. His ability to get on base at a decent clip will likely lead to the 32-year-old batting near the top of the lineup again in 2013 and DeJesus has the intangibles that fit well in the National League. Since he is a light-hitting outfielder, however, leave DeJesus for NL-only formats on Draft Day.

Year	AB	R	Н	HR	RBI	SB	BA	Roto Rank
2013 (proj)	510	71	136	8	48	3	0.267	331
2012	506	76	133	9	50	7	0.263	201
2011	442	60	106	10	46	4	0.240	296

#### Chris Denorfia, SD

OF

OF

1B/3B/OF

OF

If you project his numbers from the last three years over a full season of at-bats, Chris Denorfia is the kind of 15-homer, 20-steal player that would make a nice addition to any roster late in a mixed-league Rotisserie draft. Unfortunately, at age 32, he doesn't have much hope of expanding his role from platoon player. Given his splits, it's probably for the best. He destroyed lefties to the tune of a .337 batting average and .890 OPS, but when he got a chance to hit against righties -- usually because Carlos Quentin's knees were acting up -- he hit only .247 with a .697 OPS. Still, Denorfia will do enough with his 300 at-bats that he's draftable in deeper NL-only leagues that require the use of five outfielders. Just understand that he won't do anything to improve his stock.

Year	AB	R	Н	HR	RBI	SB	BA	Roto Rank
2013 (proj)	313	45	88	7	30	11	0.281	375
2012	348	56	102	8	36	13	0.293	215
2011	307	38	85	5	19	11	0.277	368

#### Andy Dirks, DET

From his one stolen base last season, you wouldn't know that Andy Dirks has some speed, but he does -- and he was still able to use it to help Fantasy owners. In his second season with the Tigers, Dirks hit .322, and that batting average was helped by him hitting .321 on grounders. Not only did Dirks leg out a dozen infield hits in 314 at-bats, but he also sped his way to five triples. Because Dirks hits doubles and triples and doesn't strike out much, he has appeal for owners in points leagues, but his relative lack of home run power (15 home runs in 533 career at-bats) means that Rotisserie owners will have to find help for that category elsewhere. Dirks' ability to hit for a high average makes him viable for owners in deeper mixed leagues, as long as he plays close to every day. He may have to fend off prospect Nick Castellanos to win the starting left field job, but there's at least a decent chance he can do it, and that will give him the opportunity to be relevant in Fantasy.

Year	AB	R	Н	HR	RBI	SB	BA	Roto Rank
2013 (proj)	410	67	119	12	47	4	0.290	309
2012	314	56	101	8	35	1	0.322	254
2011	219	34	55	7	28	5	0.251	423

#### Greg Dobbs, MIA

Aside from Hanley Ramirez's half-season at the hot corner, the Marlins have had problems finding a regular third baseman over the last two years, but Greg Dobbs has received 114 starts at the position over that span. The Marlins signed Placido Polanco this offseason, so starts will probably be harder to come by for Dobbs in 2013. Even as a starter, Dobbs has limited appeal for Fantasy, as he has lost some of the home run thump he showed when he was with the Phillies. Dobbs still has gap power, so he can produce a decent batting average, but that's about all that Fantasy owners can count on. Only consider drafting Dobbs in deeper NL-only leagues.

	Year	AB	R	Н	HR	RBI	SB	BA	Roto Rank
r	2013 (proj)	298	26	79	6	34	2	0.265	528
¢	2012	319	26	91	5	39	4	0.285	381
5	2011	411	38	113	8	49	0	0.275	334

#### Ryan Doumit, MIN

During his career in Pittsburgh, Ryan Doumit had stretches where he looked like one of the better offensive catchers in baseball, but every year, some collision or foul tip would force him to miss an extended period of time, making him a nonfactor in Fantasy. The move to Minnesota last year promised to keep him on the field by giving him starts at other positions, such as DH and the outfield, and it delivered. His 134 games were a career high. So were his 484 at-bats. As a result, he posted career bests in both home runs (18) and RBI (75), emerging as a top-10 Fantasy catcher. Of course, he won't get drafted as a top-10 catcher in 2013. What he achieved last year was probably the limit of his potential, so Fantasy owners will naturally flock to those with more upside. Plus, Doumit is still an injury risk as he approaches his 32nd birthday. Still, the likelihood of him

become. In leagues that use only one catcher slot, he's an ideal player to grab in the last round or two. He's more like a middle-rounder in two-catcher leagues. SB Roto Rank Year AB R н HR RBI BA 2013 (proj) 485 60 132 16 69 0 0.272 87 75 2012 484 56 133 18 0 0.275 176

8

30

0

0.303

falling out of the top 15 on Draft Day shows just how deep the position has

#### Lucas Duda, NYM

218

17

66

2011

OF

OF

442

C/DH/OF

Lucas Duda looked to be on the verge of becoming a viable option in Fantasy after hitting .292 with a .482 slugging percentage over 100 games in 2011, but he took a huge step back last season. After breaking camp as the starting right fielder for the Mets, he batted .269 with 11 home runs and 42 RBI in his first 70 games before his numbers fell off dramatically. He had a .241 average with a .391 slugging percentage when he was shipped to Triple-A Buffalo in July to work things out. Duda showed signs of improvement down on the farm but his struggles continued after being recalled in late August. The 27-year-old underwent surgery to repair a broken right wrist after suffering the injury during the offseason but is expected to be fine for the start of spring training. Unless the Mets bring on someone else, Duda will compete to be the starting left fielder during camp and should benefit from the fences coming in at Citi Field. Duda could be a nice bounce-back candidate for 2013 and has the power to make the difference in Fantasy. You wouldn't want to reach for him, but you could do worse than spending a late-round pick on him.

Year	AB	R	Н	HR	RBI	SB	BA	Roto Rank
2013 (proj)	480	61	124	19	77	1	0.258	298
2012	401	43	96	15	57	1	0.239	305
2011	301	38	88	10	50	1	0.292	287

#### Jarrod Dyson, KC

Pegged as a pure burner who wouldn't amount to more than a role player at the major-league level, Jarrod Dyson was halfway decent when given the opportunity to fill in for an injured Lorenzo Cain in center field early last season. In fact, in his first month on the job, he reached base at about a .350 clip. Of course, he quickly came back down to earth, giving the Royals cause to experiment with other options in center field before Cain finally returned in mid-July. In the end, though, they never found a backup outfielder they liked more than Dyson. That's good news if you're looking for cheap steals in an AL-only league. He delivered 30 in only 292 at-bats last year and should again make a worthwhile contribution in the category as the Royals' first line of defense against an injury. Of course, he won't contribute much other than that, but what more do you want from a role player?

Year	AB	R	Н	HR	RBI	SB	BA	Roto Rank
2013 (proj)	131	24	31	0	6	17	0.237	589
2012	292	52	76	0	9	30	0.260	280
2011	44	8	9	0	3	11	0.205	693



#### Adam Eaton, ARI

Adam Eaton got his chance to shine over the last month of the 2012 season when it was apparent Chris Young was going to be out for a good deal of time, and, even though he slowed down toward the end of the season, he proved he could play in the majors. Eaton hit .259 with two home runs, two steals and three doubles over 85 at-bats. This was enough to earn him the starting center field job for 2013, as Arizona sent Young packing to Oakland. What's Eaton's ceiling? Probably a .310 average (he hit .355 in 1,210 minor league at-bats) with seven home runs, 30 doubles and 35 steals. He could be the N.L. Rookie of the Year but doesn't have a lot of hype heading into the season, making Eaton, possibly a late round steal, a nice sleeper candidate in mixed leagues.

Year	AB	R	Н	HR	RBI	SB	BA	Roto Rank
2013 (proj)	450	73	131	7	33	25	0.291	237
2012	85	19	22	2	5	2	0.259	694

### Jacoby Ellsbury, BOS

OF

OF

Nobody really expected Jacoby Ellsbury to repeat his 32 home run total from 2011, but he was drafted with hopes of *some* power, along with a possible .300 average and a flirtation with 45-50 steals. Instead, his owners got a freak baserunning accident that resulted in a trip to the DL costing Ellsbury about half of his season. He ended up with a forgettable four home runs and 14 steals in 303 at-bats. We're giving Ellsbury a pass on an injury-marred 2012. In fact, let's pretend it never happened. What can we expect from Ellsbury in 2013? Well, he won't hit 32 home runs again, but he should be able to supply *some* power, could hit .300, and will flirt with 45-50 steals. In most leagues, Ellsbury should be off the board in the first three rounds.

Year	AB	R	Н	HR	RBI	SB	BA	Roto Rank
2013 (proj)	610	91	179	17	66	34	0.293	45
2012	303	43	82	4	26	14	0.271	324
2011	660	119	212	32	105	39	0.321	2

### Andre Ethier, LAD

OF

Judging by his final numbers last year, Andre Ethier appeared to bounce back from a disappointing 2011 in which a knee injury sapped him of his power. But if you owned him in Fantasy, you probably came away disappointed. That's because 11 of his 20 homers came in April and September, leaving only nine for that four-month period in the middle, when the contenders separate themselves from the pretenders in Head-to-Head leagues. He was the Fantasy equivalent of fool's gold, coming in a bright, shiny package but delivering little actual value. So was it an isolated event? Judging by his recent track record, not really. In terms of perception, he's basically been living off his 31-homer, 106-RBI season in 2009. He hasn't had more than 23 homers or 89 RBI in a season since then. Given the letdown of his "rebound" season, though, the perception appears to be changing. Once an assured top-20 outfielder on Draft Day, Ethier is liable to drop outside the top 30 now that Fantasy owners are beginning to realize he doesn't bring much more to the table than 20-plus homers and 30-plus doubles. That player still has value, of course, but he's in a lower tier, belonging more with Nick Swisher than, say, Shin-Soo Choo.

Year	AB	R	н	HR	RBI	SB	BA	Roto Rank
2013 (proj)	525	75	148	22	86	1	0.282	203
2012	556	79	158	20	89	2	0.284	91
2011	487	67	142	11	62	0	0.292	168

### Dexter Fowler, COL

Dexter Fowler had been something of a frustration for Fantasy owners over his first three full seasons in the Rockies' outfield. His ability to leg out infield hits and pile up triples attested to his speed, but he hadn't been able to deliver stolen bases consistently. He plays home games at Coors Field, but he would provide only a handful of homers. And despite high batting averages on balls in play, Fowler's overall batting average was mired in the .260s due to frequent strikeouts. Last season, Fowler shook off some of these annoying trends. He provided just a dozen steals, but he used his speed and gap power to produce a .393 BABIP and .300 overall batting a career-high 13 bombs. It's unlikely that Fowler will hit .300 or higher again this season unless he can reduce his strikeouts, and he doesn't help enough with homers or steals to be worth



pursuing in mixed Rotisserie leagues prior to the late rounds. However, because Fowler can be relied on for triples and walks, owners can target him in the middle rounds of mixed Head-to-Head league drafts.

Year	AB	R	Н	HR	RBI	SB	BA	Roto Rank
2013 (proj)	500	85	140	16	63	14	0.280	185
2012	454	72	136	13	53	12	0.300	125
2011	481	84	128	5	45	12	0.266	172

### Jeff Francoeur, KC

Well, that was predictable. One year after shocking the baseball world with a 20-20 season after slipping into obscurity with the Mets and Rangers, Francoeur returned to his free-swinging, groundball-hitting, out-making ways in 2012. Truth be told, the only one of those three that changed for him in 2011 was the outmaking, and an abnormally high BABIP was mostly responsible for that. So now that everything's back to normal, the outlook for Francoeur is the same as it was two or three years ago. Yes, he has enough power that he'll run into a few homers -- and for stretches, he'll do it consistently enough that he's worth using in mixed leagues -- but in the end, his swing-at-anything approach makes him a sitting duck for pitchers who do their homework and condemns him to a pathetically low on-base percentage. Francoeur is worth a look as a cheap source of power in AL-only leagues, but holding out hope for a rebound season is probably a waste of time.

Year	AB	R	Н	HR	RBI	SB	BA	Roto Rank
2013 (proj)	570	65	149	19	68	7	0.261	292
2012	561	58	132	16	49	4	0.235	285
2011	601	77	171	20	87	22	0.285	41

### Avisail Garcia, DET

OF

OF

Desperate to find a platoon partner for the left-handed-hitting Quintin Berry late last season, the Tigers turned to the 21-year-old Avisail Garcia, who was having a breakthrough season in the minors, maintaining a high batting average even with a midseason promotion to Double-A Erie. Garcia wasn't bad in the role, but he didn't live up to the nickname "Little Miggy" either. While a young Miguel Cabrera helped guide the Marlins to a World Series title in 2003 with a few clutch homers during the postseason, Garcia didn't hit a single home run in either the regular season or postseason. In fact, he had only one extra-base hit -- a double during the ALCS -- in a combined 80 at-bats. You see the problem there? Garcia has to hit for power to be an impact player in the majors. He has terrible plate discipline and a strikeout rate that likely precludes him from being a steady .300 hitter. Granted, at age 21, he still has time to emerge as a 20-homer threat, but he's not there yet. The Tigers' signing of Torii Hunter this offseason gives Garcia an opportunity to continue honing his skills in the minors. With fellow prospect Nick Castellanos now also playing the outfield, Garcia isn't necessarily next in line, so he's just a deeper sleeper in AL-only leagues.

Year	AB	R	Н	HR	RBI	SB	BA	Roto Rank
2013 (proj)	300	38	86	6	29	8	0.287	418
2012	47	7	15	0	3	0	0.319	865

#### Brett Gardner, NYY

Last season was essentially a lost one for Brett Gardner, filled with misguided timetables and false starts as he came back from what turned out to be a very serious elbow injury – one which forced him into surgery after a series of aborted comeback attempts. Gardner has little power -- we can expect him to top out at maybe six home runs in 2013 -- but he offers a good deal of speed. And, despite his career .266 batting average, Gardner can hit -- he was batting .321 in 11 games prior to his injury and had a .290 average in the minors. He also is 30 this season, probably older than most people realize. Chances are Gardner is past the elbow problems, as he came back to play in seven late regular season games and started two in the ALCS. Lingering rust from missing essentially a full season won't affect his stolen base numbers (if anything, his legs will probably be fresh), but it's fair to expect some timing issues early on at the plate as Gardner returns to form. He makes for a nice mid-to-late-round selection in most drafts.

Year	AB	R	Н	HR	RBI	SB	BA	Roto Rank
2013 (proj)	480	85	129	5	35	42	0.269	183
2012	31	7	10	0	3	2	0.323	837
2011	510	87	132	7	36	49	0.259	59

#### Craig Gentry, TEX

Craig Gentry set a handful of career-highs in 2012, including at-bats (240), doubles (12) and batting average (.304). Despite the upward trend, it appears Gentry is slated for a bench role in 2013, with the hope of some starts here and there as Ron Washington moves some pieces around. Gentry has shown an ability to hit for average, and has nice speed as well as a .292 average over the last two seasons and 31 steals in 373 at-bats in that span. AL-only owners may want to give him a look late, but mixed leaguers should stay away.

Year	AB	R	н	HR	RBI	SB	BA	Roto Rank
2013 (proj)	135	20	39	1	14	11	0.289	577
2012	240	31	73	1	26	13	0.304	350
2011	133	26	36	1	13	18	0.271	425

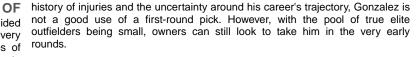
#### Carlos Gomez, MIL

Carlos Gomez appeared to have a breakout season in 2012, and Fantasy owners long accustomed to Gomez falling short of expectations were likely taken by surprise. Actually, the seeds of the breakout were sown one year before, but he played in just 94 games due to a broken collarbone and spending time in a platoon role. In 2011, Gomez hit eight home runs in that limited playing time, but he carried over and sustained his newfound power throughout the whole '12 season. By the season's midpoint, Gomez was no longer a part-time option, as he had earned regular playing time, and he hit even better as a regular. Not coincidentally, Gomez has been much less of ground ball hitter over the last two years, so there is good reason to think that he will continue to hit for power as he heads into the 2013 season as the Brewers' everyday center fielder. With regular at-bats also comes the potential for another 30-plus stolen base season, so despite a low batting average, Gomez has appeal for owners in Rotisserie leagues. While he is more of a late-round option in points leagues, owners in Rotisserie formats can target Gomez in the middle rounds.

Year	AB	R	н	HR	RBI	SB	BA	Roto Rank
2013 (proj)	465	84	119	23	54	35	0.256	98
2012	415	72	108	19	51	37	0.260	67
2011	231	37	52	8	24	16	0.225	358

#### Carlos Gonzalez, COL

Carlos Gonzalez has played two full seasons since his breakout year of 2010, when he looked like someone who would rank among the outfield elite in Fantasy for years to come. Since then, he has established himself as a perennial 20-20 threat and a legitimate .300 hitter. However, the power that gave Gonzalez the look of a potential MVP has dissipated, as he has been more of a line drive and ground ball hitter over the last two years. Perhaps a succession of injuries has taken its toll or maybe a conscious approach to hit the other way has robbed him of some home run power. Then again, as a 27-year-old, Gonzalez may not be done with his development, and 2013 could be the year where he blends the more patient approach he's been building the last two seasons with the raw power he showed in his breakout year. Because of his



Year	AB	R	Н	HR	RBI	SB	BA	Roto Rank
2013 (proj)	550	94	165	28	95	22	0.300	22
2012	518	89	157	22	85	20	0.303	21
2011	481	92	142	26	92	20	0.295	23

#### Alex Gordon, KC

OF

OF

Even though his retooled swing provided a logical explanation for the performance, Alex Gordon had his share of detractors after breaking out with a .303 batting average and .879 OPS in 2011, and after the first two months of 2012, they looked like they might be proven right. He was hitting only .237. He had only four home runs. It was like the first four years of his career all over again: such high expectations, so little production. It didn't last, though. Looking to get Gordon going, manager Ned Yost opted to put him in the leadoff spot on May 27, and something about the leadoff mindset -- working the count, taking walks -- helped him turn the corner. From that point forward, Gordon hit .320 with 10 homers and an .878 OPS to reestablish himself as a top Fantasy outfielder -- particularly in Head-to-Head leagues, where his high number of walks and doubles counted for something in and of themselves. It's not like Gordon is forever confined to the leadoff role either. He was able to handle the three-hole when the Royals put him back there Aug. 16, hitting .297 with an .844 OPS. At age 29, he has likely peaked as a 15-to-20-homer guy, limiting his appeal in Rotisserie leagues. But his contributions in other areas make him a top-25 outfielder in Head-to-Head leagues.

Year	AB	R	н	HR	RBI	SB	BA	Roto Rank
2013 (proj)	640	98	191	21	81	13	0.298	73
2012	642	93	189	14	72	10	0.294	71
2011	611	101	185	23	87	17	0.303	22

#### **Curtis Granderson, NYY**

Curtis Granderson set a career high for home runs in 2012 with 43, but it came at the expense of nearly every other offensive category. Granderson's .232 average was the worst of his career (the accompanying .319 OBP was his second-worst), his 10 steals were the fewest since 2006, his 195 strikeouts were a career high, and he managed just 18 doubles and four triples, major drops from the 26 and 10 he had, respectively, in 2011. If that wasn't bad enough, he broke his right forearm early in spring training. The 10-week timetable gives him a chance of returning in early-to-mid May, but it pretty much takes him out of the early-round discussion on Draft Day. Playing half his games in homer-friendly Yankee Stadium, Granderson should still provide plenty of pop at age 32, but with his batting average again a liability and the start of his season delayed, he likely won't be one of the first 25 outfielders off the board.

Year	AB	R	Н	HR	RBI	SB	BA	Roto Rank
2013 (proj)	470	87	115	30	88	8	0.245	129
2012	596	102	138	43	106	10	0.232	17
2011	583	136	153	41	119	25	0.262	5

#### Jerry Hairston, LAD

#### 2B/3B/OF

Jerry Hairston filled the role of utility player admirably last year, starting at three different positions (four if you count DH) for the Dodgers. That said, he was more of an able body than a trend setter when in the lineup. At age 36, he doesn't run much anymore, and he was never the power hitter his brother is. If Luis Cruz falters at third base and Hairston ends up being the one to replace him, the journeyman will be worth owning in NL-only leagues just for the at-bats. Understand that the majority of those at-bats will be hollow, though.

Year	AB	R	Н	HR	RBI	SB	BA	Roto Rank
2013 (proj)	335	38	87	6	36	4	0.260	457
2012	238	19	65	4	26	1	0.273	543
2011	337	43	91	5	31	3	0.270	392



OF

OF

#### Josh Hamilton, LAA

How does one destroy years of goodwill and feel-good features? By dogging one fly ball in the middle of a pennant race. That's the straw that broke the camel's back for Josh Hamilton in 2012, as a career-high 43 home runs were basically brushed aside thanks to some odd behavior from the outfielder. He started the season unbelievably hot, with 21 home runs through the first two months, but ended up hitting just .259 in the second half. Hamilton has a ton of talent, but it's fair to expect his numbers -- at least in the power categories -- to take a bit of a hit playing half his games in the hitter-unfriendly confines of Angel Stadium. Still, Hamilton's combination of power and average should have him as a top 15 outfielder and early round draft pick, especially considering the talent that surrounds him in Los Angeles.

Year	AB	R	Н	HR	RBI	SB	BA	Roto Rank
2013 (proj)	550	101	162	38	116	6	0.295	16
2012	562	103	160	43	128	7	0.285	5
2011	487	80	145	25	94	8	0.298	44

#### Bryce Harper, WAS

OF

OF

After quick and less-than-impressive stints in Double-A and Triple-A, Bryce Harper made his major league debut with the Nationals late last April at age 19. Given his struggles in the upper minors, many expected Harper to fall flat in his first exposure to big league pitching. Instead, Harper got off to a fast start, batting .307 with seven home runs in his first 40 games, earning a spot on the National League All-Star team. He did suffer something of a midseason swoon, but he finished strong and captured the NL Rookie of the Year award. Though Harper's final batting average was a middling .270, his 22 home runs, 18 stolen bases and 98 runs produced in five months were nothing short of incredible for a player who didn't turn 20 until October. In an abbreviated season, Harper was a top 30 outfielder in standard Rotisserie and Head-to-Head formats. Even if you consider the possibility of a sophomore slump, you can pencil Harper into your top 30 again for 2013 -- and that could wind up being a very conservative ranking.

Year	AB	R	Н	HR	RBI	SB	BA	Roto Rank
2013 (proj)	585	108	166	26	69	22	0.284	42
2012	533	98	144	22	59	18	0.270	60
2011	0	0	0	0	0	0	0.000	1074

#### Corey Hart, MIL

1B/OF

Corey Hart moved to a new position in 2012, but at the plate, very little had changed from the previous two seasons. Mat Gamel tore the ACL in his right knee one month into the season, and that necessitated Hart's move from the outfield to first base. He responded by posting his second 30-homer season and tying a career high with 91 runs scored, and he finished among the top 10 first basemen in standard Rotisserie and Head-to-Head formats. Aside from a slight uptick in strikeouts and a corresponding dip in batting average, Hart has been a beacon of consistency since 2010, and at age 31, he could keep this pace up for at least another year or two. Though he will remain at first base, Hart got more than enough playing time in at right field to be outfield-eligible for 2013. That will help his value a little, but because he may need knee surgery and could miss up to six weeks of the season, wait until the middle rounds of standard mixed league drafts to take Hart.

Year	AB	R	Н	HR	RBI	SB	BA	Roto Rank
2013 (proj)	410	68	110	22	62	5	0.268	206
2012	562	91	152	30	83	5	0.270	53
2011	492	80	140	26	63	7	0.285	78

### Chris Heisey, CIN

Chris Heisey failed to carry the momentum of his 18 home run season (in 279 at-bats) in 2011 over to 2012, but he still managed a respectable .265 average with seven homers and six steals in 347 at-bats. With Ryan Ludwick returning to Cincinnati and Shin Soo-Choo coming over via trade, the future looks rather grim for the 28-year-old. Heisey could have been a nice sleeper option for the Reds in left field, but is now little more than a reserve round flyer and lots of finger crossing (that he either gets traded or someone in the outfield gets injured) in NL-only leagues. He had decent power and speed in the minors, while carrying a nice average, and his half-season of stats in 2011 and 2012



project to a decent Chris Young-type player. Heisey's value lies in his situation and, right now, his situation is less than appealing.

Year	AB	R	Н	HR	RBI	SB	BA	Roto Rank
2013 (proj)	276	40	71	11	34	4	0.257	426
2012	347	44	92	7	31	6	0.265	344
2011	279	44	71	18	50	6	0.254	233

#### Jason Heyward, ATL

OF

OF

And with that, the Braves front office can breathe a sigh of relief. Long-term keeper owners are free to exhale as well. Jason Heyward -- who after an impressive showing as a rookie in 2010 fell flat on his face in 2011 -- came roaring back with his first ever 20-20 campaign in 2012. Most likely, no one variable was completely responsible for the turnaround, but improved health was probably the biggest factor. Heyward played almost all of 2011 with numbness in his right shoulder, and it altered his swing, leading to a disproportionate number of pop-ups and grounders. Not only were those rates back to normal in 2012, but Heyward's line drive rate was up as well, meaning he's squaring up the ball even better than he did as a rookie. Granted, not everything went right for him in 2012. He fell well short of the freakish number of walks he drew as a rookie, and he struck out 152 times. So basically, he was closer to what you'd expect from a player in his early 20s. Heyward arrived with so much hype in 2010 that he'll have a hard time living up to everyone's expectations in these early stages of his career, but if nothing else, his 2012 confirmed that he's well on his way. With the possibility of another step forward in 2013, he's worth targeting among the top 10 outfielders.

Year	AB	R	Н	HR	RBI	SB	BA	Roto Rank
2013 (proj)	560	88	148	30	90	22	0.264	56
2012	587	93	158	27	82	21	0.269	26
2011	396	50	90	14	42	9	0.227	291

#### Aaron Hicks, MIN

With a declining batting average and yet-to-develop power, Aaron Hicks' prospect status took a serious hit at this time last year, but it's come roaring back after a breakout year in which he nearly doubled his career highs in home runs and stolen bases. The emergence coincided with his promotion to Double-A -- widely considered the most significant step up the minor-league ladder -which suggests it was more a matter of him growing into his tools than beating up on inferior competition. It certainly convinced the Twins, who traded both Denard Span and Ben Revere this offseason, presumably to make way for Hicks. Hicks will have to beat out 27-year-old Darin Mastroianni for the job this spring, but even if he doesn't, his ascension is probably just a matter of him spending a few weeks at Triple-A. Because Hicks' name has been synonymous with disappointment in recent years, some Fantasy owners may be slow to come around to him, but even during those years when he struggled, his walk rate was among the best in the minors. Even if he disappoints in batting average and home runs as a rookie, he'll get on base enough to factor in steals. Hicks' potential isn't quite that of fellow Twins prospects Byron Buxton and Oswaldo Arcia, but because his time is now, he's worth a late-round look even in mixed leagues.

Year	AB	R	н	HR	RBI	SB	BA	Roto Rank
2013 (proj)	400	56	106	6	38	20	0.265	317

### Matt Holliday, STL

For the first two-thirds of 2012, the general consensus on Matt Holliday was that he's as studly as ever. After all, he had a 43-game stretch during the summer in which he hit .410 with 11 home runs over 161 at-bats, bringing his batting average up to a season-high .324 on Aug. 5. But of course, the season didn't end on Aug. 5. It continued for 52 more games, during which Holliday hit .237 with six home runs in 198 at-bats. So now, Holliday's performance leaves a little more room for interpretation. On the one hand, he once again ranked among the top outfielders in Fantasy, producing his usual high batting average and 20plus homers despite having to contend with a lower back issue in September. On the other hand, he's 33, so perhaps that back issue is a sign of things to come. His 132 strikeouts -- a career high and a significant step back from his previous four seasons -- also suggest he's beginning his decline. He has a long way to go, of course, so don't let some late-season slump prevent you from drafting him as a top-10 outfielder. Just understand that Holliday is getting to the point in his career where he's no longer a rock-solid pick in the second or third round.

Year	AB	R	Н	HR	RBI	SB	BA	Roto Rank
2013 (proj)	600	94	178	26	100	3	0.297	74
2012	599	95	177	27	102	4	0.295	24
2011	446	83	132	22	75	2	0.296	77

#### Torii Hunter, DET

Just when Torii Hunter seemed to find his niche in Los Angeles, batting between Mike Trout and Albert Pujols in a loaded Angels lineup, he left for Detroit this offseason, where he'll likely have the good fortune of batting in front of Miguel Cabrera and Prince Fielder. OK, so maybe he doesn't lose so much with the move. At age 37, he seems to need the lineup support. Prior to earning that coveted second spot in the Angels lineup on June 8, he hit .238 in 40 games. From that point forward, though, he hit .340 in 100 games, giving him a season batting average over .300 for the first time in his career. Because he's no longer the power or speed threat he once was, Hunter will have to perform at a similar clip in 2013 to remain an advisable option in standard mixed leagues. It seems far-fetched given his track record and the fact he struck out nearly 100 times more than he walked last year, but with Cabrera and Fielder batting behind him, you never know. If nothing else, you can count on Hunter to play every day, so expendit the doesn't excite you in mixed leagues anymore, he won't go for especially cheap in AL-only formats.

Year	AB	R	Н	HR	RBI	SB	BA	Roto Rank
2013 (proj)	590	77	156	21	82	7	0.264	219
2012	534	81	167	16	92	9	0.313	44
2011	580	80	152	23	82	5	0.262	93

### Raul Ibanez, SEA

In just 384 at-bats last season, Raul Ibanez managed 19 home runs, 62 RBI and even stole three bases. He will likely be remembered for his postseason heroics, where he hit three huge home runs and batted .318, but Ibanez was a very solid platoon member for New York in 2012, finishing the season with more home runs than Alex Rodriguez, Carlos Santana and Adrian Gonzalez. He is probably little more than a platoon/hot hand bat for the rest of his career, as it looks like he'll be in the mix for outfield and possible DH at-bats with the Mariners. The advantage to the platoon situation, though, is that it allows Ibanez to knock out home runs in favorable situations. While mainly single-league territory, Ibanez, 40, could provide some power for deeper mixed leagues, but there's no need to use a draft pick on him -- if he gets hot, he'll likely be there on the wire for the taking early in the season. Ibanez should be drafted in the late rounds in AL-only formats.

Year	AB	R	Н	HR	RBI	SB	BA	Roto Rank
2013 (proj)	493	63	125	18	76	3	0.254	299
2012	384	50	92	19	62	3	0.240	233
2011	535	65	131	20	84	2	0.245	143

### Austin Jackson, DET

Austin Jackson tested the patience of Fantasy owners over his first two seasons by striking out 351 times in 1209 at-bats. Especially since he had more modest strikeout rates in the minors, his difficulties with making contact were a



Year	AB	R	Н	HR	RBI	SB	BA	Roto Rank
2013 (proj)	580	101	164	15	57	16	0.283	133
2012	543	103	163	16	66	12	0.300	46
2011	591	90	147	10	45	22	0.249	122

#### Brett Jackson, CHC

OF

OF

DH/OF

OF

OF

We should have all seen this coming, right? Brett Jackson, trailed by one glowing scouting report after another, got the call to the majors last August and promptly bombed, batting .175 with a .644 OPS. Of course, you wouldn't expect much more than that from a player who struck out every other at-bat, would you? And really, it was every other at-bat. Of his 120 at-bats, 59 resulted in strikeouts. The most surprising part is that it was a surprise to so many. For all he did well in the minor leagues, one thing Jackson didn't do was make consistent contact. Prior to his callup, he had 158 strikeouts in 407 at-bats for Triple-A lowa. Clearly, it's a chronic issue, and at age 24, he's probably beyond the point where he'll grow out of it. So, then, can he survive it? Are his tools enough to sustain him if he's giving away that many at-bats? Clearly, the Cubs want to take more time to figure it out, which is why they brought in Nate Schierholtz this offseason. Another mediocre performance in the Pacific Coast League -- where a .256 batting average and .817 OPS are no cause for excitement, really -- could make Jackson an afterthought in Chicago. His proximity to the majors is the main reason he's still worth drafting in NL-only leagues.

Year	AB	R	Н	HR	RBI	SB	BA	Roto Rank
2013 (proj)	300	40	67	12	32	14	0.223	407
2012	120	14	21	4	9	0	0.175	849

### <u>Jon Jay,</u> STL

Because he missed about five weeks in the middle of the season with a sore shoulder, the strides Jon Jay made in 2012 might go overlooked in Fantasy. But what started as a platoon role for the 28-year-old outfielder developed into everyday duty in early August, and from that point forward, he hit .321 with a .382 on-base percentage and .810 OPS. Though a high batting average is nothing new for him -- he hasn't hit less than .297 in any of his three majorleague seasons -- now that he's proven he can maintain it against left-handers as well as right-handers, he has a much better chance of getting the at-bats he needs to make an impact in Fantasy. And batting leadoff for the Cardinals, those at-bats should translate to plenty of runs scored. He also showed more speed than ever before, more than tripling his career high with 19 stolen bases. Because he lacks home run power, Jay will never be a high-end Fantasy option, but as long as he continues to excel in the same areas he did last year, he's a viable fourth or fifth outfielder. Believe it or not, he actually averaged more Head-to-Head points per game than Hunter Pence, Nelson Cruz and Mark Trumbo last year.

Year	AB	R	Н	HR	RBI	SB	BA	Roto Rank
2013 (proj)	540	79	162	6	53	21	0.300	221
2012	443	70	135	4	40	19	0.305	153
2011	455	56	135	10	37	6	0.297	210

#### Desmond Jennings, TB

When Desmond Jennings hit 22 home runs between Triple-A and the majors in his 2011 rookie season, many wondered where the sudden burst of power came from. Jennings built his reputation as a prospect by hitting for average, drawing walks and stealing bases, but it was not clear that home run power would be in the cards for him. Then when Jennings hit only 13 homers in his first full big league season, the skeptics came out of the woodwork. In fact, not much went right for Jennings last year, as his strikeout and walk rates moved in the wrong direction and he batted a mere .246. Normally an extremely patient hitter, Jennings showed less discipline at the plate, and one by-product of his more aggressive approach was a 12 percent popup rate. He is clearly a more selective hitter than what he showed last season, and if he can make adjustments going into 2013, he could hit for average once again and maybe him worthy of a pick in the middle rounds of mixed league drafts.

Year	AB	R	Н	HR	RBI	SB	BA	Roto Rank
2013 (proj)	560	94	149	16	56	37	0.266	88
2012	505	85	124	13	47	31	0.246	107
2011	247	44	64	10	25	20	0.259	254

#### Kelly Johnson, TB

2B/DH/OF

OF

OF

Kelly Johnson endured his worst campaign since 2009 in his first full season with the Blue Jays last year. He struggled to hit for average for the second year in a row and slugged a career-low .365. While his 16 home runs, 55 RBI and 14 stolen bases were decent, his power and run production fell off for the third consecutive season. Johnson signed with the Rays in the offseason and should begin the year as the starting second baseman. The team has already said he could see time at DH and in the outfield as well, as manager Joe Maddon loves versatility in his players. The 31-year-old has the potential to be a 20-20 performer so hopefully Maddon will be able to get the best out of Johnson. Still, he has averaged more than 150 strikeouts while batting just .245 over the last three seasons, so owners should temper expectations. Target Johnson in the late rounds on Draft Day.

Year	AB	R	Н	HR	RBI	SB	BA	Roto Rank
2013 (proj)	500	68	118	17	59	12	0.236	258
2012	507	61	114	16	55	14	0.225	213
2011	545	75	121	21	58	16	0.222	141

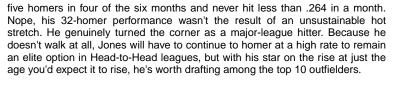
#### Reed Johnson, ATL

Reed Johnson destroys left-handed pitchers, having hit .311 with an .828 OPS against them over his 10-year career. Not surprisingly, when the Braves acquired him from the Cubs in the Paul Maholm deal last July, they made every effort to get him in the lineup against left-handed pitchers. Most often, it was in left field, allowing Martin Prado to shift to the infield. As the Braves roster currently stands, the plan for Johnson in 2013 is more or less the same. He'll sit against right-handers, but against left-handers, the left-handed hitting Juan Francisco will sit, allowing Prado to shift to third base and Johnson to start in left field. A last-minute acquisition could always change that alignment, but Johnson's opportunities would only shrink in that case. If you target the 36-year-old for batting average help in an NL-only league, understand that he won't give you more than 250 at-bats or so.

Year	AB	R	Н	HR	RBI	SB	BA	Roto Rank
2013 (proj)	239	29	69	3	21	2	0.289	564
2012	269	30	78	3	20	2	0.290	471
2011	246	33	76	5	28	2	0.309	400

### Adam Jones, BAL

After making slow and steady progress over his first four seasons in the majors, Adam Jones took a big step forward in 2012, setting career highs in just about every category. The jumps in home runs, from 25 to 32, and doubles, from 26 to 39, were the most indicative of a breakout season and exactly what you'd expect from a player entering his prime at age 26. Just as important for Fantasy owners, though, was the distribution of those doubles and homers over the course of the season. After what seemed like legitimate breakthroughs in 2009 and 2011 turned out to be nothing more than maddening inconsistency, Fantasy owners were fearful of the same thing happening in 2012. But Jones hit at least



Year	AB	R	н	HR	RBI	SB	BA	Roto Rank
2013 (proj)	640	98	182	29	85	15	0.284	44
2012	648	103	186	32	82	16	0.287	13
2011	567	68	159	25	83	12	0.280	61

#### **Garrett Jones**, PIT

1B/OF

Garrett Jones had a bounce-back campaign for the Pirates a year ago thanks to a strong finish. He hit 15 home runs with 49 RBI and a solid .523 slugging percentage in 74 games after the All-Star break and finished the year with a career-high 27 homers and 86 RBI. His on-base percentage dipped slightly from his down 2011 campaign but his jump in slugging percentage from .433 to .516 made a huge difference in his Fantasy value. The 31-year-old has been too inconsistent to trust in the majority of formats so far in his career, but the potential for 30 homers means he remains an intriguing option. Jones stands to see the majority of the playing time at first base in 2013 and is worth targeting in mixed leagues on Draft Day.

Year	AB	R	Н	HR	RBI	SB	BA	Roto Rank
2013 (proj)	405	50	102	19	61	0	0.252	330
2012	475	68	130	27	86	2	0.274	99
2011	423	51	103	16	58	6	0.243	229

### Matt Joyce, TB

Matt Joyce is one of those frustrating players in Fantasy who show a world of potential when used in a limited role, but fail to live up to expectations with more exposure. Joyce appeared in only 180 games over his first three major league seasons, and in that time, he clubbed 25 home runs over 490 at-bats. The Rays have given Joyce more extensive playing over the last two seasons, but his power production has fallen short of his earlier pace, as he has hit 36 homers in 861 at-bats. At least in 2011, Joyce showed some potential to hit for a decent average, batting .277, but that mark fell to .241 last season. He has also continued to struggle to hit against lefties, making the argument to keep him in the lineup every day a harder one to accept. While Joyce has shown enough power to be useful in deeper mixed leagues and AL-only formats, it's time for owners in standard mixed leagues to stop waiting for the breakout.

Year	AB	R	н	HR	RBI	SB	BA	Roto Rank
2013 (proj)	440	65	110	19	68	6	0.250	295
2012	399	55	96	17	59	4	0.241	232
2011	462	69	128	19	75	13	0.277	91

### Ryan Kalish, BOS

OF

OF

It's hard to believe that Ryan Kalish is just 24 years old, as the top prospect seems to have been around for much longer, and has collected enough injuries already to fill a career. From what we can tell, Kalish -- who was limited to pinch-running for Boston last September because he couldn't swing a bat due to a shoulder injury -- is healthy and ready to contribute in 2012. His role, however, remains unclear. He may platoon; he may be sent to the minors. Kalish has potential to be a Nick Markakis-type player, with decent average, power, and speed. The question with him is simple: Can he stay healthy? If he proves that he can, Kalish could have some value in AL-only formats this season. He can be drafted in the late/reserve rounds, and makes for a decent keeper prospect.

Year	AB	R	Н	HR	RBI	SB	BA	Roto Rank
2013 (proj)	155	24	40	4	20	6	0.258	583
2012	96	12	22	0	5	3	0.229	829
2011	0	0	0	0	0	0	0.000	1074



#### Matt Kemp, LAD

Coming off a near-MVP 2011 season in which he finished a homer short of the 40-40 club, Matt Kemp entered 2012 with the lofty goal of a 50-50 campaign and appeared to be on track for at least half that equation when he homered 12 times in April. Unfortunately, he would hit less than that the rest of the way, finishing with a grand total of 23. The turning point came when a tight hamstring forced him to the DL -- not once, but twice -- in May. Between the DL stints, he wound up missing about six weeks and wasn't the same player when he returned, mustering just the 11 homers to go along with a .280 batting average and .792 OPS in 282 at-bats. So much for going 50-50. He didn't even come close on the steals, finishing with nine, which could indicate he's nearing that point, like former 40-steal men Vladimir Guerrero and Alex Rodriguez before him, when his role in the lineup precludes him from being so aggressive on the base paths. Granted, it wouldn't be a death blow for Kemp's Fantasy value. He's still an excellent hitter -- first-round-worthy, even -- and likely would have been steadier from start to finish if not for the injured hamstring. He's just no longer safe enough to draft with a top-five pick.

Year	AB	R	Н	HR	RBI	SB	BA	Roto Rank
2013 (proj)	570	106	167	35	109	27	0.293	6
2012	403	74	122	23	69	9	0.303	82
2011	602	115	195	39	126	40	0.324	1

#### Jason Kubel, ARI

Jason Kubel set career highs in home runs (30) and strikeouts (151) in 2012, while getting his second-highest total of doubles (30) and his second-highest OPS (.833). He managed 506 at-bats, even though the Diamondbacks outfield had a plethora of players who could man the corners. Kubel emerged as the power-hitter of the group, though, and with the jettisoning of Chris Young, he is set to start at one of the corners -- assuming the team doesn't decide to go with Gerardo Parra instead. But with Justin Upton and Adam Eaton looking like they can supply all the speed needed in the outfield, one would have to think a power bat like Kubel's would get the shot at playing time. If the team decides to push Parra off to the side, expect another shot at 30 home runs for Kubel, with an average that could be anywhere from .250 to .285. He's a late-round pick in deeper mixed leagues and a nice source of power for NL-only formats.

Year	AB	R	н	HR	RBI	SB	BA	Roto Rank
2013 (proj)	520	69	138	25	84	0	0.265	249
2012	506	75	128	30	90	1	0.253	96
2011	366	37	100	12	58	1	0.273	275

### Brent Lillibridge, CHC

1B/2B/OF/SS

Brent Lillibridge played for three teams in 2012, hitting .250 with three home runs and 13 steals in 190 at-bats. While he shouldn't be a draft pick this season, it's worth keeping track of his situation, as Lillibridge has two straight seasons of 10 or more steals despite not cracking 200 at-bats either year. For a single-league team in need of a band-aid because of injury or demotion, Lillibridge is at least a decent source of speed as a short-term plug-in off the waiver wire.

Year	AB	R	Н	HR	RBI	SB	BA	Roto Rank
2013 (proj)	158	27	35	6	18	9	0.222	563
2012	190	25	37	3	10	13	0.195	583
2011	186	38	48	13	29	10	0.258	306

#### Stephen Lombardozzi, WAS

2B/OF

Even though he didn't have a steady job at any position, Steve Lombardozzi found plenty of work in his rookie season with the Nationals, starting 83 games and playing in a total of 126 games. He was every bit the contact hitter that he had been in the minors, but Lombardozzi's results fell a little short of the standard he set in his various minor league stops. Instead of flirting with .300, Lombardozzi hit just .273, and he did so with very little power and only five stolen bases. While it's doubtful that he will ever be much of a home run threat, Lombardozzi should produce more doubles and triples this season, and the potential is there for a 20-steal season. Even without a regular role, Lombardozzi can do enough good things to be worth drafting in NL-only leagues.

Year	AB	R	Н	HR	RBI	SB	BA	Roto Rank
2013 (proj)	315	33	92	3	21	3	0.292	516
2012	384	40	105	3	27	5	0.273	401
2011	31	3	6	0	1	0	0.194	1060

### Ryan Ludwick, CIN

OF

OF

Ryan Ludwick's power never really went away, it was just severely limited in cavernous PETCO Park for parts of two seasons. But given the chance to play in the opposite extreme -- the hitter-friendly Great American Ballpark -- Ludwick delivered, hitting .275 with 26 home runs in just 422 at-bats in 2012. And Ludwick didn't really get regular, every day at-bats until after the All-Star Game, from which point on he hit .309 with 14 home runs in 63 games. Ludwick has gotten 500 at-bats just once in his career and he responded with 37 home runs. with his return to the Reds as the team's starting left-fielder -- and with the team adding Shin-Soo Choo to bat leadoff -- Ludwick becomes a cheap source of power and RBI. He will likely be selected in the late rounds of most 2013 drafts and is in line to return at least later mid-round value.

Year	AB	R	Н	HR	RBI	SB	BA	Roto Rank
2013 (proj)	475	60	127	23	89	0	0.267	282
2012	422	53	116	26	80	0	0.275	140
2011	490	56	116	13	75	1	0.237	244

### Nick Markakis, BAL

After a few years of declining power numbers, Nick Markakis' production had slipped to David DeJesus levels, putting him on the verge of dropping out of the top 12 at the position. But a funny thing happened in 2012. For the first time in four years, his slugging percentage improved. And not just by a little. His .471 mark wasn't far off from what he was putting up in 2007 and 2008, when he was considered one of the top outfielders in Fantasy. Of course, few Fantasy owners noticed the improvement because Markakis missed a combined nine weeks with surgeries on his hand and thumb, ending a streak of three straight seasons in which he played 160 games. But when he was in the lineup, he was driving the ball like he hasn't in years. So what happened? One theory is that the abdominal surgery he had before the season revealed previously undetected scar tissue that had weakened his lower half in recent years. It's not a foolproof explanation, but given the timing of Markakis' resurgence, it makes sense. Even if you don't buy it completely, you can't deny that Markakis averaged about as many Head-to-Head points per game as top-five outfielder Adam Jones in 2012. For that reason, he's a bargain if he drops out of the top 30 outfielders on Draft Day.

Year	AB	R	н	HR	RBI	SB	BA	Roto Rank
2013 (proj)	620	90	187	17	88	4	0.302	113
2012	420	59	125	13	54	1	0.298	197
2011	641	72	182	15	73	12	0.284	94

### Starling Marte, PIT

After batting .282 with 12 home runs, 62 RBI and 21 stolen bases in 100 games in the minors, Starling Marte received his first taste of the majors last season and showed why he was considered such a top prospect quickly. He homered on the first pitch he saw in his debut and batted .290 with a .548 slugging percentage in his first 15 games with the big club. His numbers would balance out after that and he spent some time on the disabled list due to an oblique injury. Marte ended up batting .257 with five home runs, 17 RBI and 12 stolen bases over 47 games. The 24-year-old should be the opening day left fielder for the Pirates in 2013, but keep an eye on his progress during the spring just to be safe. With the potential for double-digit home runs and a good number of stolen bases, Marte should be targeted in the later rounds on Draft Day.

Year	AB	R	Н	HR	RBI	SB	BA	Roto Rank
2013 (proj)	510	79	137	16	52	22	0.269	218
2012	167	18	43	5	17	12	0.257	465



OF

OF

#### Leonys Martin, TEX

Leonys Martin made some major strides in 2012, at least over the 231 at-bats he had in the minors. Martin his .359, with 12 home runs and 10 steals, with a 1.033 OPS. And this was coming off a 2012 campaign with a .295 average and 19 steals (although only four home runs). Martin will probably be given every chance to succeed and grab the starting center field job in 2013, as he has excelled in the top levels of the minors and will be 25 years old in March. He's probably a safe grab toward the end of most mixed league drafts, although the idea of being stuck in a platoon -- which should lose its likelihood as the season approaches -- will drag his value down and make him a nice sleeper bargain.

Year	AB	R	Н	HR	RBI	SB	BA	Roto Rank
2013 (proj)	460	67	142	16	55	15	0.309	217
2012	46	6	8	0	6	3	0.174	873
2011	8	2	3	0	0	0	0.375	989

### J.D. Martinez, HOU

OF

OF

OF

J.D. Martinez opened some eyes in Fantasy during his callup in 2011 but was one of the bigger disappointments a season ago. He broke camp as the starting left fielder and batted .282 with a .449 slugging percentage over the first month of the season. But it all went downhill from there. He hit just .222 over the next 80 games and was optioned to the minors. Martinez was recalled after rosters expended and ended the season with 11 home runs, 55 RBI and a .241 average. The 25-year-old is no lock for a starting gig heading into 2013 and based on his numbers last season, has minimal Fantasy value at this point. Leave Martinez for AL-only formats on Draft Day.

Year	AB	R	н	HR	RBI	SB	BA	Roto Rank
2013 (proj)	240	25	67	7	36	0	0.279	510
2012	395	34	95	11	55	0	0.241	369
2011	208	29	57	6	35	0	0.274	434

#### Darin Mastroianni, MIN

When the Twins traded Denard Span to the Nationals in November, they freed up center field for Ben Revere. But then when they traded Revere to the Phillies in December, they left themselves with just a gaping hole there, at least until Aaron Hicks is ready. Fortunately, in Darin Mastroianni, they have a stopgap whose skill set is similar to Revere's in that he can steal a bunch of bases even when he's reaching base less than 35 percent of the team. In Mastroianni's case, the source of the low on-base percentage will more likely be a low batting average than a low walk rate, but the bottom line is you're drafting him for steals and not much else. Now, it's possible that Hicks, who to this point has never played a game above Double-A, could blow the Twins away in spring training and win the center field job outright, but more likely, the Twins will let him begin the year in the minors, if only as a matter of principle, giving Mastroianni a couple months to strut his stuff. If he steals 30 bases during that time, which is completely possible, maybe he has a major role all season. Clearly, Mastroianni's skill set and projected role make him a player you're going to want to target in Rotisserie leagues even if his pedigree suggests he's nothing special.

Year	AB	R	н	HR	RBI	SB	BA	Roto Rank
2013 (proj)	305	45	78	3	24	22	0.256	382
2012	163	22	41	3	17	21	0.252	392
2011	2	0	0	0	0	0	0.000	1261

#### Justin Maxwell, HOU

OF

Justin Maxwell saw his most extensive playing time in the majors in 2012 and posted career highs in almost every significant category. Maxwell was claimed off waivers from the Yankees last April and while he batted just .229, he hit 18 home runs with 53 RBI in 124 games with a respectable .460 slugging percentage. Maxwell hit lefties exceptionally well, posting a .505 slugging percentage against southpaws, but his deficiencies against righties caused him to platoon at times. The 29-year-old has some decent pop and is expected to compete for a starting job during the spring so keep an eye on how he does. Maxwell would be worth a look in some deeper Fantasy formats as a starter but if he continues to platoon, plan on leaving him for AL-only formats on Draft Day.

	Year	AB	R	Н	HR	RBI	SB	BA	Roto Rank
;	2013 (proj)	420	60	89	18	66	14	0.212	307
l	2012	315	46	72	18	53	9	0.229	240
l	2011	0	0	0	0	0	0	0.000	1074

#### John Mayberry, PHI

After showing some promise in power, speed and batting average in 267 at-bats in 2011, John Mayberry ended up being a bit of a disappointment in 2012. With 441 at-bats, Mayberry actually saw his home run numbers (15/14), average (.273/.245) and steals (8/1) numbers go down. He managed seven more doubles, but Mayberry was supposed to make a leap in 2012 that just was never realized. He showed some spark in July and August, hitting .284 with seven home runs in 141 at-bats, but finished the year with a whimper, batting .229 over his final 29 games. Despite his 2012 failures, Mayberry looked to have a starting job locked up...until Delmon Young was brought on board in late January. Now Mayberry is likely relegated to a platoon role at best, and hopes of a bounceback season are essentially shattered. He's a late gamble in NL-only leagues.

Year	AB	R	Н	HR	RBI	SB	BA	Roto Rank
2013 (proj)	240	31	61	10	34	3	0.254	468
2012	441	53	108	14	46	1	0.245	306
2011	267	37	73	15	49	8	0.273	242

### Cameron Maybin, SD

After looking like he might be turning the corner with a respectable .264 batting average and 40 stolen bases in 2011, Cameron Maybin took half a step back last year, making him practically irrelevant in Fantasy. But if you look at the numbers from one season to the next, he wasn't an especially different player. A loss of about 20 points on his batting average was enough to demote him in the Fantasy ranks from exciting up-and-comer to lost cause. Technically speaking, he can't be a lost cause as he enters his age-26 season. He's still too young for that. But realistically speaking, with a poor approach at the plate, modest power potential and little more than an isolated .264 batting average to hang his hat on, Maybin isn't all that exciting for Fantasy purposes. Unless you get desperate for steals late in a Rotisserie draft, don't bother with him.

Year	AB	R	Н	HR	RBI	SB	BA	Roto Rank
2013 (proj)	515	74	137	10	49	35	0.266	186
2012	507	67	123	8	45	26	0.243	180
2011	516	82	136	9	40	40	0.264	74

#### Andrew McCutchen, PIT

Andrew McCutchen continued his ascension of the Fantasy ranks last season as he put together the best campaign of his career. He batted .362 with 18 home runs and 60 RBI in the first half en route to earning his second straight trip to the midsummer classic. While his numbers fell off a bit after the All-Star break, McCutchen ended up leading the National League in hits (194) and finished second in batting average with his .327 mark. Thanks to his career highs in home runs (31), RBI (96), on-base percentage (.400) and slugging percentage (.553), the 26-year-old heads into 2013 as one of the more valuable outfielders in Fantasy. It looks as though he could have reached his peak when it comes to power but McCutchen still has the speed and the ability to hit for average to continue to progress as an elite Fantasy option. The Pirates will be counting on him again to carry the club and owners who grab him in the early rounds will be relying on the two-time All-Star the same. McCutchen has shown significant progress in each of his first four seasons in the majors so don't let him fall too far on Draft Day.

Year	AB	R	Н	HR	RBI	SB	BA	Roto Rank
2013 (proj)	595	98	172	28	90	24	0.289	29
2012	593	107	194	31	96	20	0.327	4
2011	572	87	148	23	89	23	0.259	40



OF

**1B/OF** 

#### Nate McLouth, BAL

Among the collection of castoffs that brought the Orioles within a game of the ALCS last year, Nate McLouth stood out as the unlikeliest of contributors. Yeah, he had been an All-Star before, but that was way back in 2008. In the years since, he had struggled to maintain a .200 batting average. When he couldn't even hold down a reserve role for the Pirates last year, batting .140 with a .385 OPS in 57 at-bats before getting released on May 31, his career appeared to be over. But the Orioles picked him off the scrap heap a few days later, gave him some at-bats at Triple-A Norfolk and, when a need a rose in early August, plugged him into the starting lineup. It went about as expected for the first couple weeks, but from Aug. 19 to the end of the season, a span of 166 at-bats, McLouth hit .277 with a .353 on-base percentage, seven home runs and nine stolen bases. Those were the kinds of numbers he put up during that All-Star season. The 31-year-old's ability to sustain that pace over a full season is rightfully in question, but the Orioles are counting on him as their leadoff hitter. Because the opportunity is there for him, you wouldn't want to overlook McLouth in the late rounds.

Year	AB	R	н	HR	RBI	SB	BA	Roto Rank
2013 (proj)	370	56	92	12	34	15	0.249	332
2012	266	39	64	7	20	12	0.241	382
2011	267	35	61	4	16	4	0.228	544

#### Tyler Moore, WAS

Tyler Moore entered the 2012 season with the reputation of a prospect who had power but questionable plate discipline. He split the year between the majors and Triple-A Syracuse, and at both levels, he showed that he could continue to launch homers while climbing the organizational ladder and draw walks as well. Granted, when the Nationals called Moore up, they used him primarily against lefties, but he actually hit right-handed pitchers better. With 46 strikeouts in 156 at-bats, Moore still has work to do on his contact skills, but his .263/.327/.513 line showed that he is ready for the majors. Moore will settle into a bench role again this year, but he's just a starter's injury away from making a contribution in deeper mixed leagues.

Year	AB	R	Н	HR	RBI	SB	BA	Roto Rank
2013 (proj)	156	20	41	10	29	3	0.263	525
2012	156	20	41	10	29	3	0.263	446

### Logan Morrison, MIA

**1B/OF** 

OF

OF

Through the first two months of the 2012 season, Logan Morrison flailed his way to a .231 batting average with only three home runs and five doubles. Though Morrison was unable to lift his average higher, the next two months were something of a turnaround, as he clubbed eight home runs and 10 doubles. Just as he was becoming one of the more productive members of a struggling Marlins lineup, Morrison's season came to an end in late July, as he succumbed to his ongoing knee problems and ultimately had surgery in September. While Morrison should be ready to begin his fourth season in Miami on opening day, it's not clear which version will show up. As a rookie, he could be counted on for a decent batting average (.283) and high on-base percentage (.390), thanks to his gap power and patient approach. Over the last two years, Morrison has been more prone to hit flyballs, which has given him home run power at the expense of batting average. While Morrison once looked like a viable pick in standard mixed points leagues, the evaporation of his doubles power makes him a liability in those formats, while he doesn't help enough with home runs or batting average to be a force in Rotisserie. An expected move to first base from left field will further diminish his value. The safe play is to target Morrison in deeper mixed leagues and NL-only formats, while avoiding him in anything shallower.

Year	AB	R	Н	HR	RBI	SB	BA	Roto Rank
2013 (proj)	500	66	132	25	82	1	0.264	278
2012	296	30	68	11	36	1	0.230	449
2011	462	54	114	23	72	2	0.247	171

### Michael Morse, SEA

Michael Morse opened eyes with a 31-homer season in 2011, but his follow-up lacked the same sizzle. He missed the first two months with a strained lat, and while he hit for power (18 home runs and 17 doubles in 406 at-bats) and average (.291), he fell short of his 2011 pace. Particularly in the weeks after his



activation from the disabled list, Morse hit grounders at a high rate. And even into the season's final months, he continued to put the ball on the ground much more frequently than in years past. Given that 55 percent of his hit balls were grounders, it's actually remarkable that he collected nearly 20 homers in just four months. Add in the fact he sent the ball airborne more often as the season wore on, it's easy to see Morse's bounce-back appeal. Granted, he'll be playing for a different team in a different league, but at least you can trust he won't be fighting for at-bats with the Mariners. And with the fences coming in at Safeco Field, the transition from Nationals Park shouldn't be a big deal. Morse should produce enough to be a top 40 outfielder.

Year	AB	R	Н	HR	RBI	SB	BA	Roto Rank
2013 (proj)	520	68	148	26	85	0	0.285	169
2012	406	53	118	18	62	0	0.291	185
2011	522	73	158	31	95	2	0.303	45

### Brandon Moss, OAK

1B/OF

OF

When the Athletics installed Brandon Moss as their first baseman last June, they were bringing aboard a top minor league prospect -- from the mid 2000s. Back in 2005, Moss was ranked by Baseball America as their No. 72 prospect, but from that point forward, it had been a slow ride to oblivion. In 2010 and 2011 combined, Moss played in only 22 major league games, so Fantasy owners could be forgiven for thinking that the A's were just giving Moss a proverbial cup of coffee. By the end of June, Moss had already mashed seven homers, and even after losing playing time to Chris Carter for a period midseason, he finished with 21 home runs and a .291 batting average. Moss will likely platoon at first base again in 2013, perhaps with Jed Lowrie this time, and the timeshare situation hurts both players in points leagues. However, Moss can give owners enough power and run production in limited at-bats to be worth using in deeper mixed Rotisserie leagues.

Year	AB	R	Н	HR	RBI	SB	BA	Roto Rank
2013 (proj)	440	70	115	27	74	2	0.261	277
2012	265	48	77	21	52	1	0.291	204
2011	6	0	0	0	0	0	0.000	1301

### David Murphy, TEX

David Murphy's Fantasy contributions go largely unnoticed, as he usually pops up as a fill-in for an injured Nelson Cruz or Josh Hamilton before riding the season out as a starter and finding his way to about 425 at-bats. Once again, when given the shot at somewhat regular playing time last season, Murphy did not disappoint. He hit .304 in 457 at-bats with 15 home runs, 29 doubles and 10 steals. The at-bats were a career high and he may have played his way into a starting role. Murphy is 6-foot-4 and weighs 205 pounds, numbers that have many people not realizing he has some speed, having averaged 11 steals over the past four seasons, despite averaging only 428 at-bats. A full-time role for Murphy should result in a flirtation with 20 home runs, an average that could hover between .285 and .295 and something in the neighborhood of 15 steals. If Murphy starts, he could be a nice late-round sleeper for a third or fourth outfield position.

Year	AB	R	Н	HR	RBI	SB	BA	Roto Rank
2013 (proj)	435	62	128	14	60	12	0.294	284
2012	457	65	139	15	61	10	0.304	116
2011	404	46	111	11	46	11	0.275	220

#### Wil Myers, TB

With Bryce Harper and Mike Trout already in the big leagues by late April, the prospect hounds turned their attention to Wil Myers, the third of the big outfield prospects whose promotion seemed just a matter of time for the non-contending Royals. Not only had he bounced back from a disappointing 2011 in which he battled a knee injury, but he was finally putting up the big power numbers the scouts had long predicted for him (and while retaining his usual high on-base percentage, no less). But the Royals kept putting off the decision and putting off the decision until, eventually, the season was over. They then traded Myers to the Rays this offseason, which suggests they didn't think they had a need for him. OK, so they got a pretty nice haul in return, but when's the last time a rebuilding club gave up arguably the game's top prospect for any sort of haul? Whatever lack of appreciation the Royals showed for Myers last year the Rays are sure to correct in 2013. They certainly have an opening in their outfield, and they certainly have a need for offense. Most likely, they'll plug him into the lineup right away, and if he follows Harper's and Trout's lead, he'll deliver right away. He does come with risk, as all young players do, but Myers' upside makes him worthy of being a top-40 outfielder.

Year	AB	R	н	HR	RBI	SB	BA	Roto Rank
2013 (proj)	480	71	132	22	78	6	0.275	222

#### Kirk Nieuwenhuis, NYM

OF

OF

OF

OF

Kirk Nieuwenhuis opened a lot of eyes early in 2012 after he was recalled in April and saw some steady playing time. He batted .301 with three home runs, 19 RBI and three stolen bases in his first 53 games before regression hit. Nieuwenhuis would hit just .174 with a .330 slugging percentage in the following 38 games before being optioned back to Triple-A. A foot injury down on the farm cut his season short but he is expected to compete for a starting job in 2013. The 25-year-old is an above-average defender who can hit for average and has hit close to 20 home runs in the minors before. Keep an eye on how he does during spring training because if Nieuwenhuis stands to see steady playing time in New York, he will be worth a look in deeper Fantasy leagues. Leave him for NL-only formats on Draft Day, however.

Year	AB	R	Н	HR	RBI	SB	BA	Roto Rank
2013 (proj)	282	40	71	7	28	4	0.252	481
2012	282	40	71	7	28	4	0.252	409

#### Laynce Nix, PHI

Laynce Nix hit 16 home runs over 324 at-bats in 2011, which is probably one of the more under-appreciated power surges in the last couple years. He parlayed that into a bench job with the Phillies, and saw just 114 at-bats in 2012, managing three home runs. If given full-time at-bats, Nix could flirt with 25 or even 30 home runs, but he'll need something like a Domonic Brown implosion and Darin Ruf disappointment to even get in the mix. For now, Nix has no Fantasy value outside of a gamble in very deep NL-only leagues.

Year	AB	R	Н	HR	RBI	SB	BA	Roto Rank
2013 (proj)	201	22	53	8	26	1	0.264	572
2012	114	13	28	3	16	0	0.246	699
2011	324	38	81	16	44	2	0.250	313

### Angel Pagan, SF

After Angel Pagan turned in a subpar 2011 season with the Mets, it was not clear if he would rebound in his first year as a Giant. As it turned out, Pagan made the deal in which the Giants shipped Andres Torres and Ramon Ramirez to New York pay off handsomely. Fantasy-wise, Pagan provided something for everyone. Rotisseire owners enjoyed his 29 stolen bases, 95 runs and .288 batting average, while owners in points leagues benefitted from his 38 doubles and 15 triples. With speed and line drive power, there is no reason why Pagan can't produce similarly in 2013. This offseason, Pagan was rewarded with a four-year deal, so he will return atop the Giants' batting order again this season and be a threat to score 90-plus runs and steal 30-plus bases. That, along with a good batting average, makes him a top 40 outfielder in mixed leagues.

Year	AB	R	Н	HR	RBI	SB	BA	Roto Rank
2013 (proj)	610	93	167	7	52	30	0.274	153
2012	605	95	174	8	56	29	0.288	56
2011	478	68	125	7	56	32	0.262	109

#### Chris Parmelee, MIN

Ron Gardenhire said back in September that he'd like to give Chris Parmelee a chance to play every day in 2013. The Twins' decision to trade Denard Span and Ben Revere this offseason allows their manager to do just that. Now, the onus is on Parmelee to capitalize. He didn't make the most of a lesser opportunity as a part-timer last year, hitting .229 with a .671 OPS, but as a September call-up in 2011, he showed the kind of power and patience that made him a prospect in the minor leagues and should make him a sleeper on Draft Day. Granted, Parmelee starting for the Twins wouldn't be as big of a deal as, say, Wil Myers starting for the Rays would be. He doesn't have the same upside and is no certainty to make the most of what upside he has. But particularly in points leagues, Parmelee's skill set is the kind that could make him surprisingly productive in Fantasy if he delivers. If you're looking for a bat in the late rounds and don't know where else to turn, take a flier on the 25-year-old.

Year	AB	R	Н	HR	RBI	SB	BA	Roto Rank
2013 (proj)	450	60	112	20	70	0	0.249	312
2012	192	18	44	5	20	0	0.229	654
2011	76	8	27	4	14	0	0.355	625

#### Gerardo Parra, ARI

There's good news and bad news for Gerardo Parra heading into 2013. First, the bad: Parra took a bit of a step back in 2012, losing about 60 at-bats from his 2011 totals and watching pretty much all of his other statistics -- home runs, RBI, triples, average and OPS fall. He did add one double (he had 21) and kept his steals at the same level (15), but he managed to get caught stealing nine times as opposed to just once in 2011. The good news? The Diamondbacks have made it clear that either Parra or Jason Kubel will play a role with the team going forward, with the other player likely being traded. Parra, 25, is the superior defender, who can hit for average and has shown nice speed. If he is the victor, his value should be decent enough to give him value in deeper mixed leagues. If Kubel wins out, though, Parra's value takes a massive hit, making him more of a play for single-league formats.

Year	AB	R	Н	HR	RBI	SB	BA	Roto Rank
2013 (proj)	398	48	110	6	37	10	0.276	363
2012	385	58	105	7	36	15	0.273	227
2011	445	55	130	8	46	15	0.292	170

#### Hunter Pence, SF

In 2011, a .314 batting average helped place Hunter Pence among the top 12 outfielders in both standard Rotisserie and Head-to-Head formats, but owners who banked on a repeat got shortchanged in 2012. As uncharacteristically high as his average was the year before, Pence's .253 mark from last season was distinctly un-Pence-like. The former Astro and Phillie typically has average contact and power skills, and that should good enough to ensure him an average around .280, but a career-high 145 strikeouts helped to sink his batting average. While his average has fluctuated, Pence's peripheral stats, like strikeout rate and Isolated Power (the rate at which he gets extra bases), have been remarkably steady, so he is a strong candidate to rebound. Pence is also very durable, as he has missed no more than eight games in any of the last five seasons. That adds up to a lot of plate appearances, which gives Pence some extra value in points leagues. So while he doesn't possess tremendous power or speed, Pence does enough things well to be a top 40 outfielder.

Year	AB	R	Н	HR	RBI	SB	BA	Roto Rank
2013 (proj)	610	85	160	22	90	4	0.262	184
2012	617	87	156	24	104	5	0.253	73
2011	606	84	190	22	97	8	0.314	29



OF

**1B/OF** 

#### Juan Pierre, MIA

Juan Pierre was a non-roster invitee to Phillies camp in 2011. Through happy accidents of circumstance and Pierre's still-there skill, the 35-year-old outfielder not only made he team, but managed 394 at-bats. Forgotten in all the fun poked at Pierre is the fact that he has a .297 career batting average. In 2012, he hit .307. He also showed that while he doesn't have the 60-steal potential of years past, he's still able to cause havoc on the basepaths, with 37 stolen bases. There's no power with Pierre, but his speed does allow him to hit about five triples a year. And with a decimated Marlins outfield, Pierre has a chance to win a starting job in Miami, a role that would make him a valuable source of steals. Pierre has hit below .280 just once in his entire career, and -- outside of his rookie year -- has stolen fewer than 30 bases just once. He may be getting old and he may have no power, but Pierre produces every year and is poised to begin 2013 as a starting outfielder. He could be a late-round flyer in deeper mixed leagues.

Year	AB	R	н	HR	RBI	SB	BA	Roto Rank
2013 (proj)	565	74	166	1	36	37	0.294	220
2012	394	59	121	1	25	37	0.307	141
2011	639	80	178	2	50	27	0.279	111

#### Martin Prado, ARI

2B/3B/OF

OF

OF

That's more like it, right? After slumping to a .260 batting average during a 2011 season in which he battled a staph infection, Prado got back to the .300 mark in 2012. And though his main contributions in Fantasy were doubles and runs scored, he emerged as a viable steals threat as well, swiping 17 bases. His modest across-the-board totals made him a reliable mixed-league option even when his eligibility was limited to third base and the outfield, but his value soared later in the year when he got the five games necessary to gain eligibility at shortstop and second base. Of course, he's not eligible at either position anymore, and now that he's with the Diamondbacks, having come over from Atlanta in the Justin Upton trade, he'll most likely play third base exclusively. Because Prado won't provide more than 10-15 home runs or stolen bases in a given year, he doesn't have the upside to rate among the elite players at third base or the outfield, but seeing as he's hit .300 or better four of the last five season, he's as safe as you'll find among that next tier.

Year	AB	R	н	HR	RBI	SB	BA	Roto Rank
2013 (proj)	625	85	189	12	65	12	0.302	166
2012	617	81	186	10	70	17	0.301	76
2011	551	66	143	13	57	4	0.260	195

### Carlos Quentin, SD

The good news for Carlos Quentin is that the move from hitter-friendly U.S. Cellular Field to hitter-friendly PETCO Park didn't slow him down one iota in 2012 (and now that the fences are coming in at PETCO, it's not such a big deal anyway). The bad news is he was unable to take the field for more than 86 games, missing two months at the beginning of the season because of knee surgery and a month at the end because of continued irritation in that same knee. He went under the knife again this offseason in an attempt to correct the problem once and for all, but seeing as he's never played more than 131 games in a season, you should pretty much assume Quentin will miss some time with one issue or another. As for his performance, again, the PETCO effect was negligible with him. One interesting development, though, was the sudden increase in walks. Despite a modest .261 batting average, he had a .374 onbase percentage, his highest since his near-MVP season in 2008. If he has matured to the point that walks are a regular part of his arsenal, he'll be able to avoid the lengthy slumps that move him in and out of mixed-league lineups even when healthy. Given the injury risk, though, you probably still shouldn't draft Quentin as more than a fourth outfielder in those formats.

Year	AB	R	н	HR	RBI	SB	BA	Roto Rank
2013 (proj)	410	58	108	25	79	1	0.263	290
2012	284	44	74	16	46	0	0.261	293
2011	421	53	107	24	77	1	0.254	151

Ryan Raburn, CLE

2B/OF

Ryan Raburn had a 2012 season he would probably like to forget. Playing regularly for the Tigers through the middle of May, mostly at second base,



Raburn lost his grip on a starting job by hitting only .146 over his first 37 games. He endured a demotion to Triple-A Toledo, but when he returned in mid-June, the seven-year veteran played more sporadically. By August, Raburn's season was all but over, as he appeared in only three games over the last two months of the season, sidelined by thumb and quadriceps injuries. This offseason, the Tigers released Raburn, but he found a chance for redemption with the Indians, who signed him in January. Raburn will compete for a utility spot this spring, and given his ability to play multiple infield and outfield positions, he could land a job. Should that happen, Raburn won't likely play enough to have an impact in most Fantasy leagues, but last season aside, he has shown the ability to hit for power. That potential makes him worth considering in deeper AL-only leagues.

Year	AB	R	Н	HR	RBI	SB	BA	Roto Rank
2013 (proj)	321	40	79	10	41	1	0.246	444
2012	205	14	35	1	12	1	0.171	1055
2011	387	53	99	14	49	1	0.256	267

### Colby Rasmus, TOR

OF

Colby Rasmus struggled to hit for average in his first full season in Toronto but showed he has the potential to be a solid run producer in Fantasy. He hit 17 homers with 53 RBI in the first half and ended up batting .223 with 23 long balls and 75 RBI while playing in a career-high 151 games. While his slugging percentage fell off a cliff after the All-Star break, Rasmus has the potential to hit close to 30 home runs and could reach that mark in 2013. The Blue Jays bulked up their lineup in the offseason, so the 26-year-old should also see plenty of men on base when he gets to the plate. It's possible he could see a boost in some of his numbers with the added protection in the lineup, but Rasmus is an extreme hot-and-cold hitter. He's a mid-to-late round selection on Draft Day.

Year	AB	R	н	HR	RBI	SB	BA	Roto Rank
2013 (proj)	545	78	127	24	80	4	0.233	288
2012	565	75	126	23	75	4	0.223	175
2011	471	75	106	14	53	5	0.225	232

### Josh Reddick, OAK

Josh Reddick had shown some clout as a minor leaguer, but in parts of three seasons with the Red Sox, he didn't do much at the plate. In 2012, he finally put it all together, but unfortunately for the Red Sox, Reddick hit his groove after they had traded him to the Athletics in the deal that brought Andrew Bailey and Ryan Sweeney to Boston. Reddick clubbed 32 home runs, and in impressive fashion, he hit 18 of those at O.co Coliseum, which is one of the hardest parks in the majors for lefties to homer in. Power alone makes the 26-year-old a top 40 outfielder, but he is going to have to reduce his strikeouts if he is to take the next step forward in value. Even if that happens, Reddick flies out far too often to be a threat to hit much over .260.

Year	AB	R	Н	HR	RBI	SB	BA	Roto Rank
2013 (proj)	605	79	155	31	83	8	0.256	135
2012	611	85	148	32	85	11	0.242	69
2011	254	41	71	7	28	1	0.280	398

#### Nolan Reimold, BAL

You'd be crazy to expect anything from Nolan Reimold in 2013 when injuries have limited him to only 450 big-league at-bats over the last three seasons. Then again, you might not mind being crazy if you remember him hitting .480 with five home runs over a six-game stretch during one of the rare occasions he was healthy last April. Reimold has always had upside. It was apparent from his rookie season in 2009, when he hit 15 homers with an .831 OPS in 358 at-bats. But between the injuries and the Orioles' hesitance to provide him a lineup spot, he hasn't had a chance to build off that performance. Last year was his best yet, but just when he looked like he'd be able to capitalize, he suffered a herniated disk in his neck. He wound up having surgery in July, ending his season. Since then, the Orioles have been to the playoffs, and late-season addition Nate McLouth, who now claims he left field job that once belonged to Reimold, was a big reason why. Chances are the Orioles will still find at-bats for Reimold (for however long he's healthy), but because he isn't promised an everyday role, he's a sleeper better left for AL-only leagues.

Year	AB	R	н	HR	RBI	SB	BA	Roto Rank
2013 (proj)	300	40	74	14	46	6	0.247	380
2012	67	10	21	5	10	1	0.313	653
2011	267	40	66	13	45	7	0.247	288

### Ben Revere, PHI

After seemingly freeing up center field for him by dealing Denard Span to the Nationals, the Twins then went and dealt Ben Revere to the Phillies one week later. Given the way Revere performed in a semi-regular role in 2012, he deserved to be starting for someone. The Twins already knew he was an excellent base-stealer. When that .326 batting average he had accumulated over six minor-league seasons began to translate -- he hit .358 during a 39game stretch from June 22 to Aug. 6 -- that was it. His time had come. The Twins either had to commit to a slap-hitting base-stealer in their outfield, or they had to swing a deal. They found a taker in Philadelphia, who needed a center fielder after trading away Shane Victorino in July. Provided Revere bats at the top of the lineup, he'll be under some pressure to improve his below-average walk rate, which would only lead to more stolen bases. Whether or not he does could be the difference between him being a low-end steals specialist or a legitimate every-week option in Fantasy. One thing's for sure, though: He's going to steal some bases. If you liked Emilio Bonifacio at this time last year, Revere should be on your radar.

Year	AB	R	Н	HR	RBI	SB	BA	Roto Rank
2013 (proj)	610	84	178	1	38	48	0.292	110
2012	511	70	150	0	32	40	0.294	111
2011	450	56	120	0	30	34	0.267	175

### Alex Rios, CHW

White Sox outfielder Alex Rios had a huge year in 2012, setting career highs in average (.304), home runs (25) and RBI (91). He also stole 23 bases and hit 37 doubles, finishing 16th among batters in points leagues. What's frustrating with Rios, however, is that he has a history of not sustaining the momentum from these types of seasons. A great 2008 was followed up with a dismal 2009. And a bounce-back 2010 begat a disappointing 2011. Now we have a stellar 2012 just dangling there, with one school of thought arguing Rios has matured as a hitter and can sustain it, while another just points to the numbers and says, "he's due for a bad one now." Maybe he's gotten comfortable as a rightfielder, where the White Sox moved him from center field this season. Perhaps, at 31, he has matured. And there's always a chance there was just something wrong with that 2011 White Sox team, considering Adam Dunn's epic slump, as well. But we'd be surprised if Rios took a step back from this 20-20 season and reverted to his 2011 and 2009 form. Still, the inconsistency and ensuing worry are there, so Rios, instead of being drafted as a top 10 no-brainer outfielder will probably instead slip into top 20 area, pushing him into middle round territory.

Year	AB	R	Н	HR	RBI	SB	BA	Roto Rank
2013 (proj)	600	85	172	21	82	21	0.287	75
2012	605	93	184	25	91	23	0.304	10
2011	537	64	122	13	44	11	0.227	261

#### DH/OF Juan Rivera, NYY

James Loney's struggles are well documented, but with Juan Rivera providing just as little as his platoon partner last year, the Dodgers had no choice but to trade for Adrian Gonzalez in August. Rivera, who showed a knack for hitting left-handed pitchers earlier in his career, couldn't muster more than a .745 OPS against them last year. Overall, he hit only .244, the lowest mark of his career, and in doing so, may have confined himself to the bench for the remainder of his career. His last 20-homer season was four years ago, after all. Since then, he's hitting .252 with a .697 OPS. Unless he winds up with a bigger role than expected somewhere, Rivera isn't worth targeting even in league-specific formats.

Year	AB	R	Н	HR	RBI	SB	BA	Roto Rank
2013 (proj)	300	33	78	9	36	1	0.260	476
2012	312	30	76	9	47	1	0.244	405
2011	466	46	120	11	74	5	0.258	212

Sean Rodriguez, TB

OF

OF

1B/2B/3B/OF/SS

Sean Rodriguez began the 2012 season as the Rays' starting shortstop, but after batting .190 with one home run in April, his season took a slow but steady nosedive. Rodriguez was needed to fill in at third base for the injured Evan Longoria, but his playing time there eventually got sparse, and in the mean time, Elliot Johnson had settled in as the everyday shortstop. The Rays demoted Rodriguez to Triple-A Durham in August, and less than a week after his demotion, Rodriguez punched a locker and fractured his hand. The 27-year-old is unlikely to get an opportunity to start again in 2013, but his versatility gives him a good chance to win a bench role. Rodriguez may have been a power hitter in the minors, but offensively, he has been a disappointment in five major league seasons, so he is little more than a low-end option for AL-only leagues.

Year	AB	R	Н	HR	RBI	SB	BA	Roto Rank
2013 (proj)	339	45	78	8	36	10	0.230	427
2012	301	36	64	6	32	5	0.213	479
2011	373	45	83	8	36	11	0.223	362

### Cody Ross, ARI

Cody Ross spent a good amount of his career in pitcher-friendly venues (Florida, San Francisco, L.A. Dodgers), so when he came to Boston in 2012, it was no surprise to see his numbers jump. Limited to 130 games because of injury, Ross had the second-highest OPS of his career, contributing 34 doubles and 22 home runs in 476 at-bats. His .267 average was five points higher than his career mark, although he didn't exactly endear himself to points league owners with a career-high in strikeouts. Ross could do some damage in Arizona's friendly confines -- think 22 home runs and 30 doubles as a realistic output -- and will see his runs increase as the team's probable leadoff hitter. Sure, he's a bit of a risk, but the reward is worth it, especially for the low price would-be owners will pay. Ross should be a nice later round pick in deeper formats.

Year	AB	R	Н	HR	RBI	SB	BA	Roto Rank
2013 (proj)	469	65	122	17	66	5	0.260	300
2012	476	70	127	22	81	2	0.267	122
2011	405	54	97	14	52	5	0.240	260



#### Darin Ruf, PHI

The minor-league leader in home runs in 2012 wasn't Wil Myers or Miguel Sano or any of those other big-name prospects you hear so much about. It was Darin Ruf, who, at age 26, might strike you as a Quadruple-A player along the lines of a Kila Ka'aihue or Mike Hessman. But unlike that notorious duo, he's actually in the mix for a starting job in 2013. With a couple unfavorable contracts already on the books, the Phillies have gone into penny-pinching mode, which could make an unexpectedly productive bat like Ruf just what the doctor ordered in left field. Of course, the Phillies did bring in Delmon Young late in the offseason, lengthening Ruf's odds. His natural position is first base, so he'll have to prove he's not a liability in the outfield before he can win a roster spot. His brief audition there last September went well enough, though, and he certainly didn't disappoint with the bat, collecting six extra-base hits -- including three homers -in 33 at-bats. It's true he could end up being exposed with more at-bats, a la Bryan LaHair, but if nothing else, Ruf's power potential makes him worth a flier in NL-only leagues.

Year	AB	R	Н	HR	RBI	SB	BA	Roto Rank
2013 (proj)	270	38	73	13	42	1	0.270	405
2012	33	4	11	3	10	0	0.333	768

#### Justin Ruggiano, MIA

Though he possesses power, speed and a good glove, Justin Ruggiano never got much of a chance to stick in the majors before last season. When he did get opportunities, he didn't do much with them. That all changed when Ruggiano came over to the Marlins from the Astros in a May trade, as it didn't take long for manager Ozzie Guillen to start penciling him into the lineup. Even with missing nearly two weeks at the end of the season with a shoulder injury, Ruggiano started 74 games for the Marlins and he hit .313 with 13 home runs and 14 stolen bases. Though he strikes out a little too often, he can use his speed and gap power to keep his batting average high. Add in the potential for a 20-20 season and ample playing time, and you have an outfielder who is worth a lateround look in standard mixed leagues.

Year	AB	R	н	HR	RBI	SB	BA	Roto Rank
2013 (proj)	420	55	115	17	63	20	0.274	251
2012	288	38	90	13	36	14	0.312	212
2011	105	11	26	4	13	1	0.248	694

#### Michael Saunders, SEA

OF

OF

OF

Michael Saunders was one of the bigger disappointments in 2011 after he hit 10 home runs with 33 RBI in just 289 at-bats the year before. He was able to get back on track in 2012, however, as he became a fixture in the lineup for the Mariners. He set career highs in almost every major category as he hit 19 homers with 57 RBI and 21 stolen bases in 507 at-bats. While his .247 average was not that impressive, it was more than 20 points above his career mark and his .432 slugging percentage helped make up for it a bit. The 26-year-old could just be scratching the surface of his power potential and with the fences being moved in at Safeco Field, it would seem another solid campaign is in the offing. Target Saunders in AL-only formats and some deeper mixed leagues on Draft Day, but he could also be a sleeper in some mixed Fantasy leagues.

Year	AB	R	Н	HR	RBI	SB	BA	Roto Rank
2013 (proj)	555	78	137	23	67	18	0.247	204
2012	507	71	125	19	57	21	0.247	121
2011	161	16	24	2	8	6	0.149	838

### Jordan Schafer, ATL

Jordan Schafer displayed nice speed in his first full season with the Astros but struggled at the plate. He batted .262 with 14 stolen bases and 26 runs scored in his first 45 games before his numbers fell off drastically. Schafer would hit just .152 over his final 61 games and finished the year with a .211 average and 27 stolen bases. The 26-year-old was claimed off waivers by the Braves in the offseason and will compete to be a reserve outfielder this spring. Schafer, who played for Atlanta from 2009-2011, has the speed to make a difference in Fantasy but since he will likely not see regular at-bats in 2013, plan on leaving him for deeper NL-only formats on Draft Day.

Year	AB	R	Н	HR	RBI	SB	BA	Roto Rank
2013 (proj)	205	29	47	2	12	16	0.229	555
2012	313	40	66	4	23	27	0.211	333
2011	302	46	73	2	13	22	0.242	351

#### Nate Schierholtz, CHC

OF

This offseason, the Cubs signed Nate Schierholtz to a one-year, \$2.25 million deal, and he stands to get the bulk of the playing time in right field. According to Baseball-Reference, the most similar active player to Schierholtz is Padres' outfielder Chris Denorfia, and that tells you what you need to know about Schierholtz's prospects as an everyday player. Both players have been parttimers for most of their careers, and Denorfia has at least had a couple of seasons with double-digit steals. Should Brett Jackson or Jorge Soler be ready for the majors at some point this season, Schierholtz would be the obvious candidate to make way for one of them in the Cubs' outfield. Even if he does start for the whole season, Schierholtz is an option for NL-only leagues at best.

Year	AB	R	Н	HR	RBI	SB	BA	Roto Rank
2013 (proj)	430	56	117	10	56	6	0.272	321
2012	241	20	62	6	21	3	0.257	544
2011	335	42	93	9	41	7	0.278	284

#### Skip Schumaker, LAD

Skip Schumaker had been as much of a mainstay for the Cardinals as any player since Albert Pujols left, having gotten semi-regular playing time at either left field or second base since 2008. But with his at-bats dwindling in recent years, the Cardinals decided this offseason that they no longer had a need for him, shipping him to Los Angeles for a minor-leaguer. With the star-studded Dodgers, Schumaker could potentially have a resurgence of sorts. Not only will he provide insurance for Carl Crawford, who's recovering from Tommy John surgery, but he could potentially emerge as the better half of a lefty-righty platoon with 35-year-old Mark Ellis at second base. Of course, Schumaker's lack of power or speed limits his appeal to NL-only leagues, but if he gets to bat in the right spot in that lineup, he could be a sneaky middle infielder in those formats.

Year	AB	R	Н	HR	RBI	SB	BA	Roto Rank
2013 (proj)	372	46	102	3	36	2	0.274	441
2012	272	37	75	1	28	1	0.276	463
2011	367	34	104	2	38	0	0.283	424

#### Seth Smith, OAK

deeper mixed leagues and AL-only formats.

DH/OF Having been traded from one of the majors' best hitting environments (Coors Field) to one of the worst (O.co Coliseum) prior to last season, Seth Smith figured to lose some power in the move. Sure enough, he slugged just .392 in his games at Oakland, but he raised that mark to .444 on the road. That figure would have been even higher if he hadn't struck out in 28 percent of his road atbats. Owners can be comforted in knowing that Smith didn't lose much power overall, and he looks to be a strong candidate for a batting average rebound. However, after yet another season of poor production against lefties (.157/.250/.271), don't expect Smith to face southpaws very often. The hit that his playing time will take as a result means that Smith should only be used in

Year	AB	R	Н	HR	RBI	SB	BA	Roto Rank
2013 (proj)	406	59	105	15	54	5	0.259	316
2012	383	55	92	14	52	2	0.240	282
2011	476	67	135	15	59	10	0.284	123



**2B/OF** 

#### Travis Snider, PIT

Travis Snider had an interesting season in 2012. After losing out on the starting left field job in Toronto, he began the year in the minors, where he tore up lesser pitching. He would eventually get called up in July but was traded to the Pirates shortly after. Snider batted .250 with just one homer and nine RBI in 50 games in Pittsburgh and was forced to miss time toward the end of the season due to a hamstring injury. The 24-year-old is expected to compete for playing time in right field during the spring and has the potential to be a viable option in Fantasy with a full season of at-bats. Snider is worth targeting in deeper Fantasy formats on Draft Day but owners in mixed leagues should take more of a wait-and-see approach with him.

Year	AB	R	Н	HR	RBI	SB	BA	Roto Rank
2013 (proj)	480	60	119	17	66	7	0.248	305
2012	164	23	41	4	17	2	0.250	592
2011	187	23	42	3	30	9	0.225	473

#### Alfonso Soriano, CHC

OF

OF

Alfonso Soriano had a huge bounce-back campaign for the Cubs last season as he posted his best numbers since 2005. He batted .265 with 15 home runs and 48 RBI in the first half before picking up his run production after the All-Star break, finishing with 32 homers and 108 RBI. While he struck out 153 times, his .262 average was his best mark since 2008 and he slugged .499. The 37-year-old still has two years left on the eight-year, \$136 million deal he signed in 2007 but his ability to hit for power and drive in runs makes Soriano a reliable option in Fantasy. The Cubs could try and move him before the trade deadline, but if such a move sends him to a contender, that would only help his value. While he doesn't have the speed to steal 30-40 bases anymore, owners should plan on targeting Soriano in the middle-to-late rounds on Draft Day.

Year	AB	R	Н	HR	RBI	SB	BA	Roto Rank
2013 (proj)	510	58	128	28	86	4	0.251	279
2012	561	68	147	32	108	6	0.262	52
2011	475	50	116	26	88	2	0.244	139

### Denard Span, WAS

After five seasons of dealing with head injuries and underwhelming steals totals, the Twins shipped Denard Span to Washington in the offseason, where he'll get a chance to restore a career that once showed such promise. The good news for him is he appeared to bounce back last year from the severe concussion that sidelined him for half of 2011. The bad news is it didn't compel him to steal any

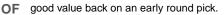
sidelined him for half of 2011. The bad news is it didn't compel him to steal any more bases. His 17 last year were the fewest he's had in a 500-at-bat season, and he's never had more than 26. Why he didn't run more for a Minnesota team that typically had to manufacture runs during his stay there is a question that could determine whether or not he's worth the trouble now that he's in a new environment. If the environment was the problem, great. He's a genuinely sleeper in Fantasy. If the player's mindset was the problem, you can bet Span won't be inclined to run any more with Bryce Harper and Ryan Zimmerman hitting behind him. If nothing else, Span's move to Washington should mean a higher number of runs scored, and that, combined with his above-average walk rate and improving extra-base pop should make him a fringe outfielder in mixed leagues, particularly Head-to-Head formats.

Year	AB	R	Н	HR	RBI	SB	BA	Roto Rank
2013 (proj)	600	85	165	6	49	21	0.275	280
2012	516	71	146	4	41	17	0.283	181
2011	284	37	75	2	16	6	0.264	463

### **Giancarlo Stanton**, MIA

OF

After the Marlins' blockbuster offseason trade with the Blue Jays, Giancarlo Stanton remains as the only proven producer in Miami's lineup. That won't do much for his run production, but even with a weaker lineup around him, Stanton should emerge as a top 10 Fantasy outfielder this season. With knee and oblique issues limiting him to 123 games, the slugger clubbed 37 home runs and 30 doubles while posting a career-high .290 batting average. The 2012 Marlins were not exactly an offensive juggernaut, but Stanton drove in 86 runs while scoring 75 times, so however the 2013 lineup shapes up, owners can count on Stanton to produce in all of the 5x5 categories, aside from stolen bases. Only another injury-marred season can prevent Stanton from offering



Year	AB	R	Н	HR	RBI	SB	BA	Roto Rank
2013 (proj)	530	92	154	46	108	7	0.291	15
2012	449	75	130	37	86	6	0.290	36
2011	516	79	135	34	87	5	0.262	56

#### Drew Stubbs, CLE

Drew Stubbs took a step back in 2012, watching his batting average plummet for the third consecutive season (.267 in 2009, .255 in 2010, .243 in 2011, .213 in 2012) as his steals, home runs, doubles and OPS all tumbled, as well. Granted, Stubbs played in 22 fewer games in 2012 than he did in 2011, which contributed to the dip in the stats, but the 28-year-old is still heading in the wrong direction. With an offseason trade sending him to a much larger home field in Cleveland, the outlook for Stubbs looks a little less rosy. He's still a threat for 20/30 every year, but with his average dropping to scary depths (not helped by a horrid finish, as Stubbs hit just .178 with one home run over the last 52 games), his owners have to wonder if the peaks are worth the valleys. The move to Cleveland will likely sap some of his power, but it could also up his doubles and steals, so it could all even out in the end. Still, Stubbs should be a late-round pick in most leagues, buoyed by that stolen base potential.

Year	AB	R	Н	HR	RBI	SB	BA	Roto Rank
2013 (proj)	515	79	120	13	48	28	0.233	285
2012	493	75	105	14	40	30	0.213	165
2011	604	92	147	15	44	40	0.243	63

#### Ichiro Suzuki, NYY

OF

OF

Ichiro Suzuki had a very interesting 2012. Stuck on a Seattle team that was going nowhere, Suzuki, batting .261 in 402 at-bats, was traded to the Yankees just before the trade deadline. He became a different player in 67 games for New York -- or, to be more precise, he became the Ichiro of old. A .322 average, 13 doubles, five home runs and 14 steals in 227 at-bats. Over a full season, those stats would have put him back at over 200 hits (2011 was the first time in his major league career he didn't reach that number), with about 14 home runs and 40 steals. With Suzuki bailing on the World Baseball Classic, the 39-year old should be fresh for the 2013 season. And with the Yankees deciding to resign him, don't be surprised if you see Suzuki have another vintage year, with a possible boost in power numbers thanks to Yankee Stadium's short right-field porch -- five of Suzuki's nine home runs came at Yankee Stadium last season. There's talk of a platoon, but we're treating Suzuki as a full-time player for now; even at 39, he's still a threat for 190-200 hits and a good amount of steals. This makees Suzuki a bargain in the later rounds of drafts.

Year	AB	R	Н	HR	RBI	SB	BA	Roto Rank
2013 (proj)	670	85	192	8	59	26	0.287	152
2012	629	77	178	9	55	29	0.283	86
2011	677	80	184	5	47	40	0.272	71

### Ryan Sweeney, CHC

OF

Ryan Sweeney was another hard-luck Red Sox story in 2012, battling injury while trying to carve out a role in the Boston outfield. While he had the second-highest doubles total in his career (19) over his 63-game stint last season, his average dipped to the lowest mark (.260) since his rookie year, and he didn't steal any bases or hit any home runs. The frustration was apparent when Sweeney's season ended after he punched a door and broke a knuckle in July. Non-tendered by the Sox in November, Sweeney will likely catch on with another team as a bench player, in line for about 300 at-bats. He doesn't have much value outside of single-league formats.

Year	AB	R	Н	HR	RBI	SB	BA	Roto Rank
2013 (proj)	257	32	71	1	26	1	0.276	579
2012	204	22	53	0	16	0	0.260	671
2011	264	34	70	1	25	1	0.265	503



#### Nick Swisher, CLE

#### 1B/DH/OF

OF

OF

OF

Nick Swisher continued his remarkably consistent play in 2012, hitting .272 with 24 home runs and 93 runs batted in. He scored 75 runs and tied a career-high with 36 doubles. Over the last three years, Swisher has averaged 25 home runs, 89 RBI and hits at about a .274 rate. Pick nearly any offensive stat and Swisher came close to that three-year average last season. At 32, Swisher is about to begin the downside of his peak, but he's shown enough consistency to believe that he will at least come close to these numbers no matter where he lands. The move to Cleveland in 2013 -- out of cozy Yankee Stadium -- may initially look like a cause for concern, but Swisher actually hit more home runs on the road in 2013, so it's not an end-all, be-all. Expect 2012-type numbers from Swisher in 2013 -- he's at least earned that much based on his solid performances the last few seasons. He makes for a nice middle round pick on Draft Day.

Year	AB	R	Н	HR	RBI	SB	BA	Roto Rank
2013 (proj)	535	80	140	22	88	1	0.262	231
2012	537	75	146	24	93	2	0.272	93
2011	526	81	137	23	85	2	0.260	96

### Jose Tabata, PIT

Jose Tabata had yet another disappointing campaign in 2012, posting his lowest numbers in the majors to date. He batted just .230 in 72 games before being sent to the minors in early July. He would hit slightly better after returning in mid-August and ended the year with three home runs and 16 RBI while batting .243 in 333 at-bats. Tabata has not done much for owners after his impressive callup in 2010 -- when he batted .299 -- and will fight to be the fourth or fifth outfielder during spring training. While the 24-year-old might still have some decent upside, plan on ignoring Tabata in all but NL-only formats on Draft Day.

Year	AB	R	Н	HR	RBI	SB	BA	Roto Rank
2013 (proj)	357	52	98	4	24	14	0.275	383
2012	333	43	81	3	16	8	0.243	461
2011	334	53	89	4	21	16	0.266	298

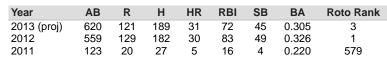
#### Eric Thames, SEA

Eric Thames won the starting job in left field out of the spring for Toronto in 2012 but was sent to the minors after batting .243 with three homers and 11 RBI over the first 46 games. He would go on to tear up pitching at Triple-A Las Vegas before being traded to the Mariners at the deadline. Thames saw steady playing time down the stretch but the change of scenery did not help his offense as he hit just .220 in 40 games in Seattle. The 26-year-old has shown some decent pop in his time in the majors and will compete for the starting job in right field during spring training. Given his inconsistencies through 181 career games, however, plan on leaving Thames for AL-only formats on Draft Day.

Year	AB	R	н	HR	RBI	SB	BA	Roto Rank
2013 (proj)	316	42	78	10	31	2	0.247	462
2012	271	27	63	9	25	1	0.232	528
2011	362	58	95	12	37	2	0.262	280

### Mike Trout, LAA

For as highly regarded of a prospect as he was, competing with Bryce Harper for top honors coming into the season, Mike Trout's ascension to superstar status happened sooner than anyone would have expected in 2012. It allowed him not only to capture AL Rookie of the Year but also to push Miguel Cabrera, the first Triple Crown winner in over 40 years, for MVP honors. From a Fantasy perspective. Trout legitimately was the best player in baseball from the time of his promotion in late April, averaging more Head-to-Head points per game than Cabrera, Ryan Braun or anyone else. For most people, the .326 batting average and MLB-leading 49 steals probably stand out the most, but perhaps the most telling stat -- the one most talent evaluators didn't expect him to achieve until much later in his career -- was the 30 homers. What kind of 20-year-old hits 30 homers? What kind of .326 hitter hits 30 homers? What kind of 49-steals guy hits 30 homers? What Trout did in 2012 would have been historic even if it wasn't his rookie season, but because it was, who knows how good he can become? True, Trout did hit .269 over his final 37 games, which may suggest he's due for a regression of sorts in 2013. But how much would he have to regress not to merit a top-five pick? A lot. The answer is a lot.



#### Mark Trumbo, LAA

1B/DH/OF

For a while in 2012, Mark Trumbo made the Angels' offseason decision to pay Albert Pujols \$240 million look downright silly. The displaced first baseman was the one putting up All-Star numbers, forcing the Angels to carve out a spot in the outfield for him by hitting .311 with 26 homers and a .995 OPS in his first 82 games. But then came his final 62 games, when he hit .213 with six homers and a .561 OPS. So what happened? Well, the easiest explanation is that Trumbo developed back spasms related to a rib injury on July 29 -- right about the time his season-ending slump began. Of course, that's also the oversimplified explanation. Most likely, Trumbo's miserable second half was also the product of a long overdue regression to the mean. The Angels signed Pujols because they identified Trumbo as an all-or-nothing slugger whose streakiness was offset by all the home runs he would hit. It just so happened the streakiness was more extreme than anyone would have imagined. True, we obviously don't know what would have happened if not for the back issues, but considering Trumbo posted a 153-to-36 strikeout-to-walk ratio, you have to believe a .260ish batting average is on the high end of what he's able to sustain over a full season. If his 30-plus home runs are worth it to you, feel free to target him with a middle-round pick.

Year	AB	R	Н	HR	RBI	SB	BA	Roto Rank
2013 (proj)	570	69	152	35	102	3	0.267	111
2012	544	66	146	32	95	4	0.268	74
2011	539	65	137	29	87	9	0.254	81

### B.J. Upton, ATL

OF

With four straight seasons of a batting average below .250, Fantasy owners have likely given up waiting for B.J. Upton to hit for average. He had established a reputation for supplying steals and a moderate amount of power, making him a decent midrange outfield option in mixed leagues. In 2012, though, Upton just missed joining the 30-30 club, stealing 31 bases and homering 28 times. The career high in home runs could give Upton some extra credibility heading into 2013 drafts, but owners should be wary of raising their expectations too high. Upton went on a late-season power spree, hitting 19 of those homers in the season's final two months. He did hit flyballs at a higher rate during that span, hinting at a possible change in approach that could have paid off. However, it's still a very small sample on which to base a change in perceived value. Though it's possible he has taken a step forward in his development, he could just be the same old B.J. Upton. The move from Tampa Bay to Atlanta shouldn't impact his value much either, so the safe move is to wait until the middle rounds to draft him.

Year	AB	R	Н	HR	RBI	SB	BA	Roto Rank
2013 (proj)	550	80	129	22	76	32	0.235	114
2012	573	79	141	28	78	31	0.246	34
2011	560	82	136	23	81	36	0.243	35



#### Justin Upton, ATL

Justin Upton's on a disturbing every-other-season trend that -- good news! -has him due for a very good season in 2013. The problem with this, however, is that that players never finish neatly with the every-other-year thing -- they always break out of it. And if Upton repeats his 2010/2012 (decent) numbers and not his 2009/2011 (awesome) ones, owners may have used a high draft pick on stats they could have gotten in much later rounds. Upton has a ton of talent and potential, he just can't seem to be consistent with it. In 2012, he hit .280 with 17 home runs, 18 steals and 24 doubles. Good numbers, but not the .289/31/21/39 he compiled in 2011. Confusing, erratic, but full of potential, Upton has a chance to be great, it's just tough deciding if your Fantasy team is the best place to figure out whether Dr. Jekyll or Mr. Hyde will be showing up in 2013. However, we must now consider the X-factor of Justin playing alongside his older brother, B.J. every day in Atlanta, following a January trade. For now, we'll lean toward the, "it's good for him," side. Upton should be taken in the second or third round on Draft Day.

Year	AB	R	Н	HR	RBI	SB	BA	Roto Rank
2013 (proj)	580	110	165	26	82	17	0.284	39
2012	554	107	155	17	67	18	0.280	41
2011	592	105	171	31	88	21	0.289	16

### Will Venable, SD

By now, Will Venable has pretty well established what he's capable of delivering for Fantasy owners. He'll steal 20-25 bases and threaten for double-digit homers. His poor plate discipline will cause him to run hot and cold, though, finishing with a batting average somewhere below .270. The complete package would be halfway useful in Fantasy -- something along the lines of a left-handed-hitting Chris Young -- but of course, he doesn't play every day. As the better half of a lefty-righty platoon in the Padres outfield (with Chris Denorfia the leading man for the lesser role), Venable simply won't get the at-bats to measure up in mixed leagues. He'll be worth a waiver claim when he has the right matchups during one of his hot streaks, but on Draft Day, he's better left for NL-only leagues.

Year	AB	R	Н	HR	RBI	SB	BA	Roto Rank
2013 (proj)	400	59	101	10	43	22	0.253	304
2012	417	62	110	9	45	24	0.264	161
2011	370	49	91	9	44	26	0.246	181

#### Dayan Viciedo, CHW

Dayan Viciedo's power surge in 2012 was likely the real deal. His 25 home runs -- a career-high for the then-23-year-old, who had just 206 career at-bats before last season -- came after two seasons of 20 home runs in the minor leagues. And Viciedo wasn't one of those players who hit a bunch of home runs in the first half and then tailed off. He hit 14 in the first half and 11 in the second, with some other impressively stable splits surrounding his power: batting average (.255 first half/.256 second half), walks (14/14), RBI (39/39), OPS (.738/.750) and doubles (8/10). Viciedo had this breakout season very quietly. He had too many career at-bats to qualify for Rookie of the Year and owners may have dismissed his big May (.351 avg., eight home runs) when he followed up with a lackluster June (.179 avg., three home runs), never checking in again. If a player offering very real power and an OK average with no speed is part of your 2013 plan, you could do worse than Dayan Viciedo. He should be available in the later rounds of most drafts.

Year	AB	R	н	HR	RBI	SB	BA	Roto Rank
2013 (proj)	525	69	139	27	84	0	0.265	235
2012	505	64	129	25	78	0	0.255	149
2011	102	11	26	1	6	1	0.255	780

### Shane Victorino, BOS

For a four-year period from 2008 to 2011, Shane Victorino was an extra-base machine for the Phillies and as safe of a pick as you'd find in Fantasy. His surplus of doubles and triples combined with his lack of strikeouts made him especially valuable in Head-to-Head formats, where he'd consistently rank among the top 15 outfielders. Unfortunately, that productive period began at such a late point in his career that it's likely nearing an end now. Victorino never did snap out of an early-season cold spell that had him hitting only .250 at the



end of May last year, and just when he looked like he may have turned the corner in mid-July, hitting .385 during a 14-game stretch, the Phillies shipped him to the Dodgers, sending him from one of the best hitter's parks to one of the worst. Is that why he never came around, or was it simply a case of his skills eroding at age 31? Now that he's in Boston, where he'll have to contend with the Green Monster from the right side of the plate and a deep fence from the left side, his line-drive stroke likely won't be able to generate the power it did in Philadelphia, which should only hasten his decline. Victorino is still a good source of steals, but with so many question marks entering his age-32 season, he's more like top-25 outfielder than a top-15 option.

Year	AB	R	Н	HR	RBI	SB	BA	Roto Rank
2013 (proj)	580	78	152	14	64	43	0.262	90
2012	595	72	152	11	55	39	0.255	89
2011	519	95	145	17	61	19	0.279	58

#### Vernon Wells, NYY

OF

OF

OF

OF

Vernon Wells is a wealthy man. Unfortunately, as he plays out the final two years of the seven-year, \$126 million deal he signed in 2008, he's not one in high demand. Hearing nothing but crickets on the trade market, the Angels are inclined to stick with Wells for the time being even though they have nowhere to play him with the emergence of Mike Trout last season and the arrival of Josh Hamilton this offseason. For stretches last year, Wells got to be the lesser half of a lefty-righty platoon with designated hitter Kendrys Morales, but with Peter Bourjos looking for at-bats with Morales' departure this offseason, Wells might end up being strictly a reserve this year. It's not like his performance merits anything more than that. Though his low strikeout rate once made him a candidate for a high batting average to go along with 25-30 homers, his .222 mark over the last two seasons (not to mention .249 over the last four) suggests those days are long gone. At age 34, Wells' skills have eroded to the point that he profiles more as a fourth outfielder -- something along the lines of a Ben Francisco. Maybe he still has some low-end appeal in AL-only leagues, but that's about it.

Year	AB	R	н	HR	RBI	SB	BA	Roto Rank
2013 (proj)	446	58	109	22	61	6	0.244	303
2012	243	36	56	11	29	3	0.230	423
2011	505	60	110	25	66	9	0.218	173

#### Jayson Werth, WAS

OF

Jayson Werth missed roughly half of the 2012 season with a broken wrist, but even when he was healthy enough to play for the Nationals he didn't provide Fantasy owners much in the way of home runs or RBI. The player who hit 36 homers and drove in 99 runs with the Phillies in 2009 seemed like a distant memory, as he produced only five homers and 35 RBI in 81 games. It would be convenient to blame Werth's wrist injury for the lack of firepower, but when he came off the disabled list in early August, he produced his best month, hitting .358 with nine doubles. Werth did hit .300 with a .387 on-base percentage for the season, so he didn't leave his owners completely empty-handed. However, with a second straight season of diminished power numbers, Werth's status as a top 40 outfielder is shaky at best. He is still a threat to steal 20-plus bases, so he's a decent use of a late round pick in standard mixed Rotisserie leagues.

Year	AB	R	Н	HR	RBI	SB	BA	Roto Rank
2013 (proj)	550	73	140	19	66	13	0.255	281
2012	300	42	90	5	31	8	0.300	308
2011	561	69	130	20	58	19	0.232	129

#### Josh Willingham, MIN

#### DH/OF

Just when you think the days of players producing career-best numbers in their mid-30s are over, a guy like Josh Willingham comes along to remind us just how unpredictable baseball can be. It's not like he was a nobody prior to 2012. He was coming off a season in Oakland in which he swatted a career-high 29 homers, giving him at least 20 in four of his last six seasons. But he was on a completely different level last year, his 35 homers ranking ninth in all of baseball. Throughout his career, Willingham has had stretches when he looked like he might become that type of player, but he'd inevitably hit .185 one month, bringing his numbers back down to size. Naturally, then, Fantasy owners kept waiting for the cold streak to arrive last year, but it never did. Willingham just kept on slugging. Perhaps the performance was what he would have been doing all along if he hadn't encountered so many back problems in his career. Hey, the 145 games Willingham played last year were a career high. But even if that's the case, he's still likely to take a step back this year. What are the chances of him ducking injuries again, at age 34? Even though he ranked among the top 10 outfielders in 2012, the risk of regression makes Willingham no better than a top-30 option to begin 2013.

Year	AB	R	н	HR	RBI	SB	BA	Roto Rank
2013 (proj)	500	78	127	32	100	1	0.254	134
2012	519	85	135	35	110	3	0.260	33
2011	488	69	120	29	98	4	0.246	85

#### Chris Young, OAK

After exploding out of the gate, hitting .410 with five home runs through his first 11 games, Chris Young's 2012 season fell apart in dramatic fashion. He went on the disabled list with a shoulder injury and had a hard time getting back on track once he returned for the Diamondbacks. Even with a hot streak after the All-Star break, Young hit just .206 from the time he returned from the DL on May 18 until the end of the season. He also missed most of September with a quadriceps injury. This offseason he was dealt to Oakland, where his playing time could be jeopardized by a crowded outfield situation. Young will be part of a rotation that includes Yoenis Cespedes, Josh Reddick and Coco Crisp, so everyday play appears unlikely, especially since Cespedes and Reddick don't figure to sit often. Even if Young rebounds from 2012's disaster, he is best saved for your AL-only rosters.

Year	AB	R	н	HR	RBI	SB	BA	Roto Rank
2013 (proj)	440	61	105	17	56	12	0.239	308
2012	325	36	75	14	41	8	0.231	330
2011	567	89	134	20	71	22	0.236	76

#### Delmon Young, PHI

DH/OF

OF

What many observers probably remember best about Delmon Young's 2012 season with the Tigers was his arrest for aggravated harassment. Young certainly didn't provide many memorable moments on the field, as he turned in another season with a sub-.270 batting average and middling power. At age 27, there is still some hope that Young can rediscover the power that he has shown at times, but as he enters his peak years, owners may just have to accept that he is not going to be a 20-homer threat. It's more realistic to expect a rebound in his batting average, as Young routinely flirted with a .290 average or better earlier in his career. He needs to reverse last season's increases in strikeouts and popouts, but that's not a tall order for someone at this stage of his career. The Phillies will give Young a chance to crack their starting outfield, though the start of his season could be delayed by his recovery from offseason ankle surgery. He is worth considering in deeper mixed leagues and NL-only formats.

Year	AB	R	Н	HR	RBI	SB	BA	Roto Rank
2013 (proj)	539	62	150	17	83	2	0.278	287
2012	574	54	153	18	74	0	0.267	188
2011	473	54	127	12	64	1	0.268	215

Eric Young, COL

OF

Eric Young has speed, good contact skills and a knack for drawing walks, but those qualities are not enough to elevate him above fifth-outfielder status in Colorado. Barring a trade, Young will have a hard time exceeding the 196 plate appearances he received last year, but he will still be relevant in deep Fantasy leagues. Despite having played only 256 games over his four seasons, Young



has swiped 62 bases. His help in that category alone makes Young someone whom NL-only Rotisserie owners could target on Draft Day.

Year	AB	R	Н	HR	RBI	SB	BA	Roto Rank
2013 (proj)	181	32	48	1	11	19	0.265	473
2012	174	36	55	4	15	14	0.316	337
2011	198	34	49	0	10	27	0.247	361

#### Ben Zobrist, TB

2B/OF/SS

For the past few years, Ben Zobrist has received respect on draft day due to having decent power for a second baseman. The Rays have split Zobrist's time between second base and the outfield over the last five seasons, but many Fantasy owners wouldn't think of using Zobrist in the outfield when his production stacks up so well against most second basemen. At least in Head-to-Head formats, Zobrist didn't just produce well for a middle infielder last season; he was just plain good, as he ranked ninth among all outfielders in standard scoring. Zobrist's mediocre batting average did hold him back in Rotisserie leagues, where he failed to crack the top 30 outfielders, but his penchant for hitting doubles and drawing walks was rewarded in points leagues. Because this season he will be eligible at shortstop as well as second base and outfield, Zobrist should be a hot commodity in the early rounds. Though he doesn't excel in any single category, Zobrist can be counted on for help in virtually every category aside from batting average.

Year	AB	R	н	HR	RBI	SB	BA	Roto Rank
2013 (proj)	560	85	150	21	78	17	0.268	59
2012	560	88	151	20	74	14	0.270	77
2011	588	99	158	20	91	19	0.269	33

# **Designated Hitter**

### Adrian Beltre, TEX

Adrian Beltre continued crushing the ball in 2012, hitting .321 with 36 home runs, 33 doubles and scoring 95 runs. And he added a stolen base for good measure. Among third basemen, Beltre is elite, a staple in the top four alongside Miguel Cabrera, Evan Longoria and David Wright. His five-year stint in Seattle, in which Beltre hit .266 with about 21 home runs per season, seems like a distant memory and aberration at this point. Thee's logic behind thinking Beltre may regress a little in 2013 -- he turns 34 in April and will have some significant punch dropped from the lineup around him with the expected defections of Josh Hamilton and Mike Napoli -- but Beltre still brings both power and average to the table. He should be off the board early in drafts this season.

Year	AB	R	Н	HR	RBI	SB	BA	Roto Rank
2013 (proj)	585	91	178	32	95	1	0.304	46
2012	604	95	194	36	102	1	0.321	9
2011	487	82	144	32	105	1	0.296	32

Lance	Berkman,	TEX

1B/DH

1B/DH

3B/DH

After a resurgent 2011 in which he re-entered the MVP discussion with his best all-around numbers in three years, Lance Berkman got a painful reminder of his 36 years of age last May, when he tore the meniscus in his right knee. He then got another reminder in early August when, after a two-month rehabilitation from surgery, he went back on the DL with inflammation in the same knee. At that point, he was pretty much thinking retirement. But then the Rangers came knocking late in the offseason, offering him eight figures and a chance to become a full-time DH. The transition to DH isn't always a seamless one, but in theory, this move has the potential to restore Berkman's Fantasy value. Injuries have been the main thing slowing him down the last four years. When healthy, he's still a .900-OPS guy, as he showed in 2011. The move to Texas reduces his risk of injury by keeping him off the field and puts him back in an extremely hitter-friendly environment. Of course, a regression for the 37-year-old would render all the benefits of the DH spot moot, but as long as you hold off on drafting Berkman until the late rounds, he could prove to be a worthwhile gamble.

Year	AB	R	Н	HR	RBI	SB	BA	Roto Rank
2013 (proj)	324	50	90	16	53	2	0.278	323
2012	81	12	21	2	7	2	0.259	734
2011	488	90	147	31	94	2	0.301	30

### Billy Butler, KC

After watching him linger in the 15-20 homer range for three years, perhaps you decided Billy Butler had already peaked as a power hitter and was little more than expensive source of batting average and doubles. Oh, ye of little faith. Butler arrived relatively early in his professional career, so he was still in his early 20s for most of those 15-to-20-homer seasons. Upon turning 26 in 2012, which some talent evaluators consider the beginning of a player's peak years, he peaked with 29 home runs. It wasn't the most unexpected turn of events. The scouts had predicted he would hit for power when he was coming up through the minors. It caught many Fantasy owners by surprise, though, just because it hadn't happened yet. Furthermore, the homers were distributed fairly evenly from start to finish, which adds some legitimacy to the breakout, and Butler achieved the new heights in power without sacrificing the batting average that made him such a highly regarded Fantasy option in the first place. Now that average and power are both in his arsenal, not much separates him from the elite first basemen -- that's right, he's eligible at first base -- like Prince Fielder and Adrian Gonzalez. He'll go a couple rounds later just because he lacks their track record, but clearly, "expensive" no longer applies to Butler entering 2013.

Year	AB	R	н	HR	RBI	SB	BA	Roto Rank
2013 (proj)	600	70	182	25	102	2	0.303	103
2012	614	72	192	29	107	2	0.313	27
2011	597	74	174	19	95	2	0.291	70

### **Chris Carter**, HOU

1B/DH/OF

As a minor leaguer, Chris Carter showed impressive power, but he was also strikeout-prone. Up until last season, Carter failed to produce during his major league callups with Oakland, as he made too little contact, and he didn't produce the power to make up for it. In 2012, Carter finally started to make good



on his potential. His 83 strikeouts in 218 at-bats held his batting average down to .239, but in that limited playing time, he blasted 16 home runs and drove in 39 runs. Carter played well enough that he served as the A's starting first baseman for much of the second half of the season before eventually settling into a platoon with Brandon Moss. Now with the Astros, Carter has a chance to expand his playing time even further, getting opportunities to play at first base, left field and designated hitter. He probably won't get enough at-bats to be relevant in standard mixed leagues, but Carter is worth targeting in any format deeper than that.

Year	AB	R	Н	HR	RBI	SB	BA	Roto Rank
2013 (proj)	400	63	92	25	68	3	0.230	301
2012	218	38	52	16	39	0	0.239	341
2011	44	2	6	0	0	0	0.136	1369

#### Yoenis Cespedes, OAK

DH/OF

Not everyone was sold on Yoenis Cespedes when the Athletics signed him to a four-year, \$36 million deal last offseason, as some observers thought he might need some time in the minors before making an impact in the majors. To the contrary, Cespedes hit the ground running, homering in three of his first four games with Oakland. He did miss significant amounts of time in May and June with hand and hamstring injuries, and ultimately, he was limited to 129 games. When Cespedes played, though, he helped owners with power and run production, and he also finished with a .292 batting average and 16 stolen bases. Cespedes has the tools to produce like a top 20 outfielder, though he could fall short of that select group if injuries sideline him again. While owners may look to target an outfielder with a more established track record of staying healthy, it is still worthwhile to go after Cespedes with a pick in the early rounds.

Year	AB	R	Н	HR	RBI	SB	BA	Roto Rank
2013 (proj)	530	81	161	27	96	19	0.304	38
2012	487	70	142	23	82	16	0.292	50

### Coco Crisp, OAK

DH/OF

By now, Fantasy owners know that if they draft Coco Crisp, two things will be inevitable: stolen bases and extended time spent on the disabled list. Crisp endured a variety of injuries and ailments again in 2012, including an ear infection and pinkeye, and he was limited to 120 games in his third season with Oakland. However, Crisp did make good on the other part of the bargain, as he swiped 39 bases in 43 tries. He won't necessarily hit for average or with much power, and with missed time being almost a certainty, owners can't count on a high run or RBI total either. Because Crisp consistently delivers steals, he can be drafted as a top 50 outfielder in Rotisserie formats, in which playing time is not as important. Head-to-Head owners, however, can take a pass on Crisp outside of deeper leagues.

Year	AB	R	Н	HR	RBI	SB	BA	Roto Rank
2013 (proj)	425	63	113	9	46	40	0.266	205
2012	455	68	118	11	46	39	0.259	97
2011	531	69	140	8	54	49	0.264	55

#### Chris Davis, BAL

On the one hand, you could argue Chris Davis did what he always does in 2012, posting a pathetic 169-to-37 strikeout-to-walk ratio that kept his on-base percentage below .330 and led to one especially long cold streak. But on the other hand, he hit 33 homers, which is, you know, awesome. He hadn't even hit 20 since 2009. The key was getting off to a hot start. After the way Davis hit in April and May, the Orioles were willing to stick with him during that two-month drought from June 15 to Aug. 17 in which he hit .187 with a .551 OPS, and he rewarded them by hitting .326 with 15 home runs and a 1.104 OPS over his final 36 games. Unfortunately, because those end-of-the-year numbers are so fresh on the minds of Fantasy owners, particularly the ones who had or faced Davis in the playoffs, they have the potential to inflate his value on Draft Day. He may very well hit 30 homers again if the Orioles are willing to ride out his peaks and valleys, but he isn't going to avoid the valleys, not with that strikeout-to-walk rate. Because his 2012 performance, as good as it was, was only good enough to make him the No. 22 first baseman in Head-to-Head leagues, your best bet is to treat Davis as a cheap source of power worth drafting in the later rounds.

Year	AB	R	Н	HR	RBI	SB	BA	Roto Rank
2013 (proj)	510	73	139	32	90	2	0.273	131
2012	515	75	139	33	85	2	0.270	79
2011	199	25	53	5	19	1	0.266	526

### Ryan Doumit, MIN

### C/DH/OF

During his career in Pittsburgh, Ryan Doumit had stretches where he looked like one of the better offensive catchers in baseball, but every year, some collision or foul tip would force him to miss an extended period of time, making him a nonfactor in Fantasy. The move to Minnesota last year promised to keep him on the field by giving him starts at other positions, such as DH and the outfield, and it delivered. His 134 games were a career high. So were his 484 at-bats. As a result, he posted career bests in both home runs (18) and RBI (75), emerging as a top-10 Fantasy catcher. Of course, he won't get drafted as a top-10 catcher in 2013. What he achieved last year was probably the limit of his potential, so Fantasy owners will naturally flock to those with more upside. Plus, Doumit is still an injury risk as he approaches his 32nd birthday. Still, the likelihood of him falling out of the top 15 on Draft Day shows just how deep the position has become. In leagues that use only one catcher slot, he's an ideal player to grab in the last round or two. He's more like a middle-rounder in two-catcher leagues.

Year	AB	R	н	HR	RBI	SB	BA	Roto Rank
2013 (proj)	485	60	132	16	69	0	0.272	87
2012	484	56	133	18	75	0	0.275	176
2011	218	17	66	8	30	0	0.303	442

### Adam Dunn, CHW

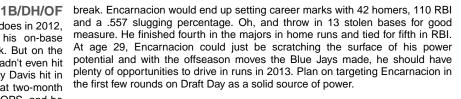
### 1B/DH

It's almost like 2011 never happened for Adam Dunn. Riding a streak of seven straight seasons with 38 or more home runs, Dunn signed with the White Sox before the 2011 season and completely bottomed out, hitting 11 home runs with a .159 average in 415 at-bats. And then 2012 arrived, and Dunn, with the help of hitting coach Don Cooper, began mashing the ball again. His 41 home runs were the most since 2004, when he hit 46. He led MLB in both walks and strikeouts. His average flirted with the Mendoza Line, finally finishing at .204. and the 6-foot-6, 285-pound designated hitter/first baseman even stole two bases. Dunn would be lucky, at this point, to see his average get anywhere close to his .240 lifetime mark, but you aren't drafting Dunn for that aspect of his game. He's pure power. And now that he's fixed whatever ailed him in 2011, he seems primed to maybe even improve on those numbers in 2013, with some momentum hopefully carrying over to this spring. He makes for a decent selection toward the end of the middle rounds in most drafts.

Year	AB	R	Н	HR	RBI	SB	BA	Roto Rank
2013 (proj)	545	83	112	36	91	0	0.206	248
2012	539	87	110	41	96	2	0.204	88
2011	415	36	66	11	42	0	0.159	647

### Edwin Encarnacion, TOR

Edwin Encarnacion finally had the breakout Fantasy owners had been waiting for in 2012, as he became an elite producer. He batted .295 with 23 home runs and 58 RBI in the first half and continued his power surge after the All-Star



Year	AB	R	Н	HR	RBI	SB	BA	Roto Rank
2013 (proj)	565	87	153	36	100	10	0.271	57
2012	542	93	152	42	110	13	0.280	6
2011	481	70	131	17	55	8	0.272	134

### Ben Francisco, NYY

DH/OF

DH

Ben Francisco toiled for the Blue Jays, Astros and Rays in 2012, and he failed to hit as high as .250 or post an on-base percentage as high as .300 at any of the stops. Francisco has also lost some of the power he possessed back when he was with the Indians and Phillies, as his flyball rate has dropped steadily over the years. He is a free agent this offseason, but he should be able to find a job with a team looking for a right-handed bat to fit into an outfield platoon. Between the limited playing time he is likely to see and his declining skill set, Francisco is only worth a look in deep league-specific formats.

Year	AB	R	Н	HR	RBI	SB	BA	Roto Rank
2013 (proj)	207	21	51	5	26	4	0.246	609
2012	192	14	46	4	15	0	0.240	713
2011	250	24	61	6	34	4	0.244	457

### **Travis Hafner**, NYY

Free agent designated hitter Travis Hafner started 2012 strong, with a .295 average, two home runs and 17 walks through April for Cleveland. And then the familiar refrain of injury struck, limiting Hafner to just 66 total games. His average dipped to .228 after positing a promising .277 over the previous three years. But you aren't rostering Hafner for his batting average. He hasn't played in 150 games since 2007, and that doesn't figure to change with the Yankees, who will need to make the DH spot available from time to time to rest all their aging incidence. Without agence Heffer in the determined the action of the spot available from time to rest all their aging incidence.

who will need to make the DH spot available from time to time to rest all their aging infielders. Without games, Hafner isn't getting Fantasy owners home runs. He's gone from a 40-home run threat to a 40-games played threat, and until he can shake that tendency, he isn't worth much at a position that offers no flexibility. He makes for a risky late-round power source in AL-only leagues.

Year	AB	R	Н	HR	RBI	SB	BA	Roto Rank
2013 (proj)	313	37	84	13	47	1	0.268	394
2012	219	23	50	12	34	0	0.228	467
2011	325	41	91	13	57	0	0.280	262

### Raul Ibanez, SEA

DH/OF

In just 384 at-bats last season, Raul Ibanez managed 19 home runs, 62 RBI and even stole three bases. He will likely be remembered for his postseason heroics, where he hit three huge home runs and batted .318, but Ibanez was a very solid platoon member for New York in 2012, finishing the season with more home runs than Alex Rodriguez, Carlos Santana and Adrian Gonzalez. He is probably little more than a platoon/hot hand bat for the rest of his career, as it looks like he'll be in the mix for outfield and possible DH at-bats with the Mariners. The advantage to the platoon situation, though, is that it allows Ibanez to knock out home runs in favorable situations. While mainly single-league territory, Ibanez, 40, could provide some power for deeper mixed leagues, but there's no need to use a draft pick on him -- if he gets hot, he'll likely be there on the wire for the taking early in the season. Ibanez should be drafted in the late rounds in AL-only formats.

Year	AB	R	Н	HR	RBI	SB	BA	Roto Rank
2013 (proj)	493	63	125	18	76	3	0.254	299
2012	384	50	92	19	62	3	0.240	233
2011	535	65	131	20	84	2	0.245	143



1B/DH

#### John Jaso, OAK

John Jaso enjoyed a career campaign in his first season in Seattle and became a decent contributor in Fantasy as well. Despite playing his home games in the spacious Safeco Field, he slugged a career-high 10 homers with 50 RBI and a .456 slugging percentage while seeing action in 108 contests. Most of his appearances came as a DH but he continued to split time behind the plate as well. Jaso was traded to the Athletics in the offseason in the Michael Morse deal and appears to be a great fit for what Billy Beane likes to do in Oakland. The 29-year-old owns a career .359 on-base percentage and has some decent pop for a backstop. Jaso is expected to back up Derek Norris in 2013 and could see some at-bats at DH, though even that field is crowded, so plan on targeting him in AL-only formats on Draft Day.

Year	AB	R	Н	HR	RBI	SB	BA	Roto Rank
2013 (proj)	330	46	85	8	45	3	0.258	230
2012	294	41	81	10	50	5	0.276	283
2011	246	26	55	5	27	1	0.224	562

#### Derek Jeter, NYY

#### DH/SS

C/DH

Derek Jeter answered all the "washed up" and "age regression" critics in 2012, hitting .316 with 15 home runs and nine steals over 159 games. He led all of baseball in hits. His 32 doubles were his most since 2009 and his 740 plate appearances the most since 2005. But then he broke his ankle in the playoffs and a new wave of concern surfaced. He'll be ready for the start of the season and has a nice history of coming back from injury (in 2003 Jeter hit .324 after separating his shoulder in the season's first game). Jeter won't hit the doubledigit steal mark -- unless he's determined to prove he still has wheels -- but there's no reason to think he can't hit .300 (or at least .290 - outside of his rookie year, he's hit below .290 just once in 18 seasons) with about 30 doubles and maybe 12 home runs. This could always be the year where Jeter, who will be 39 in June, hits the wall and shows his age, but he has proven that even when he's struggling offensively he's able to make the necessary adjustments and start hitting for average again. In 2011, for instance, Jeter was hitting .260 before going on the DL and missing 18 games. He returned on July 4 and hit .331 the rest of the way. Jeter may be aging, but he's doing so gracefully and should at least be given the benefit of the doubt for a decent average and doubles production. He'll likely be off the board in the early rounds.

Year	AB	R	Н	HR	RBI	SB	BA	Roto Rank
2013 (proj)	640	93	185	10	52	8	0.289	139
2012	683	99	216	15	58	9	0.316	48
2011	546	84	162	6	61	16	0.297	95

### Kelly Johnson, TB

### 2B/DH/OF

Kelly Johnson endured his worst campaign since 2009 in his first full season with the Blue Jays last year. He struggled to hit for average for the second year in a row and slugged a career-low .365. While his 16 home runs, 55 RBI and 14 stolen bases were decent, his power and run production fell off for the third consecutive season. Johnson signed with the Rays in the offseason and should begin the year as the starting second baseman. The team has already said he could see time at DH and in the outfield as well, as manager Joe Maddon loves versatility in his players. The 31-year-old has the potential to be a 20-20 performer so hopefully Maddon will be able to get the best out of Johnson. Still, he has averaged more than 150 strikeouts while batting just .245 over the last three seasons, so owners should temper expectations. Target Johnson in the late rounds on Draft Day.

Year	AB	R	Н	HR	RBI	SB	BA	Roto Rank
2013 (proj)	500	68	118	17	59	12	0.236	258
2012	507	61	114	16	55	14	0.225	213
2011	545	75	121	21	58	16	0.222	141

### Jeff Keppinger, CHW

### 1B/2B/3B/DH

Jeff Keppinger makes contact. That skill, along with some defensive versatility, landed him a three-year, \$12 million contract with the White Sox and the inside track on the starting third base job. Because Keppinger rarely strikes out, he can be of use to owners looking for help in the batting average category. However, he is not a sure-fire .300 hitter since he has little power. Only once has Keppinger exceeded 30 doubles, and last season's nine home runs with the



Rays were a career high. Even though he will be eligible at second base -- an offense-poor position -- in standard formats for 2013, Keppinger just doesn't offer enough offense to be worth drafting in most mixed leagues. He suffered a broken fibula tripping on a flight of stairs this offseason, but he is expected to be ready for spring training. Barring a setback, his potential for a high batting average gives him value in AL-only leagues, especially in Rotisserie formats.

Year	AB	R	Н	HR	RBI	SB	BA	Roto Rank
2013 (proj)	500	69	147	13	55	0	0.294	302
2012	385	46	125	9	40	1	0.325	244
2011	379	39	105	6	35	0	0.277	396

#### Paul Konerko, CHW

1B/DH

Paul Konerko finished 2012 with a .298 batting average and 26 home runs, numbers that look good, but are a far cry from the .366 average and 1.062 OPS he sported on June 2. Why is that date important? It preceded a three-game break in which Konerko had a procedure on his wrist to alleviate the pain caused by a bone chip. From June 7 on, Konerko hit .263 with a .749 OPS. In October, Konerko underwent surgery to remove the loose body and all indications are that he will be ready for spring training. The 37-year-old first baseman is one of the steadier players in Fantasy, with the realistic expectations every year of a .280 average and 33 home runs. He's also durable -- since 2004, he's played in fewer than 144 games just once. In points leagues, Konerko finished slightly behind teammate Adam Dunn in the overall rankings last year (Konerko was 65, Dunn was 61), but with a full season and a (hopefully) healthy wrist ahead of him, Konerko could end up as a top 10 first baseman in 2013, and will likely be drafted by the time double-digit rounds start.

Year	AB	R	Н	HR	RBI	SB	BA	Roto Rank
2013 (proj)	520	61	148	25	83	0	0.285	234
2012	533	66	159	26	75	0	0.298	100
2011	543	69	163	31	105	1	0.300	43

### Adam Lind, TOR

1B/DH

After averaging 28 homers and 91 RBI over the previous three seasons, Adam Lind had a fall from grace in Fantasy in 2012. He batted just .186 with a .314 slugging percentage in his first 34 games before being optioned to Triple-A in mid-May. The Blue Jays even took him off the 40-man roster at one point but Lind hit well enough in the minors to be recalled in late June. He regained his form back in the majors and hit .296 with eight home runs and 34 RBI over his final 59 games. There were some rumblings that Toronto might not bring back the 29-year-old in 2013, but after bolstering the lineup with some big acquisitions in the offseason it looks as though Lind will remain the starting first baseman north of the boarder. Coming off a strong second half, Lind should be able to get back on track this season and will have a ton of lineup protection. Consider him worthy of selecting in the late rounds on Draft Day.

Year	AB	R	н	HR	RBI	SB	BA	Roto Rank
2013 (proj)	550	54	134	23	79	0	0.244	306
2012	321	28	82	11	45	0	0.255	385
2011	499	56	125	26	87	1	0.251	125

#### Evan Longoria, TB

Evan Longoria's 2012 season was a letdown for the owners who drafted him, simply because he missed more than half the year with a hamstring injury. When he did appear in the Rays' lineup, though, the former American League Rookie of the Year did what he does best, which is to hit for power and get on base. Longoria's 17 home runs in 74 games would have put him on pace for his third 30-plus homer season, had he played close to a full season. The only aspect of his performance that could be a concern was his 14 doubles, which was well below his normal pace. It was actually the second straight year of declining doubles production, but in 2011, Longoria struggled to get hits in general, batting just .244. That low average was the product of hitting more popups and fewer line drives, but he reversed those trends in 2012. Longoria would be a candidate for a major rebound in any event, not only because of the prospect of playing a full year, but also the likelihood of more doubles. Better yet, he is just entering his prime years, so he could easily take a step forward in all regards. A year ago, he was a legitimate first-rounder, and there is certainly no reason to pass on him that early this year.

Year	AB	R	Н	HR	RBI	SB	BA	Roto Rank
2013 (proj)	560	91	161	31	108	5	0.287	33
2012	273	39	79	17	55	2	0.289	236
2011	483	78	118	31	99	3	0.244	67

### Victor Martinez, DET

As Victor Martinez is set to return after missing 2012 due to a torn ACL, owners will have to deal with the uncertainty of how he will perform after the long layoff. One point of ambiguity has been resolved -- at least for owners in leagues on CBSSports.com -- as Martinez will lose his catcher eligibility. To start the season, he can only be used in a designated hitter or utility slot. That alone will make him less valuable than he was pre-injury, but barring a sharp decline, Martinez should still offer owners enough in the batting average, RBI and runs categories to have value similar to what Billy Butler had going into last season. There is even some potential still for a 20-homer season, so while you can probably get Martinez with a middle-round pick in mixed leagues, he could provide a generous return on that investment.

Year	AB	R	Н	HR	RBI	SB	BA	Roto Rank
2013 (proj)	560	72	171	20	99	1	0.305	61
2012	0	0	0	0	0	0	0.000	1079
2011	540	76	178	12	103	1	0.330	52

#### Joe Mauer, MIN

This time a year ago, Joe Mauer was on shaky ground in Fantasy. Bilateral leg weakness had forced him to the DL early in 2011, and when he returned, he wasn't the same, collecting just 17 extra-base hits in his final 73 games. But the theory at the time was that he hadn't taken the necessary steps to rehabilitate his lower body after offseason knee surgery, leading to the leg weakness and the reduced power. Whether or not that theory was accurate, Mauer was back in form in 2012. He hit .325 with a .438 slugging percentage in April and never looked back. One measure that may have helped keep him healthy and productive was splitting his starts evenly between catcher and either DH or first base. As he enters his age-30 season, his time behind the plate will likely contend to dwindle as the Twins attempt to preserve him for the long haul, but that's not such a bad thing for his Fantasy value. Less time behind the plate means less need for off days, which means more at-bats, which means more Fantasy production. Mauer was always an elite Fantasy catcher, of course, but now that he's not catching as much, he's even more deserving of an early-round pick. Buster Posey is about the only catcher worth selecting ahead of him.

Year	AB	R	Н	HR	RBI	SB	BA	Roto Rank
2013 (proj)	495	76	156	9	79	6	0.315	20
2012	545	81	174	10	85	8	0.319	70
2011	296	38	85	3	30	0	0.287	427

#### Jesus Montero, SEA

### C/DH

1B/C/DH

Jesus Montero showed some prolific power during his time in the minors and during his callup with the Yankees in 2011, but disappointed a bit in his first full season in the majors. He batted just .245 with eight home runs and 28 RBI in the first half before picking it up a bit after the All-Star break. He would end up



batting .260 with 15 homers and 62 RBI in 135 games while splitting time behind the plate and at DH. His inconsistencies at the plate caused his ownership to drop as the season went on and his .386 slugging percentage was well below the .590 mark he posted in 2011. The Mariners are moving the fences in at Safeco Field this offseason, which should benefit Montero, but the lack of pop in the lineup around him leaves little protection for the 23-year-old. Still, Montero provides rare production at catcher and should be a hot commodity on Draft Day, based on his potential. If you draft him in the middle-to-late rounds, you might get great value for the pick.

Year	AB	R	Н	HR	RBI	SB	BA	Roto Rank
2013 (proj)	540	55	147	19	71	0	0.272	80
2012	515	46	134	15	62	0	0.260	257
2011	61	9	20	4	12	0	0.328	663

#### Kendrys Morales, SEA

3B/DH

DH

1B/DH

No one can reasonably classify Kendrys Morales' 2012 as anything less than a success. Returning after missing all of 2011 and most of 2010 with a severe ankle injury that required two surgeries, the 29-year-old slugger hit 22 home runs in 134 games. Still, considering the heights he had reached before the injury, his Fantasy owners were probably a little underwhelmed with the performance. His continued struggles against left-handers forced him into a semi-platoon role on a team overrun with first basemen, but that wasn't even his biggest problem. Never a patient hitter, Morales pretty much has to rate among the best power hitters in the game to make up for his lack of walks, and he didn't. He wasn't the guy who slugged .569 (with a much higher batting average to boot) in 2009. Because he's still in the prime of his career, Morales has a chance to get back on track and perhaps even showed signs of it with a .540 slugging percentage from Aug. 1 to the end of the season. He also figures to see an increase in at-bats now that he's with the Mariners, who need all the offense they can get. True, he's going to a pitcher's park, but he's also leaving one. Given his a career .904 OPS at Safeco Field, his move to the Mariners does more good than harm to his Fantasy value. A year further removed from injury, Morales has genuine sleeper appeal late in mixed-league drafts.

Year	AB	R	Н	HR	RBI	SB	BA	Roto Rank
2013 (proj)	520	67	152	25	81	0	0.292	216
2012	484	61	132	22	73	0	0.273	154
2011	0	0	0	0	0	0	0.000	1074

### Justin Morneau, MIN

1B/DH

Clearly, Justin Morneau's 2012 was a step up from his disastrous 2011, when -while already recovering from a significant concussion -- he was forced to undergo wrist, knee, foot and neck surgeries. But was it good enough to convince Fantasy owners he's good as new? Probably not. His .773 OPS was still the second-lowest of his career. Then again, a look at the splits reveals some interesting tidbits that might change the way you view him on Draft Day. First of all, he hit .290 with a .902 OPS against right-handers. Granted, he was a disaster against left-handers, but still, a .902 OPS against 60 percent of the pitchers he faced. If he was still feeling the effects of the concussion last year, they wouldn't come and go according to the handedness of the opposing pitcher. Just knowing he's capable of producing a .902 OPS in any scenario is encouraging. Also, he had a 57-game stretch in he middle of last season in which he hit .324 with an .856 OPS, bouncing back from a 55-game stretch at the beginning of the year in which he hit .229 with a .740 OPS. Maybe after all those surgeries, he needed a few months to get his swing right, and once he got it right, he was back to MVP form. That's a dream scenario, of course, but it's plausible enough to make Morneau a worthy sleeper in the middle rounds on Draft Day still.

Year	AB	R	Н	HR	RBI	SB	BA	Roto Rank
2013 (proj)	550	71	155	23	90	0	0.282	215
2012	505	63	135	19	77	1	0.267	157
2011	264	19	60	4	30	0	0.227	622

#### Daniel Nava, BOS

Daniel Nava has potential – he takes a lot of walks, has shown some power and speed in the minors and could legitimately put up a .310 batting average. But when presented the chance to play every day in 2012, Nava was hit with injury and never had a chance to really dig in and prove himself. He may not get another opportunity like this, and is probably destined to a series of 300 at-bat seasons until another break allows him to step in and prove he can be a regular at the major league level. Owners in points leagues may give him a shot in AL-only formats, but he'll probably float on most waiver wires for the majority of 2013.

Year	AB	R	Н	HR	RBI	SB	BA	Roto Rank
2013 (proj)	143	20	34	2	20	1	0.238	754
2012	267	38	65	6	33	3	0.243	427
2011	0	0	0	0	0	0	0.000	1074

### David Ortiz, BOS

DH

**1B/DH** 

DH/OF

David Ortiz is about as steady as a Fantasy player comes. Before he was injured last year, he was sporting a 1.026 OPS, his highest since 2007. His .318 batting average was also the highest for Ortiz since 2007. He had 23 doubles in 324 at-bats and had made his requisite five appearances at first, giving him eligibility at the position. He enters 2013 with the same outlook as every year, but with a tweak. There's the 30 home run potential and the concern he is only eligible at DH until he can get those five games at first base when interleague play comes around. But Ortiz has a .312 average over the last two years, after hitting .257 the previous three. It's safe to now consider him a batting average contributor, as well (he has a career mark of .285). A top option at DH, Ortiz should be off the board in the early rounds of 2013 drafts.

Year	AB	R	Н	HR	RBI	SB	BA	Roto Rank
2013 (proj)	470	77	133	27	90	0	0.283	27
2012	324	65	103	23	60	0	0.318	128
2011	525	84	162	29	96	1	0.309	36

### Albert Pujols, LAA

For some reason, Fantasy owners are just itching to move on from Albert Pujols, sniffing out any and every reason to discredit him as a legitimate top-five pick. "Look, he had a career-low .859 OPS last year. Sound the alarm!" Yes, but he got off to an impossibly bad start. From May 22 on, he was as studly as ever, batting .314 with 27 homers and a .968 OPS in 112 games. "Look, his OPS dropped by more than 40 points for the second straight year. Watch out!" Yes, but he battled similar early season struggles in 2011. Beginning on May 30 that year, he hit .322 with 29 homers and a 1.011 OPS in his final 93 games. In both instances, the supposed decline of Pujols is easy to dismiss because his numbers were skewed by an extended period when he simply wasn't right. Maybe his biggest issue is toughness. He's too willing to play through the bumps and bruises that will only become more common as he enters his mid-30s, and his numbers suffer as a result. It's frustrating, but it's certainly no reason to dismiss him in Fantasy. If the past two years are any indication, Pujols will be healthy enough for long enough to make you plenty happy with your hefty investment. He may have slipped behind the younger Miguel Cabrera and Ryan Braun in the rankings, but only by a spot or two.

Year	AB	R	Н	HR	RBI	SB	BA	Roto Rank
2013 (proj)	590	108	175	36	113	7	0.297	7
2012	607	85	173	30	105	8	0.285	23
2011	579	105	173	37	99	9	0.299	11

### Nolan Reimold, BAL

DH/OF

You'd be crazy to expect anything from Nolan Reimold in 2013 when injuries have limited him to only 450 big-league at-bats over the last three seasons. Then again, you might not mind being crazy if you remember him hitting .480 with five home runs over a six-game stretch during one of the rare occasions he was healthy last April. Reimold has always had upside. It was apparent from his rookie season in 2009, when he hit 15 homers with an .831 OPS in 358 at-bats. But between the injuries and the Orioles' hesitance to provide him a lineup spot, he hasn't had a chance to build off that performance. Last year was his best yet, but just when he looked like he'd be able to capitalize, he suffered a herniated disk in his neck. He wound up having surgery in July, ending his season. Since



then, the Orioles have been to the playoffs, and late-season addition Nate McLouth, who now claims he left field job that once belonged to Reimold, was a big reason why. Chances are the Orioles will still find at-bats for Reimold (for however long he's healthy), but because he isn't promised an everyday role, he's a sleeper better left for AL-only leagues.

Year	AB	R	Н	HR	RBI	SB	BA	Roto Rank
2013 (proj)	300	40	74	14	46	6	0.247	380
2012	67	10	21	5	10	1	0.313	653
2011	267	40	66	13	45	7	0.247	288

### Mark Reynolds, CLE

1B/3B/DH

Mark Reynolds lowered the bar with his performance in 2012. In previous years, you could at least trust him to deliver 30-35 homers. He may have taken a winding path there, hitting 12 in the span of two weeks after hitting one in the span of two months, and he may have piled up a record number of strikeouts along the way. But, in the end, the home runs would be there. Last year, though, he had only 23 to go along with his typically low batting average and high number of strikeouts. True, 15 came in August and September, which suggests he simply needed more time to get on the winding path last year, perhaps because he missed nearly three weeks in May with an oblique injury. But the bottom line is if you can't trust him deliver 30-35 homers over the course of a season, he's not worth much in Fantasy. This year, Reynolds gets a fresh start in Cleveland, where he'll be under even more pressure to deliver. Likewise, he'll be under more pressure to deliver in Fantasy as exclusively a first baseman. If you need homers late, he's a viable corner infielder, but his skill set gives him the potential to do more harm than good for your Fantasy team.

Year	AB	R	Н	HR	RBI	SB	BA	Roto Rank
2013 (proj)	515	82	111	31	84	3	0.216	254
2012	457	65	101	23	69	1	0.221	207
2011	534	84	118	37	86	6	0.221	73

### Alex Rodriguez, NYY

3B/DH

There are two ways to look at Alex Rodriguez's 2012 season. The optimist would point out that he hit 18 home runs and stole 13 bases over just 122 games. Given the chance to average that out over a full 162-game season, he put up solid numbers for a third baseman. The pessimist, however, would argue that the luster has worn off of A-Rod. He's averaged just 124 games played over the last four seasons, so there's no point in imagining a world where he plays 162. And with his hip surgery knocking him out until June, that dreaming will have to wait until 2014. Still, when A-Rod returns, Fantasy owners will still have some unknowns to deal with. For instance, while we could have relied on Rodriguez to flirt with a .300 average in the past, we now have three straight seasons of .273ish averages as the norm. While Rodriguez has hit 30 home runs as recently as 2010, he has averaged just 17 over the last two seasons. Turning 38 this year, it might just be that Alex Rodriguez has gotten old. And staring down a half of a season, at best, it's fully logical to expect a .270 average, five steals and 10 home runs. Rodriguez has, sadly, become a lateround pick in most Fantasy formats.

Year	AB	R	Н	HR	RBI	SB	BA	Roto Rank
2013 (proj)	315	48	82	13	45	5	0.260	354
2012	463	74	126	18	57	13	0.272	120
2011	373	67	103	16	62	4	0.276	146

#### Carlos Santana, CLE

#### The good news on Carlos Santana: in 2012, he brought his average up, struck out less and saw his on-base percentage rise. He also played 21 games at first base, giving him eligibility at two positions in most leagues heading into 2013. The bad news? His home runs, doubles and OPS all fell. Santana is valuable in points leagues, as he gets valuable walks, but in Roto leagues, it's not especially comforting to have a small rise in average while watching his home runs dip. Santana's 18 home runs still put him in the top 10 among catchers, but he has 25 -- even 30 -- home run potential. Points leaguers can fall back on his walks, but Roto owners can find a catcher with power and an unimpressive average at a much cheaper price (Mike Napoli, Jarrod Saltalamacchia, Wilin Rosario) than the early round tag on Santana.

Year	AB	R	Н	HR	RBI	SB	BA	Roto Rank
2013 (proj)	520	79	139	24	84	3	0.267	19
2012	507	72	128	18	76	3	0.252	156
2011	552	84	132	27	79	5	0.239	102

## Luke Scott, TB

In four seasons with the Orioles, Luke Scott was a consistent power producer, at least against right-handed pitching, but even after leaving hitter-friendly Camden Yards, Scott continued to provide some home run thump. His 2012 campaign with the Rays was limited to 96 games due to back injuries, but he still managed to crank 14 home runs. Never known as a good source of batting average, Scott posted his second straight sub-.230 mark, clocking in at .229. He acknowledged that he may not have been fully recovered from shoulder surgery he underwent in 2011, so a healthier Scott could be more productive in 2013. The Rays will give him another chance to be their designated hitter, and owners in deeper mixed leagues and AL-only formats should give him a chance, too.

Year	AB	R	Н	HR	RBI	SB	BA	Roto Rank
2013 (proj)	323	43	83	17	50	3	0.257	345
2012	314	35	72	14	55	5	0.229	315
2011	209	24	46	9	22	1	0.220	547

### Seth Smith, OAK

Having been traded from one of the majors' best hitting environments (Coors Field) to one of the worst (O.co Coliseum) prior to last season, Seth Smith figured to lose some power in the move. Sure enough, he slugged just .392 in his games at Oakland, but he raised that mark to .444 on the road. That figure would have been even higher if he hadn't struck out in 28 percent of his road atbats. Owners can be comforted in knowing that Smith didn't lose much power overall, and he looks to be a strong candidate for a batting average rebound. However, after yet another season of poor production against lefties (.157/.250/.271), don't expect Smith to face southpaws very often. The hit that his playing time will take as a result means that Smith should only be used in deeper mixed leagues and AL-only formats.

Year	AB	R	Н	HR	RBI	SB	BA	Roto Rank
2013 (proj)	406	59	105	15	54	5	0.259	316
2012	383	55	92	14	52	2	0.240	282
2011	476	67	135	15	59	10	0.284	123

### Nick Swisher, CLE

Nick Swisher continued his remarkably consistent play in 2012, hitting .272 with 24 home runs and 93 runs batted in. He scored 75 runs and tied a career-high with 36 doubles. Over the last three years, Swisher has averaged 25 home runs, 89 RBI and hits at about a .274 rate. Pick nearly any offensive stat and Swisher came close to that three-year average last season. At 32, Swisher is about to begin the downside of his peak, but he's shown enough consistency to believe that he will at least come close to these numbers no matter where he lands. The move to Cleveland in 2013 -- out of cozy Yankee Stadium -- may initially look like a cause for concern, but Swisher actually hit more home runs on the road in 2012, so it's not an end-all, be-all. Expect 2012-type numbers from Swisher in 2013 -- he's at least earned that much based on his solid performances the last few seasons. He makes for a nice middle round pick on Draft Day.

Year	AB	R	Н	HR	RBI	SB	BA	Roto Rank
2013 (proj)	535	80	140	22	88	1	0.262	231
2012	537	75	146	24	93	2	0.272	93
2011	526	81	137	23	85	2	0.260	96

### Jim Thome, BAL

Jim Thome was never much of a Fantasy option in 2012. Granted, nobody expected him to be at the beginning of the year. He had signed with the Phillies, and the National League was no place for a DH on the wrong side of 40. But even after he was traded to the Orioles in June, a herniated disk in his neck prevented Thome from securing anywhere close to full-time at-bats. He still had a good time, though, which is why, provided he finds a taker, he'll be back in 2013. At age 42, he might not get more than a couple starts per week, but he could still contribute double-digit homers in that role. If you need a little extra pop late in an AL-only draft -- again, provided he signs with an AL team -- don't forget about Thome.

Year	AB	R	н	HR	RBI	SB	BA	Roto Rank
2013 (proj)	239	32	64	16	45	0	0.268	403
2012	163	17	41	8	25	0	0.252	557
2011	277	32	71	15	50	0	0.256	327

### Mark Trumbo, LAA

1B/DH/OF

For a while in 2012, Mark Trumbo made the Angels' offseason decision to pay Albert Pujols \$240 million look downright silly. The displaced first baseman was the one putting up All-Star numbers, forcing the Angels to carve out a spot in the outfield for him by hitting .311 with 26 homers and a .995 OPS in his first 82 games. But then came his final 62 games, when he hit .213 with six homers and a .561 OPS. So what happened? Well, the easiest explanation is that Trumbo developed back spasms related to a rib injury on July 29 -- right about the time his season-ending slump began. Of course, that's also the oversimplified explanation. Most likely, Trumbo's miserable second half was also the product of a long overdue regression to the mean. The Angels signed Pujols because they identified Trumbo as an all-or-nothing slugger whose streakiness was offset by all the home runs he would hit. It just so happened the streakiness was more extreme than anyone would have imagined. True, we obviously don't know what would have happened if not for the back issues, but considering Trumbo posted a 153-to-36 strikeout-to-walk ratio, you have to believe a .260ish batting average is on the high end of what he's able to sustain over a full season. If his 30-plus home runs are worth it to you, feel free to target him with a middle-round pick.

Year	AB	R	Н	HR	RBI	SB	BA	Roto Rank
2013 (proj)	570	69	152	35	102	3	0.267	111
2012	544	66	146	32	95	4	0.268	74
2011	539	65	137	29	87	9	0.254	81



### DH/OF

1B/DH/OF

DH

1B/C/DH

### DH

#### Josh Willingham, MIN

#### DH/OF

Just when you think the days of players producing career-best numbers in their mid-30s are over, a guy like Josh Willingham comes along to remind us just how unpredictable baseball can be. It's not like he was a nobody prior to 2012. He was coming off a season in Oakland in which he swatted a career-high 29 homers, giving him at least 20 in four of his last six seasons. But he was on a completely different level last year, his 35 homers ranking ninth in all of baseball. Throughout his career, Willingham has had stretches when he looked like he might become that type of player, but he'd inevitably hit .185 one month, bringing his numbers back down to size. Naturally, then, Fantasy owners kept waiting for the cold streak to arrive last year, but it never did. Willingham just kept on slugging. Perhaps the performance was what he would have been doing all along if he hadn't encountered so many back problems in his career. Hey, the 145 games Willingham played last year were a career high. But even if that's the case, he's still likely to take a step back this year. What are the chances of him ducking injuries again, at age 34? Even though he ranked among the top 10 outfielders in 2012, the risk of regression makes Willingham no better than a top-30 option to begin 2013.

Year	AB	R	н	HR	RBI	SB	BA	Roto Rank
2013 (proj)	500	78	127	32	100	1	0.254	134
2012	519	85	135	35	110	3	0.260	33
2011	488	69	120	29	98	4	0.246	85

#### **Delmon Young**, PHI

#### DH/OF

What many observers probably remember best about Delmon Young's 2012 season with the Tigers was his arrest for aggravated harassment. Young certainly didn't provide many memorable moments on the field, as he turned in another season with a sub-.270 batting average and middling power. At age 27, there is still some hope that Young can rediscover the power that he has shown at times, but as he enters his peak years, owners may just have to accept that he is not going to be a 20-homer threat. It's more realistic to expect a rebound in his batting average, as Young routinely flirted with a .290 average or better earlier in his career. He needs to reverse last season's increases in strikeouts and popouts, but that's not a tall order for someone at this stage of his career. The Phillies will give Young a chance to crack their starting outfield, though the start of his season could be delayed by his recovery from offseason ankle surgery. He is worth considering in deeper mixed leagues and NL-only formats.

Year	AB	R	н	HR	RBI	SB	BA	Roto Rank
2013 (proj)	539	62	150	17	83	2	0.278	287
2012	574	54	153	18	74	0	0.267	188
2011	473	54	127	12	64	1	0.268	215

### Michael Young, PHI

### 1B/3B/DH

Michael Young, the jack-of-all trades for the Rangers the last few years, will be eligible at first and third base going into 2013, despite playing nearly every infield position in 2012. And Young's move to Philly -- from one hitter's park to another -- will likely have little impact on his power numbers. Young will play third for Philadelphia and will likely stay there unless injury hits one of the allstars at the other infield positions. While Young, 36, isn't the flashy, home-run hitting corner infielder that is the norm now in Fantasy, he does have a career .301 average, doesn't strike out a ton and points league participants can expect about 35 doubles from him every year. It's safe to consider 2012 a slump, although as he advances in age, there is some decline mixed in, as well (just not enough to justify that 2012 drop-off). One interesting misconception with Young is that he steals a lot of bases -- he hasn't hit double digits in steals since 2008 and his career high is 13. That lack of steals makes him less valuable in Rotisserie formats, although his yearly tendency to pick up middle infield eligibility does give him a tiny boost in value over similarly skilled counterparts. He should be off the board in the later rounds of mixed leagues, and will be a solid, cheap NL-only play in 2013.

Year	AB	R	н	HR	RBI	SB	BA	Roto Rank
2013 (proj)	600	85	176	10	72	2	0.293	253
2012	611	79	169	8	67	2	0.277	174
2011	631	88	213	11	106	6	0.338	28



# **Starting Pitcher**

### Henderson Alvarez, MIA

Henderson Alvarez posted a 3.53 ERA in 10 starts during his callup in 2011 but struggled in his first full season in the rotation. He went 5-7 with a 4.36 ERA in his first 17 starts and struggled after the All-Star break, recording a 5.51 ERA over his final 14 outings. The right-hander did not impress owners much with his 79-to-54 strikeout-to-walk ratio in 187 1/3 innings pitched but proved to be durable and still has some solid upside at age 22. Alvarez was traded from the Blue Jays to the Marlins in a blockbuster deal during the offseason and should benefit from the move to Miami. Marlins Park is much more spacious than the Rodgers Centre and pitching in the NL East should be a bit more forgiving than the rough AL East. While Alvarez will likely struggle to see run support, he should be productive enough to be considered a viable option in NL-only formats. Alvarez might also be worth a look in some deeper mixed leagues as the change of scenery could help him reach his potential in Fantasy.

Year	GS	INN	W-L	ERA	CG	Κ	WHIP	Roto Rank
2013 (proj)	32	195	10-13	4.061	2	108	1.313	435
2012	31	187	9-14	4.852	1	79	1.441	684
2011	10	64	1-3	3.534	0	40	1.131	644

### Brett Anderson, OAK

SP

SP

SP

Brett Anderson's injury-plagued career got back on track late in 2012, as he completed his recovery from Tommy John surgery and made six starts during the stretch run. He was in prime form right away, reeling off quality starts in each of his first four outings, throwing strikes and getting ground balls. When Anderson has been healthy, he has been a solid Fantasy starter, and if performance alone determined value, he would easily be a top 30 starting pitcher. However, Anderson has never pitched as many as 180 innings in a season, and his history of elbow issues makes him a risky pitcher to pursue in the earlier rounds. As a mid-to-late round pick in standard mixed leagues, Anderson has tremendous bargain potential, as he could provide double-digit wins along with an ERA and WHIP well below league average.

Year	GS	INN	W-L	ERA	CG	Κ	WHIP	Roto Rank
2013 (proj)	28	175	13-8	3.240	1	132	1.211	193
2012	6	35	4-2	2.571	0	25	1.029	576
2011	13	83	3-6	3.996	1	61	1.332	611

### Chris Archer, TB

For a guy who hasn't even pitched 30 innings in the majors, Chris Archer sure has had an up-and-down career. He flopped as a fifth-round pick for the Indians before emerging as a top prospect for the Cubs five years later. Then, after dropping back down the prospect rankings when he lost all command of the strike zone for the Rays in 2011, he suddenly found himself striking out 11 batters over seven innings in a major-league start last September. Fantasy owners are hoping that latest version of Archer is the one that sticks. They have reason for optimism. Archer has always had good stuff, boasting a mid-90s fastball to go along with a hard slider, but walks have often gotten the better of him. He seemed to make some strides in that area last season, issuing just 12 walks over his final 45 innings at Triple-A Durham before issuing 4.0 walks per nine innings in six major-league appearances. He's a good enough bat-misser to survive such a rate, but if it gets any worse, as it often did in the minors, he's in trouble. At age 24, Archer is at the point in his career where he has to produce to remain a legitimate prospect. He won't have a job out of a spring training, but an injury or trade could make him a nifty pickup in AL-only leagues.

Year	GS	INN	W-L	ERA	CG	Κ	WHIP	Roto Rank
2013 (proj)	12	70	4-4	3.986	0	64	1.357	683
2012	4	29	1-3	4.602	0	36	1.227	785
2011	0	0	0-0	0	0	0	0	1136

### Jake Arrieta, BAL

Considering he was nowhere to be found during the team's playoff run, you might not remember that Jake Arrieta was the Orioles' opening day starter last year. You also might not remember that he two-hit the Twins over seven innings in that start ... or that he struck out nine Yankees over eight scoreless innings on May 2 ... or that he struck out nine Nationals over seven one-run innings on May 18 ... or that he struck out nine Pirates over seven one-run innings on June 13. Yes, for a while there, Arrieta frequented the most-added list in Fantasy, but only

because he also frequented the most-dropped list. Ultimately, the five- and sixrun outings proved to be too numerous to overcome, resulting in his demotion to the minor leagues on July 5. Arrieta's potential is still intriguing -- his 8.6 strikeouts per nine innings and 2.7 walks per nine innings last year aren't what you'd expect from a pitcher with a 6.20 ERA -- but because he wasn't any more reliable when he returned as a reliever last September, he won't have the inside track on a job this spring. He's worth a flier in AL-only leagues just in case he blows the Orioles away, but otherwise, he's not worth remembering.

Year	GS	INN	W-L	ERA	CG	Κ	WHIP	Roto Rank
2013 (proj)	20	115	6-8	4.148	0	104	1.296	497
2012	18	115	3-9	6.201	0	109	1.369	817
2011	22	119	10-8	5.053	0	93	1.458	498

### Bronson Arroyo, CIN

Bronson Arroyo finished his eighth straight season with 199 or more innings pitched in 2012, and it was a return to what we have come to expect from him. After back-to-back seasons of sub-4.00 ERAs in 2009 and 2010, Arroyo was lit up to the tune of a 5.07 ERA and 1.37 WHIP in 2011. But 2012 saw him dip back to a 3.74 ERA and 1.21 WHIP. His strikeout rate was his highest since 2008 and he cut 20 home runs off his total from 2012 (the biggest culprit of his ERA bounce), going from 46 to 26. In fact, he did such a good job of containing homers that he finished with his lowest total since 2005. Arroyo's major problem was keeping the ball in the park and he showed he could handle it once again in 2012. He won't get a lot of strikeouts, but Arroyo can help a Fantasy team with a low ERA and WHIP. He'll likely be drafted in the later rounds in 2013.

Year	GS	INN	W-L	ERA	CG	κ	WHIP	Roto Rank
2013 (proj)	32	200	13-11	3.915	1	116	1.235	269
2012	32	202	12-10	3.743	1	129	1.208	218
2011	32	199	9-12	5.065	1	108	1.367	553

### Homer Bailey, CIN

Homer Bailey pitched a career high 208 innings in 2012, sporting a 3.68 ERA and 1.24 WHIP, while also throwing a no-hitter in his penultimate start on September 28. Bailey's final numbers were solid, but owners in Head-to-Head leagues were consistently frustrated by his erratic results, as he had the habit of following up great stretches with a series of blowouts. In July, for instance, Bailey had a string of five starts with two or fewer runs allowed. And he followed that up with a six-run outing on July 31, followed by four or more runs allowed in four of his five August starts. Roto owners, however, gladly took the final results, unaffected by his up-and-down performances. Adjust accordingly for your league setup, but Bailey is likely to be taken in the later rounds of most drafts.

Year	GS	INN	W-L	ERA	CG	Κ	WHIP	Roto Rank
2013 (proj)	33	210	13-12	3.814	2	175	1.233	171
2012	33	208	13-10	3.678	2	168	1.240	169
2011	22	132	9-7	4.432	0	106	1.280	381

### Daniel Bard, BOS

SP

SP

To say Daniel Bard had a nightmare of a 2012 season would be doing a disservice to nightmares. Finally granted his wish of starting, Bard, a former first-round pick of the Red Sox, was destroyed by opposing batters, putting up a 5.24 ERA and 1.62 WHIP in his first 11 appearances. He was sent to the minors, where the starting experiment was briefly considered, then ultimately ditched. Bard returned to the Red Sox in late August as a reliever -- after sporting a 7.03 ERA in 32 Pawtucket innings -- and pitched in six games. He was hit even harder as a reliever, with an 18.69 ERA in those appearances. Bard seems to be broken and we're not sure if the Red Sox are totally at fault, as he was a sure-thing, dominant pitcher before last season. Hopefully, with John Farrell back in charge, they can figure something out. Until you see signs, though, consider Bard waiver wire material in most formats.

Year	GS	INN	W-L	ERA	CG	Κ	WHIP	Roto Rank
2013 (proj)	0	55	3-3	3.436	0	54	1.218	661
2012	10	59	5-6	6.219	0	38	1.736	1321
2011	0	73	2-9	3.329	0	74	0.959	429



SP

SP

#### Anthony Bass, SD

# Last year, in his first full major-league season, Anthony Bass had an uneven performance that didn't exactly clarify his role going forward. The Padres liked his performance as a reliever in 2011 enough to give him a look as a starter early in 2012, and his first eight starts, he looked a mainstay, posting a 2.94 ERA and 1.20 WHIP with more than a strikeout per inning. But then, he endured a rocky six-start stretch that inflated his ERA by nearly two runs and culminated with a trip to the DL for shoulder inflammation. When he returned in late September, it was as a reliever, and though he produced a 2.79 ERA in seven appearances, his strikeout rate during that stretch suggests his stuff wasn't quite up to snuff. So how much did the injury influence his performance? Is it completely behind him now? Will the Padres give him another shot as a starter, or is he confined to the bullpen indefinitely? It's all a guessing game right now. Because he throws relatively hard, his potential as a starter is intriguing, but he's looking like a long shot for a rotation spot this spring. Bass probably isn't your best choice in NL-only leagues.

Year	GS	INN	W-L	ERA	CG	Κ	WHIP	Roto Rank
2013 (proj)	30	175	10-11	4.114	0	136	1.354	413
2012	15	97	2-8	4.732	1	80	1.320	659
2011	3	48	2-0	1.676	0	24	1.283	619

# Trevor Bauer, CLE

SP

RP/SP

Here's something to use to your advantage in 2013 drafts: Trevor Bauer came up with an unbelievable amount of hype, being owned in about 70 percent of Fantasy leagues a full month before his call-up to the majors. And when he arrived, he produced a 1-2 record with a 6.06 ERA and 1.65 WHIP in four starts. So how can you use this to your advantage? Bauer was pitching through an injury, which drove up his ratios. Most drafters may have either forgotten about or dismissed Bauer after his short stint in 2012, and that would be foolish. Bauer is an excellent pitcher, capable of delivering a low ERA, low WHIP and lots of strikeouts. He's somewhere between Mat Latos and Stephen Strasburg in terms of potential. An offseason trade to Cleveland shouldn't have much of an effect on his value -- he goes to the American League, but finds himself in a much friendlier home park. And Bauer is all but guaranteed a rotation spot. Slide him over to your draft queue and strike at the end, as Bauer, now healthy, should be available in the later rounds and could pay off in a big way.

Year	GS	INN	W-L	ERA	CG	Κ	WHIP	Roto Rank
2013 (proj)	27	170	8-11	4.077	0	166	1.382	406
2012	4	16	1-2	6.061	0	17	1.653	1031
2011	0	0	0-0	0	0	0	0	1136

# Brandon Beachy, ATL

SP

If things had broken differently -- and by things, we mean elbow ligaments --Brandon Beachy might have been the Braves' ace entering 2013. He looked like he was building up to that level over his 13 starts in 2012, improving on a stellar rookie performance one year earlier by posting a 2.00 ERA and 0.96 WHIP. But alas, that ulnar collateral ligament did tear, and so now he's well into the arduous process of rehabilitating from Tommy John surgery. By all accounts, he's hitting his milestones with relative ease, which means the shorter timetable -- the one that has him coming back in June -- likely applies. From opening day, it's still a relatively long wait, but given Beachy's upside, he might just be worth a draft-and-stash in the hope that timetable holds. You might not want to devote a bench slot to him for two months in a standard mixed league, but if your league offers DL slots, he could wind up being an excellent use of a late-round pick.

Year	GS	INN	W-L	ERA	CG	Κ	WHIP	Roto Rank
2013 (proj)	14	80	5-4	3.712	0	69	1.188	544
2012	13	81	5-5	2.000	1	68	0.963	313
2011	25	142	7-3	3.685	0	169	1.207	226

# Blake Beavan, SEA

Blake Beavan split time between the majors and minors again in 2012 but was able to make some progress down the stretch. After going 3-6 with a 5.92 ERA over his first 12 starts, he was optioned to Triple-A Tacoma in mid-June. The right-hander was recalled a month later and went 8-5 with a 3.40 ERA over his final 14 outings. Beavan has shown glimpses of being a reliable option in Fantasy but his erratic play continues to hinder his value. Add the fact that he



does not post many strikeouts (109 in 249 1/3 career innings) and the 24-yearold should be considered as more of a low-end Fantasy starter heading into 2013. Plan on leaving Beavan and his career 4.37 ERA for AL-only formats on Draft Day, and even then he'll be left on most waiver wires.

Year	GS	INN	W-L	ERA	CG	Κ	WHIP	Roto Rank
2013 (proj)	31	185	9-13	4.524	0	86	1.260	518
2012	26	152	11-11	4.431	0	67	1.260	415
2011	15	97	5-6	4.268	0	42	1.247	590

#### Josh Beckett, LAD

From a declining fastball to an ill-advised golf outing to injuries to his thumb, back, hamstring and shoulder, the case for Josh Beckett's eviction from Boston built throughout the 2012 season, ultimately culminating in a blockbuster deal that sent him along with Adrian Gonzalez, Carl Crawford and Nick Punto to the Dodgers. Back in the lighter-hitting league and a pitcher-friendly park, Beckett managed to pitch better with the Dodgers, posting a 2.93 ERA in seven starts. But his velocity wasn't any better, leading to a disappointing strikeout total more starts than not. Beckett doesn't need to be able to blow the ball by hitters to have success. His time with the Dodgers -- not to mention an eight-game stretch earlier in the season in which he posted a 3.31 ERA -- proves that. But with more of a pitch-to-contact approach, the 32-year-old will be susceptible to the big inning, making him not such a safe bet for a low ERA. With his strikeout rate also down and his durability in question, clearly Beckett doesn't have the same stature he once did in Fantasy. He'll likely rebound to a degree with a full season in Los Angeles, but he's now the type of pitcher you draft to round out your staff rather than lead it.

Year	GS	INN	W-L	ERA	CG	К	WHIP	Roto Rank
2013 (proj)	30	185	10-10	3.989	1	148	1.265	342
2012	28	170	7-14	4.650	0	132	1.327	432
2011	30	193	13-7	2.891	1	175	1.026	64

# Erik Bedard, HOU

Erik Bedard signed a one-year, \$4.5 million contract with the Pirates last season and got off to a productive start. He went 4-6 with a 3.59 ERA in his first 12 outings and struck out 61 in 62 2/3 innings pitched. Just when it seemed like the left-hander was back to being a reliable option in Fantasy, his campaign took a drastic turn. Bedard would go 3-8 with a 6.43 ERA in his next 12 starts and was released by Pittsburgh in late August. The 33-year-old has shown flashes of being a viable contributor in Fantasy over the last two seasons and signed a minor-league deal with the Astros this offseason. Houston would like to have a lefty in its rotation by the time opening day rolls around, so keep an eye on how he does during the spring. Even if Bedard breaks camp with the big club, however, pitching in the tough American League West will not bode well for his Fantasy value. Take a wait-and-see approach through spring training. If he makes the rotation, he's more of a later-round pick in AL-only leagues.

Year	GS	INN	W-L	ERA	CG	Κ	WHIP	Roto Rank
2013 (proj)	31	170	9-12	4.077	0	155	1.365	398
2012	24	126	7-14	5.013	0	118	1.472	553
2011	24	129	5-9	3.619	0	125	1.284	363

SP

SP

#### Chad Billingsley, LAD

Not all is well for Chad Billingsley entering 2013 -- and this time, it's not just in reference to his numbers. He has a partially torn ligament in his elbow -- one that forced him to shut down a month early in 2012 -- and to this point, it hasn't been repaired. Hoping to avoid Tommy John surgery, Billingsley instead opted for a platelet-rich plasma injection in October. It worked to the extent that he was able to throw without pain this offseason, but you still can't help but wonder if the elbow is a ticking time bomb for the 28-year-old right-hander. He'll attempt to give it a go in spring training, but how effective he'll be and how long he'll last are complete mysteries at this point. And given the way Billingsley's career has unfolded, anything less than the best from him probably won't be too appetizing for Fantasy purposes. Walks remain an issue for him from time to time, and he's no longer a strikeout-per-inning type. He's still effective enough that he's worth a late-round flier in the majority of mixed leagues, but understand that 2013 might end up being a lost season for him.

Year	GS	INN	W-L	ERA	CG	Κ	WHIP	Roto Rank
2013 (proj)	32	195	12-10	3.739	1	173	1.297	226
2012	25	150	10-9	3.548	0	128	1.290	266
2011	32	188	11-11	4.213	1	152	1.452	350

#### Travis Blackley, HOU

When the Giants called up Travis Blackley to make a handful of relief appearances last May, it had the look of a feel-good story, as Blackley had not pitched in the majors since 2007. However, that was just the beginning of Blackley's improbable journey. The A's claimed Blackley off waivers after the Giants dumped him in mid-May, and he earned a place in Oakland's rotation. He finished the year with a 6-4 record and a 4.04 ERA after making 15 starts and 13 relief appearances, but in 2013, it will be back to Square One for Blackley. He will come to the Athletics' camp without a secure job, and if he does make the roster, it will likely be as a reliever. Still, Blackley could be needed as a replacement starter at some point during the year, so he's worth keeping on your radar in AL-only leagues.

Year	GS	INN	W-L	ERA	CG	Κ	WHIP	Roto Rank
2013 (proj)	12	110	5-8	4.500	0	76	1.345	691
2012	15	108	6-4	4.096	0	71	1.207	456

#### Joe Blanton, LAA

With his decision to sign with the Angels this offseason, Joe Blanton goes where he hasn't been in four years: the American League. Unfortunately, his time in the National League didn't do anything to boost Fantasy owners' confidence in him. Not only did he battle injuries for much of that time, missing most of 2011 with an impingement in his elbow, but he compiled a 4.51 ERA in 115 appearances, including 110 starts. True, pitching in a hitter's park in Philadelphia for most of that time didn't help, but he wasn't any better in a 10-start stint with the Dodgers late last year, posting a 4.99 ERA. At a time in baseball's history when pitching is back on the rise, with so many young hurlers putting up what Fantasy owners used to regard as ace numbers, a 4.00 ERA and 1.30 WHIP just doesn't measure up anymore. And against AL lineups, Blanton might have trouble achieving even that. Because he's capable of pitching deep into games, he might deliver some cheap wins for AL-only owners, but that's about it.

Year	GS	INN	W-L	ERA	CG	Κ	WHIP	Roto Rank
2013 (proj)	30	185	8-11	4.622	0	152	1.292	433
2012	30	191	10-13	4.712	2	166	1.262	296
2011	8	41	1-2	5.008	0	35	1.476	930

# Zach Britton, BAL

Remember how Zach Britton was one of the game's most highly regarded pitching prospects entering 2011? Now, he's just the latest in a long line of former Orioles pitching prospects who completely fell apart once they made a few starts in the majors. That said, his 2012 performance wasn't quite as bad as his final numbers made it look. He was a disaster when he first got the call in mid-July, but keep in mind he was working his way back from a shoulder injury that dated back to the previous season. Once he got his feet under him, he put together a four-start stretch in August and September in which he went 4-0 with a 0.94 ERA, 0.98 WHIP and 9.1 strikeouts per nine innings. How's that for a



prospect? Of course, he then blew up in his next two starts and was quickly bumped to the bullpen, but for that one brief stretch when everything was going right, Britton showed just what he has to offer in Fantasy. He'll likely compete for a rotation spot in 2013, and if he wins it, he'll certainly be worth owning in ALonly leagues. Given his potential, he could end up factoring in mixed leagues at some point as well.

Year	GS	INN	W-L	ERA	CG	Κ	WHIP	Roto Rank
2013 (proj)	20	115	7-7	3.991	0	96	1.409	545
2012	11	60	5-3	5.072	0	53	1.541	724
2011	28	154	11-11	4.607	0	97	1.451	462

# **Clay Buchholz**, BOS

SP

After posting a 2.70 ERA and 1.23 WHIP the previous two seasons – including a sixth-place finish in Cy Young voting in 2010 -- Clay Buchholz returned from an injury-marred 2011 a different pitcher last season, posting a 4.56 ERA and 1.33 WHIP. His overall numbers don't do justice to the stats he put up as the season went on, as Buchholz produced a 3.45 ERA in 19 starts after June 1. Part of his poor overall performance could be attributed to the dysfunction of the coaching staff in 2012, but it's most likely due to his return from injury. Buchholz was limited to just 14 appearances in 2011. Because of his ugly overall numbers last year, he may be passed over as drafts go on. But Buchholz has the ability to put up a solid ERA and low WHIP. He makes for a great high-upside late round pick in most leagues.

Year	GS	INN	W-L	ERA	CG	Κ	WHIP	Roto Rank
2013 (proj)	32	205	14-11	3.512	2	146	1.263	195
2012	29	189	11-8	4.563	2	129	1.326	352
2011	14	83	6-3	3.484	0	60	1.294	465

# Mark Buehrle, TOR

Mark Buehrle was just one of the high-profile free agents signed by the Marlins last offseason who was flipped for younger, cheaper players this fall. While Buehrle may be glad to be heading to a potential contender in Toronto, the move to Miami was a positive one, at least where performance is concerned. The lefty posted his best strikeout and walk rates in several years, and the result was a 1.17 WHIP that was his lowest since 2001. Buehrle's biggest Fantasy asset, though, is innings, and he came through with his 12th straight season of pitching more than 200 frames. He shouldn't be any less durable or efficient in his return to the American League, but his ERA could take a hit, now that he is in the AL East. In Rotisserie formats, Buehrle's may not be a top 50 starting pitcher in those formats like he was last year.

Year	GS	INN	W-L	ERA	CG	Κ	WHIP	Roto Rank
2013 (proj)	33	215	14-11	3.977	1	122	1.288	335
2012	31	202	13-13	3.736	1	125	1.171	195
2011	31	205	13-9	3.594	0	109	1.296	252

# SP

**RP/SP** 

SP

SP

#### Madison Bumgarner, SF

While Madison Bumgarner didn't exactly break new ground last season, he didn't need to, as he had already established himself as a top-flight starter in his first two seasons in the Giants' rotation. Then again, if the season had ended in the middle of August, Bumgarner would have finished with decidedly better stats than he had in 2011. After making his 25th start on August 20, Bumgarner was 14-7 with a 2.83 ERA, walking a mere 1.7 batters per nine innings, as compared to the 13-13 record, 3.21 ERA and 2.0 BB/9 he registered the previous season. Then over his final seven starts, Bumgarner struggled to find the strike zone, as he walked 17 batters over 36 2/3 innings, going 2-4 with a 5.89 ERA. While he didn't have a great postseason, Bumgarner did a better job of throwing strikes, so Fantasy owners shouldn't worry about his control issues carrying over into this season. Owners can safely view the lefty as a top 20 starting pitcher. And if he has a true breakout in 2013, he could wind up being the ace of many Fantasy staffs.

Year	GS	INN	W-L	ERA	CG	Κ	WHIP	Roto Rank
2013 (proj)	33	210	16-9	3.129	2	201	1.148	53
2012	32	208	16-11	3.370	2	191	1.114	78
2011	33	205	13-13	3.210	0	191	1.212	106

#### A.J. Burnett, PIT

SP

SP

SP

SP

After falling out of favor with both the Yankees and Fantasy owners over the last two seasons, A.J. Burnett was traded back to the National League in 2012 and had a bounce-back campaign for the Pirates. He posted just three losses over his first 20 starts and despite a couple of rough outings down the stretch, finished 16-10 with a 3.51 ERA in his 31 starts. Pitching in the relatively weak NL Central, the right-hander struck out 180 batters in 202 1/3 innings pitched while walking just 62 on his way to a 1.24 WHIP. The 35-year-old has become more of a well-rounded pitcher at this stage of his career and should be able to post similar numbers in his second season in Pittsburgh. Burnett should be taken in the later middle rounds on Draft Day in 2013.

Year	GS	INN	W-L	ERA	CG	Κ	WHIP	Roto Rank
2013 (proj)	32	205	12-12	3.820	1	184	1.298	210
2012	31	202	16-10	3.514	1	180	1.240	117
2011	32	190	11-11	5.154	0	173	1.434	403

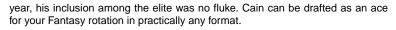
# Trevor Cahill, ARI

There's an interesting dichotomy with Trevor Cahill that is unique to Fantasy. Head-to-Head players may remember Cahill as a marginal pitcher in 2012. He gave up four runs or more in 11 of his 32 starts and didn't exactly endear himself to owners who got good, but not great, weeks from him. But Roto players saw a different Cahill in 2012, one who finished the year with a 3.78 ERA, 1.29 WHIP and a career-high 156 strikeouts. He eclipsed 195 innings for the third straight season and, even with a move to a smaller park, had a career-low in home runs allowed with 16. Granted, Cahill's more glaring dichotomy was that he ended up being a far better pitcher on the road (2.91 ERA) than at home (4.68 ERA), but add it all together -- or take advantage of the splits -- and you had a very good pitcher. He should be drafted in the later part of middle rounds in 2013.

Year	GS	INN	W-L	ERA	CG	Κ	WHIP	Roto Rank
2013 (proj)	33	210	12-14	3.686	1	170	1.281	213
2012	32	200	13-12	3.780	2	156	1.290	206
2011	34	208	12-14	4.160	0	147	1.425	330

# Matt Cain, SF

By almost every conceivable measure, Matt Cain had a career year in 2012. He set personal bests with 16 wins and a 2.1 BB/9 rate, had his highest K/9 rate (7.9) since his rookie season and posted his lowest ERA (2.79) and WHIP (1.04) for a full season. Though it hasn't always shown in his win total or ERA, Cain has been slowly, steadily improving his skill set with each successive season. Key to Cain's development has been the increased use of his slider, particularly on two-strike counts, as according to PitchFX data it has been his best pitch for getting swings-and-misses over the last two years. Even so, Cain is still not a great source of strikeouts, but he makes up for it with consistently low line drive rates and batting averages on balls in play (BABIP), which help lower his ERA and WHIP. Even though Cain had the lowest strikeout total of the top seven starters in both standard Rotisserie and Head-to-Head formats last



Year	GS	INN	W-L	ERA	CG	Κ	WHIP	Roto Rank
2013 (proj)	33	220	15-9	2.864	3	188	1.068	37
2012	32	219	16-5	2.790	2	193	1.040	29
2011	33	222	12-11	2.883	1	179	1.083	68

# Chris Capuano, LAD

SP

Chris Capuano's 2012 was a tale of two halves. Prior to the All-Star break, he was one of the biggest surprises in Fantasy, going 9-4 with a 2.91 ERA, 1.16 WHIP and 8.1 strikeouts per nine innings. Yup, hard to imagine ever sitting that player. Of course, the fact those numbers were regarded as a surprise should have clued Fantasy owners into what would happen next. He fell apart in the second half, going 3-8 with a 4.76 ERA, 1.30 WHIP and 6.4 strikeouts per nine innings. The real Capuano is likely somewhere in between the two extremes. Even at Dodger Stadium, he's too susceptible to the long ball to keep his ERA below 3.50, but he doesn't hurt himself with walks and holds his own in terms of strikeouts. You might even call him underrated if his impressive first half hadn't put him squarely on the map last season. Of course, he still might go undrafted in some leagues just because he ended the year on such a sour note, but you could certainly do worse than Capuano with a late-round pick in mixed leagues. Just understand that, at age 34, he doesn't really have any untapped potential.

Year	GS	INN	W-L	ERA	CG	Κ	WHIP	Roto Rank
2013 (proj)	32	190	10-12	4.121	0	152	1.279	357
2012	33	198	12-12	3.721	0	162	1.220	183
2011	31	186	11-12	4.548	1	168	1.349	295

#### Carlos Carrasco, CLE

Carlos Carrasco missed all of 2012 after undergoing Tommy John surgery to repair a torn UCL in his pitching elbow. The 26 year-old righty last pitched in 2011, when he sported a 4.62 ERA and 1.36 WHIP in 21 starts. However, those numbers look worse than they actually were. Carrasco had a 3.54 ERA after his 15th start, then went on an ugly run of six starts in July of 2011 -- with a 7.92 ERA -- before the UCL tear was discovered in August and he went under the knife. Carrasco was on the rise before the injury and was a top prospect before hitting the majors in 2009. How he will bounce back from Tommy John remains a mystery, but Carrasco is probably worth a late gamble in AL-only leagues based on his promise before his injury in 2011.

Year	GS	INN	W-L	ERA	CG	κ	WHIP	Roto Rank
2013 (proj)	18	105	6-7	4.114	0	77	1.371	606
2012	0	0	0-0	0	0	0	0	1155
2011	21	125	8-9	4.620	1	85	1.364	491

#### Andrew Cashner, SD

**RP/SP** 

SP

Andrew Cashner is the main player the Padres got back for Anthony Rizzo, whose performance in the second half last year speaks for itself. So how did San Diego make out in the deal? Hard to say yet because we've hardly seen Cashner in uniform. Though the Cubs used him in relief, the Padres tried to stretch him out as a starter midway through last season. It looked like a natural fit when he allowed two runs on two hits with one walk and nine strikeouts over 6 1/3 innings in his return from the minor leagues June 28 at Houston, but he didn't get a chance to build off that performance, straining a muscle in his back next time out. He did return for three appearances in September, but by then, he didn't have enough time to make an impression one way or another. With a fastball that hits triple digits, Cashner could be a revelation in Fantasy if he's able to keep his walks down as a starter, but whether the Padres will give him another chance and whether he'll hold up in the role remain to be seen. Because he's already dealing with a thumb injury that will sideline him for the first three weeks of this season, Cashner is a sleeper better left for NL-only leagues.

Year	GS	INN	W-L	ERA	CG	Κ	WHIP	Roto Rank
2013 (proj)	26	155	10-9	3.658	0	140	1.316	349
2012	5	46	3-4	4.273	0	52	1.317	645
2011	1	11	0-0	1.688	0	8	0.656	829



# Brett Cecil, TOR

Brett Cecil appeared to have a rotation spot locked up last spring training but was optioned to Double-A New Hampshire before opening day and spent some time down on the farm. He made nine starts at Double-A before being recalled in mid-June. The left-hander went 2-4 with a 5.72 ERA in nine outings for Toronto and was sent back to the minors in early August. Cecil was recalled in September to pitch out of the bullpen and finished the year with a 5.72 ERA in 21 appearances (nine starts). With all of the moves the Blue Jays made in the offseason, it looks as though the 26-year-old will once again be on the outside looking in for a spot in the rotation. Owners should keep in mind that an injury could make him a starter again or the team could choose to trade him at some point. With Cecil expected to pitch out of the bullpen to begin 2013, plan on leaving him for deeper AL-only formats on Draft Day.

Year	GS	INN	W-L	ERA	CG	κ	WHIP	Roto Rank
2013 (proj)	0	65	4-3	4.015	0	56	1.277	680
2012	9	61	2-4	5.723	0	51	1.516	1003
2011	20	124	4-11	4.731	2	87	1.326	596

#### Jhoulys Chacin, COL

SP

SP

As a rookie in 2010, Jhoulys Chacin had all the look of an emerging ace, as he posted a 3.28 ERA with 138 strikeouts over 137 1/3 innings for the Rockies. Chacin had a harder time fooling batters as a sophomore, and his third season was mostly a mess. After beginning the year with five starts that produced a 7.30 ERA, Chacin went on the disabled list with nerve damage in his right shoulder. When he finally returned in late August, Chacin got off to a hot start, but eventually he succumbed to poor command. Even when he pitched well, he was limited by the Rockies' low pitch counts for their starters. According to the Denver Post, the team is expected to return to a more traditional five-man rotation and pitch counts, but that doesn't mean that Chacin can be trusted in standard mixed leagues. Until he can get back to missing bats like he did as a rookie, he should only be drafted in deeper mixed leagues and NL-only formats.

Year	GS	INN	W-L	ERA	CG	Κ	WHIP	Roto Rank
2013 (proj)	32	160	10-11	4.050	0	116	1.406	447
2012	14	69	3-5	4.435	0	45	1.623	893
2011	31	194	11-14	3.619	2	150	1.314	231

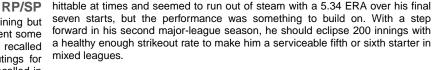
# Bruce Chen, KC

After posing as a legitimate mixed-league option in 2010 and 2011, Bruce Chen finally showed his true colors last year, his ERA swelling to 5.07 as hitters suddenly overcame whatever fear his 85-mile-per-hour fastball had instilled in them. The Royals never did bother to replace him, in part because they signed him to a two-year deal prior to the season. Of course, they didn't have any candidates to replace him even if they wanted to. This year, though, they do. Having acquired James Shields, Wade Davis and Ervin Santana in the offseason (after having also acquired Jeremy Guthrie late last season), the Royals no longer need to depend on Chen for innings. He's the favorite for the final rotation spot entering spring training, but Luis Mendoza, Luke Hochevar or any of an assortment of minor-leaguers could easily beat him out for the job. Yeah, maybe he'll get it together and recapture the magic that made him somewhat useful in previous years, but if "somewhat useful" is the most you can hope for, Chen probably isn't a gamble worth taking in Fantasy.

Year	GS	INN	W-L	ERA	CG	Κ	WHIP	Roto Rank
2013 (proj)	0	60	3-5	4.050	0	47	1.283	760
2012	34	192	11-14	5.071	0	140	1.367	419
2011	25	155	12-8	3.774	1	97	1.303	303

# Wei-Yin Chen, BAL

For a relative unknown coming out of the Japanese league, Wei-Yin Chen's chances of making an immediate contribution in Fantasy were a little higher than usual last year. No, he wasn't hyped to the level of a Yu Darvish or Daisuke Matsuzaka, and he didn't deserve to be. But unlike some of the pitchers that come over from Japan, he had both a mastery of the strike zone and a fastball that could touch the mid-90s. And he had both at an age (26) that still offered room for growth. So even though Chen wasn't a hot commodity on Draft Day, plenty of eyes were on him out of the gate, and for the most part, he didn't disappoint, going 4-0 with a 2.45 ERA in his first seven starts. Yeah, he was



Year	GS	INN	W-L	ERA	CG	Κ	WHIP	Roto Rank
2013 (proj) 2012			14-10 12-11					196 223

# **Tyler Cloyd**, PHI

Even with a dazzling run of awesome ERA (2.77, 2.26) and WHIP (1.05, 1.01) numbers in the last two seasons, Tyler Cloyd looks to be the odd man out in Philadelphia's rotation for 2013, bumped by the addition of John Lannan. On the surface, Cloyd's brief stint in the majors last year looks relatively nondescript (2-2, 4.91 ERA), but he had a solid 1.21 WHIP and struck out 30 batters in 33 innings. Cloyd, 25, is a great option in keeper leagues and makes for a decent gamble in NL-only formats, as he is just one injury away from being elevated into the Phillies' rotation. And at that point, he could return some nice value as a late-round pick.

Year	GS	INN	W-L	ERA	CG	κ	WHIP	Roto Rank
2013 (proj)					-		1.238	
2012	6	33	2-2	4.909	0	30	1.212	775

# Alex Cobb, TB

Alex Cobb is but one of the Rays' recent crop of talented young pitchers, so he has had to wait his turn for an opportunity to stick in the rotation. He first got a chance in 2011, but his season was cut short by thoracic outlet syndrome and subsequent surgery to remove a blockage near a rib. Cobb began 2012 at Triple-A Durham, but Jeff Niemann's broken fibula opened the door for a second chance. This time, Cobb remained in the rotation, making 23 starts. It took him awhile to get on track, though, as Cobb struggled with command and turned in a 5.05 ERA and 1.44 WHIP through his first 11 starts. Over the last two months of the season, Cobb looked more like the control artist that he was in the minors, as he produced a 3.16 ERA and 1.08 WHIP over his last dozen turns in the rotation. Though some standard mixed league owners may look at Cobb's year-end stats and pass him over, his potential to be an efficient, strikeout-producing pitcher makes him a viable pick in the middle-to-late rounds.

Year	GS	INN	W-L	ERA	CG	Κ	WHIP	Roto Rank
2013 (proj)	30	185	11-10	3.649	1	156	1.205	212
2012	23	136	11-9	4.027	2	106	1.247	302
2011	9	53	3-2	3.418	0	37	1.329	646

# **Gerrit Cole**, PIT

Given all that was happening with Dylan Bundy, Gerrit Cole's rise up the minorleague ladder in 2012 kind of went by the wayside. But the first overall pick in the 2011 draft advanced all the way to Triple-A Indianapolis in his first professional season and had success at every level. He isn't quite a finished product -- at times, he tries to do too much, which compromises his location -but his stuff and ability to command his stuff are as good as you'll find in a minor-leaguer. The Pirates will surely give him more time at Triple-A after he made only one start there last year, but once he thoroughly dominates that level, the only other place he can go is Pittsburgh. And given the Pirates' rotation of castoffs and second-tier prospects, he should have a spot waiting for him. Cole has the kind of pedigree and arsenal that should make him an instant success in the majors, so when he gets the call, you'll want him on your roster. You might even have to invest a late-round pick in him on Draft Day to ensure it happens.

Year	GS	INN	W-L	ERA	CG	Κ	WHIP	Roto Rank
2013 (proj)	14	80	4-6	4.050	0	68	1.288	650



SP

SP

#### Josh Collmenter, ARI

**RP/SP** 

SP

SP

SP

With the amount of disdain some Fantasy owners use when speaking of Josh Collmenter, one might expect to open up his player page and see disturbing images of him pushing old ladies down stairs. But this is not the case. Collmenter has two straight seasons of sub-4.00 ERA and a career WHIP of 1.14. In 28 appearances in 2012, Collmenter struck out 80 batters in 90 1/3 innings. So why the hatred? Maybe it was his first half, when he put up a 5.75 ERA in 12 appearances, including four starts. Perhaps it was Arizona's insistence on trotting out Collmenter instead of promoting Trevor Bauer. Collmenter, though, doesn't really deserve the scorn. He's a good pitcher with good numbers throughout his career, both in the minors and majors. Collmenter doesn't deserve the Fantasy hatred he's received, but he won't have much value in 2013, either. This, however, is based more on his role, with Arizona having an embarrassment of pitching riches. Collmenter will likely enter 2013 in long relief, which limits his value to NL-only leagues.

Year	GS	INN	W-L	ERA	CG	Κ	WHIP	Roto Rank
2013 (proj)	18	122	8-6	3.531	0	90	1.136	392
2012	11	90	5-3	3.686	0	80	1.262	452
2011	24	154	10-10	3.382	0	100	1.069	203

#### **Bartolo Colon**, OAK

Through mid-August, Bartolo Colon was making his one-year, \$2 million deal look like a masterstroke for the Athletics. In 24 starts, Colon had garnered 10 wins with a 3.43 ERA, and he saved the bullpen by being highly efficient and going deep into games. Unfortunately, two dozen starts were all Colon gave the A's, as Major League Baseball handed down a 50-game suspension for a positive test for testosterone. He not only missed the last month and a half of the regular season and the entire postseason, but Colon will also miss the first five games of the 2013 schedule. That won't impact his value much, but it remains to be seen whether Colon can master the strike zone as effectively as he did last season. While Colon was worth starting in standard mixed leagues at times in 2012, he is best left to owners in deeper mixed and AL-only leagues

Year	GS	INN	W-L	ERA	CG	Κ	WHIP	Roto Rank
2013 (proj)	31	190	12-10	3.695	0	108	1.237	336
2012	24	152	10-9	3.427	0	91	1.208	290
2011	26	164	8-10	3.998	1	135	1.290	323

#### Patrick Corbin, ARI

Despite starting 17 games for Arizona in 2012, Pat Corbin looks like a man without a role for the 2013 Diamondbacks. It's not the greatest injustice -- Arizona has a stacked rotation and Corbin produced a 6-8 record and 4.54 ERA -- but there were some bright spots. In August, when Corbin was transitioned back to the rotation, he posted a 3.68 ERA and 1.15 WHIP. However, he followed that up with a 6.03 ERA in September and October. Don't expect much from Corbin in 2013, outside of a long relief/emergency starter role. He can be left undrafted in most formats.

Year	GS	INN	W-L	ERA	CG	Κ	WHIP	Roto Rank
2013 (proj)	27	160	10-11	3.938	0	126	1.262	367
2012	17	107	6-8	4.542	0	86	1.327	502

#### Kevin Correia, MIN

Kevin Correia had an up-and-down first campaign in Pittsburgh and that continued in 2012. He posted a 4.34 ERA over his first 16 starts, but won just five games due to poor run support. He would win each of his first four starts after the All-Star break, but then hit a rough patch and lost his role as starter. Some injuries in Pittsburgh forced him back into the rotation down the stretch and the right-hander finished 12-11 with a 4.21 ERA in 32 appearances (28 starts). Correia signed a two-year deal with the Twins in the offseason and will help bolster a rotation that struggled in 2012. The 32-year-old does not have much upside left in Fantasy but has proven to be a reliable starter and should see some decent run support in Minnesota. Correia remains more of an AL-only option heading into 2013, however.

)	Year	GS	INN	W-L	ERA	CG	Κ	WHIP	Roto Rank
n	2013 (proj)	31	185	9-12	4.378	0	99	1.351	537
J	2012	28	171	12-11	4.210	0	89	1.298	349
	2011	26	154	12-11	4.792	1	77	1.390	468

# Johnny Cueto, CIN

Here's a fun fact: Johnny Cueto did not set career-bests in ERA (2.78) and WHIP (1.17) in 2012. Nope, he did that in 2011 (2.31/1.09). He did, however, set a career high in wins (19) and strikeouts (170). And he finished 11th overall in points leagues among starting pitchers. All signs point to Cueto repeating -- if not improving upon -- his 2012 numbers. After a somewhat inauspicious start to his career, Cueto has improved to the point where he should be considered a borderline elite Fantasy option, especially in light of his higher strikeout rate. Cueto will likely be one of the top 15 pitchers taken on Draft Day and won't last much deeper than the middle rounds.

Year	GS	INN	W-L	ERA	CG	Κ	WHIP	Roto Rank
2013 (proj)	33	215	16-8	2.930	3	165	1.209	83
2012	33	217	19-9	2.779	2	170	1.171	49
2011	24	156	9-5	2.308	3	104	1.090	163

#### John Danks, CHW

If you want to give Johns Danks a pass for 2012 because of shoulder soreness, fine. That's a fair argument. But you'd still have to explain Danks' 2011, in which his ERA rose to above 4.00 for the first time in four years (and if you point to an oblique injury that took him out for a month, then we have to start wonder about Danks' durability, so it's a lose-lose proposition). Danks' value doesn't come from strikeouts, of which he doesn't get many -- it's from his steadiness in ERA and WHIP. They aren't spectacular, but, from 2008-2010, they were good enough to make Danks a deep mixed league option, because he pitched an average of 203 innings over that span. With two straight seasons of bloated ERA and WHIP, though, it's best to leave Danks to AL-only leagues on Draft Day.

Year	GS	INN	W-L	ERA	CG	Κ	WHIP	Roto Rank
2013 (proj)	31	200	11-12	4.005	1	144	1.335	368
2012	9	54	3-4	5.702	0	30	1.491	1001
2011	27	170	8-12	4.333	2	135	1.339	383

#### Yu Darvish, TEX

Rangers starter Yu Darvish finished 2012 with some solid, but probably disappointing, numbers. A 3.90 ERA, 1.28 WHIP and 221 strikeouts in 191 1/3 innings. While his first half (10-5, 3.59 ERA) was better than his second (6-4, 4.36), Darvish upped his strikeout rates in the second half, while slightly lowering his walk rate. His WHIP dipped from 1.36 to 1.18. In fact, his second half stats were inflated by four five-run-plus games in the month and a half after the All-Star Break. In his final eight starts, Darvish had a 2.35 ERA and 0.88 WHIP. This is probably the best stat to draw from his 2012, as it shows he didn't fatigue, he didn't get figured out by opposing teams and he was able to finish strong as Texas was in the playoff hunt. Whatever Darvish figured out at the end, it's likely he'll carry it over to 2013 and improve on his rookie year numbers. He'll probably be off most boards by the early part of middle rounds.

Year	GS	INN	W-L	ERA	CG	Κ	WHIP	Roto Rank
2013 (proj)	32	210	15-10	3.557	1	238	1.238	70
2012	29	191	16-9	3.904	0	221	1.280	115



SP

SP

#### Wade Davis, KC

#### RP/SP When Wade Davis first arrived in the majors to make six starts for the Rays late in 2009, he tantalized owners by striking out nearly a batter per inning. As a member of the Tampa Bay rotation for the following two seasons, Davis never came close to that level of dominance, getting only 228 Ks over 352 innings. With successive ERAs above 4.00, Davis was quickly surpassed by Jeremy Hellickson and Matt Moore as the attention-grabbing pitching phenoms. It took a move to the bullpen in 2012 to restore Davis' luster, as he gained 2 mph on his fastball and struck out 87 batters in 70 1/3 innings. On the heels of that success, Davis was traded this offseason -- along with James Shields -- to the Royals, who will try him once again as a starter. Davis will have a hard time matching his velocity and K-rate from his bullpen stint now that he is back in a rotation, but as he is just reaching his peak years, Davis could turn in a better season with the Royals than he ever did as a starter for the Rays. Particularly in points leagues where he can be used in a reliever slot, Davis is worth a late-round flyer in mixed leagues.

Year	GS	INN	W-L	ERA	CG	Κ	WHIP	Roto Rank
2013 (proj)	30	190	11-11	4.121	0	150	1.368	385
2012	0	70	3-0	2.431	0	87	1.095	380
2011	29	184	11-10	4.451	1	105	1.375	422

# Jorge De La Rosa, COL

SP

SP

SP

After missing nearly all of the 2012 season while recovering from Tommy John surgery, Jorge De La Rosa has become something of a forgotten man. He didn't help his own cause with his September return, in which he registered a 9.28 ERA in three starts, but Fantasy owners should give De La Rosa a mulligan on those first outings back from surgery. He was off to a good start in 2011 before getting shelved, and prior to that, De La Rosa had shown promise with high strikeout rates and growing ground ball rates. Any pitcher coming back from Tommy John surgery is a risk, but there are also plenty of success stories from which to draw encouragement. If De La Rosa reverts to form, he will have something to offer owners in standard mixed leagues. However, he is likely to go undrafted in most of those formats, so the shrewd move is to target him as a waiver claim or perhaps during the reserve round phase of your drafts.

Year	GS	INN	W-L	ERA	CG	Κ	WHIP	Roto Rank
2013 (proj)	32	170	11-10	3.918	0	145	1.359	364
2012	3	11	0-2	9.281	0	6	1.781	1407
2011	10	59	5-2	3.509	1	52	1.186	487

#### Cole De Vries, MIN

Cole De Vries wasn't considered a prospect of any measure when the Twins called him up to fill a rotation spot in late May (and again in late June), but with the exception of maybe Scott Diamond, he was the best of the nobodies the they used to patch up their starting rotation when everything that could go wrong (or should go wrong, in this case) went wrong early last year. He didn't blow hitters away or anything, but he threw strikes and avoided the big inning. He has a tendency to serve up homers, so he'll need to maintain a low walk rate to have any chance of repeating last year's success. His minor-league track record works in his favor, as far as that goes. Provided De Vries wins a rotation spot in spring training, which is no certainty, he'll be worth a flier in AL-only leagues for his potential to help in wins and WHIP, but you'll want to pull the plug on him quickly if he proves to be a one-year wonder.

Year	GS	INN	W-L	ERA	CG	Κ	WHIP	Roto Rank
2013 (proj)	15	90	5-7	4.300	0	57	1.267	665
2012	16	88	5-5	4.106	0	58	1.209	526

# Randall Delgado, ARI

At times in 2012, Randall Delgado, who beat out Julio Teheran for the fifth starter role in spring training, looked like he was on the verge of meeting all the hype heaped on him when he was coming up through the minors. Twice he pitched a full eight innings, and he allowed three earned runs or fewer in 10 of his final 13 starts. Still, at age 22, he proved to be too erratic for a contending ballclub and was shipped to the minors in July. His biggest issue, as is often the case for young pitchers, was poor control. He didn't give up an especially high number of hits -- he just issued too many walks, which at times led to high pitch counts. Unlike his first stint with the Braves in 2011, he did produce a strikeout



rate befitting of his talents, which shows he's able to fool major-league hitters. Still, the Braves decided to make him someone else's project this offseason, shipping him to Arizona in the Justin Upton deal. Because he'll have to overcome both Patrick Corbin and Tyler Skaggs for a rotation spot, he isn't worth drafting outside of NL-only leagues.

Year	GS	INN	W-L	ERA	CG	Κ	WHIP	Roto Rank
2013 (proj)	12	64	2-5	3.938	0	47	1.359	857
2012	17	93	4-9	4.370	0	76	1.414	631
2011	7	35	1-1	2.829	0	18	1.229	756

#### Ryan Dempster, BOS

SP

SP

Ryan Dempster was well on his way to a career year in 2012 with the Cubs --2.25 ERA and 1.04 WHIP through 16 starts -- before being sent to the Rangers in a deadline deal. Dempster went on to post an ugly 5.09 ERA with his new team, but did strike out a batter per inning. Although it's easy to point to the league change as a reason for Dempster's rise in numbers -- and that is significant after his signing with the Red Sox -- it should be noted that he went on the DL in mid-June with a lat strain and produced just a 4.50 ERA from that point forward. So it could have been a result of him still being bothered by the injury. Dempster will be 36 this season, and while he hasn't been the most consistent pitcher over his career, he has put together five nice seasons in a row, with a 3.74 ERA and 1.30 WHIP in that span. A move to Fenway for any other pitcher may be scary, but Dempster's last two stops (Texas and Chicago) were in hitter-friendly parks, as well. Dempster's not quite top-level, but he has been good enough as of late to be taken in the later rounds of most drafts.

Year	GS	INN	W-L	ERA	CG	Κ	WHIP	Roto Rank
2013 (proj)	32	195	13-11	3.785	0	167	1.287	211
2012	28	173	12-8	3.381	0	153	1.196	170
2011	34	202	10-14	4.804	0	191	1.448	367

# **Ross Detwiler**, WAS

Ross Detwiler was the "other guy" in the Nationals rotation, holding down the fifth spot for most of the season in relative anonymity. He didn't draw the attention that Stephen Strasburg, Gio Gonzalez or Jordan Zimmermann did, and for obvious reasons. Detwiler lacked the prospect pedigree his fellow rotation members had in their minor league careers, and as a major leaguer, the lefty has been an unglamorous contact pitcher who has shuttled between starting and relieving. Despite all that, Detwiler did make Fantasy owners take notice as he held his own with a 10-8 record, 3.40 ERA and 1.22 WHIP in 2012. Though he recorded only 105 strikeouts in 164 1/3 innings, Detwiler compensated by throwing strikes and turning more than half of all hit balls into grounders. That alone didn't get Detwiler's ERA and WHIP well below the league average. He also got help from a .269 batting average on balls in play (BABIP) -- a rate that he will be hard-pressed to equal in 2013. Still, Detwiler can help with categories other than strikeouts and is worth drafting in deeper mixed league formats.

Year	GS	INN	W-L	ERA	CG	Κ	WHIP	Roto Rank
2013 (proj)	31	175	11-10	3.754	0	117	1.309	374
2012	27	164	10-8	3.396	0	105	1.223	261
2011	10	66	4-5	3.000	0	41	1.258	540



**Play FREE Fantasy Baseball** 

#### Scott Diamond, MIN

Prior to 2012, Scott Diamond's biggest claim to fame was that he was a Rule 5 draft pick in 2010. Plus, his name is Diamond, which is pretty cool in its own right. Now, though, he can add an even cooler distinction to his, um, name: 12-game winner. That's right. The soft-tossing lefty came in with his control and command and ended up making an out-of-nowhere contribution in Fantasy, going 10-5 with a 2.95 ERA and 1.20 WHIP in his first 19 starts. He slowed down some at the end, but not nearly as much as some people would have you believe. Other than the fact that he's just not supposed to be good, the list of negatives on Diamond is pretty short. He doesn't strike out batters, but he made up for it last year by leading the AL with only 1.6 walks per nine innings. Yeah, really. Still, for all the good things to say about Diamond's 2012 performance, is a control-and-command guy on a projected bottom-of-the-division ballclub really worth the investment on Draft Day? Probably not. They're pretty unspectacular. But if you find yourself needing one at some point in 2013, Diamond is among the best you can get.

Year	GS	INN	W-L	ERA	CG	Κ	WHIP	Roto Rank
2013 (proj)	32	200	11-11	3.780	1	109	1.265	369
2012	27	173	12-9	3.538	1	90	1.243	271
2011	7	39	1-5	5.077	0	19	1.744	1406

# R.A. Dickey, TOR

R.A. Dickey posted a 3.08 ERA in 60 appearances (58 starts) in his first two years for the Mets and took his game to the next level in 2012. He went 12-1 with a 2.15 ERA in his first 16 starts and earned his first career trip to the midsummer classic. While the knuckleballer was not as dominant down the stretch, he finished the year 20-6 with a 2.73 ERA in 34 appearances (33 starts) en route to winning the National League Cy Young award. Dickey led the National League with his 230 strikeouts and limited opponents to a .226 average. With the Mets looking toward the future, Dickey was traded to the Blue Jays in the offseason and received the extension he was looking for. While the move to the tough AL East will likely have an effect in his numbers, the 38-year-old will benefit from greater run support with a loaded lineup. Dickey went 2-0 with a 1.88 ERA in three starts against the American league last season. He should be gone in the early rounds in the majority of Fantasy leagues on Draft Day, but target him earlier in Rotisserie formats for his low ERA and WHIP and his ability to post a ton of strikeouts.

Year	GS	INN	W-L	ERA	CG	Κ	WHIP	Roto Rank
2013 (proj)	33	220	16-9	3.191	3	200	1.114	49
2012	33	234	20-6	2.735	5	230	1.053	8
2011	32	209	8-13	3.278	1	134	1.227	228

# Felix Doubront, BOS

Felix Doubront's overall numbers in 2012 (a 4.86 ERA and 1.45 WHIP) look like stats we would have expected from the 25 year-old, with one juicy carryover from his minor league days – 167 strikeouts in 161 innings pitched. Doubront's ERA and WHIP were going to be somewhat high, as he carried a 3.65/1.28 in over 600 minor league innings. But strikeouts sometimes go by the wayside in the transition to the majors -- Doubront's actually improved. Still, it's not crazy to be skeptical and wonder if he can reproduce those numbers. At times (May and July, for instance), Doubront looked great. At others (June, August and September), he decidedly did not. He's an asset in AL-only leagues because of his strikeout potential, but Doubront is a risky play in mixed leagues and should be left to the later rounds.

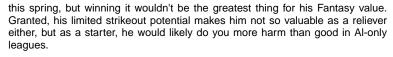
Year	GS	INN	W-L	ERA	CG	Κ	WHIP	Roto Rank
2013 (proj)	32	180	10-12	4.300	0	172	1.367	379
2012	29	161	11-10	4.863	0	167	1.447	351
2011	0	10	0-0	6.097	0	6	1.935	1357

# Brian Duensing, MIN

**RP/SP** 

SP

Over the last two seasons, Brian Duensing has a 5.66 ERA in 39 appearances as a starter and a 3.61 ERA in 48 appearances as a reliever. Pretty cut-anddried, right? Yet for some reason, the Twins keep trying to force him back into the starting rotation. Of course, they're not exactly dripping with alternatives, and even with the additions of Vance Worley, Kevin Correia and Mike Pelfrey this offseason, that remains true today. Duensing will be in the mix for a rotation spot



Year	GS	INN	W-L	ERA	CG	κ	WHIP	Roto Rank
2013 (proj)	15	120	5-9	4.275	0	77	1.383	697
2012	11	109	4-12	5.119	0	69	1.404	787
2011	28	162	9-14	5.233	1	115	1.516	626

# Danny Duffy, KC

SP

After a disappointing rookie season in which he posted a 5.64 ERA and 1.61 WHIP in 20 starts, Danny Duffy didn't get much of an opportunity to build on the performance last year, making only six starts before tearing the UCL in his left elbow and needing Tommy John surgery. Depending on how his recovery goes, he could return as soon as the All-Star break or as late as 2014. Though he showed some improvement with a 3.90 ERA and more than a strikeout per inning prior to his injury last year, he'll need to improve his control before he can live up to his potential, and his recovery will likely prevent him from making significant strides in that department this year. Outside of dynasty leagues and deeper AL-only formats, Duffy should probably go undrafted.

Year	GS	INN	W-L	ERA	CG	Κ	WHIP	Roto Rank
2013 (proj)	14	80	4-6	4.725	0	73	1.413	763
2012	6	28	2-2	3.904	0	28	1.590	839
2011	20	105	4-8	5.639	0	87	1.614	998

#### Nate Eovaldi, MIA

Nate Eovaldi had an eventful 2012 season, which saw him start out at Double-A Chattanooga, get recalled by the Dodgers to fill the rotation spot of the injured Ted Lilly (shoulder), get traded as part of the deal that netted Hanley Ramirez from the Marlins and finally become a key part of the Miami rotation. Despite all of the changes, much also remained the same for Eovaldi. The hard-throwing righty enjoyed success in the minors, registering a decent strikeout rate and a 3.09 ERA, but command was more elusive at the major league level. Then again, the 4.30 ERA he achieved in 22 starts with the Dodgers and Marlins isn't too bad for a 22-year-old with no Triple-A experience. Now at age 23, Eovaldi is expected to begin the season in the Marlins' rotation. He could develop into a starter that mixed league owners can trust, but he will have to improve substantially. On Draft Day, he should only be on the minds of NL-only owners.

Year	GS	INN	W-L	ERA	CG	Κ	WHIP	Roto Rank
2013 (proj)	30	170	8-12	4.129	0	123	1.400	489
2012	22	119	4-13	4.299	0	78	1.508	723
2011	6	35	1-2	3.635	0	23	1.385	828

#### Marco Estrada, MIL

SP

SP

SP

Marco Estrada had worked almost exclusively as a starter throughout his minor league career, and for the most part did so successfully, but it wasn't until 2012 that he got a chance to stick in a major league rotation. After beginning the season in the bullpen, the Brewers moved Estrada into the injured Chris Narveson's (rotator cuff surgery) spot. The 29-year-old didn't disappoint, as he finished with a 3.64 ERA and 143 strikeouts over 138 1/3 innings. Estrada's ability to pound the strike zone and get swings-and-misses didn't wane as he moved into a starting role, and his only glaring weakness was a propensity to allow flyballs at a high rate. That's a hazardous tendency to have when Miller Park is your home stadium, and Estrada allowed 11 home runs in 78 2/3 innings in Milwaukee. Estrada escaped with a 2.97 home ERA thanks to an unusually high strand rate, but he may not be quite as fortunate going forward. Still, Estrada offers enough in terms of strikeouts and a low ERA and WHIP that he should be drafted in standard mixed leagues, and he should be available in the later rounds.

Year	GS	INN	W-L	ERA	CG	Κ	WHIP	Roto Rank
2013 (proj)	30	185	11-9	3.795	0	181	1.205	190
2012	23	138	5-7	3.643	0	143	1.142	284
2011	7	93	4-8	4.079	0	88	1.209	454



#### Scott Feldman, CHC

After spending the first eight years of his career with the Rangers, Scott Feldman signed with the Cubs in November and will call Wrigley home for at least one year. Feldman's an interesting pitcher, as he finished 2012 with a 5.09 ERA and 1.38 WHIP in 123 2/3 innings in 21 starts and eight relief appearances. Feldman has said he prefers starting and the one season in which he started more than 25 games (2009, with 31) was arguably his best year, with a 4.08 ERA, 1.28 WHIP and 113 strikeouts in 189 2/3 innings. Feldman's seen his strikeout rate rise from 5.4 in 2009 to 7.0 in 2012, but he's been wildly inconsistent throughout his career. And if the upside of having Feldman in his supposed comfort zone of being a starter is a 4.08 ERA, he can be left to the late rounds of deeper leagues and middle rounds of NL-only leagues.

Year	GS	INN	W-L	ERA	CG	Κ	WHIP	Roto Rank
2013 (proj)	30	175	9-13	4.217	0	130	1.314	425
2012	21	124	6-11	5.094	0	96	1.383	604
2011	2	32	2-1	3.938	0	22	1.094	718

#### Mike Fiers, MIL

SP

SP

SP

SP

It's not every day that a soft-tossing righty can punch out a major league batter per inning, but that's exactly what rookie Mike Fiers did for the Brewers last season. He quickly became a Fantasy favorite, as he made it into the first week of August with a 6-4 record, 1.80 ERA and 1.01 WHIP. As good as Fiers was at racking up Ks and limiting free passes, those numbers were too good to be true. A flyball pitcher, Fiers somehow managed to allow only three home runs through his first 80 innings, but over the last two months of the season, his luck reversed dramatically. In his final 10 starts, Fiers allowed nine home runs over just 47 2/3 innings, and he posted a 6.99 ERA over that span. Owners shouldn't expect either version of Fiers to show up in 2013, as he should find the middle ground. His end-of-season 3.74 ERA and 1.26 WHIP are probably not far from what he will put up this coming season. Even during his slump, Fiers kept on getting strikeouts, so despite his low velocity, he can help in that category. Consider him a late-round option in standard mixed leagues.

Year	GS	INN	W-L	ERA	CG	Κ	WHIP	Roto Rank
2013 (proj)	20	135	8-8	3.733	0	138	1.185	151
2012	22	128	9-10	3.736	0	135	1.261	276
2011	0	2	0-0	0.000	0	2	2.500	1252

# **Doug Fister**, DET

There are few ironies in baseball greater than Doug Fister's middle name being Wildes. Pinpoint control has been Fister's calling card since arriving in the majors in 2009, so wildness is one thing owners don't have to worry about with him. Fister did walk just over two batters per nine innings in 2012, which for him borders on complete disregard for the strike zone, but he made up for it by increasing his strikeout rate per nine innings by 26 percent. Relying less on his fastball, Fister threw his curveball more often last year and got far more swingsand-misses on it. Perhaps not coincidentally, he also got far more horizontal movement on it. It's hard to trust that a one-year change will be lasting, but the prospect of Fister being able to help with ERA and WHIP and not hurt you in strikeouts is an enticing one. Even if his K-rate drops a bit, Fister is worth drafting among the top 40 starting pitchers.

Year	GS	INN	W-L	ERA	CG	Κ	WHIP	Roto Rank
2013 (proj)	32	210	13-10	3.600	2	163	1.229	159
2012	26	162	10-10	3.451	2	137	1.194	214
2011	31	216	11-13	2.829	3	146	1.063	97

# Gavin Floyd, CHW

White Sox righty Gavin Floyd finished 2012 at pretty much the same point he's finished each of the last four seasons -- sitting on a 4.00-plus ERA, with OK strikeout numbers, about 11 wins and a decent WHIP. His actual numbers: 4.29 ERA, 1.36 WHIP, 144 strikeouts in 168 innings and 12 wins. Floyd isn't flashy, but he is consistently decent. At this point, with more than 1,100 innings under his belt, we have an idea of what Floyd offers. It's actually kind of comforting to know he can consistently produce almost the same numbers every season, especially with so many pitchers leaving us guessing which version will show up each year. Floyd won't hurt a team, but he also won't be asked for in a lot of trade offers. He's almost like the local news: it's helpful, you value it, but it

doesn't bring any wow factor. Floyd should bring back value in that grey area between 12-team leagues and AL-only formats in 2013.

Year	GS	INN	W-L	ERA	CG	Κ	WHIP	Roto Rank
2013 (proj)	32	200	12-11	3.915	1	167	1.280	238
2012	29	168	12-11	4.286	0	144	1.363	298
2011	30	194	12-13	4.368	1	151	1.162	199

# Jeff Francis, COL

It's asking a lot of Fantasy owners to get excited about Jeff Francis, given that the lowest ERA he has recorded over his last four seasons was 4.82 (in 2011 with the Royals). Francis was actually an improved pitcher last season, though his 5.58 ERA doesn't tell that story. The lefty improved his strikeout, walk and ground ball rates, but righties hit .351 against him when the ball was in play, and he allowed a 277 average on ground balls versus all hitters. Not that every righthanded hitter he faced was a pull hitter, but maybe it's not a coincidence that the Rockies featured weak defense on the left side of the infield, particularly while Troy Tulowitzki was sidelined by groin surgery. Perhaps Tulowitzki's return in 2013 will save Francis from a few base hits, and he can get his ERA and WHIP low enough that he can be a viable option in NL-only leagues.

Year	GS	INN	W-L	ERA	CG	κ	WHIP	Roto Rank
2013 (proj)	30	160	9-11	4.219	0	105	1.394	509
2012	24	113	6-7	5.575	0	76	1.478	814
2011	31	183	6-16	4.820	1	91	1.437	729

# Christian Friedrich, COL

SP

SP

SP

The Rockies had trouble finding reliable starting pitching last season, but despite a promising start to his year, Christian Friedrich was not a part of the solution. Friedrich looked dominant in his first two starts after his callup in early May, but in his subsequent 14 starts, the 25-year-old rookie registered a 7.03 ERA. As is the case with many Rockies pitchers, Friedrich was punished by the long ball. Over the course of the season, he allowed 14 home runs in 84 2/3 innings, and 10 of those came at Coors Field. Friedrich's season came to a premature end when he was shut down with a stress fracture in his lower back in early August. He could still wind up competing for a rotation spot in 2013, but having pitched only 30 innings at Triple-A, he could return to that level for more seasoning. That makes Friedrich a low-end option in deep NL-only leagues.

Year	GS	INN	W-L	ERA	CG	Κ	WHIP	Roto Rank
2013 (proj)	20	100	4-8	4.410	0	83	1.290	642
2012	16	85	5-8	6.165	0	74	1.559	885

# Yovani Gallardo, MIL

On a per-inning basis, of all pitchers with 600 or more innings over the last four seasons, only Tim Lincecum and Clayton Kershaw have thrown more strikeouts than Brewers ace Yovani Gallardo. In terms of total number of strikeouts, only six pitchers have bested Gallardo over the same period, so by any measure, Gallardo has established himself as one of the most reliable sources of Ks in Fantasy. Unfortunately for his Fantasy owners, he has been less dependable at minimizing walks, limiting home runs and getting through innings efficiently. That has prevented Gallardo from joining the elite ranks where we typically find strikeout-per-inning starters. Though he has demonstrated low walk and home run rates at times, the fact is that he has not posted a sub-3.50 ERA in any of the last four seasons, and he has finished with a WHIP below 1.30 just once during that period. While Gallardo is a safe bet for strikeouts and wins, his liabilities in other categories drops him just outside the top 15 starting pitchers.

2	Year	GS	INN	W-L	ERA	CG	κ	WHIP	Roto Rank
s	2013 (proj)	33	205	18-8	3.337	2	210	1.239	65
<	2012	33	204	16-9	3.662	0	204	1.304	124
9	2011	33	207	17-10	3.516	1	207	1.215	75



#### Freddy Garcia, BAL

# Freddy Garcia's 5.20 ERA in 2012 looked pretty ugly -- especially in light of his 3.62 EA in 2011 -- but he did manage a decent 1.37 WHIP, which should have resulted in an ERA of about a run less. but Garcia was tormented by home runs in 2012, giving up 18 in 107 1/3 innings, and produced a weirdly uneven season. Garcia actually excelled as a reliever last season, with a 2.42 ERA and 0.94 WHIP in 22 1/3 innings. But he was terrible as a starter, with a 5.93 ERA and 1.48 WHIP in 17 games. He will likely find a job somewhere in baseball; as a starter, he's probably best slotted as a reserve pitcher. As a reliever, Garcia has no value, even though he was far more effective in that role in 2012.

Year	GS	INN	W-L	ERA	CG	Κ	WHIP	Roto Rank
2013 (proj)	23	137	10-7	4.402	0	91	1.365	499
2012	17	107	7-6	5.199	0	89	1.370	570
2011	25	147	12-8	3.620	0	96	1.343	308

# Jaime Garcia, STL

SP

SP

RP/SP

Statistically, Jaime Garcia's 2012 wasn't all that different from his first two majorleague seasons, but in a year when many expected him to take the next step and cross the 200-inning threshold for the first time, he instead went the other way, making only 20 starts. The culprit was tearing in his rotator cuff and labrum, which sidelined him from early June to mid-August and popped up again in the postseason, when he angered teammates by attempting to pitch through pain, risking both his long-term health and their playoff chances. Though most physicians recommended surgery in the offseason, Garcia has chosen to rehab the injury instead, hoping to be ready in time for the start of the regular season. Naturally, fewer expect 200 innings from him this time around. Even at 100 percent, his contributions leave something to be desired. With pitching back on the upswing across baseball, his 1.30-plus WHIP hardly sets him apart, and he doesn't strike out batters at a particularly high rate. Plus, he seems to come unraveled on the road, posting a 4.47 ERA there compared to 2.48 at home for his career. Considering he'll be pitching with an injury that could force him to the operating table at a moment's notice, you wouldn't want to invest more than a late-round pick in Garcia.

Year	GS	INN	W-L	ERA	CG	Κ	WHIP	Roto Rank
2013 (proj)	30	185	12-8	3.405	2	152	1.249	207
2012	20	122	7-7	3.921	0	98	1.364	430
2011	32	195	13-7	3.560	2	156	1.320	185

# Matt Garza, CHC

Matt Garza's 2012 campaign was mired by injuries as he was able to make just 18 starts before an elbow injury ended his season in July. He went 5-7 with a 3.91 ERA in his 18 outings and continued to dominate the National League with 96 strikeouts in 103 2/3 innings pitched. The right-hander also walked just 32 while giving up 90 hits. Garza's elbow has healed and he has been cleared for his normal offseason routine, so the 29-year-old should be fine heading into the 2013 season. Garza has posted some solid numbers since coming to the Cubs in 2011, but poor run support continues to hinder his win total. Still, he has the potential to record 200 strikeouts with a full season of work and has not posted an ERA over 4.00 since his rookie campaign. While there is a slight injury risk, Garza should be gone by the middle rounds in most Fantasy formats on Draft Day.

Year	GS	INN	W-L	ERA	CG	Κ	WHIP	Roto Rank
2013 (proj)	27	170	10-9	3.494	2	162	1.235	162
2012	18	104	5-7	3.907	0	96	1.177	397
2011	31	198	10-10	3.318	2	197	1.258	140

# Dillon Gee, NYM

Dillon Gee was one of the more pleasant surprises in Fantasy on 2011 after going 13-6 with a 4.43 ERA in 30 appearances (27 starts). But the 2012 season didn't begin all that well for Gee, posting a 5.65 ERA in his first seven starts, before eventually getting back on track. His season ended in mid-July, however, as the right-hander underwent surgery to repair a blocked artery in his pitching shoulder. Gee finished 6-7 with a 4.10 ERA in his 17 starts and struck out 97 in 109 2/3 innings pitched. Keep an eye on his progress during the offseason as the 26-year-old is expected to be in the rotation next season as long as he's healthy. With the ability to strike out a healthy amount of batters with a



respectable ERA, owners could do worse than Gee in NL-only formats and some deeper mixed leagues in 2013.

Year	GS	INN	W-L	ERA	CG	Κ	WHIP	Roto Rank
2013 (proj)	30	180	10-10	3.750	1	154	1.211	242
2012	17	110	6-7	4.103	0	97	1.249	421
2011	27	161	13-6	4.425	1	114	1.375	341

# Kyle Gibson, MIN

Considered their top prospect as recently as 2011, Kyle Gibson is back in the picture for the Twins after missing most of the last two seasons because of Tommy John surgery. He returned to make 13 appearances, including 11 starts, last season and was effective for the most part, averaging 10.5 strikeouts and 1.9 walks per nine innings, but he's still building up his endurance and regaining the feel for his secondary pitches. He never profiled as an ace exactly, but his stuff and command are good enough to make him an attractive Fantasy option if he meets his full potential. In his first full year back from Tommy John surgery, the Twins are expected to handle him with kid gloves, limiting him to 130-140 innings. Given the dearth of starting pitching in Minnesota, Gibson could still see some time in the majors in 2012 -- and probably should, considering he's already 25 -- but as a Tommy John survivor on a strict innings limit for a bad team, he probably isn't a rookie to target in single-season formats.

Year	GS	INN	W-L	ERA	CG	Κ	WHIP	Roto Rank
2013 (proj)	15	85	5-4	3.706	0	79	1.200	515

#### Gio Gonzalez, WAS

Gio Gonzalez has carried the stigma of being a pitcher with immense promise who hadn't fulfilled it due to control issues, but 2012 was the year he shed that label. In every year since his rookie season, Gonzalez has lowered his walk rate, and last year he whittled it down to a respectable 3.4 batters per nine innings. Meanwhile, he posted his highest strikeout rate in three seasons and allowed only nine home runs over 199 1/3 innings. Gonzalez has just the slightest of ground ball tendencies, so he will be a poor bet to match that latter number. He also could have trouble producing another 21 wins, as only Lance Lynn received more run support among qualifying National League starters. So while 2013 promises to be a slightly less productive season, Gonzalez has improved his control to the extent that he can be drafted among the top 15 starting pitchers.

Year	GS	INN	W-L	ERA	CG	κ	WHIP	Roto Rank
2013 (proj)	33	205	18-9	3.249	3	207	1.249	66
2012	32	199	21-8	2.890	2	207	1.129	22
2011	32	202	16-12	3.119	0	197	1.317	98

# Miguel Gonzalez, BAL

Chances are unless you're both a prospect aficionado and a diehard Orioles fan, you hadn't heard of Miguel Gonzalez prior to 2012. He wasn't even really seen as a prospect, but a 28-year-old frittering away the better years of his life at Triple-A Norfolk, having already been discarded by the Angels and Red Sox organizations. But when he posted a 1.61 ERA, 0.72 WHIP and 10.7 strikeouts per nine innings in 14 appearances, including six starts, at Norfolk, the pitchingthin Orioles had no choice but to take notice. Boy, are they glad they did. Over the three months when he was up in the majors for good, Gonzalez was the Orioles' most consistent pitcher. And instead of falling apart once the league got a read of him, he actually improved during his time in the rotation, pitching six innings or more in nine of his final 10 starts with a 2.49 ERA during that stretch. His defining moment, though, came in the postseason, when he shut down the Yankees for seven innings in Game 3 of the ALDS. Gonzalez wasn't a particularly good source of strikeouts during any of those high points, which may in and of itself indicate he was pitching over his head, but he was so reliable to close out the season that you have to consider him among the top 75 starting pitchers on Draft Day.

Year	GS	INN	W-L	ERA	CG	Κ	WHIP	Roto Rank
2013 (proj) 2012	30 15		-	4.150 3.247	-			397 327

SP

SP

#### Zack Greinke, LAD

After several years of fluctuating ERAs -- from a Cy Young-clinching 2.16 mark in 2009 to a 4.17 mark the following year to a 3.83 mark in 2011 -- Greinke finally found the appropriate middle ground in 2012, posting a 3.48 mark in a career-high 34 starts between the Brewers and Angels. Measuring it against the high and low points of his career, the 2012 season was quite possibly Greinke in his truest, purest form. Still, you can't help but wonder if he has a little more in store. His numbers took an initial hit when he went from the Brewers to the Angels midseason, his ERA rising over 4.00 after a rocky first five starts. But once he fully adjusted, he was as good as ever, posting a 2.04 ERA in his final eight starts with the Angels. After signing a long-term deal with the Dodgers this offseason, his adjustment period will come in spring training. Once the season starts, not only will he be ready to roll, but he'll be in an environment that clearly favors pitching, more so than any of the other stops in his major-league career. Even if Greinke repeats his 2012 numbers, he'll have been worth selecting among the top-20 starting pitchers. The potential for him to shave half a run off his ERA and add three or four wins to his tally with an expected contender in Los Angeles bumps him up to a top-15 selection.

Year	GS	INN	W-L	ERA	CG	Κ	WHIP	Roto Rank
2013 (proj)	33	220	16-7	3.396	2	215	1.077	36
2012	34	212	15-5	3.476	0	200	1.196	102
2011	28	172	16-6	3.827	0	201	1.200	100

# <u>A.J. Griffin</u>, OAK

When A.J. Griffin first arrived in Oakland as a midseason callup, Fantasy owners could be excused for their collective lack of enthusiasm. He doesn't throw hard and posted mediocre strikeout rates in the upper minors, so despite some low ERAs and WHIPs, he didn't generate the buzz typically reserved for flame-throwing strikeout machines. We soon learned that Griffin isn't just a run-of-the-mill control pitcher. He is the owner of a curveball that usually sits in the upper 60s and gets batters to whiff or freeze at the plate. Despite the lack of a heater, Griffin coaxed strikeouts at a respectable rate -- 64 in 82 1/3 innings -- and popups at a robust 10 percent rate. He didn't achieve a 7-1 record, 3.06 ERA or 1.13 WHIP with a typical skill set, but over his 15 starts, Griffin looked like the real deal. He likely still has his skeptics, but the 25-year-old has the upside to make a late-round pick in standard mixed leagues pay off handsomely.

Year	GS	INN	W-L	ERA	CG	Κ	WHIP	Roto Rank
2013 (proj)	30	175	12-9	3.600	1	146	1.160	192
2012	15	82	7-1	3.061	0	64	1.130	368

#### Jeremy Guthrie, KC

SP

SP

Seemingly everybody but the Rockies knew Jeremy Guthrie wasn't going to work out in Colorado. A pitch-to-contact, flyball guy at a place where every flyball has a chance of going out of the park? Yeah, good luck with that. Fortunately, his 6.35 ERA -- nope, not a misprint -- during his stay in Colorado didn't scare everyone away. The Royals took a flier on him as a replacement for the equally disastrous Jonathan Sanchez, and he responded with arguably the best stretch of his career. His first three starts with Kansas City were a little bumpy as he struggled to cope with life after Coors Field, but once he realized he no longer had to live in fear of the seven-run inning, he recovered to go 5-0 with a 2.17 ERA and 1.03 WHIP in 11 starts. He pitched seven innings or more in eight of those starts, which is mainly what got the attention of Fantasy owners. Guthrie has had other stretches in his career when he was useful in Fantasy -- most notably, in 2008 and 2010 -- but judging by how quickly he was able to turn his 2012, he might be set for his best run yet. He'll likely go undrafted in standard mixed leagues, but he's worth monitoring out of the gate in case the strong finish carries over.

Year	GS	INN	W-L	ERA	CG	Κ	WHIP	Roto Rank
2013 (proj)	32	205	10-13	4.258	1	118	1.341	453
2012	29	182	8-12	4.756	0	101	1.409	589
2011	32	208	9-17	4.327	2	130	1.341	395

#### Roy Halladay, PHI

The 2012 season was an odd one for Roy Halladay. After years of absolute domination, Halladay's ERA crossed the 4.00 mark for the first time since 2004. It was the first time in a season in which he pitched 100 or more innings that he



didn't throw a complete game and the first since 2006 in which he didn't throw a shutout. Making just 25 starts because of a strained lat behind his right shoulder, Halladay's season is likely just an aberration. Yes, he's 35, but Halladay has shown very few sings of aging and still produced a 1.22 WHIP on the season, a mark that most starters would take in a heartbeat. Most of the damage that Halladay inflicted on his ERA was done in September, when he put together a 6.84 ERA in five starts. He only lasted 1 2/3 in one of those, and pitched through shoulder spasms in the season's final start. Give Halladay a pass on his 2012 season. An offseason of rest should return him to elite status for 2013. He will be an early round pick in most formats.

Year	GS	INN	W-L	ERA	CG	Κ	WHIP	Roto Rank
2013 (proj)	32	230	14-11	3.404	3	189	1.183	96
2012	25	156	11-8	4.490	0	132	1.222	289
2011	32	234	19-6	2.349	8	220	1.040	13

#### Cole Hamels, PHI

SP

Cole Hamels entered 2011 as almost the forgotten member of a studly Phillies pitching staff, behind Cliff Lee and Roy Halladay. But when the season was over, it was Hamels who had the best numbers of the trio. Granted, Halladay was hurt and Lee had the ultimate bad luck season (with numbers that were as good, if not better, than Hamels', and he had only six wins to show for it), but Hamels still had a stellar season, setting personal highs in wins (17) and strikeouts (216). At 29, Hamels is still on the right side of 30 and his situation gets even better when owners consider he'll have the luxury of Chase Utley and Ryan Howard powering the offense from the start of the season. Additionally, Hamels' role as the No. 3 pitcher in the rotation will line him up against lesser pitchers on the other side, putting him in line for more chances at wins. It may not reach the last season's level, but Hamels is in line for another great season in 2013. He will be off the board in the early rounds of most drafts.

Year	GS	INN	W-L	ERA	CG	Κ	WHIP	Roto Rank
2013 (proj)	33	225	17-9	2.920	3	220	1.093	21
2012	31	215	17-6	3.051	2	216	1.124	37
2011	31	216	14-9	2.792	3	194	0.986	38

# <u>Jason Hammel, BAL</u>

SP

Turns out Jason Hammel wasn't a lost cause. He just really needed to get out of Colorado. In his first year post-Coors, he came out of the gate 8-2 with a 2.62 ERA, 1.12 WHIP and 8.7 strikeouts per nine innings in 14 starts and was clearly the ace of a surprising Orioles pitching staff. But then he had surgery to remove loose cartilage from his knee in mid-July and missed the next two months. He made only four starts, including the postseason, after returning from the procedure in September and didn't do anything in those four starts to refute or validate his performance from earlier in the year, which is both good and bad news. The bad news is that you'll be forced to take a leap of faith on him again if you want him in Fantasy. The good news is you'll be able to get him for dirt cheap. After all, starting pitcher is a deep position, and Hammel has never even had a 180-inning season. Still, he showed enough potential last year that he has legitimate sleeper appeal.

Year	GS	INN	W-L	ERA	CG	Κ	WHIP	Roto Rank
2013 (proj)	29	170	12-9	3.653	2	155	1.247	225
2012	20	118	8-6	3.432	1	113	1.237	303
2011	27	170	7-13	4.755	0	94	1.427	607

#### Tommy Hanson, LAA

When the Braves remade Tommy Hanson's delivery prior to the 2012 season, they were hoping to prevent further wear and tear on his already damaged right shoulder. Unfortunately, that's not all they prevented. They prevented him topping 90 miles per hour with his fastball. They prevented him from pounding the strike zone, which prevented him from getting through six innings more often than not. Oh, they remade him all right. They remade him right into the scrap him, which is how the Angels were able to nab him for only Jordan Walden. Yeah, Walden's a relatively big-name reliever and all, but wasn't Hanson the top pitching prospect in baseball just a few short years ago? And didn't he more or less live up to the hype in his first three big-league seasons? One little tear in the rotator cuff in 2011, and that's it. Game over. Thanks for playing. Now, it's possible Hanson could rebound to a degree in his first season with the Angles. He's only 26, and even with the reduced velocity, he still struck out nearly a batter per inning. Still, with that new delivery, he was on fumes at the end of last season, pitching fewer than six innings in 11 of his final 13 starts. Given his pedigree, Hanson wouldn't be the worst middle-to-late-round gamble you could make on Draft Day, but he's far from a safe bet to rebound.

Year	GS	INN	W-L	ERA	CG	Κ	WHIP	Roto Rank
2013 (proj)	30	175	11-12	4.011	0	165	1.291	268
2012	31	175	13-10	4.483	0	161	1.454	312
2011	22	130	11-7	3.600	0	142	1.169	187

# J.A. Happ, TOR

J.A. Happ saw a change of scenery again in 2012, but enjoyed a bounce-back campaign after posting a 5.35 ERA over 28 starts in 2011. He went 7-9 with a 4.83 ERA in 18 starts for the Astros before being traded to the Blue Jays in mid-July. The left-hander initially pitched out of the bullpen for Toronto, but was eventually moved to the rotation and went 3-2 with a 4.59 ERA in six starts down the stretch. The Blue Jays added some starters in the offseason so it looks as though Happ will begin the season as a reliever. That doesn't mean he won't start down the road for Toronto, but plan on leaving the 30-year-old for AL-only formats on Draft Day. Happ would be worth a look in mixed leagues if he joins the rotation, however.

Year	GS	INN	W-L	ERA	CG	Κ	WHIP	Roto Rank
2013 (proj)	10	75	6-6	3.960	0	71	1.333	571
2012	24	145	10-11	4.790	0	144	1.403	373
2011	28	156	6-15	5.354	0	134	1.535	706

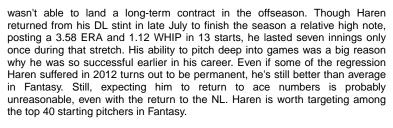
# Aaron Harang, SEA

After reviving his career with a move from the tiny Great American Ballpark to the cavernous PETCO Park in 2011, Aaron Harang jumped to another pitcherfriendly ballpark in Dodger Stadium in 2012 and delivered similar results. OK, so he struggled with his control at times, but he made up for it with a career-low home run rate of 0.7 per nine innings. At age 34, he's a flawed pitcher for sure, but his flaws are surmountable when he forces the opposition to play station to station. Pitching in Dodger Stadium allows him to do that. Strangely enough, 11 of the 14 home runs he surrendered came at home, so if anything, he has the potential to reduce that number in 2013. Though he doesn't excel in any one area, he's a reliable enough source of innings for NL-only leagues. You may not have much incentive to draft Harang in mixed leagues, but don't be surprised if he ends up being a matchups play for you later in the season.

Year	GS	INN	W-L	ERA	CG	Κ	WHIP	Roto Rank
2013 (proj)	30	180	9-11	4.050	0	128	1.428	474
2012	31	180	10-10	3.607	0	131	1.403	320
2011	28	171	14-7	3.639	0	124	1.365	248

#### <u>Dan Haren</u>, WAS

After the worst of his eight full big-league seasons in 2012 -- one in which he battled reduced velocity and landed on the DL for the first time -- Dan Haren gets an opportunity to return to the National League, where he put together the greatest stretch of his career as a Diamondback from 2008 to 2010. This time, he's headed to Washington on a one-year deal. At age 32, he's certainly capable of getting back on track, but between the reduced fastball and the balky back, it's far from guaranteed. Clearly, enough teams were skeptical that he



Year	GS	INN	W-L	ERA	CG	Κ	WHIP	Roto Rank
2013 (proj)	33	210	14-12	3.600	2	163	1.214	141
2012	30	177	12-13	4.330	1	142	1.291	274
2011	34	238	16-10	3.172	4	192	1.024	42

# Lucas Harrell, HOU

SP

Lucas Harrell won a spot in the rotation out of the spring last season and ended up being one of the more reliable starters for Houston. He posted a 4.56 ERA over his first 17 starts, including throwing his first career complete game shutout, but really opened some eyes on Fantasy after the All-Star break. The right-hander went 4-5 with a 2.87 ERA in his final 15 outings to finish the year with a 3.76 mark. The 27-year-old has never really been much of an option in Fantasy but coming off his 2012 campaign, Harrell will have low-end appeal on Draft Day. Plan on targeting Harrell in AL-only formats.

Year	GS	INN	W-L	ERA	CG	Κ	WHIP	Roto Rank
2013 (proj)	32	195	10-12	3.969	0	145	1.354	387
2012	32	194	11-11	3.764	1	140	1.358	287
2011	2	18	0-2	4.500	0	15	1.722	1306

#### Matt Harrison, TEX

Matt Harrison continued to impress in 2012, setting career-bests in wins (18), ERA (3.29), strikeouts (133), innings pitched (213 1/2), complete games (four) and WHIP (1.26). Essentially, any pitching category that might matter in Fantasy, Harrison improved upon from his solid 2011. Harrison was really haunted by just one month all season -- May -- in which he delivered a 5.15 ERA and 1.39 WHIP. But he followed that up with a 1.29 ERA in June and coasted the rest of the season. Harrison won't help much with strikeouts, but he still finished 22nd in points leagues among starting pitchers. It's safe to think Harrison will keep his ERA around the 3.30 level in 2013, but his lack of strikeouts hurts him in Roto leagues. He should be off the board by the early middle rounds in points leagues, and on the later end for Roto.

Year	GS	INN	W-L	ERA	CG	Κ	WHIP	Roto Rank
2013 (proj)	32	210	12-12	3.729	2	138	1.267	266
2012	32	213	18-11	3.291	4	133	1.261	138
2011	30	186	14-9	3.393	0	126	1.276	182

#### Matt Harvey, NYM

SP

SP

Matt Harvey forced his way to the majors 2012 after a dominant performance in the minors. His play clearly made a solid impression on the Mets. After posting a 3.68 ERA in 20 starts and striking out 112 batters in 110 innings pitched at Triple-A Buffalo, he received the call in late July and struck out 11 over 5 1/3 shutout innings while winning his major-league debut. The right-hander would allow more than three earned runs just once in his 10 starts down the stretch and went 3-5 with a 2.73 ERA. His 70-to-26 strikeout-to-walk ratio in 59 1/3 innings pitched projects well over a full season and the 23-year-old is expected to compete for a spot in the rotation during spring training. Few young pitchers have as much upside in Fantasy as Harvey and he should be a hot commodity on Draft Day. Don't let Harvey slip too late in most formats as he could be the next young phenom.

Year	GS	INN	W-L	ERA	CG	К	WHIP	Roto Rank
2013 (proj)	30	180	8-10	3.950	0	174	1.328	361
2012	10	59	3-5	2.730	0	70	1.146	457



SP

SP

#### Jeremy Hellickson, TB

It was yet another season where Jeremy Hellickson was a disappointment in the strikeout category and another season where he succeeded in spite of it. Though he finished with a losing mark of 10-11 for the Rays, Hellickson did a great job yet again of preventing runs, posting a 3.10 ERA in 31 starts. He also managed a better-than-average WHIP of 1.25 in spite of allowing a fair amount of contact. As in his rookie season, Hellickson's recipe for success was unorthodox; he was extremely adept at getting popouts, allowing few hits on balls in play and stranding roughly four out of every five runners who reached base. Even after two full seasons in the majors, owners could be tempted to call Hellickson a fluke, as most pitchers don't achieve low ERAs and WHIPs with mediocre strikeout and walk rates, and favorable strand and popup rates often don't carry over from one year to the next. However, Hellickson's strand and popup rates were high in the minors as well, so he very well could be the exception to the rule. He will continue to be a good target for mixed league owners in the middle rounds.

Year	GS	INN	W-L	ERA	CG	Κ	WHIP	Roto Rank
2013 (proj)	32	185	12-10	3.405	1	134	1.232	227
2012	31	177	10-11	3.102	0	124	1.254	225
2011	29	189	13-10	2.952	2	117	1.153	136

#### Liam Hendriks, MIN

SP

SP

When the Twins' makeshift rotation collapsed early last season, Liam Hendriks, the best of the organization's pitching prospects at the time, looked like he had a golden opportunity to step in and secure a rotation spot for the long haul. Unfortunately, that's not quite what happened. He stepped in, yeah, but instead of building off the 2.20 ERA and 0.98 WHIP he was putting together in the minors, he got lambasted, posting a 7.04 ERA in eight starts before the Twins mercifully returned him to the minors July 3. The good news is Hendriks' season didn't end there. He returned on Aug. 22 and posted a 4.40 ERA in eight starts, even recording his first victory on Sept. 19 after beginning his major-league career 0-9. The respectable finish likely earned him the inside track on a rotation spot to begin 2013, but it didn't exactly redeem him in the eyes of Fantasy owners. Clearly, he has potential, but he'll have to cut back on the number of home runs he allows to make good on it. Because he's not a strikeout-perinning guy, Hendriks isn't worth the leap of faith outside of deeper AL-only leagues.

Year	GS	INN	W-L	ERA	CG	Κ	WHIP	Roto Rank
2013 (proj)	32	180	9-12	4.600	0	110	1.389	558
2012	16	85	1-8	5.590	1	50	1.547	1425
2011	4	23	0-2	6.171	0	16	1.500	1372

# Felix Hernandez, SEA

Felix Hernandez took a bit of a step back in 2011 after winning the AL Cy Young award the year before, but he showed in 2012 why he is one of the elite options in Fantasy. After going 6-5 with a 3.13 ERA over 18 starts in the first half, the right-hander earned his third career trip to the midsummer classic and actually got stronger after the All-Star break. Hernandez would post a 2.99 ERA over his final 15 starts, including throwing four complete game shutouts, finishing the season with a 13-9 record and a 3.06 ERA. He also struck out more than 200 batters for the fourth straight campaign and his 56 walks were his lowest since 2007. A lack of run support has cost Hernandez wins for much of his career but his all-around stats make the 26-year-old one of the more valuable pitchers in the game. While trade rumors will likely pop up around the deadline, like they seemingly do every year, Hernandez should be considered a No. 1 Fantasy starter on Draft Day and will come off of boards in the first few rounds.

Year	GS	INN	W-L	ERA	CG	Κ	WHIP	Roto Rank
2013 (proj)	33	235	15-10	3.217	5	225	1.119	35
2012	33	232	13-9	3.065	5	223	1.142	64
2011	33	234	14-14	3.466	5	222	1.220	84

# Roberto Hernandez, TB

SP

Much of Roberto Hernandez's final year with the Indians -- and the only year in which he was not known as Fausto Carmona -- was lost to his dealing with an identity fraud charge in the Dominican Republic. When he finally rejoined the team, he was limited to three starts, as he left his final start with a sprained

ankle. It's easy to dismiss Hernandez, as his career is pockmarked with several truly awful seasons. When he has established command and been able to strand baserunners, he has been successful. The Rays inked Hernandez to a one-year, \$3.25 million deal this offseason to provide them with rotation depth. Though he could spend most of the year in the bullpen, Hernandez is worth a flyer in AL-only leagues, as he could provide some inexpensive rotation help for Fantasy owners at some point during the season.

Year	GS	INN	W-L	ERA	CG	Κ	WHIP	Roto Rank
2013 (proj)	26	140	7-11	4.564	0	76	1.443	748
2012	3	14	0-3	7.535	0	2	1.395	1393
2011	32	189	7-15	5.247	0	109	1.405	685

#### Luke Hochevar, KC

SP

SP

SP

The Royals so desperately want to be right about Luke Hochevar after investing the No. 1 overall pick in him in 2006 that they've kept him and his career 5.39 ERA in their starting rotation for the better part of five seasons. But if their acquisitions of James Shields, Wade Davis and Ervin Santana this offseason are any indication, even they're losing faith. It's not like Hochevar has shown them any real progress. Any attaboys that might have accompanied his careerhigh 32 starts last year were quickly muted by his 8-16 record and 5.73 ERA. The only reason he's even in the discussion for the fifth starter role is because his stuff is still better than most of his competitors', but now that the Royals have options, they don't need to have blind faith in his stuff. Most likely, you don't either -- not even in AL-only leagues. Come opening day, Hochevar might be in the bullpen or the minor leagues somewhere.

Year	GS	INN	W-L	ERA	CG	Κ	WHIP	Roto Rank
2013 (proj)	0	65	4-4	4.292	0	54	1.308	721
2012	32	185	8-16	5.730	2	144	1.419	629
2011	31	198	11-11	4.682	0	128	1.283	353

# **Derek Holland**, TEX

Rangers starter Derek Holland had a bit of a strange season in 2012, putting up his highest ERA since his rookie year (4.67) but posting a career-low 1.22 WHIP. The culprit? Thirty-two home runs allowed, fifth in the major leagues. Holland allowed just 22 home runs in 2011, when his WHIP was higher (1.35) but his ERA was lower (3.95). Looking at Holland's 2012 doesn't help sort much out. He went on the DL in June with shoulder fatigue, with his ERA at 5.10. When he came back in July, he managed a 4.40 ERA through he rest of the season, but allowed 21 of his home runs in that span. Holland was a hot prospect coming up in the system, but he's been dogged by inconsistency in his four-year career. It's fair to expect an ERA of about 4.10 from him, with a moderate strikeout total (maybe 170 in a 200-IP season) and a WHIP around 1.30. He's a late-round pick fodder in most drafts.

Year	GS	INN	W-L	ERA	CG	Κ	WHIP	Roto Rank
2013 (proj)	31	190	10-11	3.932	2	163	1.258	267
2012	27	175	12-7	4.671	0	145	1.220	263
2011	32	198	16-5	3.954	4	162	1.353	177

# **Daniel Hudson, ARI**

Depending on who you listen to, Daniel Hudson could return to the Diamondbacks as a long reliever in August (a scenario suggested by manager Kirk Gibson) or a starter in July (Hudson's assertion on Twitter). Whatever the case, it appears Hudson won't be much of a Fantasy force in 2013 -- even if he

does return as a starter in late July, Hudson will need some time to shake off rust and re-acclimate himself to the major leagues. He's a candidate to be stashed and then immediately put on the DL, but it's not worth employing that strategy in the draft and wasting a pick outside of NL-only formats. He's more of a post- draft add/drop. Hudson will eventually return to Fantasy relevance, but it likely won't happen until September, if at all.

Year	GS	INN	W-L	ERA	CG	Κ	WHIP	Roto Rank
2013 (proj)	11	65	4-3	3.877	0	51	1.246	674
2012	9	45	3-2	7.346	0	37	1.632	1370
2011	33	222	16-12	3.486	3	169	1.203	107



#### Tim Hudson, ATL

Despite needing almost all of April to complete his recovery from offseason back surgery, Tim Hudson still managed to win 16 games in 2012, reaching the mark for the third straight year. Though wins aren't the best measurement of a pitcher's ability, his are a testament to the consistency and efficiency that have made him such a highly regarded Fantasy option over the years, even in spite of his limited strikeout potential. At age 37 and with a newly repaired disc in his back, he managed to go seven innings or more in 13 of his 28 starts, and his walk rate kept his WHIP right around 1.20. Because he's a finesse pitcher, he should age more gracefully than most, meaning he likely has a year or two more of this type of production. Some Fantasy owners might be inclined to avoid Hudson just because of his age, but coming off a healthy offseason, he doesn't present all that much risk. If he drops out of the top 50 starting pitchers on Draft Day, he's a bargain.

Year	GS	INN	W-L	ERA	CG	Κ	WHIP	Roto Rank
2013 (proj)	33	210	14-11	3.729	1	112	1.224	262
2012	28	179	16-7	3.620	1	102	1.207	193
2011	33	215	16-10	3.223	1	158	1.139	88

# David Huff, CLE

David Huff appeared in six games for Cleveland in 2012, going 3-1 with a 3.38 ERA and 1.31 WHIP. Of the 10 earned runs he gave up, all came when Huff was starting (he had two scoreless appearances as a reliever). Huff had decent minor league numbers (3.76 ERA, 1.25 WHIP), but doesn't have overpowering strikeout numbers and looks to be squeezed out of the rotation for 2013. The 28-year-old lefty has no Fantasy value at this time.

Year	GS	INN	W-L	ERA	CG	Κ	WHIP	Roto Rank
2013 (proj)	21	135	6-8	4.333	0	88	1.319	585
2012	4	27	3-1	3.375	0	19	1.312	720
2011	10	51	2-6	4.085	0	36	1.421	775

# Phil Hughes, NYY

SP

SP

SP

Phil Hughes was a study in patience for his owners in 2012. By the end of May, he was sporting a 5.64 ERA and looked lost on the mound. Rumors were swirling about demotions and moves to the bullpen. But Hughes persevered, and put up a 3.70 ERA, striking out 116 batters in 138 2/3 innings from June on. This, of course, isn't very helpful for players speculating on Hughes for 2013. For all the promise and potential, the fact remains that he has a 4.39 ERA and 1.29 WHIP for his career. The only season in which he produced an ERA below 4.19 was 2009, when Hughes worked mainly from the bullpen. And his 35 home runs allowed were the second-most in baseball last year. He has his moments, and it looks like he fixed whatever ailed him in the first two months of 2012, but Hughes is a risky pick for a Fantasy pitching staff, as he rotates between "great" and disastrous" without warning. Home/road splits (3.74 at home, 4.76 on the road in 2012) can only do so much. At 26, after 635 major league innings, we have a picture of what Hughes is capable of and it doesn't add up to they hype that usually surrounds him. He can be left for the later rounds of most drafts.

Year	GS	INN	W-L	ERA	CG	Κ	WHIP	Roto Rank
2013 (proj)	29	175	12-9	3.960	2	144	1.211	176
2012	32	191	16-13	4.233	1	165	1.265	182
2011	14	75	5-5	5.786	1	47	1.487	849

# Philip Humber, HOU

**RP/SP** 

Philip Humber had a very erratic 2012. After throwing a perfect game in his second start of theseason, Humber went on an epic slide, finishing the year as a member of the bullpen, sporting a 6.44 ERA and 1.54 WHIP. He signed with Houston in the offseason, and his prospects don't look much better; yes, he has a rotation spot, but he needs to figure out what ailed him in 2012, which killed all momentum from a really solid 2011 (3.75 ERA, 1.18 WHIP). Humber is in deep AL-only territory, and owners taking a chance on him there still have to hope that Humber can return to 2011 levels. He shouldn't be drafted by teams that don't feel like crossing their fingers tightly every five days.

)	Year	GS	INN	W-L	ERA	CG	Κ	WHIP	Roto Rank
(	2013 (proj)	30	180	9-12	4.200	0	134	1.322	422
(	2012	16	102	5-5	6.441	1	85	1.539	1009
l	2011	26	163	9-9	3.755	0	116	1.178	265

#### Tommy Hunter, BAL

An at times effective, but mostly uninspiring starting pitcher for most of his time with the Rangers, Tommy Hunter was unable to find his footing in an everchanging Orioles rotation last year and had a miserable 5.95 ERA when he was optioned to Double-A Bowie in August. He returned as a reliever just a couple weeks later and was so impressive in the role that the Orioles might not even bother with him as a starter anymore. Not only did he post a 0.71 ERA in 10 appearances, but he hit 100 on the radar gun, gaining a good 6-7 miles per hour on his fastball (in terms of average velocity) with the change in role. Of course, no matter how hard he throws, he's not going to have much Fantasy value as a middle reliever, but if he gets off to a hot start in 2013, Hunter might deserve a pickup in AL-only Rotisserie leagues.

Year	GS	INN	W-L	ERA	CG	Κ	WHIP	Roto Rank
2013 (proj)	18	115	8-5	4.604	0	63	1.335	630
2012	20	134	7-8	5.454	0	77	1.407	722
2011	11	85	4-4	4.677	0	45	1.358	720

# Hisashi Iwakuma, SEA

Hisashi lwakuma began his first season in the majors pitching out of the bullpen for the Mariners, but eventually received a chance to start and did well in the rotation. He posted a 4.75 ERA and recorded two saves in 14 relief appearances before earning his first start on July 2. The right-hander would go 8-4 with a 2.65 ERA in 16 starts down the stretch and posted a 78-to-28 strikeout-to-walk ratio in 95 innings pitched over that span. Iwakuma is expected to be a part of the rotation from the beginning in 2013 and poses some intriguing value in Fantasy based on his performance as a starter last season -and the fact that he'll be eligible as both a starter and reliever. The Mariners should provide the 31-year-old with some better run support with the addition of Kendrys Morales in the offseason so plan on targeting Iwakuma in the late

Year	GS	INN	W-L	ERA	CG	К	WHIP	Roto Rank
2013 (proj)	31	185	13-10	3.503	0	148	1.254	208
2012	16	125	9-5	3.160	0	101	1.277	291

#### Edwin Jackson, CHC

rounds of standard mixed leagues.

The crazy, unpredictable career of Edwin Jackson took another unexpected turn in 2012 as he signed on to join the Nationals' potent rotation. Jackson's 4.03 ERA was just 24 points higher than the one he assembled for the Cardinals and White Sox the previous year, but not much else looked similar. Jackson struck out a career-high 8.0 batters per nine innings, thanks in large part to a 13 percent swinging strike rate that was far higher than any he had registered previously. That helped Jackson to shave 22 points off his WHIP to a career-low 1.22. Though it wasn't reflected in his ERA or 10-11 record, in many ways, this was Jackson's finest season. Given his long-standing pattern of inconsistency, along with the fact that he will turn 30 in September, Fantasy owners shouldn't expect him to build on or even repeat his 2012 performance. Jackson can go undrafted in standard mixed leagues, but he is still a must-own in deeper formats, regardless of which team he signs with as a free agent.

Year	GS	INN	W-L	ERA	CG	Κ	WHIP	Roto Rank
2013 (proj)	32	195	11-12	4.061	1	156	1.297	339
2012	31	190	10-11	4.033	1	168	1.218	220
2011	31	200	12-9	3.786	1	148	1.437	292



**RP/SP** 

**RP/SP** 

#### Ubaldo Jimenez, CLE

If there was an award for most maddening starter in baseball, Ubaldo Jimenez would probably win it over Francsico Liriano. By a hair. A former All-Star, Jimenez saw his ERA balloon to 5.40 in 2012, after a 4.68 ERA in 2011. The only reason this is all such a concern is because Jimenez dazzled in 2010, with a 2.88 ERA and 1.15 WHIP. And Jimenez compiled a 3.72 ERA in the two seasons before that. But, instead of just being able to write 2010 off as an aberration, Jimenez turns out brilliant stretches and games, giving Fantasy players a jab in the ribs, asking if we remember him. He had a six-game stretch with a 3.20 ERA and 40 strikeouts in 39 1/3 innings right before the All-Star Game. He pitched 11 games this season in which he allowed fewer than two runs. And then essentially every other start is a disaster. The only reason we have any faith in Jimenez putting up any kind of remotely good stats in 2013? Terry Francona is his new coach and he may be able to get through to Jimenez and right whatever went wrong these past two years. It's not enough to chase Jimenez in drafts, but, at this point, there can't be many Fantasy owners with his name highlighted on draft sheets.

Year	GS	INN	W-L	ERA	CG	Κ	WHIP	Roto Rank
2013 (proj)	33	195	10-14	4.431	0	162	1.456	449
2012	31	177	9-17	5.400	0	143	1.613	712
2011	32	188	10-13	4.683	2	180	1.402	335

#### Josh Johnson, TOR

After making only nine starts in 2011 due to shoulder inflammation, Josh Johnson managed to stay healthy for the entire 2012 season. Though Johnson piled up his highest innings total in three years, the rest of his stats were not quite up to par. He was able to get swings-and-misses near his typical rate, but fewer called strikes led to a dip in his strikeout rate. That additional contact added up to a 3.81 ERA and 1.28 WHIP -- numbers that are atypically high for Johnson. Poor run support helped to produce an abysmal 8-14 record. Now that Johnson is a Blue Jay, run support should not be an issue. He can still induce whiffs, so a rebound in strikeouts, ERA and WHIP could be in store, even with Johnson making the move to the American League. He still has ace potential, but because of his injury history and his disappointing 2012 numbers, it's safer to view Johnson as a top 30 starting pitcher.

Year	GS	INN	W-L	ERA	CG	Κ	WHIP	Roto Rank
2013 (proj)	32	200	13-9	3.240	1	178	1.175	108
2012	31	191	8-14	3.810	0	165	1.280	258
2011	9	60	3-1	1.641	0	56	0.978	406

#### Jair Jurrjens, BAL

What a difference a couple years makes. In July 2011, Jair Jurrjens was in the running to start the All-Star game, having compiled a 12-3 record and 1.87 ERA in 16 starts for the Braves. In 18 appearances (including 17 starts) since then, he's 4-7 with a 6.42 ERA. Jurrjens' downfall would be easier to understand if he came out of nowhere in 2011, but he was a mainstay in the Braves' starting rotation from 2008 right up until last year. At this time last year, the general belief was that a knee injury contributed to Jurrjens' second-half collapse in 2011, but he didn't rebound the way many had hoped. Even at Triple-A Gwinnett, where he made 14 starts, he had a 4.98 ERA last year. Jurrjens' track record is promising enough that the Orioles have signed on to give him a shot at winning a rotation spot in 2013, but the 27-year-old is too much of a Hail Mary for most Fantasy owners. Even when at his best, his poor strikeout rate made him more of a late-rounder in standard mixed leagues.

Year	GS	INN	W-L	ERA	CG	Κ	WHIP	Roto Rank
2013 (proj)	24	150	7-9	4.140	0	90	1.360	565
2012	10	48	3-4	6.890	0	19	1.862	1442
2011	23	152	13-6	2.961	2	90	1.224	200

# Jeff Karstens, PIT

Jeff Karstens dealt with a couple of injuries last season but continued to make progress as a starter for the Pirates. A shoulder issue sidelined him early on before a hip injury ended his season, but the right-hander ended up going 5-4 with a 3.97 ERA in 19 appearances (15 starts). He posted a 3.89 ERA as a starter and had an efficient 59-to-15 strikeout-to-walk ratio in 83 1/3 innings pitched in those outings. Karstens has made 20-plus starts just once in his



career due to injuries and inconsistencies but he is expected to compete for a spot in the rotation during the spring so keep an eye on how he does. The 30-year-old will be worth a look in NL-only formats as a starter but should be ignored in most Fantasy leagues on Draft Day.

Year	GS	INN	W-L	ERA	CG	Κ	WHIP	Roto Rank
2013 (proj)	20	125	6-9	4.032	0	78	1.224	523
2012	15	91	5-4	3.971	0	66	1.147	462
2011	26	162	9-9	3.382	1	96	1.207	281

# Joe Kelly, STL

SP

SP

SP

**RP/SP** 

**RP/SP** 

SP

Joe Kelly was a staple of the Cardinals rotation for most of 2012 and really didn't do anything to lose his job in September. But between Jaime Garcia's return from the DL, Chris Carpenter's miraculous recovery and Lance Lynn's second chance in the starting rotation, Kelly quickly became an afterthought, banished to the bullpen for the final two weeks and beyond. And now, even with Kyle Lohse and Carpenter (again) out of the picture, he still faces an uphill battle for a rotation spot thanks to top prospects Shelby Miller and Trevor Rosenthal, who showed with their contributions late last season that they're just about major-league ready. Of course, that's not such a bad thing for Fantasy owners. After all, Miller and Rosenthal are the ones with all the upside. Kelly, though a hard-thrower, doesn't have strikeout-per-inning potential and, if his minor-league track record is any indication, is too hittable to maintain a WHIP under 1.30. He'd be adequate in Fantasy, but not the type of pitcher who'd make or break your draft. For now, you can leave him for NL-only leagues.

Year	GS	INN	W-L	ERA	CG	Κ	WHIP	Roto Rank
2013 (proj)	14	110	8-7	3.764	0	83	1.373	500
2012	16	107	5-7	3.533	0	75	1.383	512

#### Kyle Kendrick, PHI

Kyle Kendrick didn't have the most impressive numbers of his career in 2012, but they came awfully close to the litany of career-bests he set in 2011, which may have been just as impressive. Perennially close to hitting a stride, Kendrick now has two solid seasons in a row, with a combined 3.61 ERA and 1.25 WHIP. He saw a slight improvement in his strikeout rate in 2012, but Kendrick will never put up gaudy enough numbers for that to be a real asset. He is slated to be the fourth starter for the Phillies in 2013, which should give him a better mindset, as opposed to the constant back-and-forth of starter/reliever status from the last two seasons. Kendrick is solid, but not spectacular. Consider him a late-round option in NL-only leagues.

Year	GS	INN	W-L	ERA	CG	Κ	WHIP	Roto Rank
2013 (proj)	29	175	10-11	4.063	1	113	1.331	431
2012	25	159	11-12	3.897	1	116	1.274	292
2011	15	115	8-6	3.218	0	59	1.221	384

#### lan Kennedy, ARI

After showing real promise by dropping his ERA from 3.80 to 2.88 in 2011, Ian Kennedy took a step back in 2012, bringing his ERA back up to 4.01 and his WHIP to 1.30. While it was encouraging that he pitched his third-straight season of 190 innings or more -- and his strikeout rate didn't suffer -- it was still frustrating for Kennedy owners to see signs of momentum get thwarted around every corner. The main culprits? Hits and home runs, both way up from 2011. And a high (.306) BABIP indicates that there's a good chance Kennedy was victimized, at least partially, by bad luck. Expect a return to a sub-4.00 ERA in 2012, with a lower WHIP (Kennedy's walk rate stayed essentially the same in 2012). He should be off most draft boards by the middle rounds.

Year	GS	INN	W-L	ERA	CG	Κ	WHIP	Roto Rank
2013 (proj)	33	220	16-10	3.723	1	200	1.204	95
2012	33	208	15-12	4.018	1	187	1.301	168
2011	33	222	21-4	2.878	1	198	1.086	27

#### **Clayton Kershaw**, LAD

Clayton Kershaw's 2012 wasn't quite as dominant as his 2011, but it still nearly won him a Cy Young award. He finished behind only R.A. Dickey, whose emergence as a self-made ace at age 37 made him a favorite with the media. That's not to say Kershaw was any better than Dickey in 2012, but in other years against other contenders, he might have been a shoo-in for the award. He led the majors in ERA for the second straight year and allowed fewer than seven hits per nine innings for the third time in four. The control problems that plagued him earlier in his career were again a non-issue, with his walk rate of 2.5 per nine innings ranking 43rd among the 88 qualifying pitchers. As one of the few strikeout-per-inning guys capable of throwing 220 innings every year, Kershaw is about as good as it gets in Fantasy, and you wouldn't be crazy to make him the top pitcher selected on Draft Day. Justin Verlander is about the only other pitcher who would have a claim to that honor.

Year	GS	INN	W-L	ERA	CG	Κ	WHIP	Roto Rank
2013 (proj)	33	230	19-7	2.426	3	238	1.039	4
2012	33	228	14-9	2.530	2	229	1.023	16
2011	33	233	21-5	2.276	5	248	0.977	6

# Hiroki Kuroda, NYY

SP

SP

SP

For all the braying about Hiroki Kuroda not being able to handle the AL East's big bats before last season began, there was very little in the way of "we were wrong" mea culpas being issued. Kuroda, after a shaky start that saw him sporting a 4.56 ERA just before Memorial Day, righted his ship and had a quietly great 2012 season. His 3.32 ERA was the second-lowest of his career and his 1.17 WHIP was the third lowest. His 16 wins and 167 strikeouts were a career high. Kuroda, a righty, didn't have a problem pitching in Yankee Stadium, either, producing a 2.72 ERA in a park that is very friendly to left-handed hitters. Don't go into drafts expecting other owners to jump on the 38-year-old early, but know that he could be a tremendous under-the-radar bargain in the later rounds, with five seasons of sub-3.80 ERA and 1.22 WHIP under his belt.

Year	GS	INN	W-L	ERA	CG	Κ	WHIP	Roto Rank
2013 (proj)	33	215	14-12	3.433	1	158	1.233	149
2012	33	220	16-11	3.319	3	167	1.165	104
2011	32	202	13-16	3.074	0	161	1.213	117

# John Lackey, BOS

There's no question that John Lackey is healthy. Having undergone Tommy John surgery in November 2011, Lackey, who is expected to serve as the fifth starter for the Red Sox, is well past the one-year recovery threshold for a pitcher. The major question with the 34-year-old is performance-based; specifically, how much of that 6.41 ERA and 1.62 WHIP in 2011 was due to a sore elbow that he hid from trainers? And how much of it was just Lackey not being the pitcher he was for the Angels, considering his first season in Boston featured an ERA (4.40) higher than any he had produced since 2004. Lackey doesn't get a ton of strikeouts, so his Fantasy owners need him to keep the ERA and WHIP low. And considering that Lackey has never managed an ERA below 3.00 and has finished a season with a sub-4.00 just six times in a 10-year career, it's not a sure thing. He's a late-round pick in AL-only leagues, and is a bit of a gamble even at that.

Year	GS	INN	W-L	ERA	CG	Κ	WHIP	Roto Rank
2013 (proj)	30	185	9-12	4.476	0	130	1.362	477
2012	0	0	0-0	0	0	0	0	1155
2011	28	160	12-12	6.412	0	108	1.619	898

#### Mat Latos, CIN

After a shaky start to 2012 -- including a 4.42 ERA through June -- Mat Latos went on a roll the second half of the season, finishing with a 3.48 ERA and 1.16 WHIP, numbers that were actually improvements over his 2011 season in spacious PETCO Park. Latos finished with the same amount of strikeouts (185) as he did in 2011, and while he gave up nine more home runs (25 in 2012, 16 in 2011), he lowered both his walk and hit rates. Latos, in short, made the transition from an extreme pitcher's park to an extreme hitter's park and didn't seem to miss a beat once it was all said and done. And the fact that he made the adjustment in-season makes his 2013 look even more promising, as he

sporting a low ERA and WHIP while striking out close to a batter per inning. He slots perfectly as a Fantasy team's No. 2 starter and should be off the board in the early middle rounds of most drafts.

Year	GS	INN	W-L	ERA	CG	Κ	WHIP	Roto Rank
2013 (proj)	33	210	15-10	3.557	2	191	1.167	94
2012	33	209	14-4	3.482	2	185	1.161	110
2011	31	194	9-14	3.473	0	185	1.183	147

#### Wade LeBlanc, MIA

**RP/SP** 

In joining the Marlins a year ago, 2012 was the first season that Wade LeBlanc spent away from the Padres' organization, but the lefty fell into a familiar pattern with his new club. LeBlanc spent the previous four seasons splitting time between Triple-A and the majors, and the Marlins had him spend significant time at both levels again last season. After putting up respectable numbers (3.74 ERA, 1.13 WHIP) at Triple-A New Orleans during the season's first half, the Marlins brought LeBlanc up to stay for the second half. For the first time in his major league career, LeBlanc showed the sharp control that he possessed in the minors, and he registered a career-low 3.67 ERA. He was used mostly in relief last year, but in 2013, LeBlanc is expected to fill a spot in the Marlins' rotation. His flyball tendencies are a good fit for Marlins Park, and he is worth targeting in all NL-only leagues.

Year	GS	INN	W-L	ERA	CG	Κ	WHIP	Roto Rank
2013 (proj)	16	98	5-8	4.224	0	68	1.398	704
2012	9	69	2-5	3.670	0	43	1.311	688
2011	14	80	5-6	4.632	0	51	1.406	669

# Mike Leake, CIN

SP

Mike Leake failed to capitalize on his breakout 2011 season (12 wins, 3.86 ERA, 1.18 WHIP) by putting up a rather uneven 2012: 8-9 with a 4.58 ERA and 1.35 WHIP. He doesn't strike out a lot of batters -- 234 in 346 2/3 innings over the last two years -- so Leake's value lies in a low ERA and WHIP. And he failed to deliver last season. Like his rotation-mate Homer Bailey, Leake was plagued with inconsistency, following up strings of promising starts with runs of shellackings. He got his ERA below 4.00 just once the entire season and it looks like he will be the odd man out with Aroldis Chapman's transition to the rotation. On another team, Leake might be a No. 3 starter, but with the Reds' stellar rotation, a 4.58 ERA just won't cut it. Leake is best left on the waiver wire in mixed leagues, but could be a nice bench addition in NL-only leagues, in case disaster strikes the Cincinnati rotation.

Year	GS	INN	W-L	ERA	CG	Κ	WHIP	Roto Rank
2013 (proj)	32	190	11-13	4.026	1	127	1.295	381
2012	30	179	8-9	4.575	2	116	1.352	459
2011	26	168	12-9	3.865	0	118	1.175	216

# Cliff Lee, PHI

SP

Many years from now, historians will look at Cliff Lee's 2012 line and scratch their heads. Despite pitching over 200 innings for the fifth consecutive season, striking out 207 batters (ninth in MLB) and finishing with a 3.16 ERA (15th in MLB) and 1.11 WHIP (10th in MLB), Lee ended the year with just six wins. Just for context, Jason Marquis, Carlos Zambrano and Rex Brothers all had more wins than Lee last season. This is the definition of "fluke." There is no way Lee puts up similar numbers in 2013 -- and, let's be frank, they could actually improve -- and finishes with fewer than 15 wins. Cole Hamels had a nearly identical stat line and had 17 wins. Unlike 2011, the Phillies will be starting the season with Ryan Howard and Chase Utley in the lineup, giving them even better win probability. Lee, who failed to pitch a complete game for the first time since 2004, remains one of the best starters in baseball. His 2012 season just shows how insane it can be to chase wins in Fantasy. He will be an early round pick in most drafts.

Year	GS	INN	W-L	ERA	CG	Κ	WHIP	Roto Rank
2013 (proj)	32	230	15-9	3.013	4	215	1.056	25
2012	30	211	6-9	3.156	0	207	1.114	131
2011	32	233	17-8	2.398	6	238	1.027	15



#### <u>Jon Lester</u>, BOS

There is little to say about Jon Lester's 2012 that is nice: he set a career-high in ERA at 4.82. His 1.38 WHIP was the highest since 2007. His K/9 rate dropped from 8.5 to 7.3. And he gave up 25 home runs, the most of his career. The bright side to all of this? His fastball velocity didn't dip from his 2011 mark (although both years were down about 1.5 mph from 2010) and the Red Sox brought back John Farrell, Lester's old pitching coach, to be the manager. In the four seasons before Valentine took over, Lester had a 3.33 ERA and 1.24 WHIP, with an 8.7 K/9. That's the pitcher we should see in 2013, not the bizarro version from 2012. He should be drafted in the middle rounds of most drafts, with an upside that could return early round value.

Year	GS	INN	W-L	ERA	CG	Κ	WHIP	Roto Rank
2013 (proj)	33	205	13-13	3.732	2	173	1.341	228
2012	33	205	9-14	4.821	3	166	1.383	395
2011	31	192	15-9	3.475	0	182	1.257	114

Colby Lewis, TEX
------------------

Colby Lewis is expected back for the Rangers around June, less than a year after undergoing surgery for a torn flexor tendon. Before injury struck, Lewis was enjoying arguably the best year of his career, with a 3.43 ERA and 1.08 WHIP through 16 starts. He was sporting the lowest walk rate of his career, and was striking out about eight batters per nine innings. The Rangers will probably be able to find room for Lewis at the back end of their rotation, and the 33 year-old will be pitching on a one-year contract, with something to prove. With a 3.93 ERA and 1.18 WHIP over the last three seasons, Lewis could make for a sneaky reserve round pick in AL-only leagues.

Year	GS	INN	W-L	ERA	CG	Κ	WHIP	Roto Rank
2013 (proj)	14	85	5-5	3.918	0	73	1.177	540
2012	16	105	6-6	3.429	2	93	1.076	325
2011	32	200	14-10	4.403	2	169	1.213	174

# Ted Lilly, LAD

SP

SP

SP

SP

Ted Lilly is a big question mark heading into 2013. Shoot, he was a big question mark for most of 2012. He went down with a seemingly innocuous shoulder injury in late May and just never made any progress, ramping up for rehab a couple times only to have to shut it down again. He finally submitted to a clean-up procedure in September and has been out of the spotlight ever since. No one can say for sure whether or not he'll be ready to pitch at the start of 2013, and no one can say for sure whether he'll have a rotation spot if he is. He should still have something left in the tank at age 37. He doesn't throw particularly hard and has excellent control. Given the uncertainty surrounding him, though, you're better off waiting to put in a waiver claim for Lilly than investing a late-round draft pick in him in mixed leagues.

Year	GS	INN	W-L	ERA	CG	Κ	WHIP	Roto Rank
2013 (proj)	27	165	10-9	3.927	0	126	1.170	334
2012	8	49	5-1	3.144	0	31	1.130	540
2011	33	193	12-14	3.971	0	158	1.157	167

# Tim Lincecum, SF

Few pitchers caused more consternation among Fantasy owners last season than Tim Lincecum. He was consistently awful in the first half, turning in a 6.42 ERA at the All-Star break, and owners were starting to bench the two-time Cy Young award winner. Lincecum's command seemed to return after the break, as he turned in three quality starts in his first four times out while walking only seven batters in 26 2/3 innings. Soon, though, he was back to his old ways, and he finished the season with a 5.18 ERA, 1.47 WHIP and a 10-15 record. The one bright spot for Lincecum was his strikeout rate, which was greater than a batter per inning for the sixth year in a row, even though his velocity was down substantially. Given the persistence of Lincecum's woes, a return to his previous form is far from a given, and there are few signs of a sustained rebound on which owners can hang their hopes. Because he is just one season removed from being a top 20 starting pitcher, owners can't be faulted for drafting Lincecum in standard mixed leagues. However, even the most generous of us might have to stretch to see him as even a top 40 starter going into 2013.

Year	GS	INN	W-L	ERA	CG	Κ	WHIP	Roto Rank
2013 (proj)	32	185	12-13	4.038	1	193	1.368	264
2012	33	186	10-15	5.177	0	190	1.468	399
2011	33	217	13-14	2.737	1	220	1.207	60

# **Brad Lincoln**, TOR

Brad Lincoln enjoyed his best campaign in the majors last season and became a reliable arm out of the bullpen. He began the year as a reliever for Pittsburgh but was called upon to make a handful of starts early on. The right-hander went 2-2 with a 6.08 ERA in his five starts and posted a 2.73 ERA in 28 appearances before being traded to the Blue Jays for Travis Snider in late July. Lincoln struggled with the move to the American League and ended the year with a 3.68 ERA in 52 appearances. He also converted 1 of 2 save chances. With the rotation in Toronto all filled up, it looks as though the 27-year-old will again be a reliever in 2013, which limits his appeal in Fantasy. Plan on ignoring Lincoln in all but the deepest of AL-only formats on Draft Day. He would be worth a look in more Fantasy leagues if he sees some starts for the Blue Jays, however.

Year	GS	INN	W-L	ERA	CG	Κ	WHIP	Roto Rank
2013 (proj)	7	63	3-3	4.739	0	47	1.356	876
2012	5	88	5-2	3.682	0	88	1.182	396
2011	8	48	2-3	4.720	0	29	1.468	892

#### Francisco Liriano, PIT

Francisco Liriano continued to befuddle Fantasy owners in 2012 -- posting his second straight season with an ERA above 5.00 (5.34 in 2012), but giving just enough tantalizing glimpses of his talented arm to give him consideration in drafts this season. After a mid-season trade from the Twins to the White Sox, Liriano actually got worse, raising his ERA and WHIP, while lowering his strikeout rate. But the stupid month of June, where Liriano put up a 2.87 ERA and 0.93 WHIP, is what keeps gnawing at the brains of Fantasy owners everywhere. You want to dismiss Liriano, you want to hate him and leave him for some other team to draft, but a little devil on your shoulder reminds you of his past brilliance. And Exhibit A of him possibly returning to it is the month of June. Exhibit B -- and probably a much better argument to make -- is his chance to work with Pirates pitching coach Ray Searage, who turned around A.J. Burnett in 2012 and fixed James McDonald for most of the year, as well. Liriano has a career 4.40 ERA and 1.35 WHIP. He can still get strikeouts, but owners have to be willing to pay a high price in other categories if Searage can't get through to him. There's talent there, but there are just as many questions. If you're feeling lucky, he can be had in the late rounds of most drafts. But know there is a very steep downside if things don't go as planned in Pittsburgh.

Year	GS	INN	W-L	ERA	CG	Κ	WHIP	Roto Rank
2013 (proj)	28	170	8-11	4.394	0	166	1.412	439
2012	28	157	6-12	5.343	0	167	1.468	538
2011	24	134	9-10	5.092	1	112	1.489	525



**RP/SP** 

#### Kyle Lohse, MIL

Kyle Lohse won't rank among the top 15 starting pitchers in 2013 like he did in 2012. That's the general consensus anyway, and it seems reasonable enough. Of course, the danger in that line of thinking is the overcorrection, the tendency to avoid him at all costs instead of just the unreasonable ones. A repeat performance would be too much to ask, yeah, but it wouldn't be like lightning strike twice. Dismissing Lohse's 2012 diminishes what he accomplished in 2011, when he went 14-8 with a 3.39 ERA and 1.17 WHIP. The better approach is to, yes, treat his 2012 as the exception rather than a rule, but also to use it as validation of his 2011, which itself seemed like an aberration this time a year ago. Now that he's proven he can go 200 innings again after battling elbow troubles in 2009 and 2010, you should feel comfortable projecting Lohse's 2011 rates over his 2012 workload, which would make him something like another Tim Hudson. Granted, leaving the Cardinals for another organization this offseason brings an added element of risk, but it's also another excuse for people to let him slide. If you target Lohse after the top 40 starting pitchers or so have gone off the board, you have the right idea.

Year	GS	INN	W-L	ERA	CG	Κ	WHIP	Roto Rank
2013 (proj)	33	205	12-12	3.863	0	132	1.220	214
2012	33	211	16-3	2.858	0	143	1.090	83
2011	30	188	14-8	3.393	1	111	1.168	166

#### Cory Luebke, SD

Eager to prove his breakout 2011 -- when he posted a 3.31 ERA, 1.09 WHIP and 9.9 strikeouts per nine innings in 17 starts -- wasn't a fluke, Cory Luebke got off to a hot start in 2012, going 3-1 with a 2.61 ERA in five starts. It quickly turned cold, though, when he tore the UCL in his left elbow and wound up missing the rest of the season because of Tommy John surgery. Though he hasn't suffered any setbacks in his recovery, Luebke still has a long way to go, with 12 months usually considered the minimum waiting period before returning from that procedure. Depending on how the season unfolds for the Padres, they might prefer to go ultra-conservative with a building block like Luebke, holding him out until after the All-Star break. Clearly, the 28-year-old has the potential to contribute in Fantasy, but unless you play in a league with ample DL slots or a deep enough NL only format that you wouldn't mind stashing him on your bench, you can probably ignore Luebke on Draft Day.

Year	GS	INN	W-L	ERA	CG	Κ	WHIP	Roto Rank
2013 (proj)	13	70	4-4	3.600	0	58	1.200	602
2012	5	31	3-1	2.613	0	23	1.161	646
2011	17	140	6-10	3.286	0	154	1.067	188

#### Jordan Lyles, HOU

Jordan Lyles continued to struggle in the majors last season but made 25 starts for the Astros and showed some signs of improvement. He posted a 4.30 ERA over his first 13 starts and ended up going 5-12 with a 5.09 ERA. Few 22-yearolds have 40 major-league starts under their belt but with a career 5.20 ERA, he has not garnered much attention in Fantasy. It looks as though Lyles has a spot in the rotation locked up for 2013 so keep an eye on his progress this spring. With the move to the American League West, you should view Lyles as more of an option for deeper AL-only formats on Draft Day.

Year	GS	INN	W-L	ERA	CG	Κ	WHIP	Roto Rank
2013 (proj)	31	180	8-12	4.500	0	134	1.344	479
2012	25	141	5-12	5.094	1	99	1.422	695
2011	15	94	2-8	5.362	0	67	1.415	895

#### <u>Lance Lynn</u>, STL

In 2012, Lynn made the transition from the bullpen to the starting rotation, where he spent most of his minor-league career, and though the overall numbers suggest it was a smashing success -- he won 18 games and made the All-Star team -- it had its share of ups and downs. Like many young pitchers, Lynn seemed to struggle with the accumulation of innings, his ERA rising from 3.41 in the first half to 4.32 in the second. Hoping to slow down the accumulation and perhaps give his arm a break, the Cardinals moved him back to the bullpen for a couple weeks late in the season. It seemed to work. When he returned for four starts in September, he went 4-0 with a 2.19 ERA, 1.05 WHIP and 10.9 strikeouts per nine innings. If his season had ended there, chances are we'd all



regard Lynn, with his strikeout-per-inning potential and excellent supporting cast, as one of the most impressive up-and-comers at his position. But then came the postseason, when he couldn't get through four innings in either of his two starts. Now, his job isn't entirely secure entering 2012. He's a favorite for a rotation spot, but the Cardinals could always fall back on youngsters like Shelby Miller, Joe Kelly and Trevor Rosenthal. Lynn still has top-25 potential, but don't be surprised if he drops out of the top 40 on Draft Day.

Year	GS	INN	W-L	ERA	CG	Κ	WHIP	Roto Rank
2013 (proj)	32	190	13-11	3.695	0	179	1.284	189
2012	29	176	18-7	3.784	0	180	1.318	136
2011	2	35	1-1	3.115	0	40	1.038	613

#### Paul Maholm, ATL

SP

SP

Paul Maholm hasn't gotten a lot of attention in Fantasy over the years, but the Braves were so intrigued by what he brought to the table last July that they were willing to serve up pitching prospect Arodys Vizcaino for him. After joining the Braves, Maholm did a nice job, pitching seven innings or more in five of his 11 starts. He's not much of a bat-misser, but he throws the ball over the plate and keeps the score close, which could lead to a decent number of wins for an expected contender in Atlanta. Perhaps that's why Maholm has been so overlooked in Fantasy up to this point: Prior to joining the Braves, he had pitched for the Pirates and the Cubs, non-contenders both. Granted, for most of his time with the Pirates, Maholm allowed too many baserunners to matter in Fantasy, but at this stage of his career, his contributions really aren't so different from Tim Hudson's. And you've seen the kind of win-loss records Hudson has produced in Atlanta. Granted, Maholm obesn't have the track record of Hudson, so you shouldn't invest all that much in him on Draft Day, but for a pitcher who'll likely go undrafted in mixed leagues, he could surprise.

Year	GS	INN	W-L	ERA	CG	Κ	WHIP	Roto Rank
2013 (proj)	32	195	14-10	3.785	1	139	1.282	239
2012	31	189	13-11	3.667	1	140	1.222	191
2011	26	162	6-14	3.659	1	97	1.294	408

#### Shaun Marcum, NYM

After making 64 starts over the previous two seasons, an elbow injury cost Shaun Marcum more than two months of the 2012 season. Marcum scuffled in the eight starts he made for the Brewers after coming off the disabled list in late August, tarnishing an otherwise solid season. Prior to his DL stint, Marcum did his usual good job of throwing strikes and avoiding hits on balls in play, leading up to a 5-3 record, 3.39 ERA and 1.17 WHIP through 13 outings. Marcum's poor finish helped to produce a 3.70 ERA and 1.27 WHIP, which were his highest marks since becoming a full-time starter in 2008. Between his elbow woes and mediocre season-end stats, expectations may be lowered for Marcum heading into 2013, but by and large, he has been consistently effective. He's bounced back from his 2008 Tommy John surgery and a poor finish in 2011, so owners shouldn't get too sour on Marcum's prospects for the coming season. With his move to the Mets, he gets a more pitcher-friendly home park in Citi Field. With that added bonus, Marcum is worth targeting in the middle-to-late rounds in standard mixed leagues.

Year	GS	INN	W-L	ERA	CG	Κ	WHIP	Roto Rank
2013 (proj)	31	190	12-9	3.600	0	160	1.184	160
2012	21	124	7-4	3.702	0	109	1.266	348
2011	33	201	13-7	3.543	0	158	1.156	126

SP

SP

SP

#### Jason Marquis, SD

By re-signing with the Padres this offseason, Jason Marquis gets an encore in the only place where he's found any success over the last three seasons. He was so bad in Minnesota early last season, posting an 8.47 in ERA in seven starts, that the Twins were willing to eat the \$3 million they paid him before the season just to get him off their roster. He was actually halfway decent in 15 starts for the Padres, though, posting a 4.04 ERA. Of course, his seven starts at PETCO Park helped, but taking advantage of a favorable environment isn't something ever pitcher would do. Marquis made a habit of it last year, producing an ERA below 4.00 in not only PETCO, but also Dodger Stadium, PNC Park, Safeco Field and AT&T Park, which are all considered pitcher-friendly venues. That trend at least gives you some hope he can be a viable matchups type in Fantasy, provided he rebounds from the broken bone in his non-throwing hand that sidelined him late last year. Of course, an ERA near 4.00 still isn't quite enough to redeem a non-strikeout pitcher whose hittability makes him susceptible to blowouts, so if that's the best-case scenario for Marquis, perhaps you should continue to treat him as a last resort in NL-only leagues.

Year	GS	INN	W-L	ERA	CG	Κ	WHIP	Roto Rank
2013 (proj)	25	150	7-11	4.500	0	92	1.473	715
2012	22	128	8-11	5.217	1	91	1.473	634
2011	23	132	8-6	4.432	1	76	1.492	586

# Justin Masterson, CLE

Cleveland starter Justin Masterson took a major step back in 2012, following up a dazzling 3.21 ERA in 2011 with a 4.93 ERA and 1.45 WHIP in 2012. Both were career highs. Masterson gave up seven more home runs than he did in 2011 and issued 23 more walks -- and he did this with one less start than he had in 2011. Looking at Masterson's peripheral stats, it looks more like 2011 was the aberration. He stranded runners on base at a higher rate that year which resulted in fewer runs crossing the plate. Masterson has the ability to pitch brilliantly -- in June, for instance, he had a 2.06 ERA and pitched a complete game -- but he can't remain consistent for very long. He followed up that stellar June with a 5.55 ERA in July. Masterson, 28, is in his prime and there's always a chance he can tap into that June magic and make something of it, but he's too erratic to suggest as anything other than a back-end starter for Fantasy owners, making him a late-round Fantasy draft pick.

Year	GS	INN	W-L	ERA	CG	Κ	WHIP	Roto Rank
2013 (proj)	33	200	12-13	4.410	1	156	1.410	408
2012	34	206	11-15	4.929	1	159	1.454	433
2011	33	216	12-10	3.208	1	158	1.278	157

#### Daisuke Matsuzaka, CLE

SP

SP

SP

The slow and dangerous dance that Fantasy owners have done with Daisuke Matsuzaka may soon be meeting curtains. In 11 starts for Boston in 2012, Matsuzaka produced an 8.28 ERA and 1.71 WHIP. He gave up 11 home runs in 45 2/3 innings. Matsuzaka hasn't pitched 200 innings -- or even 170, for that matter - since 2007. To be fair, he was coming back from Tommy John surgery in 2012 and that always requires a good amount of time until a pitcher returns to being some semblance of the player he once was. But "the player he once was" is a point of contention for Matsuzaka, as he produced some wildly inconsistent seasons for Boston before his surgery. There will be strikeouts, but there will also be hits and walks and the high ERA that comes with lots of hits and walks. Single-league owners may want to give him a chance -- as the 32-year-old could snag a spot in Cleveland's rotation -- but Matsuzaka has no place on mixed league teams until he can come anywhere close to his 2008 breakout campaign.

Year	GS	INN	W-L	ERA	CG	Κ	WHIP	Roto Rank
2013 (proj)	12	85	4-6	4.447	0	67	1.423	779
2012	11	46	1-7	8.277	0	41	1.708	1443
2011	7	37	3-3	5.304	0	26	1.473	839

#### Brian Matusz, BAL

RP/SP

Few players have experienced the drastic ups and downs that Brian Matusz has over the course of his career. Rated the No. 5 prospect by *Baseball America* entering 2010, he disappointed out of the gate that year only to win over Fantasy owners with a 2.18 ERA over his final 11 starts. He followed that up



with a 10.69 ERA in 2011, the worst in baseball history for a pitcher with at least 12 starts. He wasn't much better in 16 starts last year, posting a 5.42 ERA, but then after an uninspiring stint at Triple-A Norfolk, he returned to post a 1.35 ERA in 18 relief appearances, striking out 19 batters in 13 1/3 innings. Part of the reason he was so dominant in relief is because he was able to cut loose with his fastball, regaining the velocity he had lost during that disastrous 2011. So then, is pitching out of the bullpen the only way he's effective now? The Orioles aim to find out this spring. They'll stretch Matusz out just to see if the success he had as a reliever translates to the starting rotation, but if it doesn't, back to the bullpen he'll go. He'll have AL-only value in either role, but the chance of him starting makes him worth the extra dollar.

Year	GS	INN	W-L	ERA	CG	Κ	WHIP	Roto Rank
2013 (proj)	0	55	2-4	4.091	0	47	1.382	869
2012	16	98	6-10	4.867	0	81	1.561	685
2011	12	50	1-9	10.691	0	38	2.114	1459

#### Zach McAllister, CLE

In 22 starts with Cleveland last season, Zach McAllister won six games, putting up a 4.24 ERA and 1.36 WHIP. He struck out 110 batters in 125 1/3 innings. A former third-round pick, McAllister had a somewhat uneven minor league career, alternating between very good seasons with sub-2.50 ERAs, and a couple forgettable 5.00-plus years. He doesn't strike out a lot of batters and his 1.25 minor league WHIP is good, but not great. McAllister has potential, but will likely be that pitcher sitting among the top 10 on your waiver wire who you briefly consider in two-start weeks, but never actually add. He will be drafted, if anywhere, very late in AL-only formats.

Year	GS	INN	W-L	ERA	CG	К	WHIP	Roto Rank
2013 (proj)	31	175	10-11	4.114	0	138	1.257	362
2012	22	125	6-8	4.237	0	110	1.364	454
2011	4	18	0-1	6.113	0	14	1.868	1402

#### **Brandon McCarthy**, ARI

Brandon McCarthy's triumphant transformation into a highly effective control artist continued into the early months of the 2012 season, but owners will likely remember the difficulties he endured rather than his strong performance. McCarthy's campaign was first derailed by a seven-week disabled list stint for shoulder soreness. Then less than a month after returning, McCarthy was hit in the head by an Erick Aybar line drive that required brain surgery. McCarthy not only emerged from a life-threatening situation, but by November, he had been cleared to resume baseball activities. Now on the free agent market, McCarthy may have to contend with pitching his home games away from Oakland, and that's not a good thing for his value. Over the last two seasons, McCarthy has posted a 2.74 ERA at home and a 3.87 ERA on the road. With another club, McCarthy will still be worth drafting in standard mixed leagues, but he can be saved for the later rounds.

Year	GS	INN	W-L	ERA	CG	Κ	WHIP	Roto Rank
2013 (proj)	29	185	12-10	3.551	2	130	1.227	240
2012	18	111	8-6	3.243	0	73	1.252	362
2011	25	171	9-9	3.322	5	123	1.131	197

SP

#### James McDonald, PIT

After years of promise, James McDonald finally gave owners some hope that he was going to take his game to the next level in 2012. He went 9-3 with a 2.37 ERA in his first 17 starts while striking out 100 in 110 innings pitched. Snubbed from the midsummer classic, the right-hander was not the same after the All-Star break as he posted a 7.08 ERA over his final 12 outings and was moved to the bullpen in September. Hopefully the Pirates will be able to figure out the flaw that caused the 28-year-old so fall off so dramatically last season and get him back to being a reliable option in Fantasy. Just like last year, McDonald has the ability to be a boom-or-bust pick on Draft Day but given his potential, target him in the middle-to-late rounds in most formats.

Year	GS	INN	W-L	ERA	CG	Κ	WHIP	Roto Rank
2013 (proj)	31	180	12-11	3.950	1	164	1.272	241
2012	29	171	12-8	4.210	1	151	1.263	241
2011	31	171	9-9	4.210	0	142	1.485	416

# Kris Medlen, ATL

**RP/SP** 

SP

Kris Medlen had a nice little run as a starter before needing Tommy John surgery in 2010, but nothing that would lead you to believe he was capable of doing what he did over the final two months of 2012. Then again, no one should be capable of going 9-0 with a 0.97 ERA, 0.80 WHIP and 9.0 strikeouts per nine innings over a 12-start stretch. That's Greg Maddux-type stuff. And here's the kicker: Those were the only starts Medlen made all season, having spent the first four months in the bullpen. Saying he made the most of what little opportunity he had almost doesn't do the performance justice. Considering it came at a make-or-break point as far as Fantasy is concerned, Medlen is a hero to many right now. And that's why he's so difficult to rate in Fantasy. On the one hand, you don't want to judge a guy on only 12 starts, but on the other hand they were 12 incredible starts. Plus, his minuscule walk rate and superior secondary pitches suggest the results weren't so far-fetched. Factor in his relief pitcher eligibility and Medlen is a one-of-a-kind Fantasy option. He isn't Justin Verlander or Clayton Kershaw. He isn't even Madison Bumgarner or James Shields. But he isn't far off either. If you're the type willing to gamble on a limited track record, you won't want to let him slip too far beyond the top 15 starting pitchers.

Year	GS	INN	W-L	ERA	CG	Κ	WHIP	Roto Rank
2013 (proj)	30	180	15-8	3.050	3	152	1.122	97
2012	12	138	10-1	1.565	2	120	0.913	98
2011	0	2	0-0	0.000	0	2	0.429	974

#### Luis Mendoza, KC

SP

A virtual unknown over the first nine years of his minor-league career, Luis Mendoza caught the attention of the Royals when he compiled a 2.18 ERA in the hitter-friendly Pacific Coast League in 2011. A mechanical adjustment put more sink on his sinker and suddenly made him a viable option for the majorleague team. He was sort of a swingman for the Royals to begin 2012 and didn't fare particularly well in the role, but once he moved to the starting rotation for good on June 12, he didn't disappoint, posting a 3.83 ERA, 1.28 WHIP and 6.3 strikeouts per nine innings in 20 starts. No, he wasn't a Cy Young contender, but he delivered quality innings for a franchise in desperate need of them and enters 2013 with a decent shot at the fifth starter role as a result. Because he's not a standout performer in any one category, Mendoza isn't worth a look in mixed leagues, but given his ability to pitch deep into games and the potential of the Royals offense with all those young hitters, he could be a winner for AL-only owners.

Year	GS	INN	W-L	ERA	CG	Κ	WHIP	Roto Rank
2013 (proj)	32	180	11-12	4.350	0	108	1.406	485
2012	25	166	8-10	4.229	0	104	1.416	476
2011	2	15	2-0	1.227	0	7	1.091	740

Wade Miley, ARI

Wade Miley came out of nowhere to attain Fantasy relevance in 2012. The rookie finished the year 16-11 with a 3.33 ERA and 1.18 WHIP. He struck out 11 batters and gave up just 14 home runs. Miley wasn't a top prospect (although he was a sandwich pick for Arizona in 2008), but he came into last season with a 3.69 ERA and 1.35 WHIP in the minors, so there wasn't much expected of him.



Year	GS	INN	W-L	ERA	CG	Κ	WHIP	Roto Rank
2013 (proj)	32	200	14-12	3.645	1	151	1.235	174
2012	29	195	16-11	3.329	0	144	1.181	126
2011	7	40	4-2	4.500	0	25	1.650	809

#### Shelby Miller, STL

**RP/SP** 

Though he was long considered the top prospect in the Cardinals organization, Shelby Miller's stock nearly collapsed when he compiled a 6.17 ERA over his first 17 starts at Triple-A Memphis last year. But the way he ended the season, with a 1.32 ERA, 0.95 WHIP and 10.5 strikeouts per nine innings in six appearances (including one start) for the big club, has many thinking he's a favorite for NL Rookie of the Year honors this year. His struggles at Triple-A weren't as much a matter of health or ability as stubbornness and pride. Though the command of his fastball was off, he relied on the pitch more than ever. Eventually, the Cardinals forbade him from shaking off the catcher, and that's about the time his season turned around. A mechanical adjustment also contributed to his 2.88 ERA over his final 10 starts. The harsh lesson clearly translated to the majors, where he overpowered hitters with a high-90s fastball and sharp curveball. With the departure of Kyle Lohse this offseason, Miller is presumably in line for a rotation spot, but the Cardinals have a few other up-andcomers in Lance Lynn, Joe Kelly and Trevor Rosenthal. Miller's upside is the most attractive of that group, but his uncertain role will allow him to slip to the late rounds on Draft Day.

Year	GS	INN	W-L	ERA	CG	Κ	WHIP	Roto Rank
2013 (proj)	27	160	9-9	3.825	0	155	1.312	355
2012	1	14	1-0	1.317	0	16	0.951	752

# **Tommy Milone, OAK**

Tommy Milone was not the recipient of heavy prospect hype as a minor leaguer, but he more than held his own among the Athletics' posse of young arms in 2012. The soft-tossing lefty made a team-high 31 starts as a rookie and turned in a 13-10 record with a 3.74 ERA. Though Milone's fastball averaged just 88 mph, he kept batters off balance with his 81 mph changeup, which was his most effective pitch at getting swings and misses. Like most of the rest of the A's rotation, Milone is a strike-thrower, which enables him to minimize walks and pile up innings. Perhaps most important to Milone's success is his home park, as he posted a 2.74 ERA and 1.05 WHIP at O.co Coliseum and a 4.83 ERA and 1.52 WHIP elsewhere. Though he has exceeded expectations at every level, Milone is going to have to cut back on his 18 road home runs allowed if he is to get to the next level. Barring that progress, he can't be started every week, so at best, Milone is an endgame option for owners in standard mixed leagues.

Year	GS	INN	W-L	ERA	CG	Κ	WHIP	Roto Rank
2013 (proj)	33	200	13-11	3.600	1	149	1.210	191
2012	31	190	13-10	3.742	1	137	1.279	221
2011	5	26	1-0	3.808	0	15	1.231	831

SP

#### Mike Minor, ATL

For the first three months of 2012, the Braves probably wondered if they had placed their faith in the wrong guy in Mike Minor, who seemingly was ready to turn the corner in his third big-league season but who instead had a 6.20 ERA in 15 starts. The problem was the home runs. He had allowed 18 of them, all in his last 12 starts, and nobody was more aware of it than him. All those home runs led to frustration, which led to walks, which led to prolonged innings, which led to more homers -- many of them of the two- and three-run variety. Once Minor made a point not to let the home runs faze him, he stopped serving up so many, and his walk rate improved as well. The turning point came at the beginning of July. From that point forward -- another 15 starts -- he went 7-4 with a 2.21 ERA, 0.86 WHIP and 7.0 strikeouts per nine innings. He never allowed more than one homer in a game during that stretch, and he issued 1.7 walks per nine innings compared to 4.0 in his first 15 starts. How's that for a breakthrough? Because it happened midseason, many Fantasy owners might not be aware of it, which is why you have a good chance of nabbing Minor after the top 40 starting pitchers have gone off the board. Clearly, he's a bargain at that point.

Year	GS	INN	W-L	ERA	CG	Κ	WHIP	Roto Rank
2013 (proj)	32	195	13-10	3.923	1	162	1.231	161
2012	30	179	11-10	4.115	0	145	1.154	217
2011	15	83	5-3	4.137	0	77	1.488	573

#### Matt Moore, TB

Matt Moore entered the 2012 season with a lot of hype and expectations of a Rookie of the Year award. By the middle of May, Moore mostly delivered a heaping helping of frustration to Fantasy owners. After his first seven starts, he had a 5.31 ERA, as he had trouble commanding the strike zone and staying deep into games. From his eighth start forward, Moore started deceiving batters more, getting more swinging and looking strikes, and as the season wore on, he started to allow fewer homers. As long as Moore remains a flyball pitcher, home runs will be something of a risk, but a 3.38 ERA and 9.2 K/9 rate over his final 24 starts showed the kind of help he can provide in Fantasy. With his rookie season now under his belt, Moore could take another step forward in 2013. That potential makes him a pitcher worth taking in the early portion of the middle rounds.

Year	GS	INN	W-L	ERA	CG	Κ	WHIP	Roto Rank
2013 (proj)	32	185	13-11	3.454	1	179	1.276	157
2012	31	177	11-11	3.806	0	175	1.348	228
2011	1	9	1-0	2.893	0	15	1.286	822

# Franklin Morales, BOS

Franklin Morales only pitched in 37 games for the Red Sox in 2012, which seems low considering how much attention he got as a comeback candidate. Buried in the thin air of Colorado, Morales pitched 76 1/3 innings for Boston, posting a 3.77 ERA and 1.23 WHIP and striking out 76 batters. Morales was shut down in late August with shoulder fatigue, but will come to camp in 2013 as a starter, hoping to win a spot in the rotation. He's still a little erratic, but his upside and strikeout potential make him worth a flyer in AL-only leagues. Mixed leaguers can wait and see which role he lands and how he performs before adding him as a free agent after the season starts.

Year	GS	INN	W-L	ERA	CG	Κ	WHIP	Roto Rank
2013 (proj)	8	85	6-5	3.918	0	80	1.259	522
2012	9	76	3-4	3.773	0	76	1.231	506
2011	0	46	1-2	3.691	0	42	1.273	710

#### Brandon Morrow, TOR

Brandon Morrow looked well on his way to the best campaign of his career in 2012 until -- once again -- he was slowed by injuries. He went 7-4 with a 3.01 ERA over his first 13 starts before an oblique injury landed him on the disabled list in mid-June. After a lengthy layoff, the righty returned in late August and continued to pitch well, posting a 2.87 ERA over his final eight outings. Morrow ended up striking out 108 in 124 2/3 innings and his 2.96 ERA was the lowest of his career. While he has made 30 starts just once in his career, the 28-year-old has proven to be a solid option in Fantasy when healthy and still has yet to reach his potential. The Blue Jays added some depth to their rotation and bulked up their lineup in the offseason so Morrow could be in for a big upswing.

The injury risk is always there with Morrow but he is worth targeting in the middle rounds of most Fantasy formats on Draft Day with some high upside.

Year	GS	INN	W-L	ERA	CG	Κ	WHIP	Roto Rank
2013 (proj)	31	190	13-9	3.505	2	173	1.268	158
2012	21	125	10-7	2.960	3	108	1.115	216
2011	30	179	11-11	4.718	0	203	1.288	218

#### Chris Narveson, MIL

SP

SP

After spending the bulk of the previous two seasons in the Brewers' rotation, Chris Narveson made just two starts in 2012. Rotator cuff surgery put a premature end to Narveson's season, but he is expected to be back for the beginning of spring training. Zack Greinke, Shaun Marcum and Randy Wolf -- all part of the rotation a year ago -- have each moved on, but the mass turnover doesn't mean that Narveson is guaranteed a job as a starter. Marco Estrada and Mike Fiers emerged as key members of the rotation last season, and Mark Rogers, Wily Peralta, Tyler Thornburg and Hiram Burgos will get opportunities to be starters in 2013. Even if Narveson secures a place in the rotation out of camp, it doesn't mean he will keep it or improve on his mediocre stats of the past. He is merely an NL-only option.

Year	GS	INN	W-L	ERA	CG	Κ	WHIP	Roto Rank
2013 (proj)	30	165	8-12	4.364	0	130	1.388	486
2012	2	9	1-1	7.000	0	5	1.556	1069
2011	28	162	11-8	4.454	0	126	1.392	372

#### Juan Nicasio, COL

Juan Nicasio rocketed his way from Double-A Tulsa to the majors in 2011, but since then, his career has been more about overcoming adversity than taking the fast track to stardom. In his rookie season, Nicasio took a line drive to the head and suffered a broken neck, but he managed to come back from that potentially devastating injury to be in the Rockies' rotation to start the 2012 season. After 11 mostly difficult starts, Nicasio's season ended early again, as he underwent microfracture surgery on his left knee. Even in the midst of a season that produced a 5.28 ERA and 1.62 WHIP, there were some good signs, as Nicasio struck out 54 batters in 58 innings and made four quality starts over his first seven outings. However, his poor stats were no mirage, as he had trouble throwing strikes and inducing grounders. Nicasio could wind up contributing for owners in standard mixed leagues at some point in 2013, but there is still enough risk with him that he should only be drafted in deeper

Year	GS	INN	W-L	ERA	CG	Κ	WHIP	Roto Rank
2013 (proj)	30	160	11-10	3.938	0	151	1.288	333
2012	11	58	2-3	5.276	0	54	1.621	967
2011	13	72	4-4	4.144	0	58	1.270	561

# Jeff Niemann, TB

formats.

**RP/SP** 

For the most part, Jeff Niemann has been a decent pitcher for Fantasy owners when he has been healthy enough to make starts. The problem is that Niemann just can't seem to stay off the disabled list for very long. He missed most of the 2012 season with a broken right fibula, and when he finally returned in September, he hurt his shoulder in his first game back. Niemann will get another opportunity to stick in the Rays' rotation, as the departure of James Shields has created a vacancy he is likely to fill. There are enough negatives in Niemann's profile to rightfully discourage standard mixed league owners from drafting him. He is not a big-time strikeout pitcher, is susceptible to the long ball and appears to be a chronic injury risk. There are enough positives, though, in terms of good control and improving ground ball tendencies, that owners in deeper mixed leagues and AL-only formats, can feel safe drafting him in the later rounds.

Year	GS	INN	W-L	ERA	CG	Κ	WHIP	Roto Rank
2013 (proj)	25	150	9-8	3.780	0	127	1.193	346
2012	8	38	2-3	3.079	0	34	1.105	638
2011	23	135	11-7	4.057	1	105	1.241	301



SP

SP

SP

#### Jonathon Niese, NYM

Jonathon Niese had the breakout campaign in 2012 that owners had been waiting for, posting career highs in almost every statistical category. He went 13-9 with a 3.40 ERA in 30 starts and struck out 155 in 190 1/3 innings pitched while walking just 49. It was the first time he posted an ERA under 4.00 and he made 30 starts for the second time in the last three seasons. The left-hander dealt with a rapid heartbeat a couple of times during the season, but underwent a procedure during the offseason and should be fine going forward. At age 26, he could just be scratching the surface of his potential, but keep in mind the fences at Citi Field are being moved in before the season starts. Niese had a 3.74 ERA in his 15 starts at home in 2012. Still, he appears to be on the verge of becoming a solid option in Fantasy so target him in the middle-to-late rounds in most formats on Draft Day.

Year	GS	INN	W-L	ERA	CG	К	WHIP	Roto Rank
2013 (proj)	32	200	12-10	3.555	1	167	1.225	172
2012	30	190	13-9	3.405	0	155	1.172	148
2011	26	157	11-11	4.405	0	138	1.411	352

#### Ricky Nolasco, MIA

SP

SP

SP

SP

Though Ricky Nolasco hasn't compiled a sub-4.00 ERA since 2008, he had some sleeper appeal as recently as two years ago. Nolasco would tease Fantasy owners with an exceptional strikeout-to-walk ratio, but he would frustrate them with a high ERA, which resulted from stranding too few base runners. He still has issues with allowing runners to score, but over the last two seasons, he has made matters worse by putting runners on at a much higher rate. In 2012, this double whammy resulted in a 12-13 record, a 4.48 ERA and a 1.37 WHIP. On the plus side, he has become a better ground ball pitcher, but even though he is keeping more balls in the park, it's not helping Nolasco put up Fantasy stats that owners can use outside of deep leagues. In fact, there are few owners who should think about drafting him outside of NL-only leagues.

Year	GS	INN	W-L	ERA	CG	Κ	WHIP	Roto Rank
2013 (proj)	32	200	11-13	4.320	2	136	1.345	417
2012	31	191	12-13	4.476	3	125	1.367	355
2011	33	206	10-12	4.675	2	148	1.398	410

#### **Bud Norris**, HOU

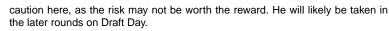
After posting a career-best 3.77 ERA in 2011, Bud Norris took a step back in 2012. He missed time in the first half due to a knee injury and went into the All-Star break with a 4.71 ERA. He didn't do much better down the stretch and finished the year 7-13 with a 4.65 ERA in 29 starts. While poor run support continued to affect his record, the right-hander posted solid strikeout numbers once again, whiffing 165 batters in 168 1/3 innings pitched. Norris has the potential to put up some gaudy numbers in Fantasy but his inability to pitch deep into games has hindered his career thus far. With the move to the AL West, the 27-year-old could be in for another down campaign so owners should keep that in mind on Draft Day. Target Norris in AL-only formats and some deeper mixed leagues in 2013.

Year	GS	INN	W-L	ERA	CG	Κ	WHIP	Roto Rank
2013 (proj)	32	190	9-14	4.311	0	184	1.337	365
2012	29	168	7-13	4.652	0	165	1.372	383
2011	31	186	6-11	3.774	0	176	1.328	289

#### Ivan Nova, NYY

Yankees starter Ivan Nova took a tremendous step back in 2012, finishing the season with a 5.02 ERA and 1.47 WHIP, just one year after finishing fourth in Rookie of the Year voting with a 3.70 ERA and 1.33 WHIP. The 2012 Nova was a disaster early, finishing May with a 5.60 ERA. He actually put together a nice run in the middle of the season, getting his ERA all he way down to 3.92 by the All-Star Break, but then flailed his way through the second half, eventually pushing it back up to 5.02 by season's end. That 1.26 ERA in the month of June looks promising, but Nova failed to ride any of the momentum deeper into the season. His 28 home runs allowed were more than double the amount he let fly in 2011 and that number may be related to his jump in strikeouts, as he saw his K/9 leap from 5.3 in 2011 to 8.1 in 2012. There's no telling which Nova will show up in 2013 -- the contact pitcher who is capable of a sub-4.00 ERA or the

wannabe strikeout pitcher who had balls flying out of the park. Proceed with



Year	GS	INN	W-L	ERA	CG	Κ	WHIP	Roto Rank
2013 (proj)	30	180	11-10	4.150	1	154	1.322	358
2012	28	170	12-8	5.020	0	153	1.468	394
2011	27	165	16-4	3.702	0	98	1.331	243

#### Jake Odorizzi, TB

SP

SP

Coming off another respectable minor-league season in which he won 15 games with a 3.03 ERA, 1.25 WHIP and 8.4 strikeouts per nine innings, Jake Odorizzi looked like he might have a shot at a rotation spot in spring training. But his inclusion in the Wil Myers deal this offseason changed all that. Even after shipping James Shields and Wade Davis to the Royals, the Rays are overflowing with starting pitchers. Chris Archer would likely get a shot before Odorizzi did, with neither expected to make the team out of spring training. So what does Odorizzi's future look like now? Well, his upside doesn't set him apart in the Rays organization like it did in the Royals organization. Yes, his minorleague track record is solid, with promising strikeout-to-walk ratios every step up the ladder, but in terms of pure stuff, he profiles as more of a middle-of-therotation option in big leagues, especially if he proves to be susceptible to the long ball, as some predict. His history of success makes him a candidate to outperform those modest projections, but unless the Rays lose a pitcher or two to injury, he likely won't get that chance this year. Odorizzi is no more than a late-round pick even in deeper AL-only leagues.

Year	GS	INN	W-L	ERA	CG	Κ	WHIP	Roto Rank
2013 (proj)	15	85	4-6	4.235	0	59	1.341	736
2012	2	7	0-1	4.909	0	4	1.636	1309

#### Alexi Ogando, TEX

**RP/SP** All indications are that Alexi Ogando should return to the rotation in 2013 and that is a very good thing for his value. Stuck in that middle relief limbo between starting and closing last season, Ogando put up a 3.27 ERA with 66 strikeouts in 66 innings. He started one game and saved three. The Rangers seem pretty much committed to having Ogando be part of the rotation, a role that earned him an All-Star berth in 2011, when he posted a 3.51 ERA and 1.14 WHIP. The back-and-forth can't be good for Ogando's arm -- and he did miss time with groin, hand and biceps issues in 2012 -- so expect him to fatigue at some point and hit the eventual bump in the road. But it should be minor in terms of the big picture. Ogando's Fantasy value -- especially as a starter with relief pitcher eligibility -- will get a nice bump, and he should return value if picked in the later rounds of most drafts.

Year	GS	INN	W-L	ERA	CG	Κ	WHIP	Roto Rank
2013 (proj)	30	170	13-9	3.441	1	132	1.153	173
2012	1	66	2-0	3.273	0	66	1.000	439
2011	29	169	13-8	3.515	1	126	1.136	162

#### Roy Oswalt, COL

Roy Oswalt got a bit of a raw deal in 2012, bouncing around between starter and reliever with no set role. He finished the year with a 5.80 ERA and 1.53 WHIP. There's very little to cull from Oswalt's 59-inning performance last season, outside of the fact that he likely made the wrong choice with which team to join. The owner of a 3.21 ERA leading into last year, Oswalt, 35, can still pitch, but he's probably better off in the National League and with a team that has room for him in the rotation, so he doesn't have to wonder what his role will be. If he signs with a team by Draft Day, Oswalt is a single-league only play in the later rounds. If he's still playing the "I will decide soon which team to pitch for" game, leave him undrafted. Without a role, Oswalt is not worth the roster spot.

Year	GS	INN	W-L	ERA	CG	Κ	WHIP	Roto Rank
2013 (proj)	21	137	9-9	3.490	1	115	1.200	352
2012	9	59	4-3	5.797	0	59	1.525	815
2011	23	139	9-10	3.691	0	93	1.338	377



#### Jarrod Parker, OAK

Jarrod Parker is a tough pitcher to figure out. He doesn't have an upper 90s fastball, great command or a knack for inducing grounders. There's no aspect of his game that stands out, but his results from last season were worthy of note. As one of a trio of rookies to spend significant time in the Oakland rotation last year, Parker came away with a 13-8 record, a 3.47 ERA and a 1.26 WHIP. A key to Parker's above-average stats was his aversion to home runs, as he allowed only 11 of them over 181 1/3 innings. Though pitching 100 of those innings at O.co Coliseum helped, it's not likely that Parker will allow homers on just six percent of the flyballs he yielded again. The former Diamondbacks prospect does enough things well to be worth drafting in standard mixed leagues, but owners might be tempted to draft him too early based on his rookie-year results. Wait until the later rounds to grab him.

Year	GS	INN	W-L	ERA	CG	Κ	WHIP	Roto Rank
2013 (proj)	32	200	12-12	3.870	1	167	1.305	263
2012	29	181	13-8	3.474	0	140	1.263	196
2011	1	6	0-0	0.000	0	1	0.882	943

#### Felipe Paulino, KC

SP

SP

SP

SP

Early last year, Felipe Paulino looked like he was poised to turn the corner at age 28. No longer shuffled between the rotation and the bullpen, he had finally settled in with a team that admired his abilities enough to give him a legitimate shot to succeed. And succeed he did, posting a 1.67 ERA, 1.22 WHIP and 9.3 strikeouts per nine innings. The problem is it lasted only seven starts before he needed Tommy John surgery. He had the procedure early enough that he could potentially return in the second half this year, but depending how his recovery goes, he could just as easily miss all of 2013. Maybe in AL-only leagues, he's o ignore him on Draft Day. It's not like he's a surefire ace when he returns.

Year	GS	INN	W-L	ERA	CG	Κ	WHIP	Roto Rank
2013 (proj)	10	55	2-4	4.255	0	50	1.327	841
2012	7	38	3-1	1.673	0	39	1.221	565
2011	20	139	4-10	4.457	0	133	1.443	520

# Carl Pavano, MIN

After three straight years of being an innings eater, Carl Pavano allowed Mr. Hyde to resurface in 2012. In other words, he spent most of the year on the DL. The culprit this time was a right anterior capsular strain -- a shoulder injury, in other words. Even though the diagnosis didn't come until early June, something was off for Pavano from the beginning, as evidenced by him losing a couple miles per hour on his already underwhelming fastball from one year to the next. Because he never got a chance to prove himself after the diagnosis, Pavano has a limited number of suitors now. An impressive spring training would probably earn him a rotation spot somewhere, but with a suspect arsenal and renewed health concerns at age 38, he's a gamble better left for deeper Fantasy leagues.

Year	GS	INN	W-L	ERA	CG	Κ	WHIP	Roto Rank
2013 (proj)	10	60	3-4	4.200	0	30	1.283	865
2012	11	63	2-5	6.000	0	33	1.397	1325
2011	33	222	9-13	4.297	3	102	1.360	455

# Brad Peacock, HOU

At the end of the 2011 season, Brad Peacock looked like he was soon to become a staple in the Nationals' rotation, but much has changed since then. He has been traded twice, going to Oakland in the Gio Gonzalez trade and then to Houston as part of the Jed Lowrie deal. In between those two swaps, Peacock suffered through a miserable season at Triple-A Sacramento, where he did post a 12-9 record but with a 6.01 ERA. The 25-year-old has had few problems getting strikeouts over his last three minor league seasons, but in 2012 his command withered. The Astros will give Peacock an opportunity to show he can rebound this spring, and with a strong Grapefruit League performance he could earn the final spot in their rotation. Though he still presents considerable upside for Fantasy owners, Peacock's lack of an assured major league role and inconsistency make him an AL-only option at best.

	Year	GS	INN	W-L	ERA	CG	Κ	WHIP	Roto Rank
5	2013 (proj)	28	160	7-11	4.388	0	137	1.400	505
f	2012	0	0	0-0	0	0	0	0	1155
	2011	2	12	2-0	0.750	0	4	1.083	757

# Jake Peavy, CHW

Jake Peavy bounced back in a major way last season, pitching 200 innings for the first time since his 2007 Cy Young campaign and striking out more batters than his previous two years combined. He only had 11 wins, but Peavy still managed a 3.37 ERA and 1.10 WHIP. After three injury-shortened seasons, Peavy finally managed to stay healthy and turned in a vintage campaign. The question looking ahead to 2013 isn't if he's old (Peavy is just 31) or if his skills have diminished (his numbers show they obviously have not). It's whether or not he can stay healthy for a second straight season. So it becomes a question of risk: if Peavy can put together another 200-inning season, owners can expect numbers similar -- maybe even better (Peavy's career ERA is 3.46) -- than what he did in 2012. But when Peavy gets hurt, he tends to pitch through some pain, resulting in ballooning ERAs. So it's not just a truncated season, but one with inflated numbers. We tend to think he can avoid injury, after all he's been through, and will gamble on a healthy Peavy putting up repeat numbers for 2013. He will likely be taken in the middle rounds of most drafts.

Year	GS	INN	W-L	ERA	CG	Κ	WHIP	Roto Rank
2013 (proj)	32	220	13-9	3.518	2	191	1.150	101
2012	32	219	11-12	3.370	4	194	1.096	106
2011	18	112	7-7	4.916	1	95	1.263	453

#### Wily Peralta, MIL

Wily Peralta has had his problems finding the plate, but the hard-throwing righty has been among the Brewers' most intriguing prospects due to his ability to keep the ball down and in the park. That skill helped Peralta earn his first chance to start in the majors, as he was called up last September. In five late-season starts, Peralta went 2-1 with a 2.25 ERA, as he did not yield a single home run and held opponents to a .266 slugging percentage. Peralta will compete for a rotation spot this spring, though he'd certainly be hard-pressed to match his September mastery if he wins a job. He could actually be a liability in WHIP, but Peralta should help enough with strikeouts and ERA to be a viable option in NL-only leagues.

Year	GS	INN	W-L	ERA	CG	Κ	WHIP	Roto Rank
2013 (proj)	30	175	10-11	4.166	0	152	1.411	416
2012	5	29	2-1	2.483	0	23	1.207	692
2011	0	0	0-0	0	0	0	0	1136

# Martin Perez, TEX

On the surface, Martin Perez had an unexciting 2012, with a 5.45 ERA over 38 innings for the Rangers. But over his first nine appearances (as both a starter and reliever), Perez had a 3.38 ERA. It wasn't until he imploded in his last three games -- all starts -- when his ERA climbed: in 8 2/3 innings, Perez gave up 12 earned runs, good for a 12.46 ERA. One of baseball's top prospects, Perez is an interesting case. His minor league numbers (4.23 ERA, 1.47 WHIP in 540 1/3 innings pitched) aren't that impressive, and it's not like things have gotten better lately, as he has three straight seasons with a 4.25 ERA or higher. He doesn't strike out a lot of batters, and, in five seasons, his WHIP has been below 1.40 just once. You'll hear a lot of "potential" and "high ceiling" talk centering on Perez,based mainly on a speedy fastball and solid changeup, but he's failed to do much with this skill in the minors, so there's little reason to think he can just unlock his skill from the get-go in 2013. He may make for a solid major league pitcher some day, but Martin should be left undrafted in mixed leagues, and left for the later rounds of AL-only formats.

Year	GS	INN	W-L	ERA	CG	κ	WHIP	Roto Rank
2013 (proj)	15							
2012	6	38	1-4	5.447	0	25	1.632	1359



SP

SP

#### Andy Pettitte, NYY

In his first nine starts, before going on the disabled list for most of the summer, Andy Pettitte had a sparkling 3.22 ERA. But the column on the stat sheet that stood out were his 59 strikeouts in 58 2/3 innings. Before Pettitte played this little game of retiring, unretiring and pitching half-seasons, his K/9 hovered around 6.5 or 7. But for the first nine starts of the season, he was striking out more than a batter per inning. Only once in 16 previous seasons did he strike out eight or more batters per inning (in 2004), and when he returned at the end of September, he was back to his normal self, striking out 10 batters in 16 2/3 innings. The real Pettitte -- whenever he decides he wants to start pitching in 2013 -- will probably revert to his career K-rate and bring with it a 3.50-4.00 ERA and a WHIP somewhere in the neighborhood of 1.28. Downgrade him a bit because he won't pitch a full season and will be staring down a much tougher AL East than 2012's version, but he makes for a solid-yet-unspectacular addition to a Fantasy staff. He will likely be drafted in the last few rounds in most formats.

Year	GS	INN	W-L	ERA	CG	Κ	WHIP	Roto Rank
2013 (proj)	31	190	13-9	3.553	0	154	1.242	194
2012	12	75	5-4	2.867	0	69	1.142	402

#### David Phelps, NYY

**RP/SP** 

SP

SP

There's not much more that David Phelps can do to earn a spot in the rotation for 2013 -- he looks to simply be a victim of a numbers game. The 26 year-old parlayed a 2.51 ERA and 1.17 WHIP in over 500 minor league innings into a 3.34 ERA and 1.19 WHIP in 33 games (11 starts) in his 2012 rookie campaign. The good news here is that if Phelps grabs a rotation spot this season -- whether through injury or ineffectiveness from the rotation, which both seem likely, given the old and oft-injured rotation -- he will have relief pitcher eligibility in most formats, so his owners will eventually see a return on value. For drafts, though, Phelps is best left to AL-only leagues as a ratio-lowering long reliever. His real value will come later in the season, when he pitches his way into the rotation.

Year	GS	INN	W-L	ERA	CG	Κ	WHIP	Roto Rank
2013 (proj) 2012	15 11	-	-	3.845 3.341	-	-	-	461 390

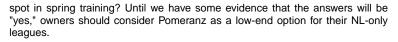
#### Michael Pineda, NYY

Before thinking you can slip Michael Pineda in as a late-round pick for 2013, know this -- he probably won't be back until June and, even when he returns, he'll likely need some time to get back to anything close to the pitcher he was before his shoulder injury. Pineda was awesome as a rookie in 2011, with a 3.74 ERA, 1.10 WHIP, and 173 strikeouts in 171 innings. But, after a drop in velocity in camp last year, Pineda complained about a sore shoulder and eventually underwent rotator cuff surgery in May. This isn't Tommy John surgery, which has plenty of pitchers coming out on the other side with success stories; Johan Santana came back from it last year and had a 4.85 ERA (he had two Cy Young awards and a 3.10 ERA before the injury). Pineda is a huge gamble for 2013, and trying to impress your leaguemates by selecting him late may lead to more headaches than success. Pineda is keeper league material for 2013; expecting the 2011 Pineda to just appear in June would be little more than misguided hope.

Year	GS	INN	W-L	ERA	CG	Κ	WHIP	Roto Rank
2013 (proj)	15	85	6-5	3.918	0	79	1.177	491
2012	0	0	0-0	0	0	0	0	1155
2011	28	171	9-10	3.737	0	173	1.099	153

#### Drew Pomeranz, COL

Drew Pomeranz was a key piece of the haul that the Rockies received in 2011 when they shipped Ubaldo Jimenez to the Indians. As a former first-round pick in the amateur draft, Pomeranz arrived with plenty of hype, but little he did last season justified it. He finished with an ugly 2-9 record and 4.93 ERA, as he was hurt by frequent walks and home runs. Pomeranz did have a few effective starts, particularly down the stretch, but through no fault of his own, he did not last more than five innings in any start after the All-Star break. That's because the Rockies employed a strict pitch count on their starters during a three-month experiment. The experiment will likely be discontinued next season, but will Pomeranz put an end to his poor command? And can he nail down a rotation



Year	GS	INN	W-L	ERA	CG	Κ	WHIP	Roto Rank
2013 (proj)	25	125	6-9	4.680	0	103	1.464	686
2012	22	97	2-9	4.934	0	83	1.479	830
2011	4	18	2-1	5.400	0	13	1.309	860

# Rick Porcello, DET

To judge by his strikeout, walk and ground ball rates, Rick Porcello had a lot in common with some pretty good pitchers last season. His ratios were not markedly different from those of Tim Hudson, Mark Buehrle, Matt Harrison or Ross Detwiler, but his ERA didn't compare too favorably with the others. Porcello has limited value in Fantasy because of his subpar strikeout rates, but similar rates haven't stopped the likes of Hudson and Harrison from enjoying mixed league popularity. The sinkerballer has improved in his ability to avoid homers, but consistent struggles with stranding baserunners and avoiding hits on balls in play have ruined his Fantasy stats. Maybe the Tigers' poor infield defense shoulders some of the blame, but until we see better results from Porcello, he will be best left for your AL-only rosters.

Year	GS	INN	W-L	ERA	CG	Κ	WHIP	Roto Rank
2013 (proj)	31	180	11-12	4.300	0	112	1.400	472
2012	31	176	10-12	4.594	0	107	1.531	582
2011	31	182	14-9	4.747	0	104	1.407	407

# David Price, TB

It took David Price five years to make the journey from first overall pick in the amateur draft to winning the American League Cy Young award. Along the way, he has steadily improved, developing better command of the strike zone and inducing higher rates of ground balls. Price has also developed into a workhorse, as he has turned in three straight seasons with more than 200 innings. While he is not yet the innings eater that Justin Verlander is, Price's Fantasy and peripheral stats are similar to those of the Tigers ace, and he is two years younger. That makes Price a better bet to improve in 2013, and this could be the year that he overtakes Verlander in Fantasy value. In any case, Price should be one of the first three starting pitchers to come off the board, and he can be drafted in the very early rounds in all formats.

Year	GS	INN	W-L	ERA	CG	Κ	WHIP	Roto Rank
2013 (proj)	33	225	18-7	2.760	3	225	1.111	10
2012	31	211	20-5	2.559	2	205	1.099	15
2011	34	224	12-13	3.490	0	218	1.137	82

# Jose Quintana, CHW

Jose Quintana was part of an interesting group of pitchers that included Wade Miley, Scott Diamond and Samuel Deduno -- pitchers we didn't see coming who met success even though the "top prospect" label was never anywhere near them. Quintana spent six seasons in the minors between three organizations with varied, but generally solid, results -- a 2.76 ERA and 1.17 WHIP over 300 innings, striking out well over a better per inning. Quintana was brought up on May 7 and immediately showed skill, with his ERA not eclipsing the 3.00 mark until his 19th appearance, at the end of August. By that point, Quintana had pitched 162 1/3 innings, a career-high, between the majors and minors, so his September crash (6.75 ERA, 1.98 WHIP) can be somewhat excused. Overall, Quintana finished 2012 with a 3.76 ERA and 1.35 WHIP, along with 81 strikeouts in 136 1/3 innings. So there's a little concern about his drop in strikeouts, as well as a bump in WHIP from his minor league days. Still, based on his 2012 and minor league numbers, Quintana could be considered a cheap candidate for the back end of standard league rotations for 2013. Still, he will likely be drafted in AL-only leagues.

Year	GS	INN	W-L	ERA	CG	κ	WHIP	Roto Rank
2013 (proj)	31	185	10-12	4.038	0	119	1.357	434
2012	22	136	6-6	3.763	0	81	1.350	474



SP

SP

SP

# Erasmo Ramirez, SEA

Erasmo Ramirez was able to make an impact during his callup for the Mariners in 2012 and has a good chance at beginning 2013 in the rotation. After posting respectable numbers in the minors, he went 1-3 with a 3.64 ERA in eight starts in the majors and finished with a 3.36 ERA in 16 appearances. He also posted a 48-to-12 strikeout-to-walk ratio in 59 innings pitched. The 22-year-old appears to have some decent upside in Fantasy but still has a ways to go before being considered a reliable option. Plan on leaving Ramirez for AL-only formats on Draft Day.

Year	GS	INN	W-L	ERA	CG	Κ	WHIP	Roto Rank
2013 (proj)	15	90	5-5	3.800	0	68	1.267	574
2012	8	59	1-3	3.356	0	48	1.000	580

# **Clayton Richard, SD**

SP

SP

Long one of the primary beneficiaries of PETCO Park's spacious dimensions, Clayton Richard put together his best season yet in 2012, setting a career high in innings and a career low in WHIP. The former was what really made the difference in Fantasy. With 218 2/3 innings, ninth-most in all of baseball, he established himself as one of the top innings-eaters in the game. Of course, he likely wouldn't have reached that mark if not for the benefits of his home ballpark. Considering he led the NL in both hits and home runs allowed, Richard's 4.74 road ERA might have applied across the board if he had played in a fairer venue. And therein lies the problem heading into 2013. The Padres opted to move in the fences this offseason, hoping to make their park play fairer. If it translates to more home runs overall for Richard, you may not want him pitching all those innings. Because he's not a particularly good source of strikeouts or wins, you don't have much reason to gamble on him in standard mixed leagues, but don't be surprised if he ends up emerging as a serviceable matchups type later in the season.

Year	GS	INN	W-L	ERA	CG	Κ	WHIP	Roto Rank
2013 (proj)	33	215	13-12	3.935	1	117	1.330	371
2012	33	219	14-14	3.992	1	107	1.235	246
2011	18	100	5-9	3.883	0	53	1.425	623

# Garrett Richards, LAA

#### **RP/SP**

The Angels' top pitching prospect entering last season, Richards didn't live up to the billing during his stint in the majors. Granted, he wasn't a disaster, and a rebuilding club might have just stuck with him. But his struggles in June and July were a big reason why the Angels went out and acquired Zack Greinke at the trade deadline. After getting a chance to recollect himself in the minors, Richards returned as a reliever in late August and wasn't any better in the role, posting a 5.82 ERA in 20 appearances. The Angels still dig Richards' potential, but after restocking their starting rotation with Tommy Hanson, Jason Vargas and Joe Blanton this offseason, they again don't have any room for him. If Blanton falters, though, Richards figures to be the first choice to replace him. With his mid-90s fastball, he clearly has the stuff to make an impact in Fantasy, but given his lack of progress in the majors so far, he's a sleeper better left for AL-only leagues.

Year	GS	INN	W-L	ERA	CG	Κ	WHIP	Roto Rank
2013 (proj)	30	170	8-11	4.447	0	123	1.447	568
2012	9	71	4-3	4.690	0	47	1.563	819
2011	3	14	0-2	5.786	0	9	1.643	1356

# Wandy Rodriguez, PIT

SP

Wandy Rodriguez took a step back in Fantasy last season and saw a change of scenery after going 7-9 with a 3.79 ERA in 21 starts for the Astros. He was traded to the Pirates at the deadline and went 5-4 with a 3.72 ERA in 13 appearances (12 starts) down the stretch. The 3.76 ERA he finished with was his worst mark since 2007 and he also posted his lowest strikeout total (139) since 2008. The left-hander had been a reliable option in Fantasy despite pitching in the hitter-friendly Minute Maid Park, but at age 33, he could be on the downside of his career. Rodriguez should see better run support in Pittsburgh and those owners who think he can bounce back should target him in the middle-to-late rounds on Draft Day. Leaving him for deeper formats could be a safer bet, however.

)	Year	GS	INN	W-L	ERA	CG	Κ	WHIP	Roto Rank
;	2013 (proj)	33	205	13-12	3.688	0	148	1.317	265
1	2012	33	206	12-13	3.763	0	139	1.269	230
5	2011	30	191	11-11	3.487	0	166	1.314	190

# Mark Rogers, MIL

Mark Rogers' career has been stalled by a series of injuries, as well as a suspension for testing positive for stimulants, but he started to put things together in 2012. After a difficult beginning at Triple-A Nashville, Rogers rebounded to post a 3.24 ERA over a seven-start span, which led to a late July callup to Milwaukee. Then in seven more starts -- this time at the major-league level -- Rogers curbed his control issues and registered a 3.92 ERA. That was enough for him to earn a chance to win a rotation spot this spring, but it remains to be seen if he can avoid wildness and stay healthy for an extended period of time. Because he has the potential for a high strikeout rate, Rogers is worth a try in NL-only leagues.

Year	GS	INN	W-L	ERA	CG	Κ	WHIP	Roto Rank
2013 (proj)	14	80	3-5	4.162	0	76	1.363	705
2012	7	39	3-1	3.923	0	41	1.282	652
2011	0	0	0-0	0	0	0	0	1136

# **Ricky Romero**, TOR

Ricky Romero had made some solid progress in each of his first three seasons in the majors, posting a career-best 2.92 ERA in 2011. The left-hander suffered a serious setback 2012, however, and has many owners questioning his value going forward. Romero went 8-4 with a 5.22 ERA in his first 18 starts and actually got worse as the season went on, winning just one of his final 14 outings while posting a 6.62 ERA over that span. He failed to pitch 200 innings for the first time since his rookie campaign and struck out just 124 in 181 innings. Romero underwent surgery on his elbow in the offseason but is expected to be ready for spring training. At age 28 it's still too early to write him off, as he proved from 2009-11 to be reliable. With the Blue Jays adding to their rotation and lineup during the offseason, Romero should have less pressure on him in 2013 with better run support. The former All-Star is a prime candidate for a bounce-back campaign in 2013 and could provide big value if he starts falling through the middle rounds on Draft Day.

Year	GS	INN	W-L	ERA	CG	Κ	WHIP	Roto Rank
2013 (proj)	26	150	8-10	4.380	0	113	1.453	566
2012	32	181	9-14	5.768	1	124	1.674	1334
2011	32	225	15-11	2.920	4	178	1.138	65

#### Hyun-Jin Ryu, LAD

If you think assessing pitchers who come over from Japan is difficult, good luck trying to get a read on Hyun-Jin Ryu, who will be the first player from the eightteam Korea Baseball Organization to go directly to the major leagues. And, yes, he will go directly to the major leagues. Even if, after taking a look at him this spring, the Dodgers decide he needs more work, they can't send him to the minors without his consent. It's one of the many details in his six-year, \$36 million contract. By leaving themselves so vulnerable, the Dodgers must have some level of confidence in Ryu's ability, but who knows? General manager Ned Colleti agreed to the deal without even seeing the left-hander pitch. What little we do know about Ryu is that he has a fastball that sits in the low-90s -- not bad for a left-hander -- and an excellent changeup. The complete package, according to limited scouting reports, is something in the neighborhood of a No. 3 starter, but given the number of variables that could influence his performance, defining him in such terms is probably pointless. A fair expectation for Ryu is something like what Wei-Yin Chen did last year. The allure of the unknown might make him a middle-rounder on Draft Day, but you're better off waiting until the late rounds to take him.

Year	GS	INN	W-L	ERA	CG	Κ	WHIP	Roto Rank
2013 (proj)	31	190	12-11	3.789	0	152	1.321	328



SP

SP

#### CC Sabathia, NYY

Just looking at his numbers in 2012 doesn't tell the full story of CC Sabathia. His ERA was the highest since 2005 and he failed to make 30 starts for the first time since 2006. But his WHIP was his lowest in five seasons and his strikeout rate was the highest of his career. The main concern with Sabathia in 2013, however, will be his health. He underwent surgery to remove bone chips from his elbow after the team's forgettable postseason run and missed time in July and August with arm-related ailments. A healthy Sabathia is a top-10 -- perhaps even top five -- starting pitcher option in Fantasy. But with worry over his elbow and its ability to hold up after 12 seasons of 180-plus innings, there is some cause for concern. A safe guess here would be 18 wins, a 3.15 ERA and just about a strikeout per inning. But there's some serious room for error here, in either direction. Still, he will probably be off the board in the first several rounds of most drafts.

Year	GS	INN	W-L	ERA	CG	Κ	WHIP	Roto Rank
2013 (proj)	33	235	18-7	3.217	2	222	1.149	26
2012	28	200	15-6	3.375	2	197	1.140	87
2011	33	237	19-8	2.996	3	230	1.226	39

#### Chris Sale, CHW

SP

SP

Outside of that weird mid-season "he's our closer now" tomfoolery, Chris Sale pitched a marvelous 2012, his first season in professional baseball as a starter. With a 3.05 ERA and 1.14 WHIP, Sale managed 17 wins and struck out exactly one batter per inning. We're willing to give him a pass on his second half downturn (he went from a 2.19 ERA in the first half to 4.03 in the second) because Sale nearly tripled the innings he threw the previous season. While the idea of saving his arm by converting Sale to a reliever was well-intentioned -and a better plan than shutting him down at 160 while the team was in a playoff hunt -- there's no chance of it happening in 2013, as he's established as a starter and has shown he can throw 200 innings if needed. Consider Sale at least a top 20 starter and adjust accordingly based on your confidence in him improving on his 2012 numbers. He should be off the board by the time the middle rounds hit in most drafts.

Year	GS	INN	W-L	ERA	CG	Κ	WHIP	Roto Rank
2013 (proj)	32	205	16-9	3.117	2	210	1.166	52
2012	29	192	17-8	3.047	1	192	1.135	62
2011	0	71	2-2	2.789	0	79	1.113	369

# Jeff Samardzija, CHC

Jeff Samardzija was one of the more pleasant surprises in Fantasy last season as he became a reliable starter for the Cubs after spending much of his first four seasons in the bullpen. He won a spot in the rotation out of spring training and went 5-3 with a 3.13 ERA in his first 11 starts. His high strikeout ratio put him on the Fantasy map immediately, but like all young starters he had some bumps in the road. The Cubs did their best to give him extra rest wherever they could and he appeared to get stronger as the season went, posting a 2.58 ERA over his final 11 starts. Samardzija finished the year 9-13 with a 3.81 ERA in 28 outings and struck out 180 in 174 2/3 innings pitched. He heads into the 2013 campaign with loftier expectations and still has a ton of upside at age 28. With the ability to post more than a strikeout per inning with a respectable ERA, Samardzija should be gone by the middle rounds in most formats on Draft Day. Keep in mind that poor run support in Chicago will likely limit his wins.

Year	GS	INN	W-L	ERA	CG	Κ	WHIP	Roto Rank
2013 (proj)	32	205	11-10	3.556	2	203	1.190	123
2012	28	175	9-13	3.813	1	180	1.220	203
2011	0	88	8-4	2.966	0	87	1.296	349

# Anibal Sanchez, DET

SP

SP

Anibal Sanchez cemented his status as a reliable pitcher for standard mixed leagues by turning in his fourth straight season with a sub-4.00 ERA and second straight season with a WHIP below 1.30. He may have irritated some nerves after getting traded from the Marlins to the Tigers in July, as only one of his first seven starts for Detroit featured more than five strikeouts. Eventually, Sanchez showed that he could get American League batters to whiff just as easily as their senior circuit counterparts, as he induced swings-and-misses on 12 percent of his pitches over his final five regular season starts. He certainly



deserved better than the 9-13 mark he posted in 2012, and wherever he lands on the free agent market, he is bound to find a team that will provide better run support than the Marlins did for the first four months of the season. With more wins and strikeouts likely to come in 2013, Sanchez is a safe bet to draft as a top 40 starting pitcher.

Year	GS	INN	W-L	ERA	CG	Κ	WHIP	Roto Rank
2013 (proj)	32	195	12-11	3.554	2	171	1.251	175
2012	31	196	9-13	3.864	1	167	1.268	242
2011	32	196	8-9	3.667	3	202	1.278	184

#### Ervin Santana, KC

SP

SP

SP

The trade that sent Ervin Santana to Kansas City in the offseason came just when he had worn out his welcome in Los Angeles. It's not that he was especially bad for the Angels. In fact, in three of his eight seasons with them --2008, 2010 and 2011 -- he was one of the leaders of their staff. But something was always just a little off with him, be it his BABIP, walk rate or home-away splits. Last year, his issue was homers. Boy, did he serve up some homers. His rate of 1.97 per nine innings was the fourth-highest for a pitcher with at least 160 innings in major-league history. Though as a fly-ball pitcher, he has never shied away from the homers, last year's rate about doubled his rate from 2011. In other words, it was too bad to be true. That's what the Royals are thinking, anyway. They play in a pitcher's park. They can get Santana to bounce back like he has so many other times in their career. If they're right, they'll have a legitimate innings eater with a high enough strikeout rate to whiff 170 or so, making Santana a near certainty for the top 40 in Fantasy. Of course, if they're wrong, he'll do your team more harm than good, which is why you probably shouldn't touch him until the late rounds.

Year	GS	INN	W-L	ERA	CG	Κ	WHIP	Roto Rank
2013 (proj)	32	200	10-12	4.050	2	151	1.305	366
2012	30	178	9-13	5.157	1	133	1.270	413
2011	33	229	11-12	3.385	4	178	1.220	133

# Joe Saunders, SEA

Joe Saunders has made a career of being just good enough to keep a rotation spot. He's overly hittable, susceptible to the long ball and a non-factor in strikeouts, but his command and guile are just enough to keep him out there for 200 innings, with an ERA around 4.00. Unfortunately, he doesn't earn high marks in Fantasy for that. Yeah, for stretches he can be useful, such as his final six starts last year, when he went 3-2 with a 2.75 ERA, but if you're expecting him to be a worthy contributor from start to finish, prepare to be disappointed. The better solution in mixed leagues is to wait to pick him up off the waiver wire if a need develops midseason. He is a decent pickup late in AL-only leagues, though, especially since he'll be pitching in a favorable environment in Seattle.

Year	GS	INN	W-L	ERA	CG	Κ	WHIP	Roto Rank
2013 (proj)	31	190	10-12	4.405	1	112	1.321	459
2012	28	175	9-13	4.071	1	112	1.340	378
2011	33	212	12-13	3.693	1	108	1.307	279

# Max Scherzer, DET

After the first two months of Max Scherzer's 2012 season, it appeared that he might become a lifetime member of the Pitchers Who Allow Too Many Home Runs Club. Though his high strikeout totals continued to tantalize Fantasy owners, he caused more harm than good by yielding 13 homers over his first 64 1/3 innings. In May, Scherzer made some adjustments to his delivery, and by June, Scherzer was turning his season around dramatically. He cut back on his home runs and walks and dropped more than two runs off his ERA, and by the second half, Scherzer had transformed from a standard mixed league liability to a must-start pitcher. If he can sustain the improvement, Scherzer could serve as an ace for your Fantasy rotation, but it's safer to treat him as a top 25 starter on Draft Day.

Year	GS	INN	W-L	ERA	CG	Κ	WHIP	Roto Rank
2013 (proj)	33	195	17-8	3.415	1	223	1.256	67
2012	32	188	16-7	3.741	0	231	1.274	101
2011	33	195	15-9	4.431	0	174	1.349	207

# James Shields, KC

Rumor finally became reality this offseason, as the Rays dealt long-time rotation fixture James Shields. After six-plus years of toiling for Tampa Bay, Shields' tenure came to end when he was traded to the Royals as part of a seven-player deal in early December. Because Shields' ERA has bounced around from the upper 2.00s to the lower 5.00s, he had gained a reputation for inconsistency, but back-to-back solid years should help him to gain the trust of Fantasy owners. In fact, Shields has actually been highly consistent in many ways. He has turned in six consecutive seasons of more than 200 innings and his control has been sharp in each of those years, never turning in a BB/9 rate higher than 2.4. The things that have changed for Shields over the years have been positives -namely, improved strikeout and ground ball rates. When Shields has struggled, it has usually been because of the long ball, but he is no more at risk of giving up homers with his move to Kansas City. Kauffman Stadium is every bit as much the home run deterrent as Tropicana Field and Shields could benefit from fewer visits to Yankee Stadium, Camden Yards and Rogers Centre. There is no reason why Shields can't remain among the top 20 starting pitchers in Fantasy.

Year	GS	INN	W-L	ERA	CG	Κ	WHIP	Roto Rank
2013 (proj)	33	230	16-10	3.404	3	220	1.178	60
2012	33	228	15-10	3.518	3	223	1.168	80
2011	33	249	16-12	2.816	11	225	1.043	25

#### Tyler Skaggs, ARI

Back in 2010, when Dan Haren was worth more than Carlos Marmol and some cash, the Angles sent prospect Tyler Skaggs to Arizona in exchange for the veteran. Skaggs spent two seasons honing his craft in the Diamondbacks system before getting the call, at age 21, to the big leagues in August. Things did not go well. Skaggs pitched in six games, finishing the year 1-3 with a 5.83 ERA and 1.47 WHIP. This is not the Tyler Skaggs you will see in 2013. Slated to make the rotation out of spring training, Skaggs, one of baseball's top pitching prospects -- has a ton of talent. He has a career 2.98 ERA and 1.16 WHIP in the minors, including a 2.91 ERA and 1.23 WHIP in the hitter-friendly Pacific Coast League last year. He can strike out a batter per inning and has pitched more than 300 innings in the last two seasons combined. Your fellow drafters may remember his unimpressive stint in the majors last year and pass. But Skaggs is a stellar sleeper candidate for mixed leagues and can be grabbed in the last few rounds in deeper formats.

Year	GS	INN	W-L	ERA	CG	Κ	WHIP	Roto Rank
2013 (proj)	18	105	6-6	4.029	0	75	1.257	549
2012	6	29	1-3	5.830	0	21	1.466	1067

#### **Drew Smyly, DET**

**RP/SP** 

Drew Smyly emerged from spring training a year ago as the Tigers' fifth starter, and with the way his season began, the lefty looked well on his way to becoming a rotation fixture. Through his first six major league starts, Smyly boasted a 1.59 ERA and 1.09 WHIP. Then over his next six starts, he became more prone to flyballs -- and homers -- and his ERA shot up to 3.96. Smyly's season unraveled from there, with disabled list stints for a finger injury and an intercostal strain, was optioned to Triple-A and returned later to pitch primarily in relief. Despite the unceremonious finish to his rookie season, Smyly will get another chance to be the Tigers' fifth starter this spring. As a strikeout pitcher who should get his fair share of run support, Smyly is worth a shot in deeper mixed leagues, and if he can stick in the rotation he could wind up being a useful in-season pickup in standard mixed leagues.

Year	GS	INN	W-L	ERA	CG	Κ	WHIP	Roto Rank
2013 (proj)	28	160	9-9	3.881	0	140	1.300	377
2012	18	99	4-3	3.987	0	94	1.268	464

# Tim Stauffer, SD

At this time last year, Tim Stauffer looked like he was finally on the verge of becoming a respectable starting pitcher in Fantasy. After years of injury woes, the former first-round pick of the Padres had just completed his first full season as a big-league starter, compiling a 3.73 ERA in 185 2/3 innings. But he didn't need long to revert to his old ways, straining his right triceps in spring training and missing the first six weeks of the season. He returned for exactly one start in mid-May before going back on the DL with a strained right elbow -- an injury



that, apart from a futile attempt at a rehab assignment in August, ended his season. He had surgery to repair the flexor tendon in his elbow after the season and is looking for a new home now. With the timetable for his return uncertain, he's unlikely to land with a team that promises him a rotation spot. Stauffer is a name to remember in deeper Fantasy leagues if he gets a shot midseason -- he has proven to be a competent major-league pitcher, after all -- but you have no reason to target him on Draft Day.

Year	GS	INN	W-L	ERA	CG	Κ	WHIP	Roto Rank
2013 (proj)	28	170	11-10	3.812	0	115	1.288	370
2012	1	5	0-0	5.400	0	5	2.000	1316
2011	31	186	9-12	3.732	0	128	1.255	272

#### **Dan Straily**, OAK

SP

SP

SP

SP

This time a year ago, nobody was talking about Dan Straily. He wasn't worth talking about until 2012, when he led the minor leagues with 190 strikeouts -- a number that's even more impressive when you consider he missed about a three-week stretch because of a big-league promotion in August. So why wasn't Straily a legitmate prospect before then? Well, he doesn't have the high-90s fastball of a Gerrit Cole or Zack Wheeler. He does have a mid-90s fastball, though, and given how well he commands his four pitches, that's more than enough to make him a success at any level. Granted, his seven-start trial in the big leagues last season could have gone better -- in particular, the 11 home runs in 39 1/3 innings doomed him -- but with more innings, he likely would have brought those numbers down to size. The Athletics certainly weren't deterred, having more or less cleared a rotation spot for him this offseason. Though Straily isn't the sure bet Cole and Wheeler are, his strikeout ability makes his ceiling nearly as high, and his proximity to the majors makes him a worthy middle-to-late-round pick in all leagues.

Year	GS	INN	W-L	ERA	CG	Κ	WHIP	Roto Rank
2013 (proj) 2012	28 7			4.024 3.890				356 744

# Stephen Strasburg, WAS

Stephen Strasburg's 2012 season may be best remembered for the controversy around the innings limit imposed by the Nationals, as he was shut down in early September after tossing 159 1/3 frames. While Fantasy owners were likely frustrated by not getting more innings from Strasburg down the stretch, they should feel good about the quality of the innings he did provide. In his first "almost full" season coming off Tommy John surgery, Strasburg struck out 197 batters in addition to giving owners 15 wins, a 3.16 ERA and a 1.15 WHIP. He wasn't far off the pace he set in his first 12 major league starts in 2010, just prior to surgery, proving that his rookie performance was no fluke. That said, Strasburg did show some vulnerability over his final six starts, as he had some mild control problems and posted a 3.94 ERA and a 1.25 WHIP, averaging only 5 1/3 innings per start over that stretch. Maybe Strasburg tired toward the end of a long season, or maybe he had a slump just like the ones even the best pitchers get. Neither the severity nor the duration of this downturn were enough to raise concerns, so Fantasy owners can safely trust Strasburg as a top 10 starting pitcher, especially now that he is expected to pitch a true full season.

Year	GS	INN	W-L	ERA	CG	Κ	WHIP	Roto Rank
2013 (proj)	32	200	17-8	2.925	2	240	1.090	17
2012	28	159	15-6	3.163	0	197	1.155	92
2011	5	24	1-1	1.500	0	24	0.708	614

#### Eric Stults, SD

Eric Stoltz is an actor most known for being the original choice to play Marty McFly in *Back to the Future* before Michael J. Fox replaced him a few weeks into filming. Eric Stults is a pitcher most known for being the secondary choice to replace Andrew Cashner in the Padres' starting rotation after Kip Wells didn't pan out late last season. He did a fine job of it, too, allowing three earned runs or fewer in nine of his 10 starts for a 2.79 ERA. Of course, he was getting by on marginal stuff and eventually started taking some lumps, compiling a 4.63 ERA over his final four starts, but the bottom line is he gave the Padres quality innings when seemingly no one else could. Because of that, he has the inside track on a rotation spot heading into 2013. Granted, his hold on the role is tenuous. The Padres have several young pitchers working their way up the minor-league ladder, and in terms of pure ability, a 33-year-old journeyman who has spent most of his career in the minor leagues simply doesn't measure up. Still, if you need a safety valve for your NL-only rotation late on Draft Day, Stults is worth a flier just in case he keeps this run going.

Year	GS	INN	W-L	ERA	CG	Κ	WHIP	Roto Rank
2013 (proj)	20	135	8-10	4.333	0	78	1.378	595
2012	15	99	8-3	2.909	0	55	1.202	366
2011	0	12	0-0	6.000	0	7	1.250	1274

# Julio Teheran, ATL

S

SP

Entering 2011 and 2012, you couldn't find a pitching prospect better than Julio Teheran. His fastball-changeup combo drew comparisons to Pedro Martinez, and his numbers backed it up. But something went wrong for him last season. In 26 starts at Triple-A Gwinnett, he had a 5.08 ERA and 1.44 WHIP. So now, no one really knows what to make of him. Yeah, the potential for greatness is still there, but at this stage of his career, he shouldn't be moving backward. Some of the blame falls on the Braves organization, which convinced him to change his delivery to reduce the risk of injury. Unfortunately, it also reduced his velocity, resulting in last year's numbers. He's back to his old delivery now, which will hopefully get him back on track as a prospect. Early returns from the Dominican Winter League were certainly encouraging. With Tommy Hanson and Randall Delgado both out of the picture, Teheran has a shot at winning a rotation spot this spring, making him an attractive sleeper in NL-only and deeper mixed leagues.

Year	GS	INN	W-L	ERA	CG	Κ	WHIP	Roto Rank
2013 (proj)	15	85	5-6	4.341	0	64	1.329	678
2012	1	6	0-0	5.684	0	5	0.947	1018
2011	3	20	1-1	5.034	0	10	1.475	1008

#### Chris Tillman, BAL

SP

A former top prospect for both the Mariners and Orioles, Chris Tillman seemed like a lost cause entering 2012. The Orioles had given him extended looks in back-to-back-to-back seasons, and though he showed flashes of potential, his overall numbers were dreadful. Of course, based on the way 2012 went for him, he's now a textbook example of why players in their early 20 are never lost causes. His latest go-around with the Orioles didn't come until July 4, but given the way he two-hit the Mariners over 8 1/3 innings in that start, something was clearly different for him. He kept it going for the most part, limiting the opposition to three earned runs or fewer in 13 of his 15 starts, and demonstrated many of the usual signs of a breakout pitcher, such as a reduced walk rate. But the most interesting aspect of his breakthrough performance was just how unhittable he was. His rate of 6.9 hits per nine innings would have ranked third if he had enough innings to qualify, behind only Clayton Kershaw and Gio Gonzalez. Given his lack of strikeout potential, that rate seems a little too good to be true for Tillman. Still, the good far outweighs the bad for him entering 2013. He's a sleeper worth targeting with a late-round pick.

Year	GS	INN	W-L	ERA	CG	Κ	WHIP	Roto Rank
2013 (proj)	31	180	11-11	3.950	0	142	1.294	344
2012	15	86	9-3	2.930	0	66	1.046	300
2011	13	62	3-5	5.516	0	46	1.645	1056

Jacob Turner, MIA

SP

As one of the Tigers' prized prospects, Jacob Turner entered spring training in 2012 as a leading candidate to be the team's fifth starter. Turner did have some



memorable moments in his rookie season, but not until first sustaining a shoulder injury in March, struggling in the minors and getting shipped to Miami in the deal that brought Anibal Sanchez and Omar Infante to Detroit. The Marlins didn't waste much time getting Turner into their rotation, calling him up after just five starts at Triple-A New Orleans. In seven starts with the Marlins, Turner turned in a 3.38 ERA and a sparkling 0.98 WHIP. That strong finish, along with the decimation of the Marlins' rotation via trade, all but cements Turner's spot in the 2013 rotation. Though he doesn't profile as a strikeout pitcher, Turner's control is good enough that he should be an asset in the ERA and WHIP categories. That should be enough to warrant owners using a late round pick on him in deeper mixed leagues.

Year	GS	INN	W-L	ERA	CG	Κ	WHIP	Roto Rank
2013 (proj)	30	175	9-11	4.011	0	121	1.291	414
2012	10	55	2-5	4.418	0	36	1.200	718
2011	3	13	0-1	8.526	0	8	1.658	1408

# Jason Vargas, LAA

Jason Vargas continued to make progress as a starter for the Mariners in 2012 and enjoyed his finest campaign. He set career highs across the board as he went 14-11 with a 3.85 ERA in 33 starts. Along with pitching two complete games, he struck out 141 batters in 217 1/3 innings while walking just 55. The left-hander still has a few decent years left in him at age 30 and will be looking to throw more than 200 innings for the third straight season in 2013. Vargas was traded for Kendrys Morales to the Angels in the offseason, which should only improve in Fantasy value. He will see plenty of run support in Anaheim and while the move to Angel Stadium is a wash when comparing 2012 numbers, it might actually be good for him in 2013 as Seattle is moving in the fences at Safeco Field. Having Peter Bourjos and Mike Trout patrolling the outfield behind him should lead to a decrease in balls that drop in play. A few more wins should be expected too, especially since he will get to face his former team a couple of times in 2013. Owners should plan on targeting Vargas in the middle rounds of most Fantasy formats on Draft Day.

Year	GS	INN	W-L	ERA	CG	Κ	WHIP	Roto Rank
2013 (proj)	33	210	12-13	4.029	2	133	1.271	343
2012	33	217	14-11	3.851	2	141	1.178	178
2011	32	201	10-13	4.254	4	131	1.313	336

#### Justin Verlander, DET

SP

SP

Justin Verlander did not win his second consecutive American League Cy Young award last season, but it wasn't for lack of trying. He struck out batters at a slightly higher rate, gave up homers at a lower rate and tossed two more complete games than he did in 2011. Even though Verlander saw increases in his ERA (from 2.40 to 2.64) and WHIP (0.92 to 1.06), his skill set showed no signs of erosion. He is likely to be the first pitcher to come off the board in many leagues, and there are plenty of good reasons for it, starting with four straight years of 220-plus innings, 200-plus strikeouts and no more than 71 walks. Because there are a few other candidates in the first-pitcher-to-be-drafted discussion, such as Clayton Kershaw, David Price and Felix Hernandez, you don't need to use a first-round pick on Verlander, though if you did, it wouldn't be the worst use of a high-value pick.

Year	GS	INN	W-L	ERA	CG	Κ	WHIP	Roto Rank
2013 (proj)	33	240	19-7	2.700	5	237	1.079	5
2012	33	238	17-8	2.643	6	239	1.057	12
2011	34	251	24-5	2.402	4	250	0.920	4

#### Carlos Villanueva, CHC

**RP/SP** 

After making 13 starts in 2011, Carols Villanueva was needed in the rotation again for the Blue Jays in 2012 and enjoyed a productive campaign. He made a career-high 16 starts and went 5-7 with a 4.50 ERA in those outings. He also struck out 86 in 92 innings pitched as a starter and posted a personal-best 122 strikeouts in 125 1/3 innings overall. With the Blue Jays addressing their rotation needs via trade during the offseason, Villanueva signed a two-year deal with the Cubs and will compete for a starting role. Chicago only has a couple of openings in the rotation locked up so the right-hander is expected to compete with the likes of Scott Feldman and Scott Baker for the final two spots. Keep an eye on how he does as the 29-year-old could put up some decent numbers pitching in the National League again (he played with the Brewers previously). If he breaks camp as a starter, Villanueva would be worth a look in NL-only formats and some deeper mixed leagues on Draft Day.

Year	GS	INN	W-L	ERA	CG	Κ	WHIP	Roto Rank
2013 (proj)	10	95	5-4	4.168	0	86	1.274	557
2012	16	125	7-7	4.165	0	122	1.269	357
2011	13	107	6-4	4.037	0	68	1.262	472

#### Ryan Vogelsong, SF

SP

Ryan Vogelsong's journey from baseball oblivion to a spot on the National League All-Star roster was a great story in 2011, but after more than a decade of Fantasy irrelevance, could Vogelsong provide an encore? It turns out he could and he did. Though Vogelsong's ERA rose from 2.71 to 3.37, he did plenty to keep the trust of Fantasy owners last season, as he improved in wins, strikeouts and WHIP. As in his first season with the Giants, Vogelsong got an assist from AT&T Park. At home, he compiled a 2.86 ERA while putting up a far less impressive 3.87 mark on the road. Vogelsong was far better at preventing hits on balls in play and stranding baserunners at AT&T Park, but then again, there's no particular reason why Vogelsong -- or any pitcher -- would do those things better at one venue than at another. Looking at Vogelsong's overall body of work from the last two years, he has decent command, limits the long ball and has stranded a lot of runners. While he would be a safer bet if he were a bona fide strikeout pitcher, Vogelsong has shown that he can be trusted with a pick in the middle rounds of standard mixed league drafts.

Year	GS	INN	W-L	ERA	CG	Κ	WHIP	Roto Rank
2013 (proj)	32	195	13-10	3.600	0	152	1.282	224
2012	31	190	14-9	3.369	0	158	1.228	152
2011	28	180	13-7	2.705	1	139	1.252	132

# Edinson Volquez, SD

SP

If you assumed Edinson Volquez, as an extreme groundball pitcher with a high strikeout rate, would be immune to the PETCO Park effect in his first season with the Padres last year, you were quickly proven wrong. Volquez had a 2.95 ERA at his expansive home compared to a 5.60 mark everywhere else. A disproportionate home run rate was the main culprit. Home runs are especially bad for Volquez because he allows so many baserunners, having led the majors with 105 free passes last year, so when he's unable to avoid them, his ERA skyrockets. Guess he needs that big ballpark after all, huh? Unfortunately, that big ballpark is getting just a bit smaller with the Padres' decision to move in the fences this offseason. If Volquez's combined home run rate rises back up to 1.0 per nine innings, he could be in some trouble. The safe bet in Fantasy is to target him as a strikeout specialist in the late rounds and hope he exceeds your expectations in other areas. Considering he hasn't produced an ERA below 4.00 since 2008, safe to say you don't have to worry about missing out an ace if you pass him up.

Year	GS	INN	W-L	ERA	CG	Κ	WHIP	Roto Rank
2013 (proj)	32	180	10-12	4.300	0	168	1.489	436
2012	32	183	11-11	4.139	1	174	1.451	301
2011	20	109	5-7	5.715	0	104	1.574	784

Adam Wainwright, STL

SP

Adam Wainwright showed in 2012 why most pitchers wait longer than a year to come back from Tommy John surgery. He pushed it after the minimum 12 months, and his numbers suffered as a result. The Fantasy owners who drafted him expected him to return to ace form, but after 16 starts, he had a 4.75 ERA



and 1.34 WHIP. Granted, the ones who stuck with him were rewarded with a 3.18 ERA and 1.16 WHIP over his final 16 starts, but by then, so many had turned their attention to Fantasy Football that Wainwright still hasn't entirely restored his reputation. Perhaps you can use that to your advantage on Draft Day. First of all, put to rest any of your concerns about his first-half struggles. His location was off as a result of the early return from surgery and it led to twice as many home runs and a bunch more hits than he gave up in the second half. His second half showed that he's back, and "back" for him means Cy Young pitcher and in some leagues with less astute owners that simply look at where he ranked in 2012, he might even fall further than that.

Year	GS	INN	W-L	ERA	CG	Κ	WHIP	Roto Rank
2013 (proj)	33	215	18-9	2.930	4	191	1.186	48
2012	32	199	14-13	3.941	3	184	1.248	158
2011	0	0	0-0	0	0	0	0	1136

# Jered Weaver, LAA

After three straight seasons of declining ERAs, Jered Weaver finally appeared to level off in 2012. Fortunately, the level he settled on nearly won him the AL Cy Young award. He finished in the top five in Cy Young voting for the third straight year, making him as much of an ace as you'll find in Fantasy. Granted, he won't deliver a particularly high striking rate -- those 9.5 per nine innings he had in 2010 are looking increasingly fluky after he delivered 6.8 per nine in 2012 -- but a lack of stuff clearly isn't the problem. He led the AL in fewest hits per nine innings, finishing at 7.0 for the second straight year. Because Weaver is so economical with his pitches, he's a perennial threat for 220 innings. The only reason he fell short in 2012 is because he missed almost all of June with an achy back. Some Fantasy purists might be tempted to bypass him for a Stephen Strasburg or Gio Gonzalez in the early rounds, looking for some extra strikeouts, but if by some miracle Weaver drops out of the top 10 starting pitchers in your league, take him and don't look back.

Year	GS	INN	W-L	ERA	CG	Κ	WHIP	Roto Rank
2013 (proj)	33	215	17-7	2.972	3	172	1.084	47
2012	30	189	20-5	2.814	3	142	1.018	40
2011	33	236	18-8	2.406	4	198	1.010	19

# Jake Westbrook, STL

By now, you should know what Jake Westbrook is capable of doing for your Fantasy team. The 35-year-old has been around since 2000 and has delivered more or less the same mediocre numbers since 2003. The Cardinals like him because he's an assured 180-210 innings every year (he fell a little short in 2012 because of a late-season oblique injury), but in terms of actual production, he just doesn't bring much to the table. At his best, he'll keep his ERA below 4.00 and his WHIP below 1.40, but with few strikeouts and a whole heaping helping of hits. Though he may be worth using as a matchups type at some point in 2013, Westbrook is simply too boring to draft in standard mixed leagues. And who knows? With youngsters like Shelby Miller, Joe Kelly and Trevor Rosenthal waiting in the wings, the Cardinals may ultimately decide he's too boring to keep in the starting rotation.

Year	GS	INN	W-L	ERA	CG	Κ	WHIP	Roto Rank
2013 (proj)	32	185	12-13	3.989	1	107	1.384	429
2012	28	175	13-11	3.968	1	106	1.391	331
2011	33	183	12-9	4.664	0	104	1.533	527

SP

#### Jerome Williams, LAA

Jerome Williams, who was out of the majors for about four years before getting the call with the Angels late in 2011, did his best to make other teams regret passing up on him early last season, going 6-2 with a 3.68 ERA in his first 10 appearances, including nine starts. But the magic quickly wore off, and Williams eventually found himself in a mop-up role in the Angels bullpen, eliminated from starting consideration with the acquisition of Zack Greinke. Of course, Greinke is gone now, as are Dan Haren and Ervin Santana. But with Tommy Hanson, Jason Vargas and Joe Blanton now in the fold, Williams is once again the odd man out. Given his precipitous fall last year, even if a rotation spot opens for Williams later this season, you probably wouldn't want to gamble on him outside of deeper AL-only leagues.

Year	GS	INN	W-L	ERA	CG	Κ	WHIP	Roto Rank
2013 (proj)	12	110	5-6	3.927	0	73	1.327	611
2012	15	138	6-8	4.576	1	98	1.264	460
2011	6	44	4-0	3.682	0	28	1.364	666

# C.J. Wilson, LAA

SP

RP/SP

As of now, C.J. Wilson is perceived as a free agent disappointment who failed to live up to the \$77.5 million contract the Angels gave him last offseason. But perception is a funny thing. Rewind to the All-Star break, when Wilson was 9-5 with a 2.43 ERA, and the Angels looked like they'd be having the last laugh. They hadn't reached for an overachiever -- they had rescued a victim of a hitter's haven in Texas. The proof was in the pudding ... until, of course, it wasn't. Come the second half, Wilson couldn't find the strike zone. He couldn't get out of the seventh inning. He couldn't miss a bat. He basically did everything an All-Star pitcher needs to do in a period of 2 1/2 months to convince the masses he's a waste of space. And the most discouraging part was nobody could come up with a legitimate explanation for it -- until Wilson revealed he had been pitching with bone spurs in his elbow for the last couple months. To some, that might seem like a convenient excuse, but an injury would explain how he got so out of whack. And that injury is easily corrected through surgery. The skeptics will allow Wilson to drop outside the top 30 starting pitchers on Draft Day, but the believers will consider him a value at that point. He was a borderline ace entering 2012, after all.

Year	GS	INN	W-L	ERA	CG	Κ	WHIP	Roto Rank
2013 (proj)	34	210	16-8	3.643	2	184	1.300	140
2012	34	202	13-10	3.825	0	173	1.344	209
2011	34	223	16-7	2.942	3	206	1.187	53

# Travis Wood, CHC

Travis Wood was traded from the Reds to the Cubs last offseason and began the season at Triple-A. He joined the rotation in the big leagues in May, however, and would remain there for the rest of the season. The left-hander went 6-13 with a 4.27 ERA in his 26 starts and struck out a career-high 119 in 156 innings pitched. The Cubs love what the 26-year-old brings to the table and Wood should be a part of the opening day rotation in 2013. Owners should be aware that Wood posted a 4.52 ERA in 14 starts at Wrigley Field in 2012, but he pitched fairly well against the NL Central and still has some decent upside in Fantasy. Wood might be worth a look in some deeper mixed leagues on Draft Day but plan on leaving him more so for NL-only formats.

Year	GS	INN	W-L	ERA	CG	Κ	WHIP	Roto Rank
2013 (proj)	31	180	9-12	4.400	0	140	1.261	404
2012	26	156	6-13	4.269	0	119	1.199	364
2011	18	106	6-6	4.840	0	76	1.491	665

# Vance Worley, MIN

Be-spectacled wunderkind Vance Worley arrived on the scene in 2011 as an unheralded also-ran in a stacked Phillies rotation. He finished the year third in Rookie of the Year voting. In 2012, Worley rode the momentum to a 1.97 ERA by the end of April, then succumbed to elbow problems. While he avoided Tommy John surgery, Worley did pitch the majority of 2012 with bone spurs. The team shut him down at the end of August and Worley underwent surgery to remove a loose body and the bone spur in September. Worley, traded to the Twins for Ben Revere in December, refused to blame the bone chips for his poor performance, which included at 5.33 ERA in the second half, but it seems



obvious that -- even if the condition didn't bother him -- it still affected his location. Worley is expected to be ready for the start of the season and, assuming the elbow issues are behind him, should be good for numbers closer to his 2011 line (3.01 ERA, 1.23 WHIP) than his 2012 one (4.20 ERA, 1.51 WHIP). Adjust him a little for the move to the AL as well as his likely bump up in the rotation -- meaning he will oppose a better pitcher on the other team, which could knock a win or two off his total -- but Worley makes for a nice late-round flyer in most formats.

Year	GS	INN	W-L	ERA	CG	Κ	WHIP	Roto Rank
2013 (proj)	30	180	12-10	3.550	1	158	1.250	209
2012	23	133	6-9	4.196	0	107	1.511	568
2011	21	132	11-3	3.008	1	119	1.230	204

# Jordan Zimmermann, WAS

SP

SP

At first glance, Jordan Zimmermann had an outstanding 2012 with the Nationals, finishing with a 12-8 record, 2.94 ERA, 1.17 WHIP and a 75 percent quality start rate. However, Zimmermann's season could have been so much more if not for a late-season slide. Only four of his last nine outings were quality starts and Zimmermann didn't pitch as many as seven innings in any of them. His ERA over that stretch was 4.65, as he was frequently hammered, as reflected by high flyball and line drive rates. Zimmermann's curveball had lost some of its effectiveness, as PitchFX data reveals it did not have as much horizontal movement over his final nine starts. If mechanical issues are to blame, and if Zimmermann can address them, he could be among the top 30 starting pitchers in Fantasy. However, there is a risk that he could perform more like a late-rounder whom you might not want to start every week.

Year	GS	INN	W-L	ERA	CG	Κ	WHIP	Roto Rank
2013 (proj)	32	190	13-9	3.458	0	158	1.137	124
2012	32	196	12-8	2.944	0	153	1.170	134
2011	26	161	8-11	3.180	1	124	1.147	209

#### **Barry Zito**, SF

It would be an exaggeration to say Barry Zito had a strong season, but it was certainly miles ahead of his injury-plagued, ineffective 2011 campaign. His 4.15 ERA and 1.39 WHIP probably didn't wow Fantasy owners, but he did win 15 games with some solid run support. At age 34, Zito is well past the point of generating expectations of growth, but in 2012 he did post his lowest walk rate in eight years. If Zito can merely maintain this level of control he will at least put himself in a position to pick up wins and post an ERA that is in the neighborhood of the league average. That may not sound like a ringing endorsement, but it does make Zito good enough to draft in NL-only leagues and to stream in deeper mixed leagues.

Year	GS	INN	W-L	ERA	CG	Κ	WHIP	Roto Rank
2013 (proj)	32	185	12-12	4.378	0	119	1.438	469
2012	32	184	15-8	4.150	1	114	1.389	304
2011	9	54	3-4	5.870	0	32	1.397	916

# •

SP

**Play FREE Fantasy Baseball** 

# Relief Pitcher

# Alfredo Aceves, BOS

Alfredo Aceves had a spectacularly confusing 2012, which included an early season implosion, a suspension for warring with Bobby Valentine and then there were the 25 saves. With Andrew Bailey back in the mix for 2013, Aceves is out as the closer, but could find his way back into the rotation. New manager John Farrell has praised Aceves' versatility in winter interviews, but was still vague as to what his role would be. For now, consider Aceves only in AL-only formats as a reliever who could make spot starts and possibly join the rotation if one of the starters falters or is injured.

Year	INN	W-L	ERA	Κ	WHIP	S	SOP	Roto Rank
2013 (proj)	80	5-3	3.487	66	1.238	2	0	526
2012	84	2-10	5.357	75	1.321	25	33	404
2011	114	10-2	2.605	80	1.105	2	5	213

#### Mike Adams, PHI

RP

RP

RP

RP

RP

Mike Adams has been among the more reliable middle relievers in baseball for the past five seasons, compiling a 1.98 ERA and 0.99 WHIP while striking out a batter per inning over that span. His 2012 campaign with the Rangers produced one of his less-spectacular lines in recent memory (3.27 ERA, 1.40 WHIP), but it was hurt by a 4.15 ERA in nine September appearances, brought on by a neck sprain and thoracic outlet syndrome. Adams had surgery for the TOS, and should be ready for 2013, where he will pitch in middle relief for the Phillies. Consider Adams a deep NL-only option, able to help in ERA and WHIP while providing some strikeouts, as well.

Year	INN	W-L	ERA	Κ	WHIP	S	SOP	Roto Rank
2013 (proj)	64	5-3	2.098	64	1.042	1	0	437
2012	52	5-3	3.268	45	1.395	1	2	566
2011	74	5-4	1.466	74	0.787	2	5	247

#### Jeremy Affeldt, SF

In 2012, Jeremy Affeldt turned in yet another solid campaign out of the Giants' bullpen, and the team rewarded him with a three-year, \$18 million deal. Affeldt is valuable to the Giants, as he can fill several roles, pitching in middle relief, in a setup role, facing a tough lefty or two, or even closing in a pinch. Unfortunately, that versatility doesn't necessarily translate into Fantasy value. Affeldt is just good enough at getting strikeouts, avoiding homers and picking up holds that he is relevant in leagues that use middle relievers and setup men. However, he is not quite good enough to be considered a top target in those formats.

Year	INN	W-L	ERA	Κ	WHIP	S	SOP	Roto Rank
2013 (proj)	58	3-2	3.086	52	1.320	3	0	632
2012	63	1-2	2.700	57	1.263	3	4	548
2011	62	3-2	2.627	54	1.151	3	6	447

# Jose Arredondo, CIN

Jose Arredondo finished 2012 with six wins, a 2.95 ERA and 62 strikeouts in 61 innings. But he posted a WHIP of 1.38, which is pretty high for a reliever with a sub-3.00 ERA. Though, it was an improvement over his 1.40 WHIP the previous season. NL-only owners looking for a low ERA/WHIP-high-K pitcher might bet tempted to roster Arredondo, but there are better options out there, especially considering he won't help in WHIP.

Year	INN	W-L	ERA	Κ	WHIP	S	SOP	Roto Rank
2013 (proj)	57	5-3	3.158	55	1.368	0	0	612
2012	61	6-2	2.951	62	1.377	1	2	458
2011	53	4-4	3.226	48	1.396	0	1	577

# John Axford, MIL

John Axford has been a successful closer in spite of poor control, but in 2012, he showed that there are limits to how much wildness one can get away with. Walking 39 batters over 69 1/3 innings, Axford's WHIP ballooned to 1.44. He still managed to notch 35 saves, but he cost himself several more, as he blew nine save opportunities and missed others due to being yanked out of the closer's role temporarily. Just as damaging as the walks -- and far less expected -- were the 10 home runs that Axford yielded, as compared to the five he allowed over the previous two seasons combined. If the Brewers had another viable closer in



their bullpen, Axford might not have had the chance to reclaim his job, but he did, and the Brewers could be equally patient with him, if need be, in 2013. As recently as 2011, Axford had a relatively modest walk rate, so the potential is there for him to rebound and be a top closer again. He will come more cheaply after such a difficult season, so owners can wait until the middle-to-late rounds to draft him in standard mixed leagues.

Year	INN	W-L	ERA	Κ	WHIP	S	SOP	Roto Rank
2013 (proj)	72	2-4	3.000	93	1.292	38	0	143
2012	69	5-8	4.673	93	1.442	35	44	234
2011	74	2-2	1.955	86	1.140	46	48	110

#### Andrew Bailey, BOS

RP

Andrew Bailey is just another player on the long list of 2012 Red Sox players who can be given a pass for last season. Dealing with an injured hand most of the year, Bailey made just 19 appearances, posting a 7.04 ERA and 1.89 WHIP, while saving six games. And just as he was looking like a candidate to get cheap saves for 2013, the Red Sox went and traded for Joel Hanrahan, who is expected to serve as closer for Boston. Still, Bailey offers a low ERA and WHIP, a decent amount of strikeouts and could work his way into the saves mix if anything happens to Hanrahan (who did deal with some minor injury issues in 2012). Bailey has no mixed league value just yet, but he should be grabbed late in AL-only drafts as Hanrahan insurance.

Year	INN	W-L	ERA	Κ	WHIP	S	SOP	Roto Rank
2013 (proj)	49	2-3	3.490	47	1.122	6	0	601
2012	15	1-1	7.043	14	1.891	6	9	906
2011	42	0-4	3.240	41	1.104	24	26	393

# **Grant Balfour**, OAK

RP

Grant Balfour started out the 2012 season as the Athletics' closer, but by early May, poor command had gotten the better of him, and he was relegated to a setup role. Balfour thrived in that capacity, and meanwhile, Brian Fuentes and Ryan Cook failed in their chances to seize the closer's job. By August, Balfour was back to work in the ninth inning, and he converted all 17 of his save opportunities from that point forward. The nine-year veteran succeeded by rediscovering the strike zone, though he benefited from some good fortune as well, as he did not yield a home run over his final 23 appearances in spite of a high flyball rate. Balfour heads into 2013 poised to be the A's closer again, and with only sporadic control issues over the last three seasons, owners can trust him to pitch well enough to keep the job. Not only should Balfour help with saves, but he's been consistent in recent years in posting good ERAs, WHIPs and strikeout rates. Though he had surgery to repair a torn meniscus in his right knee in February, Balfour could be ready on or close to opening day. He is worth taking with a late-round pick in standard mixed leagues.

Year	INN	W-L	ERA	Κ	WHIP	S	SOP	Roto Rank
2013 (proj)	70	3-3	3.214	64	1.143	34	0	178
2012	75	3-2	2.531	72	0.924	24	26	205
2011	62	5-2	2.468	59	1.032	2	7	379

#### Anthony Bass, SD

Last year, in his first full major-league season, Anthony Bass had an uneven performance that didn't exactly clarify his role going forward. The Padres liked his performance as a reliever in 2011 enough to give him a look as a starter early in 2012, and his first eight starts, he looked a mainstay, posting a 2.94 ERA and 1.20 WHIP with more than a strikeout per inning. But then, he endured a rocky six-start stretch that inflated his ERA by nearly two runs and culminated with a trip to the DL for shoulder inflammation. When he returned in late September, it was as a reliever, and though he produced a 2.79 ERA in seven appearances, his strikeout rate during that stretch suggests his stuff wasn't quite up to snuff. So how much did the injury influence his performance? Is it completely behind him now? Will the Padres give him another shot as a starter, or is he confined to the bullpen indefinitely? It's all a guessing game right now. Because he throws relatively hard, his potential as a starter is intriguing, but he's looking like a long shot for a rotation spot this spring. Bass probably isn't your best choice in NL-only leagues.

Year	INN	W-L	ERA	Κ	WHIP	S	SOP	Roto Rank
2013 (proj)	175	10-11	4.114	136	1.354	0	0	413
2012	97	2-8	4.732	80	1.320	1	1	659
2011	48	2-0	1.676	24	1.283	0	0	619

#### Antonio Bastardo, PHI

RP

RP

RP

Antonio Bastardo will guarantee a Fantasy owner one category: strikeouts. And lots of them. Over the last three seasons, Bastardo struck out 12.4 batters per nine innings. The problem with Bastardo, though, is his consistency. In those last three seasons, he's sported ERAs of 4.34, 2.64, and 4.33. The encouraging sign is that his WHIP in the most recent 4.30-plus season (1.27) was markedly lower than his WHIP in the first (1.50). He's not quite at Aroldis Chapman-type levels, but Bastardo is the poor man's version of the Reds fireballer. He's worth a \$1 bid in NL-only leagues as a nice strikeout source who could find his way into some saves if anything happens to Jonathan Papelbon.

Year	INN	W-L	ERA	Κ	WHIP	S	SOP	Roto Rank
2013 (proj)	43	3-2	3.558	59	1.139	3	0	580
2012	52	2-5	4.327	81	1.269	1	5	569
2011	58	6-1	2.638	70	0.931	8	9	278

#### Ronald Belisario, LAD

From his immigration issues to his cocaine abuse to whatever caused him to get kicked off his Venezuelan Winter League team this offseason, Ronald Belisario is known more for his off-the-field problems than anything else. But he's such a good pitcher that the Dodgers have been willing to overlook those problems. The 2012 season was his best one yet. Even with him missing the first 25 games because of a positive drug test, he still managed to pitch 71 innings, striking out nearly a batter per with a 2.54 ERA and 1.07 WHIP. Between Brandon League and Kenley Jansen, the Dodgers have saves pretty well taken care of, but if pure middle relievers matter in your format, don't let Belisario's off-the-field issues scare you away.

Year	INN	W-L	ERA	Κ	WHIP	S	SOP	Roto Rank
2013 (proj)	42	4-1	3.643	36	1.167	1	0	679
2012	71	8-1	2.535	69	1.070	1	5	310
2011	0	0-0	0	0	0	0	0	1136

#### Matt Belisle, COL

In four seasons with the Rockies, Matt Belisle has forged a 3.53 ERA and a 1.24 WHIP -- not exactly the kinds of numbers you'd look for in a Fantasy reliever. However, over the last three years in particular, there are two numbers that should give owners pause to consider the 32-year-old in deeper leagues. Since 2010, he has thrown 244 innings and recorded 61 holds. Belisle's biggest problem has been allowing hits on balls in play -- particularly on flyballs -- and that's a common problem for pitchers who have to work in Coors Field. There's a chance he could reverse that trend, so he is worth a shot in very deep NL-only leagues, but the risk of that not happening means he is really just a low-end option, even in those formats.

<b>RP/SP</b>	Year	INN	W-L	ERA	Κ	WHIP	S	SOP	Roto Rank
n uneven	2013 (proj)	81	7-6	3.320	73	1.230	1	0	455
dres liked	2012	80	3-8	3.712	69	1.363	3	10	550
a starter	2011	72	10-4	3.250	58	1.264	0	7	374

#### Heath Bell, ARI

Heath Bell came to the Marlins in 2012 amid fanfare, having signed a threeyear, \$27 million deal, but a poor start put a quick end to the hype. By late May, Bell had blown four of 11 save chances and owned a miserable 8.47 ERA and 2.24 WHIP. Eventually, he ceded the closer's role to Steve Cishek, but lost in his demotion was the stark improvement he made over the final two-thirds of the season. He hit the strike zone much more frequently, helping both his strikeout and walk rates. In fact, over his last 52 appearances, Bell struck out 49 batters in 46 2/3 innings while walking only 15. His 3.86 ERA over that period wasn't exactly closer-like, but it wasn't killing his owners in that category the way it was earlier in the year. Bell was a victim of the Marlins' offseason purge, and now he is part of the Diamondbacks' bullpen. He won't be a closer, but he should have plenty of chances to get holds, and he could once again be a solid source of strikeouts. Bell will probably be much more helpful to owners in leagues that use setup men and middle relievers than many might think.

Year	INN	W-L	ERA	Κ	WHIP	S	SOP	Roto Rank
2013 (proj)	68	3-4	3.706	65	1.382	3	0	657
2012	64	4-5	5.089	59	1.555	19	27	468
2011	63	3-4	2.442	51	1.149	43	48	156

#### Joaquin Benoit, DET

For years, Joaquin Benoit seemed to have the tools to be a good Fantasy reliever, but his performance rarely matched the potential. That changed in 2010, when he became a premier setup man with the Rays, posting a 1.34 ERA and 0.68 WHIP to go along with 75 strikeouts in 60 1/3 innings. After a solid 2011 season, Benoit took a step backward in 2012. Though he was very good at avoiding contact, 14 of the 59 base hits Benoit allowed were home runs, and they contributed to a lackluster 3.68 ERA. Still, Benoit collected 30 holds, and as the Tigers' primary setup man he should excel in that category again in 2013. Look for Benoit to rebound this season and be one of the most productive setup relievers in Fantasy.

Year	INN	W-L	ERA	Κ	WHIP	S	SOP	Roto Rank
2013 (proj)	64	3-3	2.672	74	0.969	2	0	450
2012	71	5-3	3.676	84	1.141	2	6	388
2011	61	4-3	2.951	63	1.049	2	7	417

#### **Rafael Betancourt**, COL

Rafael Betancourt has been putting up closer-like numbers in relief for several years, so it's easy to forget that 2012 was the first time he was actually entrusted with the closer's role for an extended period. For the most part, Betancourt took to the new job with few problems. He did blow seven of his 38 save opportunities, but he managed to put up a 2.81 ERA, 1.13 WHIP and 57 strikeouts in 57 2/3 innings. Though Betancourt is a flyball pitcher, home runs did not pose a major threat, as he allowed six of them, three of which came at Coors Field. The biggest problem with relying on Betancourt as your Fantasy closer is that he is heading into the final year of his contract. The Rockies could have an incentive to deal him midseason, and if he went to a team that used him in a setup role, you would have to replace his saves. Even with that risk, Betancourt is worth taking in the late rounds of standard mixed league drafts.

Year	INN	W-L	ERA	Κ	WHIP	S	SOP	Roto Rank
2013 (proj)	64	2-4	2.953	65	1.031	33	0	165
2012	58	1-4	2.809	57	1.127	31	38	264
2011	62	2-0	2.888	73	0.866	8	12	340



RP

RP

#### Travis Blackley, HOU

When the Giants called up Travis Blackley to make a handful of relief appearances last May, it had the look of a feel-good story, as Blackley had not pitched in the majors since 2007. However, that was just the beginning of Blackley's improbable journey. The A's claimed Blackley off waivers after the Giants dumped him in mid-May, and he earned a place in Oakland's rotation. He finished the year with a 6-4 record and a 4.04 ERA after making 15 starts and 13 relief appearances, but in 2013, it will be back to Square One for Blackley. He will come to the Athletics' camp without a secure job, and if he does make the roster, it will likely be as a reliever. Still, Blackley could be needed as a replacement starter at some point during the year, so he's worth keeping on your radar in AL-only leagues.

Year	INN	W-L	ERA	Κ	WHIP	S	SOP	Roto Rank
2013 (proj)	110	5-8	4.500	76	1.345	0	0	691
2012	108	6-4	4.096	71	1.207	0	0	456

# Mitchell Boggs, STL

RP

After struggling to find his role in 2011, Mitchell Boggs settled in as the setup man for Jason Motte in 2012 and achieved career-best numbers in the process. Between his 2.21 ERA and 1.05 WHIP, he emerged as one of the better middle relievers in Fantasy, and given how he's learned to control his high-90s fastball, he doesn't look like he's going to fall off that perch anytime soon. Even if his strikeout rate leaves a bit to be desired, Boggs is worth drafting in NL-only Rotisserie leagues as insurance for Motte or help in ERA and WHIP.

Year	INN	W-L	ERA	Κ	WHIP	S	SOP	Roto Rank
2013 (proj)	67	3-2	3.090	53	1.224	1	0	613
2012	73	4-1	2.209	58	1.050	0	3	389
2011	61	2-3	3.560	48	1.368	4	8	598

#### Craig Breslow, BOS

RP

RP

RP

Craig Breslow is one of those middle relievers who doesn't have Fantasy value, but won't hurt a team, either. He will have some value in holds leagues that feature daily transactions, and he has the ability to strike out a batter per inning. But his ERA is just a wee bit too high to make him a slam-dunk, Mike Adamstype value in deep AL-only leagues. He should remain undrafted in most formats.

Year	INN	W-L	ERA	Κ	WHIP	S	SOP	Roto Rank
2013 (proj)	66	2-2	3.152	59	1.249	2	0	634
2012	63	3-0	2.700	61	1.168	0	1	475
2011	59	0-2	3.792	44	1.517	0	3	902

# **Rex Brothers**, COL

Rex Brothers' mid-to-upper 90s fastball induces plenty of swings-and-misses, so in time, he could be the Rockies' closer. For the time being, though, that honor belongs to Rafael Betancourt, so Fantasy owners should look to Brothers to fill a setup or middle relief role. In that capacity, he can still provide strikeouts, holds, and possibly a low ERA, but his tendency to allow too many walks will put his WHIP at risk. Though Brothers' high K-rate makes him a tempting choice on draft day, he is a solid option -- but not an elite one -- for owners in leagues that use setup men and middle relievers.

Year	INN	W-L	ERA	Κ	WHIP	S	SOP	Roto Rank
2013 (proj)	54	4-2	3.500	71	1.407	0	0	628
2012	68	8-2	3.857	83	1.478	0	5	442
2011	41	1-2	2.877	59	1.303	1	3	589

# Jonathan Broxton, CIN

Jonathan Broxton will likely close for the Reds in 2013 and while he isn't the most exciting of closers, he is a solid, reliable option who can be a Fantasy asset. Broxton is likely off plenty of radars because he only managed 27 saves in a truncated season as a closer in 2012, as he was traded to Cincinnati and a middle relief role at the deadline. He doesn't overwhelm in any category (ERA, WHIP, strikeouts), but he does enough to have value and not damage your team. A mid-tier option, Broxton can be snagged in the later rounds of most drafts.



Year	INN	W-L	ERA	Κ	WHIP	S	SOP	Roto Rank
2013 (proj)	60	2-4	3.300	51	1.283	4	0	276
2012	58	4-5	2.483	45	1.259	27	33	275
2011	13	1-2	5.684	10	1.895	7	8	815

# **Dylan Bundy, BAL**

The 2011 draft began with Gerrit Cole, Danny Hultzen and Trevor Bauer. And then came Dylan Bundy, the lone high schooler of the group, who appeared to have the longest path to the majors. So wouldn't you know he'd be the one of the four to finish the year on a major-league roster? Granted, it was in sort of a gimmicky role. The Orioles used him a couple times in short relief even though his future is clearly as a starter. Still, now that they've popped the lid off that can, they'll have an easier time bringing him up whenever he proves he's ready in 2013. Really, all he'll need to do is exactly what he did last year. Beginning with his eight-start stint at Class A Delmarva, where he allowed just five hits in 30 innings, he was the talk of the minor leagues, dominating all the way up to Double-A, when he encountered some command problems. He's still working on refining his arsenal and building up his endurance, but his stuff is good enough that he's a candidate to learn on the job. He'll get a look in spring training and likely be up for good by midseason. Given his ace upside and relief pitcher eligibility, Bundy is worth drafting even in shallower Head-to-Head leagues.

Year	INN	W-L	ERA	κ	WHIP	S	SOP	Roto Rank
2013 (proj)	55	4-3	3.927	44	1.327	0	0	737
2012	2	0-0	0.000	0	1.200	0	0	1052

# Shawn Camp, CHC

Shawn Camp had such a successful first campaign in Chicago that the Cubs gave him another one-year deal in the offseason and he is expected to serve as the setup man again in 2013. He posted a 3.59 ERA while appearing in a career-high 80 games and struck out 54 in 77 2/3 innings pitched. The righthander went 2 for 6 in save chances while recording 18 holds. Owners know Carlos Marmol is not the most reliable closer in the majors, so there is a good chance Camp will see a handful of save opportunities again this season. Given his role, however, leave the 37-year-old for the deepest of NL-only formats that use middle men on Draft Day.

Year	INN	W-L	ERA	Κ	WHIP	S	SOP	Roto Rank
2013 (proj)	72	4-4	3.625	44	1.333	2	0	688
2012	78	3-6	3.592	54	1.288	2	6	575
2011	66	6-3	4.206	32	1.523	1	4	681

# Matt Capps, CLE

Even though Matt Capps struggled sharing closer duties with Joe Nathan in 2011, the Twins brought him back to close full-time in 2012, and he did a fine job of it for half a season. Unfortunately, he lasted only half a season, succumbing to irritation in his right rotator cuff around the All-Star break. In his absence, lefty Glen Perkins quickly rendered him an afterthought, providing the strikeout-perinning potential Capps had always lacked. Back on the market and without a clear suitor, Capps isn't a particularly enticing option for Fantasy owners. His experience as a closer could make him an emergency fill-in somewhere later this season, but he's unlikely to be earning saves in April. Even in leagues that value middle relievers, he's probably not worth the trouble on Draft Day.

Year	INN	W-L	ERA	Κ	WHIP	S	SOP	Roto Rank
2013 (proj)	60	3-4	3.600	35	1.200	4	0	668
2012	29	1-4	3.682	18	1.091	14	15	551
2011	66	4-7	4.249	34	1.203	15	24	436

RP

RP

# Andrew Cashner, SD

#### RP/SP Andrew Cashner is the main player the Padres got back for Anthony Rizzo, whose performance in the second half last year speaks for itself. So how did San Diego make out in the deal? Hard to say yet because we've hardly seen Cashner in uniform. Though the Cubs used him in relief, the Padres tried to stretch him out as a starter midway through last season. It looked like a natural fit when he allowed two runs on two hits with one walk and nine strikeouts over 6 1/3 innings in his return from the minor leagues June 28 at Houston, but he didn't get a chance to build off that performance, straining a muscle in his back next time out. He did return for three appearances in September, but by then, he didn't have enough time to make an impression one way or another. With a fastball that hits triple digits, Cashner could be a revelation in Fantasy if he's able to keep his walks down as a starter, but whether the Padres will give him another chance and whether he'll hold up in the role remain to be seen. Because he's already dealing with a thumb injury that will sideline him for the first three weeks of this season, Cashner is a sleeper better left for NL-only leagues.

Year	INN	W-L	ERA	Κ	WHIP	S	SOP	Roto Rank
2013 (proj)	155	10-9	3.658	140	1.316	0	0	349
2012	46	3-4	4.273	52	1.317	0	4	645
2011	11	0-0	1.688	8	0.656	0	0	829

# Brett Cecil, TOR

Brett Cecil appeared to have a rotation spot locked up last spring training but was optioned to Double-A New Hampshire before opening day and spent some time down on the farm. He made nine starts at Double-A before being recalled in mid-June. The left-hander went 2-4 with a 5.72 ERA in nine outings for Toronto and was sent back to the minors in early August. Cecil was recalled in September to pitch out of the bullpen and finished the year with a 5.72 ERA in 21 appearances (nine starts). With all of the moves the Blue Jays made in the offseason, it looks as though the 26-year-old will once again be on the outside looking in for a spot in the rotation. Owners should keep in mind that an injury could make him a starter again or the team could choose to trade him at some point. With Cecil expected to pitch out of the bullpen to begin 2013, plan on leaving him for deeper AL-only formats on Draft Day.

Year	INN	W-L	ERA	Κ	WHIP	S	SOP	Roto Rank
2013 (proj)	65	4-3	4.015	56	1.277	0	0	680
2012	61	2-4	5.723	51	1.516	0	0	1003
2011	124	4-11	4.731	87	1.326	0	0	596

# Aroldis Chapman, CIN

RP

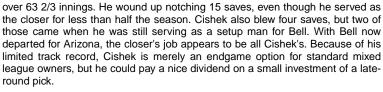
**RP/SP** 

Aroldis Chapman being moved to the rotation could be a boon to his owners in Fantasy. He had 122 strikeouts over 71 1/3 innings in 2012 -- in a relief role. He posted a 1.51 ERA and 0.81 WHIP. And he claims to like starting better. His innings will likely be limited as he builds up arm strength, but he could possibly lead baseball in strikeouts with just 170 innings, maybe less. And for players in leagues where you can slot starting pitchers into relief pitcher spots, Chapman's value is through the roof, as he'll score points with wins, strikeouts, ERA, WHIP -- everything. And he'll blow away even the best closers with the amount of innings he'll throw. Chapman should be given serious consideration as a pick in the first five rounds of drafts in points leagues, as he could be a boon to a team with his starting status. Roto league owners can probably wait until the middle rounds to pick him up.

Year	INN	W-L	ERA	Κ	WHIP	S	SOP	Roto Rank
2013 (proj)	68	5-3	2.250	100	1.073	41	0	156
2012	72	5-5	1.507	122	0.809	38	43	59
2011	50	4-1	3.600	71	1.300	1	3	488

# Steve Cishek, MIA

The Marlins' 2012 season was nothing short of a disaster, but Steve Cishek qualified as a genuine bright spot. While the Marlins secured All-Star Heath Bell to be their closer with a three-year, \$24 million deal, it was Cishek who ultimately was entrusted with the ninth inning. Manager Ozzie Guillen finally pulled the plug on Bell after several implosions, and the younger, cheaper Cishek proved to be reliable. Though he was wild at times, Cishek made up for it by striking out more than a batter per inning and allowing only three home runs



Year	INN	W-L	ERA	Κ	WHIP	S	SOP	Roto Rank
2013 (proj)	68	4-3	2.912	72	1.191	32	0	164
2012	64	5-2	2.686	68	1.304	15	19	318
2011	55	2-1	2.634	55	1.171	3	3	486

# Tyler Clippard, WAS

With Drew Storen out for the first three-and-a-half months of the 2012 season due to elbow surgery, Tyler Clippard finally got a chance to be the Nationals' closer. After two successful seasons as the team's setup man, Clippard fared well in the ninth inning role. In fact, he managed to remain as the Nationals' closer, even after Storen returned from the disabled list in July. However, Clippard imploded in September, raising his ERA from 2.73 to 3.72, and Storen took his job back for the final days of the season and the playoffs. Back in his familiar setup role for 2013, Clippard loses value since he won't provide saves, but he still has relevance in deep leagues due to his contributions in strikeouts and holds.

Year	INN	W-L	ERA	Κ	WHIP	S	SOP	Roto Rank
2013 (proj)	84	4-4	2.786	100	1.060	2	0	399
2012	73	2-6	3.716	84	1.156	32	37	231
2011	88	3-0	1.834	104	0.838	0	7	238

# Phil Coke, DET

Phil Coke had his moment in the limelight, as he pitched superbly in the Tigers' 2012 postseason run, supplanting Jose Valverde in the closer's role. While many may remember Coke for his playoff exploits, his regular season was far less memorable. While his 8.5 strikeouts per nine innings represented his highest rate for a full season, hitters still managed to bat .314 against Coke. He may have been a little unlucky as batters hit .405 against him on balls in play -a rate that almost certainly won't be repeated -- but over his career, Coke has been far worse than the league average in this regard. Despite a nondescript 2012 campaign, Coke could be in the mix for saves this season, but at best, he would be worth pursuing in deeper mixed leagues. If he's not closing, then Coke is merely an option for owners in need of holds.

Year	INN	W-L	ERA	Κ	WHIP	S	SOP	Roto Rank
2013 (proj)	55	2-2	3.600	49	1.309	4	0	698
2012	54	2-3	4.000	51	1.648	1	3	820
2011	109	3-9	4.472	69	1.454	1	2	734

# Tim Collins, KC

After an uneven rookie season in which he struggled with his control, Tim Collins became a legitimate force out of the bullpen last year, recording 93 strikeouts in 69 2/3 innings. His walk rate still kept his WHIP relatively high at 1.28, but the strikeout rate was more than enough to make up for it. Unfortunately, in a loaded bullpen, Collins is only fourth or fifth in line for saves, which severely limits his mixed-league appeal. But among pure middle relievers, he's one of the best.

Year	INN	W-L	ERA	Κ	WHIP	S	SOP	Roto Rank
2013 (proj)	68	4-4	3.424	76	1.390	0	0	604
2012	70	5-4	3.359	93	1.278	0	4	418
2011	67	4-4	3.627	60	1.492	0	1	605



RP

RP

RP

#### Josh Collmenter, ARI

With the amount of disdain some Fantasy owners use when speaking of Josh Collmenter, one might expect to open up his player page and see disturbing images of him pushing old ladies down stairs. But this is not the case. Collmenter has two straight seasons of sub-4.00 ERA and a career WHIP of 1.14. In 28 appearances in 2012, Collmenter struck out 80 batters in 90 1/3 innings. So why the hatred? Maybe it was his first half, when he put up a 5.75 ERA in 12 appearances, including four starts. Perhaps it was Arizona's insistence on trotting out Collmenter instead of promoting Trevor Bauer. Collmenter, though, doesn't really deserve the scorn. He's a good pitcher with good numbers throughout his career, both in the minors and majors. Collmenter doesn't deserve the Fantasy hatred he's received, but he won't have much value in 2013, either. This, however, is based more on his role, with Arizona having an embarrassment of pitching riches. Collmenter will likely enter 2013 in long relief, which limits his value to NL-only leagues.

Year	INN	W-L	ERA	Κ	WHIP	S	SOP	Roto Rank
2013 (proj)	122	8-6	3.531	90	1.136	0	0	392
2012	90	5-3	3.686	80	1.262	0	0	452
2011	154	10-10	3.382	100	1.069	0	0	203

#### Ryan Cook, OAK

When the Athletics finally tired of Brian Fuentes' struggles as the team's closer, they turned to Ryan Cook, even though he was a relatively untested rookie. And why not? Cook did not allow a single run over his first 23 innings of the season. He initially responded well to the new role, but in a stretch of eight appearances between July 19 and Aug. 8, Cook blew four of seven save opportunities while posting a 10.13 ERA. He eventually lost the closer's job to Grant Balfour and is expected to begin the 2013 season in a setup role. Even with spending time in the closer's role, Cook picked up 21 holds last season, so he ought to be a huge help in that category in 2013. He can also provide strikeouts, so he should be among the top 15 setup and middle relievers targeted in deep leagues.

Year	INN	W-L	ERA	Κ	WHIP	S	SOP	Roto Rank
2013 (proj)	41	3-2	2.656	44	1.082	7	0	538
2012	73	6-2	2.086	80	0.941	14	21	202
2011	8	0-1	7.043	7	2.478	0	0	1398

#### Francisco Cordero, HOU

Francisco Cordero endured the worst campaign of his career last season and could be done as a reliable source of saves in Fantasy. After signing a one-year deal with the Blue Jays before the 2012 season, he could not hold on to the closer's role and posted a 5.77 ERA in 41 appearances. The right-hander was then traded to the Astros in mid-July and made just six appearances with Houston due to a toe injury. Cordero ended up converting 2 of 8 save chances for the season and posted a career-high 7.55 ERA in 47 appearances. He was released by the Astros in September and has not garnered a ton of interest on the free-agent market. Cordero averaged nearly 39 saves with a 2.97 ERA from 2007-11, but at age 37 his run in Fantasy could be coming to an end. Since the three-time All-Star is not expected to land a closing job, plan on ignoring him in the majority of Fantasy formats on Draft Day.

Year	INN	W-L	ERA	Κ	WHIP	S	SOP	Roto Rank
2013 (proj)	61	5-5	4.154	44	1.385	3	0	684
2012	39	3-8	7.551	31	2.009	2	8	1422
2011	70	5-3	2.454	42	1.019	37	43	150

# <u>Jesse Crain</u>, CHW

Since 2009, Jesse Crain has seen steady improvement in his ERA, dropping it from 4.70 (in 2009) to 2.44 (in 2012) while raising his k/9 ratio in the process -- it topped out at 11.3 in 2012, as Crain struck out 60 batters in 48 innings. Crain missed some time with a strained shoulder last year, but seems fine for 2013 and looks like the probable backup to Addison Reed for saves. Even if Reed keeps the role all year, Crain still has value in deeper AL-only leagues as a nice source of low ratios and high strikeouts.

)	Year	INN	W-L	ERA	Κ	WHIP	S	SOP	Roto Rank
۱	2013 (proj)	60	4-2	2.685	64	1.177	1	0	521
J	2012	48	2-3	2.438	60	1.083	0	4	503
	2011	65	8-3	2.617	70	1.240	1	7	354

# Aaron Crow, KC

For better or worse, Aaron Crow appears to be confined to the bullpen for the foreseeable future. Though the Royals toyed with the idea of moving him to the starting rotation last spring, they haven't revisited the idea since. As a reliever, he's been more than adequate, even earning an All-Star nod in 2011, but of course, his potential for Fantasy owners is limited in that capacity. With Greg Holland entrenched as the closer and Kelvin Herrera the likely fallback option, Crow won't be in line for saves this year, so unless his low ERA and WHIP would make a big difference to your Fantasy team, you can ignore him on Draft Day.

Year	INN	W-L	ERA	Κ	WHIP	S	SOP	Roto Rank
2013 (proj)	42	2-2	3.189	43	1.276	1	0	743
2012	65	3-1	3.479	65	1.175	2	8	488
2011	62	4-4	2.758	65	1.387	0	7	497

#### Wade Davis, KC

When Wade Davis first arrived in the majors to make six starts for the Rays late in 2009, he tantalized owners by striking out nearly a batter per inning. As a member of the Tampa Bay rotation for the following two seasons, Davis never came close to that level of dominance, getting only 228 Ks over 352 innings. With successive ERAs above 4.00, Davis was quickly surpassed by Jeremy Hellickson and Matt Moore as the attention-grabbing pitching phenoms. It took a move to the bullpen in 2012 to restore Davis' luster, as he gained 2 mph on his fastball and struck out 87 batters in 70 1/3 innings. On the heels of that success, Davis was traded this offseason -- along with James Shields -- to the Royals, who will try him once again as a starter. Davis will have a hard time matching his velocity and K-rate from his bullpen stint now that he is back in a rotation, but as he is just reaching his peak years, Davis could turn in a better season with the Royals than he ever did as a starter for the Rays. Particularly in points leagues where he can be used in a reliever slot, Davis is worth a late-round flyer in mixed leagues.

Year	INN	W-L	ERA	Κ	WHIP	S	SOP	Roto Rank
2013 (proj)	190	11-11	4.121	150	1.368	0	0	385
2012	70	3-0	2.431	87	1.095	0	1	380
2011	184	11-10	4.451	105	1.375	0	0	422

#### Steve Delabar, TOR

Steve Delabar won a spot in the bullpen out of spring last season but posted a 5.18 ERA in 25 appearances before being sent to the minors in late May. He would be recalled in mid-June and was shipped to the Blue Jays at the trade deadline. The right-hander would pitch better north of the border and finished the year with a 3.82 ERA in 61 appearances. Delabar showed some appeal in Fantasy with his 92 strikeouts in 66 innings pitched but since he did not see many save chances, his value was minimal. The 29-year-old is expected to serve as a middle reliever for Toronto again in 2013 so plan on leaving Delabar for the deepest of AL-only formats on Draft Day.

Year	INN	W-L	ERA	Κ	WHIP	S	SOP	Roto Rank
2013 (proj)	37	2-2	3.682	50	1.118	0	0	711
2012	66	4-3	3.818	92	1.091	0	2	416
2011	7	1-1	2.571	7	1.286	0	0	875



RP

RP

**RP/SP** 

RP

RP

RP

**RP/SP** 

#### **Octavio Dotel, DET**

The much-traveled Octavio Dotel is settling in for a second season in Detroit. After playing for five different teams over the previous two seasons, Dotel spent all of 2012 in the Tigers' bullpen and he is about to embark on the second half of his two-year deal. Though it's not reflected in his 3.57 ERA, Dotel did a lot of things extremely well in 2012. For the 12th time in his 14-year career, Dotel struck out more than a batter per inning, but he also achieved the best walk and ground ball rates of his career. The 39-year-old is a long shot at best to be the Tigers' closer, but he is a good reliever to target in leagues that use setup and middle men, given his track record of success, particularly in providing strikeouts and holds.

Year	INN	W-L	ERA	Κ	WHIP	S	SOP	Roto Rank
2013 (proj)	59	4-4	3.682	66	1.125	9	0	460
2012	58	5-3	3.569	62	1.069	1	4	435
2011	54	5-4	3.500	62	0.982	3	3	405

#### Scott Downs, LAA

RP

**RP/SP** 

RP

Scott Downs doesn't have the stuff to close doesn't really have the pedigree either, but that's what the 37-year-old found himself doing last May, after intended closer Jordan Walden laid an egg. It didn't last long. Hard-throwing right-hander Ernesto Frieri -- who at least had the stuff to close -- eventually claimed the job, with Downs closing only occasionally against tougher lefthanders. In fact, even though he pitched for the final six weeks of the season, Downs didn't get a single save after missing three weeks in August with a strained shoulder. Now that the Angels have signed Ryan Madson -- who has both the stuff and pedigree to close -- Downs is that much further removed from the role. Chances are something would have to happen to both Madson and Frieri for the left-hander to get even a sniff. He may help some in ERA and WHIP, but even that's no guarantee. Draft Downs only if you're desperate for saves in an AL-only league.

Year	INN	W-L	ERA	Κ	WHIP	S	SOP	Roto Rank
2013 (proj)	54	4-3	2.348	38	1.081	3	0	533
2012	46	1-1	3.153	32	1.314	9	12	597
2011	54	6-3	1.342	35	1.006	1	4	389

#### Brian Duensing, MIN

Over the last two seasons, Brian Duensing has a 5.66 ERA in 39 appearances as a starter and a 3.61 ERA in 48 appearances as a reliever. Pretty cut-anddried, right? Yet for some reason, the Twins keep trying to force him back into the starting rotation. Of course, they're not exactly dripping with alternatives, and even with the additions of Vance Worley, Kevin Correia and Mike Pelfrey this offseason, that remains true today. Duensing will be in the mix for a rotation spot this spring, but winning it wouldn't be the greatest thing for his Fantasy value. Granted, his limited strikeout potential makes him not so valuable as a reliever either, but as a starter, he would likely do you more harm than good in Al-only leagues.

Year	INN	W-L	ERA	Κ	WHIP	S	SOP	Roto Rank
2013 (proj)	120	5-9	4.275	77	1.383	0	0	697
2012	109	4-12	5.119	69	1.404	0	1	787
2011	162	9-14	5.233	115	1.516	0	0	626

# Kyle Farnsworth, TB

After saving 25 games for the Rays in 2011, it was anticipated that Kyle Farnsworth would get to spend another year as the Rays' closer. An elbow strain developed during spring training put an end to that plan, and Fernando Rodney was so effective as Farnsworth's replacement that he kept the job, even after Farnsworth was activated from the disabled list in late June. When Farnsworth returned, he was far less effective than he had been the year before, as he walked more than a batter every other inning. Those free passes helped to jack Farnsworth's ERA up to 4.00 and his WHIP up to 1.33 -- numbers that are out of line with those from the previous two seasons. The good news is that Farnsworth continued to get swinging strikes and grounders, so an important part of his skill set remained intact. Farnsworth is a free agent, and there is a slim chance he could find a team that wants him to close. Most likely he will be back in a setup role, which would make him a decent option in deeper leagues that use non-closers for some reliever slots.



Year	INN	W-L	ERA	Κ	WHIP	S	SOP	Roto Rank
2013 (proj)	50	3-3	3.080	46	1.127	8	0	529
2012	27	1-6	4.000	25	1.333	0	0	842
2011	58	5-1	2.185	51	0.988	25	31	201

#### Josh Fields, HOU

Josh Fields has yet to pitch one major league inning, yet he could enter the mix for saves in a wide-open Houston bullpen. The Rule 5 pick, plucked from the Red Sox system, sported a 2.01 ERA and 0.96 WHIP over 58 1/3 innings last season, between two levels of minor league ball. He strikes out well over a batter per inning and, at 27, has to make the Houston roster, or be given back to the Red Sox. as of now, Jose Veras looks like the lead horse for saves in Houston's bullpen, but if an AL-only owner is looking for a cheap, darkhorse saves candidate, Fields makes for a nice choice, one who can get strikeouts and keep low ratios in daily leagues even if he isn't in the saves mix from the start.

Year	INN	W-L	ERA	Κ	WHIP	S	SOP	Roto Rank
2013 (proj)	45	2-4	3.400	48	1.200	5	0	640

# Frank Francisco, NYM

Frank Francisco signed with the Mets to be their closer last season, and while he converted 23 of 26 save chances, his campaign was anything but effective. He posted a career-worst 5.53 ERA in 48 outings and was limited for much of the season due to a myriad of injuries. While he was still able to record more than a strikeout per inning, the right-hander needed elbow surgery in the offseason and was shut down early this spring with inflammation in the elbow. The Mets still think they'll have him for opening day, but with his health and effectiveness both in question, he's pretty much a last resort as far as closers go. And if you draft him, you'll probably want to handcuff Bobby Parnell to him.

Year	INN	W-L	ERA	κ	WHIP	S	SOP	Roto Rank
2013 (proj)	50	1-3	3.420	54	1.320	19	0	492
2012	42	1-3	5.528	47	1.606	23	26	521
2011	51	1-4	3.553	53	1.322	17	21	440

# Ernesto Frieri, LAA

By acquiring Ernesto Frieri from the Padres for a couple of marginal players last May, the Angles allowed the young flamethrower to fulfill what seemed like his destiny. His stuff was practically unhittable. His strikeout rate was off the charts. He had the look of a closer. And the Angels had need for a closer with Jordan Walden struggling right out of the gate. Yeah, Frieri's walk rate got him in trouble sometimes, but his hit rate was so low and his strikeout rate so high that he could work around it, blowing only three saves in 26 opportunities once he finally wrestled the job away from Scott Downs. So now that he has that first year of closing out of the way, you can expect even greater things in Year 2, right? What's that? The Angels signed Ryan Madson to be their closer even though he didn't pitch at all last year and is still recovering from Tommy John surgery? Oh, for crying out loud. Frieri might pick a few saves in April and will be an important safety valve for Madson all year, but as a setup man, he won't factor outside of deeper Rotisserie leagues, where his rate stats will keep him relevant.

Year	INN	W-L	ERA	Κ	WHIP	S	SOP	Roto Rank
2013 (proj)	68	3-3	2.779	94	1.088	4	0	428
2012	66	5-2	2.318	98	0.985	23	26	172
2011	63	1-2	2.714	76	1.349	0	0	545

RP

RP

#### Kyuji Fujikawa, CHC

After racking up 220 career saves in Japan, Kyuji Fujikawa signed with the Cubs in the offseason and is expected to help bolster a bullpen that struggled in 2012. The right-hander compiled a 1.36 ERA in over 300 appearances for the Hanshin Tigers over the last six seasons and struck out well over a batter per inning. Fujikawa is expected to be the setup man for closer Carols Marmol to begin the 2013 campaign, but as owners know, Marmol, who was nearly traded in the offseason, has barely been able to hold onto the closer's role over the last two seasons. The 32-year-old should be able to put up a decent ERA with respectable strikeouts in his first year in the majors and his value in Fantasy would receive a serious shot in the arm if he ends up seeing save chances in Chicago. For now, however, plan on leaving Fujikawa for the deepest of NL-only formats on Draft Day.

Year	INN	W-L	ERA	Κ	WHIP	S	SOP	Roto Rank
2013 (proj)	64	3-3	2.953	63	1.250	6	0	524

#### Freddy Garcia, BAL

**RP/SP** 

RP

RP

RP

Freddy Garcia's 5.20 ERA in 2012 looked pretty ugly -- especially in light of his 3.62 EA in 2011 -- but he did manage a decent 1.37 WHIP, which should have resulted in an ERA of about a run less. but Garcia was tormented by home runs in 2012, giving up 18 in 107 1/3 innings, and produced a weirdly uneven season. Garcia actually excelled as a reliever last season, with a 2.42 ERA and 0.94 WHIP in 22 1/3 innings. But he was terrible as a starter, with a 5.93 ERA and 1.48 WHIP in 17 games. He will likely find a job somewhere in baseball; as a starter, he's probably best slotted as a reserve pitcher. As a reliever, Garcia has no value, even though he was far more effective in that role in 2012.

Year	INN	W-L	ERA	Κ	WHIP	S	SOP	Roto Rank
2013 (proj)	137	10-7	4.402	91	1.365	0	0	499
2012	107	7-6	5.199	89	1.370	0	0	570
2011	147	12-8	3.620	96	1.343	0	0	308

#### Luke Gregerson, SD

Luke Gregerson is one of those relievers who would be great as a closer if he ever got the chance. We saw that scenario played out late last year, when Huston Street was sidelined by a strained calf for about six weeks. Much to the delight of the many Fantasy owners scrounging for saves late in the year, Gregerson converted 8 of 9 save opportunities with a 1.15 WHIP and nearly a strikeout per inning in 17 appearances from Aug. 13 to Sept. 20. Unfortunately, the Padres and Street had just agreed to a two-year deal one month earlier, so naturally, when Street was able to return in late September, he was immediately reinserted into the closer role. With his low ERA and WHIP and high strikeout rate, Gregerson has value in deeper Rotisserie leagues even as a middle reliever, and given Street's propensity for injury, he's a must-have handcuff in NL-only formats. But in standard leagues, you have no reason to bother with him on Draft Day.

Year	INN	W-L	ERA	Κ	WHIP	S	SOP	Roto Rank
2013 (proj)	69	3-3	2.752	65	1.063	4	0	470
2012	72	2-0	2.386	72	1.088	9	13	343
2011	56	3-3	2.748	34	1.365	0	4	628

# Jason Grilli, PIT

Jason Grilli enjoyed the finest campaign of his career last season as he became a reliable setup man for the Pirates. He posted a 2.91 ERA over 64 appearances and finished tied for fourth in the majors with 32 holds. He also went 2 for 5 in save chances behind closer Joel Hanrahan. With Hanrahan being traded to Boston in the offseason, the 36-year-old steps into the closer's role for Pittsburgh and has some intriguing appeal in Fantasy on Draft Day. While Grilli has just five career saves, he has shown over the last two seasons that he might have what it takes to pitch in the late innings and could be a reliable option in Fantasy in 2013. Owners should keep in mind the Pirates brought back Mark Melancon in the Hanrahan deal for insurance just in case Grilli falters, but plan on targeting the right-hander in the later rounds of deeper mixed leagues on Draft Day.

)	Year	INN	W-L	ERA	κ	WHIP	S	SOP	Roto Rank
;	2013 (proj)	65	2-4	3.185	83	1.185	33	0	179
	2012	59	1-6	2.915	90	1.142	2	5	448
1	2011	33	2-1	2.480	37	1.194	1	1	597

# Javy Guerra, LAD

Even though he recorded 21 saves as a rookie in 2011, most Fantasy owners expected Javy Guerra to cede the closer role to Kenley Jansen at some pint in 2012. He looked like he'd have the last laugh with seven saves in the team's first 14 games, but a couple of blown saves later, the inevitable came to pass. The untold story here is that, as a middle reliever, Guerra was as effective as ever, compiling a 1.38 ERA in his final 31 appearances. Unfortunately, because he had his shoulder cleaned out in the offseason, he'll have to reclaim a spot in the Dodgers bullpen. Though he won't see save opportunities anytime soon with Jansen, Brandon League and Ronald Belisario ahead of him in the pecking order, he has shown he can still contribute in leagues that make use of middle relievers. Keep an eye on him in those formats this spring.

Year	INN	W-L	ERA	Κ	WHIP	S	SOP	Roto Rank
2013 (proj)	31	1-2	2.348	25	1.337	10	0	681
2012	45	2-3	2.600	37	1.489	8	13	584
2011	47	2-2	2.314	38	1.179	21	23	360

#### Joel Hanrahan, BOS

Joel Hanrahan posted a 1.83 ERA with a career-high 40 saves in 2011 for the Pirates and while he was not as dominant in 2012, the right-hander still served as a solid source of saves in Fantasy. He finished fifth in the National League with 36 saves and blew six chances while posting a 2.72 ERA over 63 appearances. His strikeouts went up -- 67 in 59 2/3 innings pitched -- but he also walked 36 batters, which was his most since 2008. The 31-year-old has turned his career around over the last two seasons and was traded to the Red Sox in the offseason. Manager John Farrell has anointed Hanrahan the new closer in Boston and Andrew Bailey will serve as the setup man, at least to start the season. Hanrahan should be able to record 30-plus saves for the third straight campaign and while his ERA could increase a bit with the move to a tougher division, target him in the middle rounds of most formats on Draft Day.

Year	INN	W-L	ERA	Κ	WHIP	S	SOP	Roto Rank
2013 (proj)	65	3-3	3.185	71	1.231	35	0	177
2012	60	5-2	2.715	67	1.274	36	40	187
2011	69	1-4	1.835	61	1.048	40	44	152

#### Jim Henderson, MIL

The Brewers had trouble finding a reliable closer last season, as John Axford and Francisco Rodriguez blew 16 saves between them. For a brief time in August, they turned to rookie Jim Henderson, who had all of a week-and-a-half of major league experience. Given their options, Henderson was not a bad choice. Though he was no prospect at age 29, Henderson had closing experience in the minors, and he had compiled high strikeout rates in recent seasons. Ultimately, Henderson relinquished the closer's role back to Axford in short order, but he performed well pitching out of the seventh and eighth innings down the stretch. Henderson should do more of the same in 2013, and he is worth drafting in leagues that reward holds.

Year	INN	W-L	ERA	Κ	WHIP	S	SOP	Roto Rank
2013 (proj)	31	1-3	3.522	45	1.272	3	0	759
2012	31	1-3	3.522	45	1.272	3	7	648



RP

RP

#### David Hernandez, ARI

David Hernandez improved on his numbers for the fourth consecutive year, finally dipping his ERA below 3.00 and raising his strikeout rate to a near-elite level. Hernandez finished 2012 with a 2.50 ERA and 1.02 WHIP, while striking out 98 batters in 68 1/3 innings. He also notched four saves. As good as Hernandez is, he probably has a shot at no more than a handful of saves this year, as J.J. Putz returns as the closer and Arizona traded for Heath Bell in the offseason. Hernandez still has value in NL-only leagues, though, as he can help keep ERA and WHIP down while striking out a lot of batters (more Ks in 2012 than Bartolo Colon, John Axford and Jonathan Papelbon). He can be taken in reserve rounds of NL-only drafts.

Year	INN	W-L	ERA	Κ	WHIP	S	SOP	Roto Rank
2013 (proj)	72	5-5	3.484	82	1.203	6	0	440
2012	68	2-3	2.502	98	1.024	4	10	335
2011	69	5-3	3.375	77	1.139	11	14	319

Kelvin Herrera, KC	
--------------------	--

If you're one of the many targeting Greg Holland as a breakthrough closer this year, Kelvin Herrera should give you pause. Forced out of the starting rotation because of injuries in 2010, the 23-year-old has become a natural in the bullpen, posting a 2.35 ERA, 1.19 WHIP and 8.2 strikeouts per nine innings in 76 appearances as a rookie last year. With a fastball that hits triple digits and impressive command of the strike zone, he has the makings of a closer. He just doesn't have the role yet. Of course, Holland is no slouch himself, having converted 16 of 18 saves with a 1.98 ERA and a higher strikeout rate than Herrera over the final two months of last year, so maybe the talk of Herrera replacing him is premature. But if Holland gets injured or stumbles at some point, Herrera could take the job and never look back. He's a necessary insurance policy for Holland in AL-only leagues and perhaps a worthy target in deeper mixed leagues as well.

Year	INN	W-L	ERA	Κ	WHIP	S	SOP	Roto Rank
2013 (proj)	43	2-2	2.492	38	1.154	2	0	669
2012	84	4-3	2.348	77	1.186	3	4	356
2011	2	0-1	13.500	0	1.000	0	0	1325

# Greg Holland, KC

Though it didn't come when Joakim Soria succumbed to Tommy John surgery at the beginning of the season, Greg Holland did eventually get his chance to close in 2012, and he was about as effective in the role as you'd expect a pitcher averaging 12 strikeouts per nine innings to be. Thanks in part to that high strikeout rate, he converted 16 of 18 save opportunities over the final two months, all but ensuring he'll enter 2013 with ninth-inning duties. And given his ability, you have no reason to think he'll be forfeiting the role anytime soon. His ERA and WHIP last year may not seem all that special to you, but keep in mind they were inflated by an especially rocky April when he was battling a stress reaction in his left rib. After returning from a DL stint on May 12, he had a 2.08 ERA and 1.24 WHIP in 60 appearances. The Royals showed their confidence in Holland by letting Soria walk this offseason, which should reinforce your confidence in the 27-year-old right-hander. His lack of track record makes him barely a top-20 reliever on Draft Day, but given his strikeout rate, Holland could be a steal at that price.

Year	INN	W-L	ERA	Κ	WHIP	S	SOP	Roto Rank
2013 (proj)	65	3-4	3.046	85	1.185	34	0	150
2012	67	7-4	2.955	91	1.373	16	20	260
2011	60	5-1	1.800	74	0.933	4	6	294

# J.J. Hoover, CIN

J.J. Hoover had a really solid rookie campaign for the Reds in 2012, with a 2.05 ERA and 0.98 WHIP in 30 2/3 innings. Having bounced between starting and relieving in the minors, Hoover, 25, finally got the call for bullpen help. But he's shown equally impressive numbers as a starter in the minors, with a career 2.98 ERA and 1.16 WHIP, striking out well over a batter per inning. The rotation is full, but Hoover could be a decent NL-only play for a team looking to plug in a reliever to keep ERA and WHIP low, while still contributing in strikeouts. And if anything happens with Jonathan Broxton, Hoover could be a darkhorse candidate for saves.

# FANTASY BASEBALL COMMISSIONER

RP

RP

RP

**Play FREE Fantasy Baseball** 

r, Year INN W-L ERA K WHIP S SOP Roto Rar e 2013 (proi) 31 1-0 2 054 31 0 978 1 0 729									
e 2013 (proj) 31 1-0 2.054 31 0.978 1 0 729	Year	INN	W-L	ERA	Κ	WHIP	S	SOP	Roto Rank
	e 2013 (proj)	31	1-0	2.054	31	0.978	1	0	729
g 2012 31 1-0 2.054 31 0.978 1 2 622	2012	31	1-0	2.054	31	0.978	1	2	622

# Philip Humber, HOU

Philip Humber had a very erratic 2012. After throwing a perfect game in his second start of theseason, Humber went on an epic slide, finishing the year as a member of the bullpen, sporting a 6.44 ERA and 1.54 WHIP. He signed with Houston in the offseason, and his prospects don't look much better; yes, he has a rotation spot, but he needs to figure out what ailed him in 2012, which killed all momentum from a really solid 2011 (3.75 ERA, 1.18 WHIP). Humber is in deep AL-only territory, and owners taking a chance on him there still have to hope that Humber can return to 2011 levels. He shouldn't be drafted by teams that don't feel like crossing their fingers tightly every five days.

Year	INN	W-L	ERA	Κ	WHIP	S	SOP	Roto Rank
2013 (proj)	180	9-12	4.200	134	1.322	0	0	422
2012	102	5-5	6.441	85	1.539	0	0	1009
2011	163	9-9	3.755	116	1.178	0	0	265

#### **Tommy Hunter, BAL**

An at times effective, but mostly uninspiring starting pitcher for most of his time with the Rangers, Tommy Hunter was unable to find his footing in an everchanging Orioles rotation last year and had a miserable 5.95 ERA when he was optioned to Double-A Bowie in August. He returned as a reliever just a couple weeks later and was so impressive in the role that the Orioles might not even bother with him as a starter anymore. Not only did he post a 0.71 ERA in 10 appearances, but he hit 100 on the radar gun, gaining a good 6-7 miles per hour on his fastball (in terms of average velocity) with the change in role. Of course, no matter how hard he throws, he's not going to have much Fantasy value as a middle reliever, but if he gets off to a hot start in 2013, Hunter might deserve a pickup in AL-only Rotisserie leagues.

Year	INN	W-L	ERA	Κ	WHIP	S	SOP	Roto Rank
2013 (proj)	115	8-5	4.604	63	1.335	0	0	630
2012	134	7-8	5.454	77	1.407	0	1	722
2011	85	4-4	4.677	45	1.358	0	1	720

#### Hisashi Iwakuma, SEA

Hisashi lwakuma began his first season in the majors pitching out of the bullpen for the Mariners, but eventually received a chance to start and did well in the rotation. He posted a 4.75 ERA and recorded two saves in 14 relief appearances before earning his first start on July 2. The right-hander would go 8-4 with a 2.65 ERA in 16 starts down the stretch and posted a 78-to-28 strikeout-to-walk ratio in 95 innings pitched over that span. Iwakuma is expected to be a part of the rotation from the beginning in 2013 and poses some intriguing value in Fantasy based on his performance as a starter last season -- and the fact that he'll be eligible as both a starter and reliever. The Mariners should provide the 31-year-old with some better run support with the addition of Kendrys Morales in the offseason so plan on targeting Iwakuma in the late rounds of standard mixed leagues.

Year	INN	W-L	ERA	Κ	WHIP	S	SOP	Roto Rank
2013 (proj)	185	13-10	3.503	148	1.254	0	0	208
2012	125	9-5	3.160	101	1.277	2	2	291

**RP/SP** 

**RP/SP** 

#### Kenley Jansen, LAD

It finally happened in 2012. Kenley Jansen, with his near-unhittable stuff and offthe-charts strikeout rate, finally ascended to the closer role after the miscast Javy Guerra faltered in April. And the returns were about what everyone expected. He was terrific in the role. Maybe he had a few more blown saves than anyone would like because of a few too many home runs allowed, but nothing out of the ordinary for a young player just settling into the role. And once he settled into the role, Jansen's peripherals suggested he could be another Craig Kimbrel. Now, though, we may never know the full extent of his potential. An irregular heartbeat forced him out of ninth-inning duties last September and allowed newcomer Brandon League to record six saves with a 0.55 ERA in his absence. So naturally, the Dodgers signed League to a three-year, \$22.5 million deal in the offseason and declared him their closer going forward. Jansen should be healthy now -- he had surgery to correct the heart issue in October -but as a setup man, he'll only factor in Rotisserie leagues deep enough that his ERA and WHIP will make a difference. Of course, League is no stranger to failure, having lost the closer gig in Seattle earlier in 2012, so Jansen has some draft value as a prospective closer as well.

Year	INN	W-L	ERA	Κ	WHIP	S	SOP	Roto Rank
2013 (proj)	68	4-3	2.647	105	1.015	6	0	270
2012	65	5-3	2.354	99	0.846	25	32	147
2011	54	2-1	2.851	96	1.044	5	6	370

# Casey Janssen, TOR

Casey Janssen continued to be a reliable reliever for the Blue Jays last season and became a valuable option in Fantasy when he was moved to the ninthinning role in May. He recorded his first save on May 9 and would convert 22 of 24 save chances after that, while posting a 2.03 ERA over his final 52 appearances. The right-hander ended up striking out 67 in 63 2/3 innings pitched for the campaign and walked a career-low 11 batters. Janssen underwent shoulder surgery in November and is expected to be ready for spring training. His role could change in 2013, though. The Blue Jays plan on giving Sergio Santos a look as the closer again, so it's possible the 31-year-old Janssen could be headed back to a middle-relief role. Keep an eye on the situation during camp as Janssen's value in Fantasy depends on whether or not he will see save chances in Toronto. As the closer, Janssen would be worth targeting in most Fantasy leagues. If he loses the closer role, you should plan on leaving him for the deepest of AL-only formats.

Year	INN	W-L	ERA	Κ	WHIP	S	SOP	Roto Rank
2013 (proj)	64	3-4	3.094	63	1.094	31	0	197
2012	64	1-1	2.545	67	0.864	22	25	253
2011	56	6-0	2.264	53	1.096	2	4	390

#### Jim Johnson, BAL

The Orioles named Jim Johnson their closer for the 2012 season only after no one else stepped up and claimed the job in spring training. Fantasy owners instinctively picked up on their lack of enthusiasm over the decision and made Johnson more or less the last of the full-time closers selected on Draft Day. So naturally, he became the first player in four years to reach 50 saves in a season, finishing with 51. Much of the credit goes to the Orioles' improbable playoff run, which -- given their narrow run differential -- led to an inordinate number of close victories. But Johnson certainly pitched well, his ERA and WHIP both ranking 10th among pitchers with 20 or more saves. His strikeout rate was the lowest of that group, though, and it did get him in trouble at times, including an eightgame stretch in July in which he allowed 13 earned runs in 6 1/3 innings. Still, his ability to hold down the role is no longer in question. If the Orioles take a step back in 2013, Johnson's lack of strikeout potential will probably drop him out of the top 12 relievers in Fantasy, but he's a safe enough option to target in the middle rounds.

Year	INN	W-L	ERA	Κ	WHIP	S	SOP	Roto Rank
2013 (proj)	67	3-3	2.821	42	1.119	39	0	163
2012	69	2-1	2.490	41	1.019	51	54	145
2011	91	6-5	2.670	58	1.110	9	14	297

<u>Joe Kelly</u> , STL	RP/SP
Joe Kelly was a staple of the Cardinals rotation for most of 2012 and	l really didn't

do anything to lose his job in September. But between Jaime Garcia's return from the DL, Chris Carpenter's miraculous recovery and Lance Lynn's second chance in the starting rotation, Kelly quickly became an afterthought, banished to the bullpen for the final two weeks and beyond. And now, even with Kyle Lohse and Carpenter (again) out of the picture, he still faces an uphill battle for a rotation spot thanks to top prospects Shelby Miller and Trevor Rosenthal, who showed with their contributions late last season that they're just about majorleague ready. Of course, that's not such a bad thing for Fantasy owners. After all, Miller and Rosenthal are the ones with all the upside. Kelly, though a hardthrower, doesn't have strikeout-per-inning potential and, if his minor-league track record is any indication, is too hittable to maintain a WHIP under 1.30. He'd be adequate in Fantasy, but not the type of pitcher who'd make or break your draft. For now, you can leave him for NL-only leagues.

Year	INN	W-L	ERA	κ	WHIP	S	SOP	Roto Rank
2013 (proj)	110	8-7	3.764	83	1.373	0	0	500
2012	107	5-7	3.533	75	1.383	0	0	512

# Kyle Kendrick, PHI

RP

RP

RP

Kyle Kendrick didn't have the most impressive numbers of his career in 2012, but they came awfully close to the litany of career-bests he set in 2011, which may have been just as impressive. Perennially close to hitting a stride, Kendrick now has two solid seasons in a row, with a combined 3.61 ERA and 1.25 WHIP. He saw a slight improvement in his strikeout rate in 2012, but Kendrick will never put up gaudy enough numbers for that to be a real asset. He is slated to be the fourth starter for the Phillies in 2013, which should give him a better mindset, as opposed to the constant back-and-forth of starter/reliever status from the last two seasons. Kendrick is solid, but not spectacular. Consider him a late-round option in NL-only leagues.

Year	INN	W-L	ERA	Κ	WHIP	S	SOP	Roto Rank
2013 (proj)	175	10-11	4.063	113	1.331	0	0	431
2012	159	11-12	3.897	116	1.274	0	1	292
2011	115	8-6	3.218	59	1.221	0	0	384

# Craig Kimbrel, ATL

It wasn't as much the rookie record 46 saves that captured Craig Kimbrel NL Rookie of the Year honors in 2011 as it was his 2.10 ERA, 1.04 WHIP, 5.6 hits per nine innings and 14.6 strikeouts per nine innings -- numbers so out-of-thisworld that few thought he'd be capable of exceeding them. But that's exactly what he did in 2012, further removing himself from the rest of the closer crop with a 1.01 ERA, 0.65 WHIP, 16.7 strikeouts per nine innings and 3.9 hits per nine innings. The strikeout and hit rates are especially astounding. They're the lowest marks for any pitcher with at least 40 innings in the modern era. The only closer who compared with Kimbrel in terms of Fantasy value last year was Aroldis Chapman -- who himself had a 1.51 ERA, 0.81 WHIP, 15.3 strikeouts per nine innings and 4.4 hits per nine innings -- but with Chapman now moving to the starting rotation, Kimbrel clearly stands alone at the position entering 2013. Of course, because Chapman retains eligibility at relief pitcher, he might actually project as the No. 1 player at the position in standard Head-to-Head leagues. Kris Medlen, another converted reliever, has a claim to that title as well. But among those actually getting saves, you won't find better than Kimbrel on Draft Day. He's the one of his kind projected to go in the early rounds.

Year	INN	W-L	ERA	Κ	WHIP	S	SOP	Roto Rank
2013 (proj)	65	3-2	1.661	113	0.846	43	0	31
2012	63	3-1	1.005	116	0.654	42	45	55
2011	77	4-3	2.104	127	1.039	46	54	57



**RP/SP** 

#### Wade LeBlanc, MIA

In joining the Marlins a year ago, 2012 was the first season that Wade LeBlanc spent away from the Padres' organization, but the lefty fell into a familiar pattern with his new club. LeBlanc spent the previous four seasons splitting time between Triple-A and the majors, and the Marlins had him spend significant time at both levels again last season. After putting up respectable numbers (3.74 ERA, 1.13 WHIP) at Triple-A New Orleans during the season's first half, the Marlins brought LeBlanc up to stay for the second half. For the first time in his major league career, LeBlanc showed the sharp control that he possessed in the minors, and he registered a career-low 3.67 ERA. He was used mostly in relief last year, but in 2013, LeBlanc is expected to fill a spot in the Marlins' rotation. His flyball tendencies are a good fit for Marlins Park, and he is worth targeting in all NL-only leagues.

Year	INN	W-L	ERA	Κ	WHIP	S	SOP	Roto Rank
2013 (proj)	98	5-8	4.224	68	1.398	0	0	704
2012	69	2-5	3.670	43	1.311	0	0	688
2011	80	5-6	4.632	51	1.406	0	0	669

Sam LeCure, CIN

Projected as a long reliever/emergency starter for the Reds in 2013, Sam LeCure put together a nice 48-game performance for the Reds in 2012, with a 3.14 ERA and 1.20 WHIP in 57 1/3 innings. He also struck out about a batter per inning and gave up just three home runs. He may have some value in deep NL-only daily leagues for owners looking to fill spots with low-ERA/WHIP, high-K relievers.

Year	INN	W-L	ERA	Κ	WHIP	S	SOP	Roto Rank
2013 (proj)	55	2-3	3.273	53	1.218	0	0	695
2012	57	3-3	3.139	61	1.204	0	1	525
2011	78	2-1	3.708	73	1.004	0	0	452

# Brandon League, LAD

If back in July you predicted Brandon League would sign a three-year, \$22.5 million deal in the offseason, not even he would have believed you. He had lost his closer gig in Seattle, was allowing baserunners left and right and seemed to be just counting down the days until he hit the open market. But a deadline deal brought him to the Dodgers, and an irregular heartbeat for Kenley Jansen put him back in the closer role. The rest was all on him. For that one month when Jansen was on the mend, League recorded six saves with a 0.55 ERA in 15 appearances. And just like that, his value was restored -- beyond restored, even. Not only did the Dodgers dole out a small fortune for him, but they decided they liked him in the ninth inning better than the electric Jansen, who had surgery to correct his heart problem in the offseason. Because of that, League's Fantasy value certainly sees a boost heading into 2013, but you have to figure he'll have a short leash given that Jansen is the more talented of the two. If League does keep the role, he should pile up a healthy number of saves for an expected contender in Los Angeles, but since he'll have to look over his shoulder for Jansen, he's no better than a top-30 reliever on Draft Day.

Year	INN	W-L	ERA	Κ	WHIP	S	SOP	Roto Rank
2013 (proj)	68	3-4	3.044	50	1.294	29	0	245
2012	72	2-6	3.125	54	1.361	15	21	434
2011	61	1-5	2.788	45	1.076	37	42	224

#### Josh Lindblom, TEX

Josh Lindblom saw a spike in his ERA (3.55) and WHIP (1.35) in 2012, after debuting in 2011 with a 2.73 ERA and 1.05 WHIP as a Dodger. He still managed about a strikeout per inning and looks to be in line for plenty of holds as a member of the Rangers bullpen (Lindblom was part of the Michael Young deal) in 2013. AL-only owners who look for saves should take note, but all other Fantasy players can leave Lindblom on the waiver wire.

Year	INN	W-L	ERA	Κ	WHIP	S	SOP	Roto Rank
2013 (proj)	50	2-2	3.219	49	1.252	0	0	724
2012	71	3-5	3.549	70	1.352	1	4	560
2011	30	1-0	2.730	28	1.045	0	1	682

# RP/SP Matt Lindstrom, CHW

RP

Matt Lindstrom has put together a somewhat uneven career in his six years of MLB service. He has a 3.64 ERA, but it's been more of an average of extremes and not an indication of what he's done over the years. Lindstrom has season ERAs of 5.89 and 4.39 on the high side and then years of 3.14, 3.09, 3.00, and 2.68 (his 2012 ERA) on the low side. His WHIP is too high and his strikeouts are too low to make him much more than waiver wire fodder in most formats.

Year	INN	W-L	ERA	Κ	WHIP	S	SOP	Roto Rank
2013 (proj)	51	2-2	3.331	40	1.383	3	0	764
2012	47	1-0	2.681	40	1.255	0	1	660
2011	54	2-2	3.000	36	1.222	2	5	588

#### **Boone Logan**, NYY

RP

RP

RP

RP

Boone Logan managed a 3.74 ERA and 1.37 WHIP in 80 games last year. But the 6-foot-5 lefty brought a lot of value with this nice strikeout numbers -- 68 in 55 1/3 innings, good for a new career high. However, because he is often brought in to retire lefty batters, unless you play in a league with K/9 ratio or appearances as categories, Logan probably doesn't pitch enough innings to justify a spot on a Fantasy roster.

Year	INN	W-L	ERA	Κ	WHIP	S	SOP	Roto Rank
2013 (proj)	46	5-2	3.350	51	1.358	0	0	638
2012	55	7-2	3.741	68	1.373	1	4	451
2011	42	5-3	3.456	46	1.344	0	2	549

# Wilton Lopez, COL

Wilton Lopez finished out last season as the Astros' closer, and his 10 saves put a cap on a good season in which he compiled career lows in ERA (2.17) and WHIP (1.04). In December, Lopez was dealt to the Rockies, which puts a double whammy on his Fantasy value. Not only will Lopez pitch his home games at notoriously hitter-friendly Coors Field, but he moves back into a setup role, losing his opportunity to pile up saves. Lopez is a good ground ball pitcher, so perhaps he can still amass a useful ERA and WHIP. Despite the move, he should at least be a solid option in holds leagues.

Year	INN	W-L	ERA	Κ	WHIP	S	SOP	Roto Rank
2013 (proj)	69	2-4	3.130	53	1.116	2	0	591
2012	66	6-3	2.171	54	1.040	10	13	295
2011	71	2-6	2.789	56	1.268	0	6	542

#### Brandon Lyon, NYM

RP

Brandon Lyon made just 15 appearances for the Astros in 2011 due to a biceps injury and posted an 11.48 ERA while converting 4 of 8 save chances. He had a bounce-back campaign of sorts last season but could not regain the closer's role in Houston. Lyon posted a 3.25 ERA in 37 appearances while serving as the setup man for the Astros before being traded to the Blue Jays in mid-July. The right-hander pitched well in Toronto and ended the year with a 3.10 ERA over 67 appearances and converted 1 of 3 save chances. Lyon did not receive a ton of interest on the free-agent market and is unlikely to land a closing job in 2013. That being the case, plan on ignoring the 33-year-old in the majority of Fantasy formats on Draft Day.

Year	INN	W-L	ERA	Κ	WHIP	S	SOP	Roto Rank
2013 (proj)	60	4-4	3.750	45	1.333	6	0	618
2012	61	4-2	3.098	63	1.246	1	3	477
2011	13	3-3	11.475	6	2.400	4	8	1330



# Ryan Madson, LAA

Ryan Madson missed all of 2012 after undergoing Tommy John surgery in April. He is currently slated to serve as closer for the Angels in 2013, despite the lost season and having just one year of more than 10 saves (2011). Before his injury, Madson had two solid relief campaigns, with a 2.45 EA and 1.10 WHIP in 2010 and 2011, but there will be questions about what kind of pitcher he will be when he returns for spring training. The most recent example of a closer coming back from Tommy John is Joe Nathan, who had a disastrous 2011, with a 4.84 ERA in 48 games for the Twins -- including a 7.63 ERA though May -- before having a tremendous 2012. You'll want to tread carefully with Madson, especially since lingering elbow soreness early in spring training might cost him some time at the start of the season, allowing Ernesto Frieri to slip back into the picture. Between the surgery and just one season of closing history, Madson should be a late-round selection in Fantasy.

Year	INN	W-L	ERA	Κ	WHIP	S	SOP	Roto Rank
2013 (proj)	56	3-2	3.054	55	1.161	27	0	244
2012	0	0-0	0	0	0	0	0	1155
2011	61	4-2	2.374	62	1.154	32	34	186

# Carlos Marmol, CHC

RP

RP

RP

Carlos Marmol continued his descent of the Fantasy ranks last season as he struggled again in the closer's role for the Cubs. He converted 2 of 4 save chances with a 6.23 ERA over his first 12 appearances before being taken out of the role and missed time in the first half due to a hamstring injury. The right-hander was more effective after returning and regained his role in the ninth inning. He finished the year 20 for 23 in save chances and posted a 3.42 ERA in 61 appearances. While he struck out 72 in 55 1/3 innings pitched, it was the third straight campaign his strikeout numbers dropped. The Cubs tried trading the 30-year-old in the offseason to the Angels, but since the deal broke down, Marmol heads into 2013 as the closer again. It's beginning to look like Marmol's dominant 2010 campaign was more of an aberration and he has not shown much over the last two seasons to indicate he will be a dominant closer again. Owners should plan on targeting Marmol as a late-round option in most formats on Draft Day.

Year	INN	W-L	ERA	Κ	WHIP	S	SOP	Roto Rank
2013 (proj)	70	2-4	3.600	86	1.457	30	0	271
2012	55	3-3	3.416	72	1.536	20	23	370
2011	74	2-6	4.013	99	1.378	34	44	241

#### Sean Marshall, CIN

Sean Marshall began 2012 as Cincinnati's closer, racking up seven saves (and then two later in the season for a total of nine) before being replaced by Aroldis Chapman, who would go on to become one of the more dominating closers in the game. Marshall, though, is far more effective as a middle reliever, capable of helping a Fantasy team with a low ERA and WHIP, while striking out about a batter per inning. NL-only players who complement the starters and closers with effective relievers should consider Marshall for a roster spot.

Year	INN	W-L	ERA	κ	WHIP	S	SOP	Roto Rank
2013 (proj)	72	6-4	2.375	82	1.111	3	0	391
2012	61	5-5	2.508	74	1.164	9	13	323
2011	76	6-6	2.260	79	1.097	5	9	285

#### Jake McGee, TB

Jake McGee was once thought to be the Rays' closer of the future, but in his first full season, he pitched as a middle reliever and setup man. With a 1.95 ERA, 0.80 WHIP and 73 strikeouts in 55 1/3 innings, his stat line had the look of one that belonged to a closer. Even though McGee has yet to record his first career save, he was a help to some Fantasy owners last year, recording 19 holds. The lefty should provide similar value in 2013, so he is worth drafting in deeper leagues that use setup men and middle relievers.

Year	INN	W-L	ERA	Κ	WHIP	S	SOP	Roto Rank
2013 (proj)	29	3-1	2.761	35	1.057	0	0	696
2012	55	5-2	1.952	73	0.795	0	2	321
2011	28	5-2	4.500	27	1.500	0	0	675

#### Kris Medlen, ATL

RP

Kris Medlen had a nice little run as a starter before needing Tommy John surgery in 2010, but nothing that would lead you to believe he was capable of doing what he did over the final two months of 2012. Then again, no one should be capable of going 9-0 with a 0.97 ERA, 0.80 WHIP and 9.0 strikeouts per nine innings over a 12-start stretch. That's Greg Maddux-type stuff. And here's the kicker: Those were the only starts Medlen made all season, having spent the first four months in the bullpen. Saying he made the most of what little opportunity he had almost doesn't do the performance justice. Considering it came at a make-or-break point as far as Fantasy is concerned, Medlen is a hero to many right now. And that's why he's so difficult to rate in Fantasy. On the one hand, you don't want to judge a guy on only 12 starts, but on the other hand they were 12 incredible starts. Plus, his minuscule walk rate and superior secondary pitches suggest the results weren't so far-fetched. Factor in his relief pitcher eligibility and Medlen is a one-of-a-kind Fantasy option. He isn't Justin Verlander or Clayton Kershaw. He isn't even Madison Bumgarner or James Shields. But he isn't far off either. If you're the type willing to gamble on a limited track record, you won't want to let him slip too far beyond the top 15 starting pitchers.

Year	INN	W-L	ERA	Κ	WHIP	S	SOP	Roto Rank
2013 (proj)	180	15-8	3.050	152	1.122	0	0	97
2012	138	10-1	1.565	120	0.913	1	2	98
2011	2	0-0	0.000	2	0.429	0	0	974

#### Mark Melancon, PIT

It's tough to envision a way that 2012 could have been any worse for Mark Melancon. After saving 20 games and posting a 2.78 ERA and 1.22 WHIP for the Astros in 2012, Melancon joined the Red Sox. And after closer Andrew Bailey went down with a hand injury, Melancon looked to have the inside track as the favorite for saves. Then all hell broke loose. Alfredo Aceves and Melancon had a competition to see who could have the more spectacular implosion. Melancon won, giving up 11 runs in two innings (over four appearances) and was demoted to Triple-A. He returned in June and posted a 4.19 ERA the rest of the season -- even getting a save in late August -- a stretch which proved he could still pitch in the majors. A return to the National League -- he was sent to the Pirates in the Joel Hanrahan deal -- not only gets Melancon back to the league in which he had the most success, but also gives him a much clearer path to saves, as only Jason Grilli stands in the way of Melancon closing games. He's worth a late pick in NL-only drafts because of the possible save potential.

Year	INN	W-L	ERA	Κ	WHIP	S	SOP	Roto Rank
2013 (proj)	47	3-2	4.021	43	1.234	7	0	624
2012	45	0-2	6.200	41	1.267	1	2	973
2011	74	8-4	2.785	66	1.224	20	25	208

#### **Shelby Miller, STL**

**RP/SP** 

RP

Though he was long considered the top prospect in the Cardinals organization, Shelby Miller's stock nearly collapsed when he compiled a 6.17 ERA over his first 17 starts at Triple-A Memphis last year. But the way he ended the season, with a 1.32 ERA, 0.95 WHIP and 10.5 strikeouts per nine innings in six appearances (including one start) for the big club, has many thinking he's a favorite for NL Rookie of the Year honors this year. His struggles at Triple-A weren't as much a matter of health or ability as stubbornness and pride. Though the command of his fastball was off, he relied on the pitch more than ever. Eventually, the Cardinals forbade him from shaking off the catcher, and that's about the time his season turned around. A mechanical adjustment also contributed to his 2.88 ERA over his final 10 starts. The harsh lesson clearly translated to the majors, where he overpowered hitters with a high-90s fastball and sharp curveball. With the departure of Kyle Lohse this offseason, Miller is presumably in line for a rotation spot, but the Cardinals have a few other up-andcomers in Lance Lynn, Joe Kelly and Trevor Rosenthal. Miller's upside is the most attractive of that group, but his uncertain role will allow him to slip to the late rounds on Draft Day.

κ

155

16

WHIP

1.312

0.951

W-L

9-9

1-0

**ERA** 

3.825

1.317

INN

160

14

FANTASY
<b>BASCBALL</b>
DADEDALL
COMMISSIONER

Year

2012

2013 (proj)

SOP

0

0

S

0

0

Roto Rank

355

752

#### Franklin Morales, BOS

Franklin Morales only pitched in 37 games for the Red Sox in 2012, which seems low considering how much attention he got as a comeback candidate. Buried in the thin air of Colorado, Morales pitched 76 1/3 innings for Boston, posting a 3.77 ERA and 1.23 WHIP and striking out 76 batters. Morales was shut down in late August with shoulder fatigue, but will come to camp in 2013 as a starter, hoping to win a spot in the rotation. He's still a little erratic, but his upside and strikeout potential make him worth a flyer in AL-only leagues. Mixed leaguers can wait and see which role he lands and how he performs before adding him as a free agent after the season starts.

Year	INN	W-L	ERA	Κ	WHIP	S	SOP	Roto Rank
2013 (proj)	85	6-5	3.918	80	1.259	0	0	522
2012	76	3-4	3.773	76	1.231	1	1	506
2011	46	1-2	3.691	42	1.273	0	0	710

# Jason Motte, STL

RP

RP

RP

During a 2011 season in which the Cardinals changed closers five times, Jason Motte held the reins for the Cardinals' postseason run and his efforts helped them claim a World Series title. So as you might expect, he got first crack at the role in 2012 and didn't disappoint, tying for the NL lead with 42 saves. His high-90s fastball helps him strike out more than a batter per inning and his low walk rate -- something that didn't come so easily for the converted catcher -- keeps his WHIP below 1.00. The Cardinals are built for the postseason, which means Motte should once again have plenty of opportunities in 2013. And now that he has solidified the role, you won't find too many closers short of Craig Kimbrel who are as attractive as him. When you draft the 30-year-old Motte, you're drafting one of the few safe options at the position with the highest turnover, not to mention a reliever capable of contributing something other than saves. He's easily a top-10 reliever, if not top-five.

Year	INN	W-L	ERA	Κ	WHIP	S	SOP	Roto Rank
2013 (proj)	63	4-3	2.714	70	1.032	35	0	84
2012	72	4-5	2.750	86	0.917	42	49	112
2011	68	5-2	2.250	63	0.956	9	13	277

# Edward Mujica, STL

Though Edward Mujica doesn't have much of a reputation in Fantasy, his 3.20 ERA and 1.00 WHIP over the last three seasons suggest he's one of the more reliable middle relievers in the NL. He was especially impressive after coming over from the Marlins in a midseason trade last year, posting a 1.03 ERA in 29 appearances for the Cardinals. He doesn't have strikeout-per-inning potential and probably wouldn't be next in line for saves if something happened to Jason Motte. But if you're looking for a cheap option to help keep your ERA and WHIP down in a deeper Rotisserie league, Mujica is a name to consider.

Year	INN	W-L	ERA	Κ	WHIP	S	SOP	Roto Rank
2013 (proj)	70	4-3	3.199	61	1.010	1	0	490
2012	65	0-3	3.031	47	1.041	2	8	572
2011	76	9-6	2.961	63	1.026	0	3	309

#### Brett Myers, CLE

Brett Myers is a rare breed: a pitcher who could find success as a starter or as a closer. While players like Chris Sale transitioned from one to the other and Alexi Ogando and Neftali Feliz are on that path, few glide effortlessly between the two roles to the point where we enter 2013 not knowing whether Myers will be a reliever or starter, but sure that he will have value as either. Between 2010 and 2011, Myers averaged 220 innings with a 3.79 ERA, 170 strikeouts, and threw four complete games. In 2012, he saved 19 games for the Astros before being traded to the White Sox and a middle relief role. His 3.31 ERA and 1.22 WHIP were both the second-lowest of his career. There's no guarantee that he'll finish the year in the same role he started, which is both good (more eligibility) and bad (having to scramble for saves) for his Fantasy value. A mid-to-late round pick no matter what his role, Myers will have value in some form in 2013.

<b>RP/SP</b>	Year	INN	W-L	ERA	Κ	WHIP	S	SOP	Roto Rank
12, which	2013 (proj)	200	10-12	4.185	144	1.320	0	0	395
candidate.	2012	65	3-8	3.306	41	1.224	19	21	374
or Boston,	2011	216	7-14	4.458	160	1.310	0	0	371

# Joe Nathan, TEX

Joe Nathan returned to form in 2012, his first full season after Tommy John surgery took away all of his 2010 and about a month of 2011 (with residual elbow soreness). Nathan, 38, had a 2.80 ERA and saved 37 games, striking out 78 batters in 64 1/3 innings. None of these numbers were career highs, but following a shaky 2011, in which Nathan put up a 4.84 ERA in 44 2/3 innings, it served to restore faith in him as a shutdown closer. There may be some trepidation with Nathan because of his age and injury history, but that may only serve to drive down his value at drafts, allowing him to be scooped up at a bargain. There is risk involved, but Nathan should be one of the top 15 closers off the board in 2013 drafts.

Year	INN	W-L	ERA	Κ	WHIP	S	SOP	Roto Rank
2013 (proj)	63	3-2	2.714	71	1.032	35	0	127
2012	64	3-5	2.798	78	1.057	37	40	167
2011	45	2-1	4.836	43	1.164	14	17	483

# Darren O'Day, BAL

Darren O'Day sure looked like he was emerging as one of the game's top setup men when he compiled a 2.03 ERA in 2010, but a torn labrum in his hip derailed him the following year, making him an afterthought in the Rangers bullpen. The Orioles selected him off waivers last offseason with the intention of making him a vital part of theirs, and he rewarded them with a 2.28 ERA, 0.94 WHIP and 9.3 strikeouts per nine innings in 69 appearances. He didn't get much attention for the performance, most likely because he's a soft-tossing side-armer, but if you play in a league deep enough that middle relievers are worth owning, you'd be crazy to ignore O'Day. Two of the last three seasons, he's been as good as it gets for a reliever not in line for saves.

Year	INN	W-L	ERA	Κ	WHIP	S	SOP	Roto Rank
2013 (proj)	49	4-1	2.589	44	0.945	0	0	547
2012	67	7-1	2.284	69	0.940	0	2	307
2011	17	0-1	5.400	18	1.320	0	0	982

# Eric O'Flaherty, ATL

After posting an incredible 0.98 ERA over 78 appearances in 2011, Eric O'Flaherty got a promotion of sorts last year, serving as Craig Kimbrel's primary setup man for much of the season. Of course, the role change had more to do with Jonny Venters' struggles than anything else. Statistically, O'Flaherty himself took a step back last year. Then again, for most pitchers, a 1.73 ERA wouldn't be cause for disappointment. For all O'Flaherty does right, he has never averaged a strikeout per inning over a full season, which limits his value in Rotisserie leagues. Still, now that he's had back-to-back All-Star-caliber seasons, you can trust him to deliver in other areas. As long as you can live with the reality that he stands virtually no chance of getting saves with Kimbrel ahead of him in the pecking order, O'Flaherty is a middle reliever to target in NL-only Rotisserie leagues.

Year	INN	W-L	ERA	Κ	WHIP	S	SOP	Roto Rank
2013 (proj)	58	3-2	1.543	50	1.149	0	0	542
2012	57	3-0	1.727	46	1.151	0	3	472
2011	74	2-4	0.977	67	1.086	0	4	375



RP

RP

# Alexi Ogando, TEX

All indications are that Alexi Ogando should return to the rotation in 2013 and that is a very good thing for his value. Stuck in that middle relief limbo between starting and closing last season, Ogando put up a 3.27 ERA with 66 strikeouts in 66 innings. He started one game and saved three. The Rangers seem pretty much committed to having Ogando be part of the rotation, a role that earned him an All-Star berth in 2011, when he posted a 3.51 ERA and 1.14 WHIP. The back-and-forth can't be good for Ogando's arm -- and he did miss time with groin, hand and biceps issues in 2012 -- so expect him to fatigue at some point and hit the eventual bump in the road. But it should be minor in terms of the big picture. Ogando's Fantasy value -- especially as a starter with relief pitcher eligibility -- will get a nice bump, and he should return value if picked in the later rounds of most drafts.

Year	INN	W-L	ERA	Κ	WHIP	S	SOP	Roto Rank
2013 (proj)	170	13-9	3.441	132	1.153	0	0	173
2012	66	2-0	3.273	66	1.000	3	6	439
2011	169	13-8	3.515	126	1.136	0	0	162

# Vicente Padilla, BOS

RP

RP

**RP/SP** 

Last season marked the first time since 2001 when Vicente Padilla had 10 or more relief appearances. and, for parts of 2012, it looked like the Red Sox had hit on something -- a new, late-career niche for the unpredictable righty. But, because this is Vicente Padilla, that sub-4.00 ERA in July ballooned to 4.50 by the end of the season, and Padilla, who struck out about a batter per inning, had his ninth straight season with an ERA above 4.00. As a starter, he didn't have enough strikeouts to make up for the high ERA and WHIP. As a reliever, he's still got the high ERA and WHIP and, despite a jump in K/9 rate, he's not getting nearly as many strikeouts as he did when he started. Padilla should be left undrafted in all formats.

Year	INN	W-L	ERA	Κ	WHIP	S	SOP	Roto Rank
2013 (proj)	51	3-2	4.208	48	1.227	1	0	722
2012	50	4-1	4.500	51	1.480	1	5	664
2011	9	0-0	4.154	9	1.385	3	3	882

# Jonathan Papelbon, PHI

Jonathan Papelbon made what experts call a "seamless transition" to the National League in 2012, throwing a career-high 70 innings en route to a 38save season. His 2.44 ERA was part of a continued lowering over the past three years (from 3.90 in 2010 and 2.94 in 2011) and his 92 strikeouts were the most of any season in his career. Consider, also, that Halladay likely lost save opportunities thanks to the flukey bad luck suffered by Cliff Lee (only six wins in an otherwise excellent season) and the injury-shortened campaigns of Roy Halladay (shoulder/lat issues) and Vance Worley (elbow problems dampened his numbers), and one can see why his 2013 could be an improvement on last season. Papelbon has a career 2.34 ERA and strikes out over a batter per inning. He has averaged 37 saves over the last eight seasons, and has pitched fewer than 64 innings just once in that span. A top closing option, Papelbon should benefit from a healthier Phillies team surrounding him in 2013 and will be off the board in the middle rounds of most formats.

Year	INN	W-L	ERA	Κ	WHIP	S	SOP	Roto Rank
2013 (proj)	69	4-3	2.609	87	1.087	40	0	71
2012	70	5-6	2.443	92	1.057	38	42	119
2011	64	4-1	2.938	87	0.933	31	34	144

# Bobby Parnell, NYM

Bobby Parnell had the best campaign of his career in 2012, as he became a dominant arm out of the bullpen for the Mets. He posted a career-best 2.49 ERA in 74 appearances and also converted 7 of 12 save chances while filling in for the injured Frank Francisco. The right-hander also struck out 61 in 68 innings pitched while walking just 20. With Francisco being an inconsistent and injury-plagued ninth-inning option, Parnell could see more save opportunities in 2013 and, at age 28, is still progressing as a pitcher. Owners in NL-only formats should target Parnell on Draft Day, particularly as a handcuff option for Francisco.

)	Year	INN	W-L	ERA	Κ	WHIP	S	SOP	Roto Rank
ł	2013 (proj)	65	3-2	2.908	61	1.200	18	0	412
۱	2012	69	5-4	2.490	61	1.238	7	12	367
5	2011	59	4-6	3.640	64	1.466	6	12	494

# Joel Peralta, TB

For the second year in a row, Joel Peralta opened the season appearing to have a chance at being the Rays' closer, only to get passed over for someone else. As it turned out, Fernando Rodney worked out just fine in the ninth-inning role, and Peralta spent another year performing brilliantly as a setup man. He led the majors with 37 holds and posted his third consecutive sub-1.00 WHIP. Peralta's ERA was a tad inflated at 3.63, but as a flyball pitcher, he will always be a risk to give up a few too many homers (he allowed nine in 67 innings in 2012). Peralta has re-signed with the Rays for the next two seasons, and for a change, he knows what his role will be going into the season. Look to take him among the top five setup men in leagues that reward holds.

Year	INN	W-L	ERA	Κ	WHIP	S	SOP	Roto Rank
2013 (proj)	61	2-3	2.935	65	0.913	3	0	484
2012	67	2-6	3.627	84	0.985	2	5	424
2011	68	3-4	2.926	61	0.916	6	8	364

# Chris Perez, CLE

When he wasn't calling out fans and management on Twitter in 2012, Chris Perez put together an impressive campaign as closer for Cleveland. He struck out a batter per inning and registered 39 saves in 61 games, his second straight 35-plus save season. The 36 saves were good enough for sixth-most in baseball. At 27 years old, Perez is hitting his prime in 2013 and shows no sign of slowing down. In fact, of the top 10 saves leaders in 2012, Perez is the third-youngest (behind Craig Kimbrel and Aroldis Chapman). This actually worked against Perez, as his age and success have made him a walking trade rumor --- throughout 2012 and into the offseason. No matter where he lands, as long as Perez closes, he'll continue to be one of the more underappreciated closers in the game. He's not flashy, but he's durable, he has the skill and he's good for at least 35 saves per season. He'll probably be drafted in the mid-to-later rounds of most drafts.

Year	INN	W-L	ERA	Κ	WHIP	S	SOP	Roto Rank
2013 (proj)	60	2-3	3.150	59	1.100	35	0	198
2012	58	0-4	3.590	59	1.127	39	43	245
2011	60	4-7	3.318	39	1.207	36	40	235

# **Glen Perkins**, MIN

Despite emerging as their most dominant reliever in 2011, Glen Perkins wasn't a candidate to replace the departed Joe Nathan as Twins closer in 2012. He threw left-handed. They needed him setting up. So instead, Matt Capps, the man of a thousand chances, got the nod and promptly squandered it, this time because of a shoulder injury. Even then, the Twins were reluctant to turn to Perkins in the ninth inning, instead platooning him with journeyman right-hander Jared Burton for a month. But eventually, they had to relent. Perkins, left-handed or not, was just too dang good. As impressive as he was in 2011, he was nothing short of dominant in 2012, producing a career-high 10.0 strikeouts per nine innings and a career-low 2.0 walks per nine innings. And he really seemed to take to the role. From the time he had it all to himself in mid-August, he compiled a 1.23 ERA in 21 opportunities, converting 10 of 11 opportunities during that stretch. Given the way the Twins have handled him in the past, you can't be too sure Perkins will keep the job going forward, which is why he'll likely drop out of the top 20 relievers on Draft Day. But he has the potential for top-10 numbers closing for a team that doesn't figure to win too many blowouts.

Year	INN	W-L	ERA	κ	WHIP	S	SOP	Roto Rank
2013 (proj)	68	4-4	2.779	72	1.073	34	0	125
2012	70	3-1	2.559	78	1.038	16	20	268
2011	62	4-4	2.481	65	1.232	2	5	431



RP

RP

RP

# Vinnie Pestano, CLE

Vinnie Pestano had another strong season in 2012, producing a 2.57 ERA and 1.10 WHIP while striking out 76 batters over a career-high 70 innings. He also had two saves. Pestano is the closer-in-waiting behind Chris Perez, but also has value as a high-strikeout reliever with low ERA and WHIP numbers. For those speculating on saves in deeper mixed leagues or trying to find holds, Pestano's at the top of the list. And for AL-only leaguers looking to balance out starters with high-K middle relievers, there are few relievers that better fit the bill.

Year	INN	W-L	ERA	Κ	WHIP	S	SOP	Roto Rank
2013 (proj)	46	1-2	2.562	56	1.117	2	0	622
2012	70	3-3	2.571	76	1.100	2	5	391
2011	62	1-2	2.323	84	1.048	2	6	412

#### David Phelps, NYY

**RP/SP** 

RP

RP

RP

There's not much more that David Phelps can do to earn a spot in the rotation for 2013 -- he looks to simply be a victim of a numbers game. The 26 year-old parlayed a 2.51 ERA and 1.17 WHIP in over 500 minor league innings into a 3.34 ERA and 1.19 WHIP in 33 games (11 starts) in his 2012 rookie campaign. The good news here is that if Phelps grabs a rotation spot this season -- whether through injury or ineffectiveness from the rotation, which both seem likely, given the old and oft-injured rotation -- he will have relief pitcher eligibility in most formats, so his owners will eventually see a return on value. For drafts, though, Phelps is best left to AL-only leagues as a ratio-lowering long reliever. His real value will come later in the season, when he pitches his way into the rotation.

Year	INN	W-L	ERA	Κ	WHIP	S	SOP	Roto Rank
2013 (proj)	110	7-5	3.845	94	1.273	0	0	461
2012	100	4-4	3.341	96	1.194	0	0	390

#### <u>J.J. Putz</u>, ARI

On May 9, 2012, Diamondbacks closer J.J. Putz gave up four runs in a non-save situation against the Cardinals. His ERA ballooned to an even 9.00. Putz spent the next four months pushing it all the way down to 2.82. It wasn't quite the 2.17 ERA and 45 saves of 2011, but Putz's 2012 (2.82 and 32 saves) was still impressive. What's interesting for this season is the addition of reclamation project Heath Bell. Along with David Hernandez, the back end of the Diamondbacks' bullpen could one of the strongest in baseball. This both helps (cleaner appearances and innings when he comes in) and hurts (if he gets off to a slow start again, there are more options) our man Putz. But expect manager Kirk Gibson to have a long leash again with his closer, as he tended to spell Putz a little in 2012, but never came close to really replacing him. Putz will likely be drafted in the later part of the middle rounds this year.

Year	INN	W-L	ERA	Κ	WHIP	S	SOP	Roto Rank
2013 (proj)	55	2-3	2.454	62	1.000	31	0	180
2012	54	1-5	2.816	65	1.031	32	37	239
2011	58	2-2	2.172	61	0.914	45	49	120

# Jon Rauch, MIA

After averaging 13 saves over the previous four seasons, Jon Rauch was not nearly as productive in his first year with the Mets but had a bounce-back campaign of sorts. He made 73 appearances, his most since 2009, and posted a 3.59 ERA while converting 4 of 8 save chances. The right-hander also recorded a 0.98 WHIP while walking just 12 in 57 2/3 innings pitched. Rauch should be able to land a job pitching in the late innings somewhere this offseason but securing a closer's role does not seem likely. That being the case, plan on leaving the 34-year-old for the deepest of single-league formats on Draft Day.

Year	INN	W-L	ERA	κ	WHIP	S	SOP	Roto Rank
2013 (proj)	56	4-4	3.880	41	1.204	3	0	646
2012	58	3-7	3.590	42	0.988	4	8	482
2011	52	5-4	4.846	36	1.346	11	16	501

# Addison Reed, CHW

Here's a fun fact about Addison Reed from 2012: his ERA was 4.75. But you rarely heard owners grousing about it. Instead, they'd chirp about his unexpected 29 saves, which all came after May 5. He was a waiver wire add in most leagues, gobbled up after Hector Santiago fell apart in April. And as for that ERA? A good deal of the damage came from a six-run outing in early May, in a game that was already a loss for the White Sox He added a few more runs in games where he still got the save, and even managed the elusive "blown win" in an August game. September was rather cruel to Reed, as he compiled an 8.00 ERA, but it was at the end of his first season and he was a rookie. So we can view this as a quasi-pass. Reed may end up with the same ERA as 2012, but he seems to have little competition or alternatives for the job right now and is set up to enjoy a full season as closer for a team that should be very solid. He will likley be a late-round draft pick in most formats.

Year	INN	W-L	ERA	Κ	WHIP	S	SOP	Roto Rank
2013 (proj)	60	2-2	3.450	63	1.133	32	0	229
2012	55	3-2	4.745	54	1.364	29	33	338
2011	7	0-0	3.682	12	1.500	0	0	971

#### **Garrett Richards**, LAA

**RP/SP** 

RP

The Angels' top pitching prospect entering last season, Richards didn't live up to the billing during his stint in the majors. Granted, he wasn't a disaster, and a rebuilding club might have just stuck with him. But his struggles in June and July were a big reason why the Angels went out and acquired Zack Greinke at the trade deadline. After getting a chance to recollect himself in the minors, Richards returned as a reliever in late August and wasn't any better in the role, posting a 5.82 ERA in 20 appearances. The Angels still dig Richards' potential, but after restocking their starting rotation with Tommy Hanson, Jason Vargas and Joe Blanton this offseason, they again don't have any room for him. If Blanton falters, though, Richards figures to be the first choice to replace him. With his mid-90s fastball, he clearly has the stuff to make an impact in Fantasy, but given his lack of progress in the majors so far, he's a sleeper better left for AL-only leagues.

Year	INN	W-L	ERA	Κ	WHIP	S	SOP	Roto Rank
2013 (proj)	170	8-11	4.447	123	1.447	0	0	568
2012	71	4-3	4.690	47	1.563	1	3	819
2011	14	0-2	5.786	9	1.643	0	0	1356

#### Mariano Rivera, NYY

Mariano Rivera, in a way, was lucky: the injury he suffered last year was to his knee, not his elbow or shoulder, so he essentially bought a year of non-use for his 43-year-old arm. But does age really matter with Rivera? Every year, analysts warn about *this being the year!* that Rivera's age finally catches up to him. And what happens? He puts up yet another season of 30-plus saves, over a strikeout per inning and an ERA below 2.00. And about all that time missed? The last time Rivera missed a significant amount of innings was in 2002 when he pitched just 46 innings. In 2003, he saved 40 games with a 1.66 ERA and five wins. Let's not even go through this "he's old" song and dance again -- Rivera is a top closer and will continue his dominance until he decides it is time to retire. He should be one of the first closers off the board.

Year	INN	W-L	ERA	Κ	WHIP	S	SOP	Roto Rank
2013 (proj)	61	2-3	2.361	54	1.066	39	0	144
2012	8	1-1	2.160	8	0.960	5	6	730
2011	61	1-2	1.908	60	0.897	44	49	124



#### David Robertson, NYY

There was a brief moment in 2012 when David Robertson was in line to be the Yankees' closer. But an untimely injury gave most of the early opportunities to Rafael Soriano, and Robertson finished the year with just two saves (while Soriano had 42). However, Robertson did post a 2.67 ERA and 1.17 WHIP in 60 2/3 innings, striking out 81 batters and managing a sparkling 4.3 K/BB ratio. and with Soriano out of the picture this year, Robertson is the clear-cut successor to Mariano Rivera, should injury strike. There's always some value attached to a high-strikeout reliever with low ratios -- regardless of the picther's place in the saves pecking order -- so Robertson can be picked up as a reserve in AL-only formats, and will help a team even if he doesn't get a save opportunity all year.

Year	INN	W-L	ERA	Κ	WHIP	S	SOP	Roto Rank
2013 (proj)	63	3-4	2.429	84	1.254	1	0	498
2012	61	2-7	2.670	81	1.170	2	5	438
2011	67	4-0	1.080	100	1.125	1	4	290

#### Fernando Rodney, TB

RP

RP

RP

RP

When the Rays opted to go with Fernando Rodney as their closer early in the 2012 season, it seemed like an experiment doomed to fail. The Rays began the year with the intention of using a committee to replace incumbent closer Kyle Farnsworth, who was nursing an elbow injury, but Rodney quickly separated himself from the pack. He brushed aside his history of wildness, which contributed to five consecutive seasons with 4.00-plus ERAs, and reportedly, changing his placement on the pitching rubber made a world of difference in his command. The strike-throwing version of Rodney posted a pristine 0.60 ERA and 0.78 WHIP and converted 48 of 50 save chances. While he may have been one of the last relievers you would have trusted with a roster spot in standard mixed leagues a year ago, he is now one of the top 10 options among reliefeligible pitchers.

Year	INN	W-L	ERA	Κ	WHIP	S	SOP	Roto Rank
2013 (proj)	72	3-3	2.500	70	1.014	39	0	102
2012	75	2-2	0.603	76	0.777	48	50	65
2011	32	3-5	4.500	26	1.688	3	7	771

# Sergio Romo, SF

After nearly three years of stellar work as a setup man, Sergio Romo finally got his chance to close late last season. The Giants had to first endure Brian Wilson getting sidelined by Tommy John surgery, Santiago Casilla struggling with blisters and the abandonment of a closer-by-committee experiment for Romo to get his chance, but once he grasped the closer's role, he didn't let it go. From August 23 forward, Romo was a perfect 9 for 9 in save opportunities with a 1.04 ERA and 17 strikeouts over 17 1/3 innings. As a reliever who typically strikes out more than a batter per innings but seldom walks anyone, Romo has a chance to be an elite closer. In fact, the only thing that should prevent owners from targeting him among the first half dozen or so closers in drafts is that Giants manager Bruce Bochy has stated that he will give other relievers occasional shots at save opportunities. Still, Romo deserves to be drafted no later than the middle rounds.

Year	INN	W-L	ERA	Κ	WHIP	S	SOP	Roto Rank
2013 (proj)	56	4-2	2.089	65	0.946	30	0	142
2012	55	4-2	1.789	63	0.849	14	15	256
2011	48	3-1	1.500	70	0.708	1	2	347

# Bruce Rondon, DET

Bruce Rondon has yet to throw a single pitch in the majors, but if Dave Dombrowski has his way, he'll be closing for the Tigers on opening day. And why wouldn't the general manager have his way? A look at Rondon's minor-league numbers makes Dombrowski's enthusiasm easy to understand. Between three minor-league levels, he had a 1.53 ERA and 1.09 WHIP last year. Of course, he struggled with his control at times, but if the Braves had let Craig Kimbrel's 5.7 walks per nine innings at Triple-A dissuade them from promoting him in 2010, where would they be now? Rondon has all the tools to close -- namely, a fastball that reaches triple digits -- and has done fine in the role in the minors. But of course, we don't know how he'll handle the big-league spotlight until we see him in it. Provided the Tigers don't chicken out at the last minute and bring in a veteran with closing experience, Rondon's claim to the role makes him worth



drafting in all Fantasy leagues. If he falls to the late rounds, he could even be a value pick pitching for a contender in Detroit.

Year	INN	W-L	ERA	Κ	WHIP	S	SOP	Roto Rank
2013 (proj)	60	2-3	3.450	61	1.233	21	0	430

# **Trevor Rosenthal**, STL

Most baseball fans know Trevor Rosenthal as that young guy who could throw 100 miles per hour out of the Cardinals bullpen, but to prospect hounds, he's more than that. In the minors, he was a starter, and his ability to hit triple digits was just as useful in that role. OK, so maybe he dialed it back to the high 90s to make it through a full six innings, but you get the idea: His stuff is scary regardless of his role. Eventually, the Cardinals would like to try it out in more than just one-inning spurts, but right now, they have the misfortune of having a few other flamethrowers ready to occupy rotation spots -- namely, Shelby Miller and Lance Lynn. Of course, now that he's proven to be an asset in the majors, how could they justify sending Rosenthal down? Hopefully, if he doesn't win a rotation spot this spring, they'll just grit their teeth and do it. If they decide to keep him around as a reliever, he's in jeopardy of getting stuck in that role long-term. Rosenthal's capacity for strikeouts and proximity to the majors make him a sleeper even in standard mixed leagues, but as a keeper option, he comes with some risk.

Year	INN	W-L	ERA	К	WHIP	S	SOP	Roto Rank
2013 (proj)	70	4-4	3.086	68	1.129	0	0	517
2012	23	0-2	2.779	25	0.926	0	0	749

# **Robbie Ross**, TEX

If you played Fantasy in 2012, you will remember Robbie Ross as the player who would pop up at the top of most free agent searches because he had five wins by May 18. He accompanied that with a 2.22 ERA and 1.20 WHIP. Ross is a decent option for a roster in need of some ratio-lowering, but he doesn't offer the high strikeout rate that comes along with many other relievers one can slot in the role. There's a reason Ross remained on free agent wires last year, and it's mainly due to the lack of strikeouts (and, of course, the early fluke wins). A starter for most of his career, if Ross gets a shot at the rotation, he could put up some really nice numbers from a RP spot. But if he continues to toil in middle relief, consider him waiver wire material.

Year	INN	W-L	ERA	Κ	WHIP	S	SOP	Roto Rank
2013 (proj)	65	6-0	2.215	47	1.200	0	0	495
2012	65	6-0	2.215	47	1.200	0	0	426

#### James Russell, CHC

James Russell had his best season in the majors in 2012 and became a reliable reliever for the Cubs after bouncing back and forth from the rotation to the bullpen in 2011. He went 7-1 with a 3.25 ERA in 77 appearances and converted two of five save chances while temporarily serving as closer. His 55-to-23 strikeout-to-walk ratio in 69 1/3 innings pitched allowed him to limit many inherited runners. The left-hander actually fared better against right-handed batters, as he held them to a .250 average. Russell will likely serve in many roles out of the bullpen again in 2013 but his Fantasy value remains minimal at this point. Leave the 27-year-old for the deepest of NL-only formats that use middle men on Draft Day.

Year	INN	W-L	ERA	Κ	WHIP	S	SOP	Roto Rank
2013 (proj)	62	3-3	4.064	47	1.323	1	0	762
2012	69	7-1	3.245	55	1.298	2	5	431
2011	68	1-6	4.123	43	1.330	0	2	773

חח

RP

RP

#### Hector Santiago, CHW

Hector Santiago probably had a much better 2012 than you think. After fizzling as the closer in the first month of the season and eventually being replaced by Addison Reed, Santiago posted a 3.21 ERA in 29 games from May to August. And then the White Sox gave him a shot as a starter and Santiago responded brilliantly. In six September games -- four of which were starts -- Santiago went 2-0 with a 2.05 ERA, striking out 28 in 22 innings. In his three tune-up starts in the minors, he didn't allow a run in three starts. If Santiago sticks as a starter in 2012 (right now, it's not looking like there's room, but a lot can happen with a new general manager and a full winter of activity) he could be a tremendous sleeper for AL-only leagues, especially those in which Santiago can be slotted offers some strikeouts, but is not nearly as exciting an addition.

Year	INN	W-L	ERA	Κ	WHIP	S	SOP	Roto Rank
2013 (proj)	140	6-9	4.371	115	1.450	0	0	607
2012	70	4-1	3.327	79	1.337	4	6	444
2011	5	0-0	0.000	2	0.375	0	0	897

#### Sergio Santos, TOR

RP

RP

RP

RP

Sergio Santos had his 2012 campaign cut very short as he made just six appearances before shoulder inflammation landed him on the disabled list in late April. The right-hander would attempt to make a comeback, but shoulder surgery in July ended his season. He would go 2 for 4 in save chances with a 9.00 ERA in his six appearances. Santos is expected to be ready for the start of spring training and will look to regain his role as closer in Toronto. He showed during 2011 with the White Sox that he can be a solid option in Fantasy as he converted 30 of 36 save chances during that season and struck out a career-high 92 in 63 1/3 innings. The Blue Jays have a backup plan at closer in Casey Janssen, who led the team in saves last season, but they would prefer to have Santos in the ninth inning. Keep an eye on his progress during the spring, but if the 29-year-old opens 2013 as the closer, he will be worth targeting in the majority of Fantasy formats on Draft Day.

Year	INN	W-L	ERA	Κ	WHIP	S	SOP	Roto Rank
2013 (proj)	40	2-3	3.600	51	1.325	11	0	575
2012	5	0-1	9.000	4	2.000	2	4	1293
2011	63	4-5	3.553	92	1.105	30	36	179

# Alfredo Simon, CIN

Alfredo Simon's an interesting pitcher, as he returned to baseball in 2012 after being acquitted of murder charges in the Dominican Republic during the offseason. The drama did not seem to affect him, as he put up a career-low 2.66 ERA in 36 appearances. But Simon has a pretty spotty track record and his 1.43 WHIP can actually do more damage than good to a Fantasy team. He should be left undrafted in most formats.

Year	INN	W-L	ERA	Κ	WHIP	S	SOP	Roto Rank
2013 (proj)	60	2-2	3.450	50	1.317	0	0	758
2012	61	3-2	2.656	52	1.426	1	1	586
2011	116	4-9	4.902	83	1.452	0	0	727

# Tony Sipp, ARI

Tony Sipp was shipped from the Indians to the Diamondbacks in December's three-team deal between the Reds, Indians and Arizona. Sipp, a middle reliever, will get his owners about a strikeout per inning, but is too erratic with his ERA and WHIP to carry any Fantasy value. He should be left undrafted in all formats.

Year	INN	W-L	ERA	Κ	WHIP	S	SOP	Roto Rank
2013 (proj)	60	3-2	3.900	59	1.267	1	0	676
2012	55	1-2	4.418	51	1.273	1	2	715
2011	62	6-3	3.032	57	1.107	0	1	421

# Joe Smith, CLE

Joe Smith has two straight seasons of sub-3.00 ERA, with a 1.13 WHIP over that span. His major downside, though, is a lack of strikeouts. Owners in 4x4 leagues won't have a problem with this, but nearly every other owner will. Smith is solid if you need to keep your ERA and WHIP low, but he loses value because

RP of the low strikeout rate. He has little value in Fantasy formats.

Year	INN	W-L	ERA	Κ	WHIP	S	SOP	Roto Rank
2013 (proj)	58	4-3	2.793	43	1.172	0	0	599
2012	67	7-4	2.955	53	1.164	0	3	410
2011	67	3-3	2.015	45	1.090	0	3	446

#### Drew Smyly, DET

Drew Smyly emerged from spring training a year ago as the Tigers' fifth starter, and with the way his season began, the lefty looked well on his way to becoming a rotation fixture. Through his first six major league starts, Smyly boasted a 1.59 ERA and 1.09 WHIP. Then over his next six starts, he became more prone to flyballs -- and homers -- and his ERA shot up to 3.96. Smyly's season unraveled from there, with disabled list stints for a finger injury and an intercostal strain, was optioned to Triple-A and returned later to pitch primarily in relief. Despite the unceremonious finish to his rookie season, Smyly will get another chance to be the Tigers' fifth starter this spring. As a strikeout pitcher who should get his fair share of run support, Smyly is worth a shot in deeper mixed leagues, and if he can stick in the rotation he could wind up being a useful in-season pickup in standard mixed leagues.

Year	INN	W-L	ERA	Κ	WHIP	S	SOP	Roto Rank
2013 (proj)	160	9-9	3.881	140	1.300	0	0	377
2012	99	4-3	3.987	94	1.268	0	0	464

# Joakim Soria, TEX

Maybe that 4.03 ERA All-Star closer Joakim Soria posted in 2011 wasn't a fluke after all. Maybe it was a foreshadowing of his impending doom in the form of a second Tommy John surgery at the start of 2012. Soria also had the procedure in 2003. Obviously, it paid dividends the first time around. He emerged as one of the top closers in baseball five years later. The second one is a bit trickier, though, if for no other reason than because it's so rarely needed. The Royals weren't willing to take any chances with him, turning down their \$8 million option on him to make him a free agent, but the Rangers weren't scared off, signing him to a two-year deal. Their decision to sign closer Joe Nathan after his Tommy John surgery turned out pretty well, and they like Soria's potential in the setup role. Of course, as a setup man, he won't be nearly as valuable in Fantasy. He should still help in ERA and WHIP if he bounces back all the way, but even in those leagues where he might have some value, he's better left for the waiver wire as he continues his rehabilitation. He's expected to miss at least the first month of 2013.

Year	INN	W-L	ERA	κ	WHIP	S	SOP	Roto Rank
2013 (proj)	35	2-2	3.086	33	1.200	3	0	728
2012	0	0-0	0	0	0	0	0	1155
2011	60	5-5	4.028	60	1.276	28	35	270

# Rafael Soriano, WAS

Rafael Soriano began 2012 much differently than how he ended the season. Coming in, he was trying to erase memories of a 4.12 ERA in an injury-marred 2011. But after Mariano Rivera's knee injury -- and David Robertson's oblique strain shortly thereafter -- Soriano grabbed the reins of the closer role and never let go. He saved 42 games despite not getting his first save until May 10. He finished the year with a 2.26 ERA and 1.17 WHIP. He struck out more than a batter per inning. In short, he re-established himself as a dominant closer, something the baseball world seemed to forget, despite his 45 saves in 2010 with the Rays. In middle relief, Soriano is solid. As a closer, he brings his game up a notch and is as reliable as almost any in the game. At 33, he's technically past his prime, but closers tend to stick around a little longer and defy most age rules. If he lands as a closer somewhere, Soriano can be counted on for 40 saves, a strikeout per inning and a sub-3.00 ERA. He will likely be drafted in the middle rounds.

Year	INN	W-L	ERA	Κ	WHIP	S	SOP	Roto Rank
2013 (proj)	56	2-2	2.396	54	1.030	41	0	126
2012	68	2-1	2.261	69	1.167	42	46	164
2011	39	2-3	4.119	36	1.297	2	5	689



RP

**RP/SP** 

#### Craig Stammen, WAS

Over the 2009 and 2010 seasons, Craig Stammen made 38 starts for the Nationals, but he didn't have much success, and things didn't go much better in 2011, when he made 24 starts for Triple-A Syracuse. Last season, the Nationals handed Stammen a spot in their bullpen out of spring training, and the new role revived his career. Pitching in long relief, Stammen threw harder, missed far more bats, and finished the season with a 2.34 ERA. Though Stammen recorded nearly a strikeout per inning, what distinguished him in Fantasy --particularly in Head-to-Head leagues -- were the 88 1/3 innings he logged. Having made 28 appearances of two innings or more, Stammen rewarded owners in leagues that give points for innings, and he did so without making them pay in other categories. He could be a sneaky relief pick yet again in deeper points leagues.

Year	INN	W-L	ERA	Κ	WHIP	S	SOP	Roto Rank
2013 (proj)	85	4-3	3.388	76	1.247	0	0	550
2012	88	6-1	2.343	87	1.200	1	2	322
2011	10	1-1	0.871	12	0.677	0	0	746

#### Drew Storen, WAS

RP

RP

RP

In 2011, Drew Storen emerged as a top three closer in Fantasy, but bone chips in his right elbow prevented him from having a similar season in 2012. Storen began the season on the disabled list and had elbow surgery in April, which forced him out until mid-July. When he did return, he had to wait in line to get his closer's role back, as Tyler Clippard held down the job until the final weeks of the season. Storen finally got his chance in the latter half of September and he converted five of seven opportunities between the regular season and postseason. That success didn't help Storen much heading into 2013, as the Nationals went out and signed Rafael Soriano to be their new closer. Owners will have to be content with targeting Storen as a top setup man in leagues that reward holds, as he can provide help with ERA and WHIP and offer a decent strikeout rate as well.

Year	INN	W-L	ERA	Κ	WHIP	S	SOP	Roto Rank
2013 (proj)	65	3-2	2.769	59	1.046	3	0	494
2012	30	3-1	2.374	24	0.989	4	5	547
2011	75	6-3	2.748	74	1.022	43	48	99

# Huston Street, SD

After playing in arguably the worst venue for pitchers during his three years in Colorado, Huston Street enjoyed playing in arguably the best venue for pitchers last year, posting an insanely low 0.72 WHIP thanks to an impossibly low 3.9 hits per nine innings. The Padres enjoyed him playing there as well, signing him to a two-year extension before the season was done. Clearly, they think he's capable of repeating such numbers even with the fences coming in at PETCO Park this year, and he has a steady enough track record that they may just be right. But the biggest issue for Street isn't performance; it's health. He missed almost all of May with a strained right shoulder and most of August and September with a strained left calf. It was the second time in three years he finished with fewer than 45 appearances. That said, Street's brittleness could make him a bargain in Fantasy by allowing him to slip beyond the top 20 relievers, so don't overlook him because of it. When healthy, he has the potential to perform like a top 10 option at the position.

Year	INN	W-L	ERA	Κ	WHIP	S	SOP	Roto Rank
2013 (proj)	52	2-3	2.942	54	1.038	27	0	243
2012	39	2-1	1.846	47	0.718	23	24	273
2011	58	1-4	3.857	55	1.217	29	33	328

# Matt Thornton, CHW

The days of Matt Thornton possibly being the White Sox closer are now long gone, but Thornton has proven over the last five seasons that he can have value without the saves. He will stumble into a save or two during the season, but he has put together a 2.96 ERA and 1.13 WHIP, with more than a strikeout per inning, over his last five years. His numbers have risen a bit over the last two seasons, with ERAs above 3.30, but the 36-year-old lefty can still contribute to an AL-only team with low ratios and the promise of strikeouts. He is undraftable in most other formats.

	Year	INN	W-L	ERA	κ	WHIP	S	SOP	Roto Rank
¢	2013 (proj)	62	4-6	3.211	66	1.200	5	0	496
۱	2012	65	4-10	3.462	53	1.231	3	7	495
3	2011	60	2-5	3.318	63	1.357	3	7	554

# Koji Uehara, BOS

After producing a 1.75 ERA and 0.64 WHIP in 36 innings last year (shortened by a battle with a strained lat), Koji Uehara signed with the Red Sox in December, and is poised to get a good amount of holds as the seventh-inning man. Even for leagues without holds, Uehara has a 2.89 ERA and 0.92 WHIP and is a great addition to AL-only staffs as a middle reliever who can help keep the ratios down while striking out about a batter per inning.

Year	INN	W-L	ERA	К	WHIP	S	SOP	Roto Rank
2013 (proj)	48	1-2	2.421	61	0.786	5	0	482
2012	36	0-0	1.750	43	0.639	1	1	518
2011	65	2-3	2.354	85	0.723	0	1	329

# Jose Valverde, DET

Jose Valverde was one of the most valuable Fantasy relievers in 2011, largely because he successfully converted all 49 of his save opportunities. Behind that glittering stat were some signs of trouble ahead, and they served as something of a premonition of his frustrating 2012 season. Valverde's velocity dropped, opposing hitters' contact rate went up and he walked nearly a batter every other inning, but he was able to strand baserunners at a high rate. Then his skills worsened last season, as he missed even fewer bats, and a lower strand rate left Valverde with a very un-closer-like 3.78 ERA. A couple of ineffective postseason performances led to his ouster as the Tigers' closer during the American League Championship Series, and subsequently, the team made no effort to re-sign him. Valverde could land another closer's job as a free agent, but given his sagging strikeout rate, it's far from a given that he could keep the job over a full season. If -- and only if -- Valverde is entrusted as some team's closer this spring, he would be worth drafting in deeper leagues. Otherwise, he can be passed over in just about any format.

Year	INN	W-L	ERA	Κ	WHIP	S	SOP	Roto Rank
2013 (proj)	70	2-4	3.857	55	1.243	32	0	378
2012	69	3-4	3.783	48	1.246	35	40	262
2011	72	2-4	2.240	69	1.189	49	49	118

# Jonny Venters, ATL

RP

RP

RP

At this time a year ago, some wondered if Craig Kimbrel, who recorded a rookie record 46 saves in 2011, was really the best reliever in the Braves bullpen. That's because Jonny Venters himself was coming off an All-Star performance in which he compiled a 1.84 ERA, 1.09 WHIP and 9.8 strikeouts per nine innings in an MLB-leading 85 appearances. Unfortunately, the only one of those numbers that improved for him last year was the strikeout rate, which jumped to 10.6 per nine innings. Otherwise, he was as much of a disappointment as a middle reliever can be in Fantasy, giving up oodles of hits as he struggled with his command. His velocity also suffered at times, which only fortified the belief that his struggles were in response to overuse in 2011. After spending more than two weeks on the DL with an elbow impingement in mid-July, Venters returned to post a 1.71 ERA and 1.18 WHIP over his final 26 appearances. The chances of a bounce-back season for the left-hander are high enough that he's still worth drafting in leagues where middle relievers are worth drafting, but not quite at last year's price tag. Rest assured, Kimbrel's job is safe for the foreseeable future.

Year	INN	W-L	ERA	κ	WHIP	S	SOP	Roto Rank
2013 (proj)	77	5-3	2.230	86	1.239	2	0	424
2012	59	5-4	3.222	69	1.517	0	3	537
2011	88	6-2	1.841	96	1.091	5	9	225



#### Jose Veras, HOU

The well-traveled Jose Veras joined his fifth team in four years, as he spent the 2012 season in the Brewers' bullpen. Veras had a typical season for him, racking up more than 10 strikeouts per nine innings, but also walking more than a batter every other inning. Used in middle relief and setup roles, Veras collected 10 holds, which was his lowest total in three years. One role the 32-year-old has seldom filled is the closer's role, as he has had just 17 save opportunities over the course of his seven-year career, but that is likely to change in 2013. The Astros signed Veras this offseason, and they intend to use him in the ninth inning. While Veras has the strikeout profile of a typical closer, he is a risk to your pitching staff's ERA and WHIP. He is mainly an option for owners in deeper mixed leagues and AL-only formats.

Year	INN	W-L	ERA	κ	WHIP	S	SOP	Roto Rank
2013 (proj)	68	3-4	3.706	76	1.368	24	0	401
2012	67	5-4	3.627	79	1.508	1	2	523
2011	71	2-4	3.803	79	1.239	1	8	514

#### Carlos Villanueva, CHC

**RP/SP** 

RP

After making 13 starts in 2011, Carols Villanueva was needed in the rotation again for the Blue Jays in 2012 and enjoyed a productive campaign. He made a career-high 16 starts and went 5-7 with a 4.50 ERA in those outings. He also struck out 86 in 92 innings pitched as a starter and posted a personal-best 122 strikeouts in 125 1/3 innings overall. With the Blue Jays addressing their rotation needs via trade during the offseason, Villanueva signed a two-year deal with the Cubs and will compete for a starting role. Chicago only has a couple of openings in the rotation locked up so the right-hander is expected to compete with the likes of Scott Feldman and Scott Baker for the final two spots. Keep an eye on how he does as the 29-year-old could put up some decent numbers pitching in the National League again (he played with the Brewers previously). If he breaks camp as a starter, Villanueva would be worth a look in NL-only formats and some deeper mixed leagues on Draft Day.

Year	INN	W-L	ERA	Κ	WHIP	S	SOP	Roto Rank
2013 (proj)	95	5-4	4.168	86	1.274	0	0	557
2012	125	7-7	4.165	122	1.269	0	0	357
2011	107	6-4	4.037	68	1.262	0	1	472

#### Jordan Walden, ATL

RP

Jordan Walden began 2012 as the Angels' closer, but he recorded only one save before ceding the job to Scott Downs, who eventually gave way to Ernesto Frieri. Even though Walden saved 32 games for them as a rookie in 2011, the Angels were never completely satisfied with him in the role and were click to pull the plug on him after what ended up being his only blown save April 26. Out of the spotlight as a middle reliever, Walden posted a 2.86 ERA, 1.27 WHIP and 10.9 strikeouts per nine innings in his final 39 appearances. He was especially effective after returning from a strained biceps in mid-August, posting a 2.45 ERA, 0.82 WHIP and 10.6 strikeouts per nine innings in 14 appearances. Fantasy owners may not have noticed, but the Braves did, dealing former ace Tommy Hanson for the right-handed reliever this offseason. Despite the heavy price tag, Walden doesn't figure to have an increased role in a bullpen headed by Craig Kimbrel, but he could be a nice source of ERA, WHIP and strikeouts in deeper Rotisserie leagues.

Year	INN	W-L	ERA	Κ	WHIP	S	SOP	Roto Rank
2013 (proj)	38	3-3	3.052	46	1.278	1	0	685
2012	39	3-2	3.462	48	1.359	1	2	616
2011	60	5-5	2.983	67	1.243	32	42	192

# Tom Wilhelmsen, SEA

RP

Tom Wilhelmsen was one of the bigger surprises in Fantasy last season as he came out of seemingly nowhere to become a reliable source of saves. After posting a 3.81 ERA in his first 25 appearances, he took over the closing duties from Brandon League in early June and never looked back. The right-hander would end up converting 29 of 34 save chances and struck out 87 in 79 1/3 innings pitched. With League now a Dodger, Wilhelmsen will close from Day 1 in 2013 and has the potential to be a solid option in Fantasy. He has averaged more than a strikeout per inning thus far in his career and can limit base runners with his 1.12 WHIP. With Seattle expected to be in a bunch of close games next



season, owners in all Fantasy formats should not be hesitant to grab Wilhelmsen in the middle-to-late rounds on Draft Day

Year	INN	W-L	ERA	Κ	WHIP	S	SOP	Roto Rank
2013 (proj)	72	3-3	2.875	74	1.153	39	0	116
2012	79	4-3	2.496	87	1.109	29	34	179
2011	33	2-0	3.306	30	1.163	0	0	671

# Jerome Williams, LAA

**RP/SP** 

Jerome Williams, who was out of the majors for about four years before getting the call with the Angels late in 2011, did his best to make other teams regret passing up on him early last season, going 6-2 with a 3.68 ERA in his first 10 appearances, including nine starts. But the magic quickly wore off, and Williams eventually found himself in a mop-up role in the Angels bullpen, eliminated from starting consideration with the acquisition of Zack Greinke. Of course, Greinke is gone now, as are Dan Haren and Ervin Santana. But with Tommy Hanson, Jason Vargas and Joe Blanton now in the fold, Williams is once again the odd man out. Given his precipitous fall last year, even if a rotation spot opens for Williams later this season, you probably wouldn't want to gamble on him outside of deeper AL-only leagues.

Year	INN	W-L	ERA	Κ	WHIP	S	SOP	Roto Rank
2013 (proj)	110	5-6	3.927	73	1.327	0	0	611
2012	138	6-8	4.576	98	1.264	1	1	460
2011	44	4-0	3.682	28	1.364	0	0	666

# Brian Wilson, SF

RP

RP

In 2009 and 2010, Brian Wilson put up back-to-back seasons in which he finished among the top five relievers in Fantasy, but since then, elbow woes have taken their toll. Wilson missed all but the first week of the 2012 season due to Tommy John surgery, and in the space of less than a year he had gone from being the Giants' closer to being non-tendered. Thrust upon the free agent market, Wilson could catch on with a team in need of a closer. As we saw with Joe Nathan a couple seasons ago, it can take a while for a closer to regain his footing after Tommy John surgery, so it could take Wilson some time to reestablish a high level of performance -- and that's assuming someone even gives him a chance to close this year. Like Nathan, Wilson could get that opportunity and eventually perform like a top reliever again, so at minimum, he is worth a flyer in the later rounds of standard mixed league drafts.

Year	INN	W-L	ERA	κ	WHIP	S	SOP	Roto Rank
2013 (proj)	49	2-3	2.939	48	1.286	29	0	389
2012	2	0-0	9.000	2	3.000	1	1	1306
2011	55	6-4	3.109	54	1.473	36	41	206

# **Brad Ziegler**, ARI

Brad Ziegler's 1.09 WHIP in 2012 (in more than 68 2/3 innings pitched) was a career-low. And his 2.49 ERA marked the second straight season it was under 2.50. Ziegler makes for a decent low ERA/WHIP reliever in NL-only formats, but doesn't strike a lot of players out, so his value is very limited (as opposed to a pitcher like David Hernandez, who offers Ks along with the low ratios). A good pitcher in holds formats, Ziegler has little Fantasy value is standard leagues, and can be left undrafted in 2013.

Year	INN	W-L	ERA	Κ	WHIP	S	SOP	Roto Rank
2013 (proj)	63	4-3	2.585	42	1.229	0	0	603
2012	69	6-1	2.490	42	1.092	0	2	417
2011	58	3-2	2.160	44	1.234	1	2	502